





1994 SCHEDULE

PRE-SEASON

DATE	OPPONENT	TIME
Sun., July 31	at Kansas City	8:00 PM
Sat., Aug. 6	San Diego (San Ant.)	7:00 PM
Sat., Aug. 15	Dallas (Mexico City)	8:00 PM
Sat., Aug. 20	Buffalo (San Ant.)	7:00 PM
Sat., Aug. 27	L.A. RAIDERS	1:00 PM

REGULAR SEASON			
Sun., Sept. 4	at Indianapolis	12:00 PM	
Sun., Sept. 11	at Dallas	3:00 PM	
Sun., Sept. 18	BUFFALO	12:00 PM	
Sun., Sept. 25	CINCINNATI	3:00 PM	
Mon., Oct. 3	at Pittsburgh	8:00 PM	
Sun., Oct. 9	Bye - AFC Central I	Division	
Thur., Oct. 13	CLEVELAND	7:00 PM	
Mon., Oct. 24	at Philadelphia	8:00 PM	
Sun., Oct. 30	at L.A. Raiders	3:00 PM	
Sun., Nov. 6	PITTSBURGH	12:00 PM	
Sun., Nov. 13	at Cincinnati	12:00 PM	
Mon., Nov. 21	N.Y. GIANTS	8:00 PM	
Sun., Nov. 27	at Cleveland	12:00 PM	
Sun., Dec. 4	ARIZONA	3:00 PM	
Sun., Dec. 11	SEATTLE	3:00 PM	
Sun., Dec. 18	at Kansas City	3:00 PM	
Sat., Dec. 24	N.Y. JETS	3:00 PM	

All starts are Central time Home Games: Blue **Road Games: Red**

ON THE COVER: Featured on the cover of the Houston Oilers' 1994 Media Guide are Owner/President K.S. "Bud" Adams, Jr., DE Elvin Bethea (1968-83), WR Kenny Burrough (1971-81), RB Earl Campbell (1978-84). DT Ray Childress (1985-93). QB Warren Moon (1984-93), G Mike Munchak (1982-93), and QB Dan Pastorini (1971-79).

Special thanks to NFL Properties for their work on the '35th Anniversary' cover design.

IN MEMORIAM



BOYD E. WALTMAN September 11, 1933 - July 15, 1994

INDEX

BIOGRAPHIES K.S. "Bud" Adams, Jr Assistant Coaches/College Scouting/ Administrative/Team Staff/Staff Photos	
K.S. "Bud" Adams, Jr	1.5
Assistant Coaches/College Scouting/	
Administrative/Team Staff/Staff Photos	15.05
Puri Chaire	15-37
Dian Choices	150-157
Mike Holovak	10
Mike McClure	7
Jack Pardee	11_1/
Floyd Reese	
Thomas Smith	D
Country of the control of the contro	9
Scott Thompson	8
Veterans	40-149
GAME-BY-GAME 1993 Regular Season Game Summaries	
1995 Regular Season Game Summaries	209-221
Playoff Summaries	222-230
GENERAL	
All Time Dank	
All-Time Drait	188-192
Astrodome	
Alamodome	312
Club Directory	2
Covering the Oilers	204 205
Derrick Doll Information	504-505
Defice Doi information	320
Hall of Fame Oilers	170-171
Hotel Listing	310
Historical Highlights	174-187
Length of Service	261
Media Information	202 204
1004 OF Ken Data	505-504
1994-95 Key Dates	34
1994 Opponents	306-310
1994 Schedule	Front Cover
Oiler Honors/1993 Oiler Honors	2/0 252
Oilers in Overtime	252 254
Oilers in "Plan B"	255-254
Oile S III Flair B	163
Oilers On-the-Air Origin of the Oilers, Pronunciation Guide	301-303
Origin of the Oilers, Pronunciation Guide	38
Pro Bowl Oilers	247-248
Producing the Oilers	103
Producing the Oilers	170 170
Ti-last I-fti	1/2-1/3
Ticket Information	321
Trinity University	313
NFL 1993 Final Standings	216
1004 NEL C-L- J.J.	316
1994 NFL Schedule	318-320
1993 Team Rankings	317
Personnel Guide, 1994 Rule Changes	314-315
RESULTS	
RESULTS All-Time Pre-Season Scores	
All-Time Pre-Season Scores	240-241
Composite Records	246
Oilers vs. the NFL	242-246
Year-by-Year Scores	231-230
ROSTERS All-Time Roster	
All-Time Roster	165-169
First-Year Roster	160-161
First-Year Roster	160-161
First-Year Roster	160-161
First-Year Roster Numerical Roster Veteran Roster	160-161 162 158-159
First-Year Roster Numerical Roster Veteran Roster	160-161 162 158-159
First-Year Roster Numerical Roster Veteran Roster	160-161 162 158-159
First-Year Roster Numerical Roster Veteran Roster STATISTICS All-Time Coaches' Records	160-161 162 158-159
First-Year Roster Numerical Roster Veteran Roster STATISTICS All-Time Coaches' Records Attendance	160-161 162 158-159 14
First-Year Roster Numerical Roster Veteran Roster STATISTICS All-Time Coaches' Records Attendance Consecutive Victories and Losses	160-161 162 158-159 14 279-280 278
First-Year Roster Numerical Roster Veteran Roster STATISTICS All-Time Coaches' Records Attendance Consecutive Victories and Losses Home/Away Records	160-161 152 158-159 14 279-280 278 276
First-Year Roster Numerical Roster Veteran Roster STATISTICS All-Time Coaches' Records Attendance. Consecutive Victories and Losses Home/Away Records Home/Away Records	160-161 158-159 14 279-280 276 276
First-Year Roster Numerical Roster Veteran Roster STATISTICS All-Time Coaches' Records Attendance. Consecutive Victories and Losses Home/Away Records Home/Away Records	160-161 158-159 14 279-280 276 276
First-Year Roster Numerical Roster Veteran Roster STATISTICS All-Time Coaches' Records Attendance Consecutive Victories and Losses Home/Away Records Hot 'n' Cold Oilers Individual Records Last Time	160-161 158-159 14 279-280 276 276 281-288 255-256
First-Year Roster Numerical Roster Veteran Roster STATISTICS All-Time Coaches' Records Attendance Consecutive Victories and Losses Home/Away Records Hot 'n' Cold Oilers Individual Records Last Time	160-161 158-159 14 279-280 276 276 281-288 255-256
First-Year Roster Numerical Roster Veteran Roster STATISTICS All-Time Coaches' Records Attendance Consecutive Victories and Losses Home/Away Records Hot 'n' Cold Oilers Individual Records Last Time Looking for in 1994	160-161 158-159 279-280 276 277 281-288 255-256
First-Year Roster Numerical Roster Veteran Roster STATISTICS All-Time Coaches' Records Attendance Consecutive Victories and Losses Home/Away Records Hot 'n' Cold Oilers Individual Records Last Time Looking for in 1994	160-161 158-159 158-159 279-280 276 277 281-288 255-256
First-Year Roster Numerical Roster Veteran Roster STATISTICS All-Time Coaches' Records Attendance Consecutive Victories and Losses Home/Away Records Hot 'n' Cold Oilers Individual Records Last Time Looking for in 1994 Month-By-Month 1993 Game-By-Game Offense, Defense	
First-Year Roster Numerical Roster Veteran Roster STATISTICS All-Time Coaches' Records Attendance Consecutive Victories and Losses Horne/Away Records Hot 'n' Cold Oilers Individual Records Last Time Looking for in 1994 Month-By-Month 1993 Game-By-Game Offense, Defense	
First-Year Roster Numerical Roster Veteran Roster STATISTICS All-Time Coaches' Records Attendance Consecutive Victories and Losses Horne/Away Records Hot 'n' Cold Oilers Individual Records Last Time Looking for in 1994 Month-By-Month 1993 Game-By-Game Offense, Defense	
First-Year Roster Numerical Roster Veteran Roster STATISTICS All-Time Coaches' Records Attendance Consecutive Victories and Losses Horne/Away Records Hot 'n' Cold Oilers Individual Records Last Time Looking for in 1994 Month-By-Month 1993 Game-By-Game Offense, Defense	
First-Year Roster Numerical Roster Veteran Roster STATISTICS All-Time Coaches' Records Attendance Consecutive Victories and Losses Horne/Away Records Hot 'n' Cold Oilers Individual Records Last Time Looking for in 1994 Month-By-Month 1993 Game-By-Game Offense, Defense	
First-Year Roster Numerical Roster Veteran Roster STATISTICS All-Time Coaches' Records Altendance Consecutive Victories and Losses Home/Away Records Hot in' Cold Oilers Individual Records Last Time Looking for in 1994 Month-By-Month 1993 Game-By-Game Offense, Defense 1993 Regular Season Statistics 1993 Regular Season Statistics 1993 Regular Season Statistics 1993 Rostling, Receiving, Passing, Tackles, and Misc. Stats.	
First-Year Roster Numerical Roster Veteran Roster STATISTICS All-Time Coaches' Records Attendance. Consecutive Victories and Losses Home/Away Records Hot 'n' Cold Oilers Individual Records Last Time Looking for in 1994 Month-By-Month 1993 Game-By-Game Offense, Defense. 1993 Game-By-Game Offense, Defense. 1993 Regular Season Statistics 1993 Regular Season Statistics 1993 Rushing, Receiving, Passing, Tackles, and Misc. Stats. 1993 Superlatives, Team Highs and Lows.	
First-Year Roster Numerical Roster Veteran Roster Veteran Roster STATISTICS All-Time Coaches' Records All-Time Coaches' Records Attendance Consecutive Victories and Losses Home/Away Records Hot 'n' Cold Oilers Individual Records Last Time Looking for in 1994 Month-By-Month 1993 Game-By-Game Offense, Defense. 1993 Games Played 1993 Regular Season Statistics 1993 Regular Season Statistics 1993 Rushing, Receiving, Passing, Tackles, and Misc. Stats. 1993 Rushing, Receiving, Passing, Tackles, and Misc. Stats.	
First-Year Roster Numerical Roster Veteran Roster STATISTICS All-Time Coaches' Records All-Time Coaches' Records Altendance Consecutive Victories and Losses Home/Away Records Hot in' Cold Oilers Individual Records Last Time Looking for in 1994 Month-By-Month 1993 Game-By-Game Offense, Defense 1993 Game-By-Game Offense, Defense 1993 Rayular Season Statistics 1993 Regular Season Statistics 1993 Ruppelatives, Team Highs and Lows Opponent Individual Records Playoff Individual Records Playoff Individual Records	
First-Year Roster Numerical Roster Veteran Roster STATISTICS All-Time Coaches' Records Attendance Consecutive Victories and Losses Horne/Away Records Hot 'n' Cold Oilers Individual Records Last Time Looking for in 1994 Month-By-Month 1993 Garne-By-Garne Offense, Defense 1993 Garne-By-Garne Offense, Defense 1993 Playoff Statistics 1993 Regular Season Statistics 1993 Rushing, Receiving, Passing, Tackles, and Misc. Stats 1993 Superlatives, Team Highs and Lows Opponent Individual Records Playoff Individual Records Playoff Individual Records Playoff Individual Records	
First-Year Roster Numerical Roster Veteran Roster STATISTICS All-Time Coaches' Records Attendance Consecutive Victories and Losses Horne/Away Records Hot 'n' Cold Oilers Individual Records Last Time Looking for in 1994 Month-By-Month 1993 Garne-By-Garne Offense, Defense 1993 Garne-By-Garne Offense, Defense 1993 Playoff Statistics 1993 Regular Season Statistics 1993 Rushing, Receiving, Passing, Tackles, and Misc. Stats 1993 Superlatives, Team Highs and Lows Opponent Individual Records Playoff Individual Records Playoff Individual Records Playoff Individual Records	
First-Year Roster Numerical Roster Veteran Roster STATISTICS All-Time Coaches' Records Attendance Consecutive Victories and Losses Home/Away Records Hot 'n' Cold Oilers Individual Records Last Time Looking for in 1994 Month-By-Month 1993 Game-By-Game Offense, Defense 1993 Games Played 1993 Played 1993 Regular Season Statistics 1993 Regular Season Statistics 1993 Regular Season Statistics 1993 Superlatives, Team Highs and Lows Opponent Individual Records Playoff Individual Records Playoff Team Records Playoff Team Records Prime Time Oilers	
First-Year Roster Numerical Roster Veteran Roster STATISTICS All-Time Coaches' Records All-Time Coaches' Records Altendance Consecutive Victories and Losses Home/Away Records Hot 'n' Cold Oilers Individual Records Last Time Looking for in 1994 Month-By-Month 1993 Game-By-Game Offense, Defense 1993 Game-By-Game Offense, Defense 1993 Regular Season Statistics 1993 Regular Season Statistics 1993 Rushing, Receiving, Passing, Tackles, and Misc. Stats. 1993 Superlatives, Team Highs and Lows Opponent Individual Records Playoff Team Records Prime Time Oilers Trackle/Sack Leaders	
First-Year Roster Numerical Roster Veteran Roster STATISTICS All-Time Coaches' Records Attendance Consecutive Victories and Losses Home/Away Records Hot in' Cold Oilers Individual Records Last Time Looking for in 1994 Month-By-Month 1993 Garne-By-Garne Offense, Defense 1993 Garne-By-Garne Offense, Defense 1993 Palyoff Statistics 1993 Regular Season Statistics 1993 Rushing, Receiving, Passing, Tackles, and Misc. Stats. 1993 Superlatives, Team Highs and Lows. Opponent Individual Records Playoff Individual Records Playoff Tearm Records Prime Time Oilers Tackle/Sack Leaders Team Records	
First-Year Roster Numerical Roster Veteran Roster Veteran Roster STATISTICS All-Time Coaches' Records Attendance Consecutive Victories and Losses Home/Away Records Hot 'n' Cold Oilers Individual Records Last Time Looking for in 1994 Month-By-Month 1993 Game-By-Game Offense, Defense 1993 Games Played 1993 Regular Season Statistics 1993 Rushing, Receiving, Passing, Tackles, and Misc. Stats 1994 Rushing, Receiving, Passing, Tackles, and Misc. Stats 1995 Rushing, Receiving, Passing, Tackles, and Misc. Stats 1995 Rushing, Receiving, Passing, P	
First-Year Roster Numerical Roster Veteran Roster Veteran Roster STATISTICS All-Time Coaches' Records Attendance Consecutive Victories and Losses Home/Away Records Hot 'n' Cold Oilers Individual Records Last Time Looking for in 1994 Month-By-Month 1993 Game-By-Game Offense, Defense 1993 Games Played 1993 Regular Season Statistics 1993 Rushing, Receiving, Passing, Tackles, and Misc. Stats 1994 Rushing, Receiving, Passing, Tackles, and Misc. Stats 1995 Rushing, Receiving, Passing, Tackles, and Misc. Stats 1995 Rushing, Receiving, Passing, P	
First-Year Roster Numerical Roster Veteran Roster STATISTICS All-Time Coaches' Records Attendance Consecutive Victories and Losses Home/Away Records Hot in' Cold Oilers Individual Records Last Time Looking for in 1994 Month-By-Month 1993 Garne-By-Garne Offense, Defense 1993 Rayed 1993 Playoff Statistics 1993 Regular Season Statistics 1993 Rushing, Receiving, Passing, Tackles, and Misc. Stats 1993 Superlatives, Team Highs and Lows Opponent Individual Records Playoff Individual Records Playoff Team Records Prime Time Oilers Tackle/Sack Leaders Team Records	
First-Year Roster Numerical Roster Veteran Roster STATISTICS All-Time Coaches' Records Attendance Consecutive Victories and Losses Home/Away Records Hot in' Cold Oilers Individual Records Last Time Looking for in 1994 Month-By-Month 1993 Garne-By-Garne Offense, Defense 1993 Rayed 1993 Playoff Statistics 1993 Regular Season Statistics 1993 Rushing, Receiving, Passing, Tackles, and Misc. Stats 1993 Superlatives, Team Highs and Lows Opponent Individual Records Playoff Individual Records Playoff Team Records Prime Time Oilers Tackle/Sack Leaders Team Records	
First-Year Roster Numerical Roster Veteran Roster Veteran Roster STATISTICS All-Time Coaches' Records Attendance Consecutive Victories and Losses Home/Away Records Hot 'n' Cold Oilers Individual Records Last Time Looking for in 1994 Month-By-Month 1993 Game-By-Game Offense, Defense 1993 Games Played 1993 Regular Season Statistics 1993 Rushing, Receiving, Passing, Tackles, and Misc. Stats 1994 Rushing, Receiving, Passing, Tackles, and Misc. Stats 1995 Rushing, Receiving, Passing, Tackles, and Misc. Stats 1995 Rushing, Receiving, Passing, P	

OILER DIRECTORY

ADMINISTRATIVE OFFICE


6910 Fannin Street Lower Level Houston, TX 77030 (713) 797-9111

PRACTICE FACILITY

2727 El Camino Houston, TX 77054

(713) 797-9111	
ADMINISTRATION	
Owner/Chaiman of the Board/President	K.S. "Bud" Adams, Jr.
Everytive Vice-President/General Manager	
Executive Vice-President/Administration	Mike McClure
Evecutive Vice-President/Finance	Scott Thompson
Executive Assistant to the Owner/Chrm. of the Board/F	resThomas S. Smith
Vice-President/Player Personnel and Scouting	Mike Holovak
Vice-President/General Counsel	Steve Underwood
Senior Vice-President/Marketing and Broadcasting	Don MacLachian
Director of Business Operations Director of Media Relations and Services	Lewis Mangum
Director of Public and Community Relations	Rod St Clair
Controller	Jackie Curley
Director of Accounting Services	Marilan Logan
Director of Ticket Administration and Services	Mike Mullis
Assistant Ticket Manager	Ralph Stolarski
Director of Security	Grady Sessums
Director of Player Relations	Willie Alexander
Director of City, State, and Governmental Affairs	David Lang
Director of Computer Services	lovce Reilev
Marketing/Broadcasting Assistant	Stuart Spears
Assistant Director of Media Relations and Services	Bob Schranz
Asst. Director of Business Operations/Publications Co	orPaul Grabowski
Asst to Director of Ticket Administration and Services	Bill Wainwright
Accounting Services	Jennifer Koroleski
Director of Derrick Dolls	Cindy Villarreal-Hughes
Ticket Office StaffS	tan Hanus, Jon Verhaeghe
Director of Office and Postal Services	John Kelly
InternsTodd Fedewa (media services), Matt Haracz (markeung),), Karl Walker (ticket office)
• • •	, Mail Walker (ucker office)
TEAM STAFF	
Head Coach	Jack Pardee
Assistant Head Coach/Offense	Kevin Gilbride
Assistant Coaches Receivers	GI 1: D
Desciusos	
Receivers	T D
Defensive Backs	Tom Bettis
Defensive BacksQuality Control	Tom Bettis Frank Bush
Defensive Backs	Tom BettisFrank BushDick Coury
Defensive Backs	Tom BettisFrank BushDick Coury
Defensive Backs Quality Control Offensive Coordinator Defensive Coordinator Special Teams/Running Backs Defensive Line	Tom Bettis Frank Bush Dick Coury Jeff Fisher Frank Novak Jim Stanlev
Defensive Backs Quality Control Offensive Coordinator Defensive Coordinator Special Tearns/Running Backs Defensive Line Strength and Rehabilitation	Tom Bettis Frank Bush Dick Coury Jeff Fisher Frank Novak Jim Stanley Steve Watterson
Defensive Backs Quality Control Offensive Coordinator Defensive Coordinator Special Tearns/Running Backs Defensive Line Strength and Rehabilitation Linebackers	
Defensive Backs Quality Control Offensive Coordinator Defensive Coordinator Special Tearns/Running Backs Defensive Line Strength and Rehabilitation Linebackers Offensive Line	
Defensive Backs Quality Control Offensive Coordinator Defensive Coordinator Special Tearns/Running Backs Defensive Line Strength and Rehabilitation Linebackers Offensive Line Director of Pro Personnel	Tom Bettis Frank Bush Dick Coury Jeff Fisher Frank Novak Jim Stanley Steve Watterson Gregg Williams Bob Young Rich Snead
Defensive Backs Quality Control Offensive Coordinator Defensive Coordinator Special Tearns/Running Backs Defensive Line Strength and Rehabilitation Linebackers Offensive Line Director of Pro Personnel College Area ScoutsRay Biggs, C.O. Brocato, Glenn	Tom Bettis Frank Bush Dick Coury Jeff Fisher Frank Novak Jim Stanley Steve Watterson Gregg Williams Bob Young Rich Snead Cumbee, Dub Fesperman
Defensive Backs Quality Control Offensive Coordinator Defensive Coordinator Special Teams/Running Backs Defensive Line Strength and Rehabilitation Linebackers Offensive Line Director of Pro Personnel College Area ScoutsRay Biggs, C.O. Brocato, Glenn	
Defensive Backs Quality Control Offensive Coordinator Defensive Coordinator Special Teams/Running Backs Defensive Line Strength and Rehabilitation Linebackers Offensive Line Director of Pro Personnel. College Area ScoutsRay Biggs, C.O. Brocato, Glenr Head Trainer	Tom Bettis Frank Bush Dick Coury Jeff Fisher Frank Novak Jim Stanley Steve Watterson Gregg Williams Bob Young Rich Snead Cumbee, Dub Fesperman Brad Brown Don Moseley
Defensive Backs Quality Control Offensive Coordinator Defensive Coordinator Special Tearns/Running Backs Defensive Line Strength and Rehabilitation Linebackers Offensive Line Director of Pro Personnel College Area ScoutsRay Biggs, C.O. Brocato, Glenn Head Trainer Assistant Trainer Equipment Manager Equipment Assistants	
Defensive Backs Quality Control Offensive Coordinator Defensive Coordinator Special Tearns/Running Backs Defensive Line Strength and Rehabilitation Linebackers Offensive Line Director of Pro Personnel College Area ScoutsRay Biggs, C.O. Brocato, Glenn Head Trainer Assistant Trainer Equipment Manager Equipment Assistants	
Defensive Backs Quality Control Offensive Coordinator Defensive Coordinator Special Tearns/Running Backs Defensive Line Strength and Rehabilitation Linebackers Offensive Line Director of Pro Personnel. College Area ScoutsRay Biggs, C.O. Brocato, Glenn Head Trainer Assistant Trainer Equipment Manager Equipment AssistantsJoe Dugg Videotape Coordinator Videotape Assistant	Tom Bettis Frank Bush Dick Coury Jeff Fisher Frank Novak Jim Stanley Steve Watterson Gregg Williams Bob Young Rich Snead Cumbee, Dub Fesperman Brad Brown Don Moseley Dan Murray Jer, Bill Lackey, Paul Noska Ken Sparacino Joe Malota
Defensive Backs Quality Control Offensive Coordinator Defensive Coordinator Special Teams/Running Backs Defensive Line Strength and Rehabilitation Linebackers Offensive Line Director of Pro Personnel College Area ScoutsRay Biggs, C.O. Brocato, Glenr. Head Trainer Assistant Trainer Equipment Manager Equipment Assistants Joe Dugg Videotape Coordinator Videotape Assistant	
Defensive Backs Quality Control Offensive Coordinator Defensive Coordinator Special Teams/Running Backs Defensive Line Strength and Rehabilitation Linebackers Offensive Line Director of Pro Personnel College Area ScoutsRay Biggs, C.O. Brocato, Glenr. Head Trainer Assistant Trainer Equipment Manager Equipment Assistants Joe Dugg Videotape Coordinator Videotape Assistant	
Defensive Backs Quality Control Offensive Coordinator Defensive Coordinator Special Teams/Running Backs Defensive Line Strength and Rehabilitation Linebackers Offensive Line Director of Pro Personnel. College Area ScoutsRay Biggs, C.O. Brocato, Glenr. Head Trainer Assistant Trainer Equipment Manager Equipment Assistants Joe Dugg. Videotape Coordinator Videotape Assistant Field Maintenance Team Photographer Team Photographer Team Physicians Dr. Tom	Tom Bettis Frank Bush Dick Coury Jeff Fisher Frank Novak Jim Stanley Steve Watterson Gregg Williams Bob Young Rich Snead Cumbee, Dub Fesperman Brad Brown Don Moseley Dan Murray Jer, Bill Lackey, Paul Noska Ken Sparacino Joe Malota Ralph Gonzalez Bill Baptist Cain, Dr. Robert Fain, Sr.
Defensive Backs. Quality Control Offensive Coordinator Defensive Coordinator Special Teams/Running Backs Defensive Line Strength and Rehabilitation. Linebackers Offensive Line. Director of Pro Personnel College Area ScoutsRay Biggs, C.O. Brocato, Glenr Head Trainer Assistant Trainer Equipment Manager Equipment Assistants Joe Dugg Videotape Assistant Field Maintenance Team Photographer Team Physicians Dr. Tom	Tom Bettis Frank Bush Dick Coury Jeff Fisher Frank Novak Jim Stanley Steve Watterson Gregg Williams Bob Young Rich Snead Cumbee, Dub Fesperman Brad Brown Don Moseley Dan Murray Jer, Bill Lackey, Paul Noska Ken Sparacino Joe Malota Ralph Gonzalez Bill Baptist Cain, Dr. Robert Fain, Sr.
Defensive Backs Quality Control Offensive Coordinator Defensive Coordinator Special Tearns/Running Backs Defensive Line Strength and Rehabilitation Linebackers Offensive Line Director of Pro Personnel. College Area ScoutsRay Biggs, C.O. Brocato, Glenn Head Trainer Assistant Trainer Equipment Manager Equipment Manager Equipment Assistants Videotape Coordinator Videotape Assistant Field Maintenance Team Photographer Team Physicians	
Defensive Backs. Quality Control Offensive Coordinator Defensive Coordinator Special Teams/Running Backs Defensive Line Strength and Rehabilitation. Linebackers Offensive Line. Director of Pro Personnel College Area ScoutsRay Biggs, C.O. Brocato, Glenr Head Trainer Assistant Trainer Equipment Manager Equipment Assistants Joe Dugg Videotape Assistant Field Maintenance Team Photographer Team Physicians Dr. Tom	
Defensive Backs Quality Control Offensive Coordinator Defensive Coordinator Special Teams/Running Backs Defensive Line Strength and Rehabilitation Linebackers Offensive Line Director of Pro Personnel College Area ScoutsRay Biggs, C.O. Brocato, Glenr Head Trainer Assistant Trainer Equipment Manager Equipment Assistants Videotape Coordinator Videotape Assistant Field Maintenance Team Photographer Team Physicians	
Defensive Backs Quality Control Offensive Coordinator Defensive Coordinator Special Teams/Running Backs Defensive Line Strength and Rehabilitation Linebackers Offensive Line Director of Pro Personnel College Area ScoutsRay Biggs, C.O. Brocato, Glenr. Head Trainer Assistant Trainer Equipment Manager Equipment Assistants Joe Dugg. Videotape Coordinator Videotape Assistant Field Maintenance Team Photographer Team Physicians	
Defensive Backs Quality Control Offensive Coordinator Defensive Coordinator Special Tearns/Running Backs Defensive Line Strength and Rehabilitation Linebackers Offensive Line Director of Pro Personnel College Area ScoutsRay Biggs, C.O. Brocato, Glenn Head Trainer Assistant Trainer Equipment Manager Equipment Manager Equipment Assistants Videotape Coordinator Videotape Assistant Field Maintenance Team Photographer Team Photographer Team Physicians Dr. Tom Dr. Robert Team Dentist SECRETARIAL STAFF To Owner/Chairman of the Board/President Linda Bell, C	
Defensive Backs Quality Control Offensive Coordinator Defensive Coordinator Special Tearns/Running Backs Defensive Line Strength and Rehabilitation Linebackers Offensive Line Director of Pro Personnel College Area ScoutsRay Biggs, C.O. Brocato, Glenn Head Trainer Assistant Trainer Equipment Manager Equipment Manager Equipment Assistants Videotape Coordinator Videotape Assistant Field Maintenance Team Photographer Team Photographer Team Photographer Team Dentist SECRETARIAL STAFF To Owner/Chairman of the Board/President Linda Bell, C To Executive Vice-President/Administration To Executive Vice-President/Finance	
Defensive Backs. Quality Control. Quality Control. Offensive Coordinator Defensive Coordinator Special Tearns/Running Backs. Defensive Line Strength and Rehabilitation. Linebackers. Offensive Line Director of Pro Personnel College Area ScoutsRay Biggs, C.O. Brocato, Glenn Head Trainer Assistant Trainer Equipment Manager Equipment Assistants Videotape Coordinator Videotape Assistant Field Maintenance Team Photographer Team Physicians Dr. Tom Dr. Robert Team Dentist SECRETARIAL STAFF To Owner/Chairman of the Board/President Linda Bell, C To Executive Vice-President/Administration To Executive Vice-President/Finance To Vice-President/General Counsel	
Defensive Backs Quality Control Offensive Coordinator Defensive Coordinator Special Tearns/Running Backs Defensive Line Strength and Rehabilitation Linebackers Offensive Line Director of Pro Personnel College Area ScoutsRay Biggs, C.O. Brocato, Glenn Head Trainer Assistant Trainer Equipment Manager Equipment Manager Equipment Assistants Videotape Coordinator Videotape Assistant Field Maintenance Team Photographer Team Photographer Team Photographer Team Dentist SECRETARIAL STAFF To Owner/Chairman of the Board/President Linda Bell, C. To Executive Vice-President/Administration To Executive Vice-President/Pinance To Vice-President/General Counsel To Executive Assistant to the Owner/Chrm. of Board/I	
Defensive Backs Quality Control Quality Control Offensive Coordinator Defensive Coordinator Special Tearns/Running Backs Defensive Line Strength and Rehabilitation Linebackers Offensive Line Director of Pro Personnel College Area ScoutsRay Biggs, C.O. Brocato, Glenn Head Trainer Equipment Manager Equipment Manager Equipment Assistants Videotape Coordinator Videotape Assistant Field Maintenance Team Photographer Team Physicians	
Defensive Backs Quality Control Offensive Coordinator Defensive Coordinator Special Teams/Running Backs Defensive Line Strength and Rehabilitation Linebackers Offensive Line Director of Pro Personnel. College Area ScoutsRay Biggs, C.O. Brocato, Glenr. Head Trainer Assistant Trainer Equipment Manager Equipment Assistants Joe Dugg. Videotape Coordinator Videotape Assistant Field Maintenance Team Photographer Team Physicians	
Defensive Backs Quality Control Quality Control Offensive Coordinator Defensive Coordinator Special Tearns/Running Backs Defensive Line Strength and Rehabilitation Linebackers Offensive Line Director of Pro Personnel College Area ScoutsRay Biggs, C.O. Brocato, Glenn Head Trainer Equipment Manager Equipment Manager Equipment Assistants Videotape Coordinator Videotape Coordinator Videotape Assistant Field Mairitenance Team Photographer Team Photographer Team Physicians	
Defensive Backs Quality Control Offensive Coordinator Defensive Coordinator Special Tearns/Running Backs Defensive Line Strength and Rehabilitation Linebackers Offensive Line Director of Pro Personnel. College Area ScoutsRay Biggs, C.O. Brocato, Glenn Head Trainer Assistant Trainer Equipment Manager Equipment Manager Equipment Assistants Videotape Coordinator Videotape Assistant Field Maintenance Team Photographer Team Physicians Dr. Tom. Dr. Robert Team Dentist SECRETARIAL STAFF To Owner/Chairman of the Board/President Linda Bell, C To Executive Vice-President/Administration To Executive Vice-President/Finance To Vice-President/General Counsel To Executive Nice-President/Finance To Executive Nice-President/Finance To Executive Nice-President/Marketing and Broadcasting To Pro Personnel and Scouting Departments To Director of Media Relations and Services To Director of Ticket Administration and Services	
Defensive Backs Quality Control Quality Control Offensive Coordinator Defensive Coordinator Special Tearns/Running Backs Defensive Line Strength and Rehabilitation Linebackers Offensive Line Director of Pro Personnel College Area ScoutsRay Biggs, C.O. Brocato, Glenn Head Trainer Equipment Manager Equipment Manager Equipment Assistants Videotape Coordinator Videotape Coordinator Videotape Assistant Field Mairitenance Team Photographer Team Photographer Team Physicians	

SPORTS FACILITY PROPOSAL



21st CENTURY SPORTS FACILITY PROPOSED BY OILERS

During the spring of 1994, the Houston Oilers unveiled preliminary plans for a multi-purpose sports and entertainment complex that would move Houston to a preeminent position as a site for the country's premier convention, sports, and entertainment events.

The complex, designed by the esteemed architectural firm of Hellmuth, Obata, and Kassabum, Inc. (HOK), would feature state-of-the-art conversion capabilities from a 75,000-seat football stadium to a self-contained 24,000-seat arena for basketball, hockey, soccer, concerts, and other entertainment-related events to a convention hall with 160,000 square

feet of exposition space.

"It will be the first stadium in the world to feature this high-tech convertability providing for the ultimate in versatility," said Ron Labinski, senior vice-president for HOK. The Kansas City-based firm is the acknowledged worldwide leader in design of sports facilities and has project experience that includes Joe Robbie Stadium, the new Comiskey Park, the Alamodome, and the new Ceryantes Stadium and Convention facility in St. Louis.

"It will be the finest multi-purpose facility in the world for football, basketball, and hockey," added Labinski. "This facility combines the best features of a football stadium and an arena for a cost of \$235 million. Separate facilities for football, basketball, and hockey which include the features embodied in this facility would cost over \$300 million. The sightlines for basketball and hockey compare to the newest arenas being built."

The facility, in conjunction with the area's existing sports and convention facilities, would make the metropolitan Houston area attractive for any

and every event that is or will be hosted in this country.

"The convertability of the facility will restore Houston's once proud preeminent position as a city with the finest sports facilities in the U.S.," Oilers' Owner/President/Chairman of the Board K.S. "Bud" Adams, Jr. said. "This facility would make the metropolitan Houston area eligible to host the country's premier events: the Super Bowl, the Final Four, a collegiate foot-

ball bowl game, and national political conventions.

Coopers and Lybrand released a projected event summary for a minimum of 190 annual sports and entertainment-related events that could be held in the facility with a projected annual attendance of 3.5 million. The summary included 10 NFL games, 49 NBA games, 44 NHL games, six college football games, six college football games, one college football bowl game, 20 arena concerts, four stadium concerts, and 50 family shows. Not included in the event summary is projected usage by numerous trade shows, expositions, and assemblies which would be generated by the Greater Houston Convention and Visitor's Bureau.

The preliminary plan calls for investment of a minimum of \$85 million from the participating teams. This would be the largest private investment ever made in a publicly-owned sports facility. No real estate, sales, or hotel

tax dollars are proposed to be used for the stadium.

K.S. "BUD" ADAMS, JR. Owner/Chairman of the Board/President



One of Texas' premier business leaders, K.S. "Bud" Adams, Jr. brought professional sports to the Gulf Coast when he founded the Houston Oilers football team. The hard-working and aggressive Adams helped co-found the American Football League (AFL) on August 3, 1959 when the Oilers and the Dallas Texans became the first two major league sports franchises in the state of Texas.

Adams' first love, his Houston Oilers, is a team rich in tradition and pride. The Oilers have been in the playoffs a total of 15 times during their 34-year history, and Adams was the leading force in performing

miracles during the early years of the AFL.

Adams' Oilers were the dominant team during the early 1960's, winning the championship in 1960 and 1961, finishing second in 1962, and making the playoffs in 1967, 1969, 1978, 1979, 1980, 1987, 1988, 1989, 1990, 1991, 1992, and in 1993, in fact, the Oilers' streak of seven consecutive playoff appearances is the longest current streak in the NFL. In 1991, Adams' Oilers captured their first-ever AFC Central Division Championship, and the club was a repeat champion last season.

Adams' interest in sports was first displayed while attending Culver Military Academy where he won letters in football, basketball, and baseball. Upon graduation from Culver, Adams attended Menlo College in California, lettering in both rugby and football. Adams then transferred to the engineering school at the University of Kansas where he also lettered in football for the Jayhawks, During his days at KU, Adams began his loyal affiliation with Sigma Chi fraternity.

Adams, a native of Bartlesville, Oklahoma, served in the Ú.S. Naval Reserve during World War II and was stationed aboard a PAC-Fleet carrier unit where he served as an aviation engineering officer. Prior to his discharge in 1946, Lt. jg. Adams served as an aide in the Ú.S.

Navy's Congressional Liaison Office in Washington.

Truly a "man for all seasons," Adams has parlayed a 1946 chance stop in Houston, resulting from fog which grounded his plane, into a highly successful and diversified business empire which ranks him among the better known and prominent businessmen in the country.

Adams incorporated ADA Oil Company, which was a forerunner of the publicly-held American Stock Exchange-listed Adams Resources & Energy, Inc., an energy company engaged in oil and gas exploration, crude oil marketing, intrastate and interstate petrochemical trucking, and wholesale and retail marketing of petroleum products. Adams' diverse business interests include extensive farming and

ranching in California and Texas, cattle and swine breeding, cattle feeding, real estate, automobile dealerships and leasing, a travel agency, western art, and Indian artifacts.

During his early business career, Adams was an avid sponsor of amateur and AAU teams in basketball and softball. His ADA Oilers were a perennial power in the National Industrial Basketball League in the '50s, capturing third place in the national AAU tournament in 1956. His interest in sports has been further manifested by past ownership participation in professional baseball, basketball, and boxing.

The unknown side of Bud Adams is his charitable and philanthropic activities that are most often anonymous. Very active in national, state, and local programs, Adams is on the Board of Directors of the Cherokee Indian National Historical Society; the Board of Governors of the Sigma Chi Fraternity Foundation; the Board of Trustees of the Pro Football Hall of Fame in Canton, Ohio; the Board of Directors of the World League; the Board of Directors of the Boy Scouts of America, Sam Houston Area Council; the Board of Directors of The Hundred Club of Houston; the Board of Trustees of the Culver Educational Foundation; and is a Lifetime Director of the Houston Livestock Show and Rodeo. Adams also spearheaded the drive for construction and operation of the Houston Ronald McDonald House. In addition, he is a member of the NFL's Finance, Realignment, Hall of Fame, and International Committees.

Adams has received numerous awards through the years. He was inducted into the Culver Academy's Athletic Hall of Fame in the inaugural class in May of 1994. In June, 1991, he was given the Order of Constantine from Sigma Chi which is the highest honor that fraternity can bestow. In February, 1990, he was given Sigma Chi Foundation's Semi-Centennial Award. In January of 1988, he received the prestigious "Golden Buckle Award" by the Greater Houston Convention and Visitor's Bureau, symbolizing "outstanding promotion of Houston as a premiere destination." In addition, in October, 1987, Adams was recognized with the Distinguished American Award, presented jointly by the Houston Chapter of the National Football Hall of Fame and the Houston Athletic Committee (Chamber of Commerce). Other noteworthy honors bestowed upon Adams in the past have included "Houston Salesman of the Year" in 1960 from the Houston Sales Association; "Mr. Sportsman" in 1961 by the Interfaith Charity Group: "Significant Sig" in 1963 by Sigma Chi Fraternity; "Westerner of the Year" in 1969 by the Houston Farm and Ranch Club; "Distinguished Alumnus" in 1980 from the California Community and Junior College Association; Culver Military Academy's "Man of the Year" in 1981; Financial World Magazine's 1981 "Outstanding Chief Executive Officer"; and "King Capon" in 1983 from Bill Williams' annual Capon Charity Dinner, Inc.

Bud and his wife Nancy have two daughters (Susie, Amy) and six grandchildren.



FLOYD REESE

Executive Vice-President/General Manager



Last January 27, Floyd Reese was named Executive Vice-President/General Manager for the Oilers. He had been Houston's Assistant General Manager since January 30, 1990. In his elevated role, Reese is responsible for all aspects of the Oilers' football operations including player personnel, scouting, and contract negotiations.

Prior to joining the Oilers' front office, Reese served as Houston's Linebackers Coach for four years. In 1989, three of the club's top four tacklers were from Reese's group, and in '88, the team's top three

tacklers were all linebackers.

A native of Springfield, Missouri, Reese played linebacker at UCLA from 1966-69, and played professionally for one season (1970) as a defensive lineman for the Montreal Alouettes of the CFL. Following his stint in Montreal, Reese began his coaching career at Liberty Union High School in Brentwood, California. He then returned to his alma mater in Westwood as an assistant coach, remaining with the Bruins from 1971-73. Reese ended the collegiate coaching portion of his career with one season at Georgia Tech in 1974.

From 1975-77, Reese was the strength and conditioning coach for the Detroit Lions. After his term with the Lions, Reese joined the San Francisco 49ers for one season (1978) before being added to Bud Grant's staff as linebackers and special teams coach for the Minnesota Vikings in 1979. He served in that role until 1984 when he was elevated to the position of Defensive Coordinator under then-Head Coach Les Steckel. Again under Grant in '85, he reassumed the duties of linebackers coach.

Reese is a member of both the UCLA Athletic Hall of Fame and the Liberty Union High School Hall of Fame. Born August 8, 1948, Floyd and his wife Sally (4/3/72) have two sons, Jeremy (9/19/76) and Sean (5/16/80), and reside in Sugar Land, Texas.

MIKE McCLURE

Executive Vice-President/Administration



Mike McClure's tenure with the Houston Oilers is spread over eight years, 1979-1981 and 1989-1994, and as he enters his eighth full season, every Oilers' team with whom he's been associated has had a winning season and earned a trip to the playoffs.

He's one of a handful of people who've served in top level execu-

tive capacities in three major professional sports.

McClure reports directly to Oilers' owner K.S. "Bud" Adams, Jr., and is responsible for the non-football business operations of the franchise. He has negotiated long-term local radio and television contracts for the Oilers and spearheaded the Oilers' training camp move to San Antonio's Trinity University. He recently concluded discussions with the Alamodome and the Dallas Cowboys for the playing of the annual Governor's Cup game in the San Antonio facility in 1995, 1996, and 1997.

Much of McClure's responsibilities fall in the area of strategic planning, and he has been Adam's point man on planning for a new playing facility for the team after the expiration of the current lease at the

Astrodome in 1997.

Following six years in private business, McClure entered the sports field in 1970 as Director of the Big Ten Conference Service Bureau. In 1973, he joined the NBA's Chicago Bulls as Director of Public Relations and Marketing.

In 1979, McClure joined the Oilers as Vice-President of Marketing and Public Relations. He conceived and administered the Oilers' "Luv Ya Blue!" promotion which has been hailed as one of the most suc-

cessful in sports history.

McClure went to the Chicago White Sox in 1981 as Vice-President of Marketing and in 1983 the White Sox became the first baseball team in Chicago history to draw 2 million fans. In 1983 and 1986, he was honored by Major League Baseball with the coveted Team Marketing Excellence Award and is the only two-time recipient.

He was elevated to Senior Vice-President of Marketing and Broadcasting in 1987 and played a key role in the planning and construction of the new Comiskey Park. He also served on the Board of

Directors of Major League Baseball Properties.

McClure has received numerous professional and community awards, is a Significant Sig of Sigma Chi Fraternity, and serves on the Alumni Board of Trustees of his alma mater, DePauw University in Greencastle, Indiana. He recently was named to the Board of Directors of the Houston Convention and Visitors Bureau.

Mike and his wife Brenda have two grown sons (Michael 27,

Matthew 24) and reside in Sugar Land, Texas.

SCOTT THOMPSON

Executive Vice-President/Finance



Scott Thompson joined the Oilers on September 9, 1991 as the team's Executive Vice-President/Finance. In that role, Thompson reports directly to Oiler Owner/President K.S. "Bud" Adams, Jr. In addition to his Oiler duties, Thompson also serves as the Executive Vice-President of Operations and Finance for KSA Industries, the Oilers' parent company.

Thompson's responsibilities with the Oilers comprise all financial aspects of the team's operations while monitoring treasury, accounting, and financial reporting functions. Additionally, Thompson is responsible for the companies' investments, dealings and negotiations with financial institutions, electronic data processing, player insurance,

and salary cap accounting.

Thompson serves on the Board of Directors of Adams Resources & Energy Inc., an energy company engaged in oil and gas exploration. He also serves on the Board of Crisis Intervention of Houston Inc., a United Way agency, which is dedicated to serving people in crisis

through intervention, education, training, and referrals.

Prior to joining the Oilers, the 35-year-old Thompson was with Arthur Andersen and Co., a world-wide accounting and consulting firm. In his ten years at Arthur Andersen, Thompson's main areas of concentration were banking, real estate, and sports industries. Additionally, he was heavily involved in business acquisitions and restructuring.

A native of Ft. Worth, Thompson graduated Magna Cum Laude from Stephen F. Austin University where he was actively involved as a member of Sigma Chi Fraternity. Scott and his wife Vanessa reside in Northwest Houston with their son Brandon and daughter Samantha.

THOMAS S. SMITH

Executive Assistant to the Owner/ Chairman of the Board/President



Thomas S. Smith currently serves as the Executive Vice-President and Chief Operating Officer of KSA Industries, the parent company of the Houston Oilers. In addition to that post, Smith is also the Executive Assistant to K.S. "Bud" Adams, Jr. Smith is involved with long range planning for the Oilers' organization and also serves as a liaison in the club's day-to-day operation with Adams. Additionally, he is on the Board of Directors of Adams Resources. Smith played a lead role in the planning of the 1988 Astrodome expansion.

A native of Houston, Smith has been with KSA Industries since 1974. He is a graduate of the University of Texas with a degree in fi-

nance.

Among his other activities, Smith is a past president and is currently on the Board of Directors of the Houston Ronald McDonald House. Smith also serves on the Board of Directors of the Red Cross (also on Executive Committee) and the Post Oak YMCA. In addition, he is chairman of the Steering Committee for the Texas Children's Development Council and is on the Board of Trustees of the Kinkaid School Endowment Fund. Previously, Smith was chapter chairman and a member of the Board of Directors and the Executive Committee for the March of Dimes. In 1986, Smith was the recipient of the Freedom Foundation Certificate of Merit.

Tommy and his wife Susie reside in Houston with their son Stuart and daughter Nancy.

MIKE HOLOVAK

Vice-President/Player Personnel and Scouting



This past January 27, Mike Holovak was named Vice-President/Player Personnel and Scouting for the Oilers after serving five seasons as the club's Executive Vice-President/General Manager (named GM 2/2/89, Exec. VP 7/2/89). Long regarded as one of the top personnel men in the National Football League, Holovak is a veteran of over 40 years in football administration including 35 in the professional ranks. Known for his honesty and integrity, Holovak joined the Oilers on February 15, 1981 and previously held positions within the club that included Director of Player Personnel and Assistant General Manager.

Holovak was an All-America football player for Boston College, playing for the Eagles from 1940-42 (co-captain in '42). In the January 1, 1943 Orange Bowl game, he set a record for the highest rushing average in that game with a 15.8-yard mark on ten carries for 158 yards. BC lost that Orange Bowl to Alabama 37-21, but Holovak scored three touchdowns (65, 34, 2 yds.). In January of 1984, he was inducted into the prestigious Orange Bowl Hall of Honor. Holovak was also inducted into the National Collegiate Hall of Fame in 1983 as well as being inducted into the State of Pennsylvania Hall of Fame in Hershey, Pa. Holovak is a

native of Lansford, Pa.

Following his collegiate career, Holovak was drafted in the first round by the Los Angeles Rams, but first served in the Navy until 1946. He played for the Rams in '46 before being traded to the Chicago Bears. In two seasons with the Bears (1947-48) under Head Coach George Halas,

Holovak played fullback and linebacker.

Holovak retired from pro football in 1949 to become the junior varsity coach at Boston College, and from 1951-59 he was BC's head coach, posting a 49-29-3 record during his tenure. When the new American Football League was formed, Holovak was one of the first employees hired by the Boston Patriots, becoming their Director of Player Personnel in 1959. Elevated to head coach after the fifth game in 1961, Holovak then guided the Patriots to the AFL Eastern Division title, posting a 7-1-1 record in the final nine games.

In 1964, Holovak assumed the Patriots' General Manager's duties along with his head coaching job. With a 52-46-9 record, he remains the winningest coach in Patriots' history. He left the Pats in 1968 to join the San Francisco 49ers, and has also been associated with the Oakland Raiders (1971) and the New York Jets (1972-76). He served as the Jets' head coach for one game in '76 following the departure of Lou Holtz. Holovak returned to the Patriots as a personnel assistant in 1977 before being promoted to Director of College Scouting the following year.

Mike and his wife Pauline live in Sarasota, Florida. They have two

grown daughters, Michele and Cindy.

JACK PARDEE

Head Coach



In his four seasons as the Houston Oilers' Head Coach, Jack Pardee's teams have been consistent winners. His squads have qualified for the NFL playoffs in each of his four years at the Houston helm, and Pardee's 65.6% winning percentage (42-22) is the best in team history. After molding one of the winningest teams in the NFL, Pardee now wants more...an AFC championship and a berth in the Super Bowl.

Last season, Pardee led the Oilers on a wild ride that culminated with a team record 11 consecutive victories. No team in the NFL won more games than did Pardee's Oilers who posted a 12-4 mark, the best record in franchise history. In addition, Houston captured the AFC Central Division championship for the second time in the last three years. Pardee was also named AFC Coach of the Year by the 101 Committee. The Oilers enter the 1994 season with a claim that no other NFL team can make...Houston has earned a playoff berth in each of the last seven years.

Pardee became the Oilers' 14th head coach when he signed a fiveyear contract on January 9, 1990. Upon his hiring, Pardee announced that the Oilers would utilize the "Run 'N Shoot" offense, would play exciting football, and would attempt to continue the Oilers' streak of qualifying for post-season play. And he has delivered.

The 1993 season included several additional highlights for

Pardee's Oilers. Among them:

 Pardee joined Pittsburgh's Chuck Noll as the only two coaches whose teams have gone undefeated (6-0) in the AFC's Central Division since the 1970 AFL-NFL merger. Noll accomplished that feat in 1975. Besides the Oilers, only six other franchises have ever gone through a season undefeated within their division.

• Houston's 11-game winning streak broke the team record of tenset in 1961-62. The Oilers' 11-game mark was the longest in the NFL in nine years (Miami won 11 straight in 1984). The Oilers were just the fifth team in league history to close the regular season with 11 consecutive wins. The undefeated 1972 Dolphins (14 straight) were the last team to accomplish that feat...the others who have done it include the 1934 Bears (13), the 1942 Bears (11), and the 1951 Browns (11).

The Oilers' total of 12 wins established a new franchise record.
 The Oilers had won 11 games four times previously: in 1962

(11-3), 1979 (11-5), 1980 (11-5), and 1991 (11-5).

- Houston tied the team record for home wins with seven (also done in 1988, 1991).
- The Oilers tied a 31-year-old team record by winning five consecutive road games. The club's 4-0 mark in both November and December marked just the third time in franchise history that the team had gone undefeated in both of those months in the same season (also 1961, 1962).
- For the fourth straight year, the Oilers were among the league's top three in both passing (1st in 1990-1992, 3rd in 1993) and total offense (1st in 1990, 2nd in 1991, 3rd in 1992-1993).
- The Oilers led the NFL in run defense, surrendering just 79.6 yards per game.
- Houston's defense forced 43 turnovers, which ranked second in the NFL. In addition, the Oilers racked up a league-leading 26 interceptions and led the NFL in third down defense.
- The Oilers set a team record by registering 52 sacks.
- The Oilers own the NFL's longest current streak of not having allowed a 100-yard rusher (24 games).
- From 1990-93, the Oilers have ranked in the NFL's top five in both third down efficiency and first downs per game.
- Houston's touchdowns allowed has shrunk from 51 in 1989 (prior to Pardee's arrival) to 26 in 1991, 28 in 1992, and 26 in 1993.
- The Oilers and the 49ers are the only two teams in the NFL to finish with winning records in each of the last seven seasons.
- The Oilers' 70-41 record since 1987 ties New Orleans for the third best record in the NFL during that span. Houston's 2645 points since '87 ranks second behind San Francisco's 2920.

Pardee is a proven winner, a man who has won "Coach of the Year" honors at every level he has been. Among his many other honors, Pardee has won such accolades in the National Football League, the United States Football League, the World Football League, and the Southwest Conference. He has a talented team that has made seven consecutive playoff appearances, but has yet to achieve its ultimate goals...an AFC championship and a Super Bowl trophy. Pardee wants to help the Oilers reach that next plateau and he plans on doing it the old fashioned way...with hard work, discipline, and determination.

Pardee joined the Oilers from the University of Houston where he had served as Head Coach since 1987. During his three Cougar seasons, his teams compiled a record of 22-10-1. In Pardee's first UH campaign, the team posted a 4-6-1 record but improved to 9-2 in his second year in 1988. That season, the Cougars finished in second place in the Southwest Conference while earning an Aloha Bowl invitation where they lost to Washington State. In 1988, Houston established over 100 NCAA and SWC combined records and finished in the top four nationally in per game averages for total yards (484.6), passing yards (377.5), and scoring (41.1). The Cougars also led the conference in total defense and passing defense. In 1989, UH again finished with a 9-2 slate and a second place finish (tied) in the Southwest Conference. The UH "Run 'N Shoot" offense steamrolled over its opposition, again setting over 100 NCAA/SWC records. The Cougars posted some amazing statistics, leading the nation in per-game averages for total yards (624.9), passing yards (511.3), and scoring (53.5). Houston also finished sixth nationally (1st in SWC) by allowing just 13.6 points per contest. Additionally, Andre Ware, the Cougars' Heisman Trophy-winning quarterback, set NCAA marks with 46 touchdown passes and 4699 yards passing.

Prior to his arrival at UH, Pardee spent 1986 as a scout for the Green Bay Packers. Before that, he served for two seasons (1984-85) as the Head Coach for the Houston Gamblers of the USFL, compiling a 23-13 record. His '84 squad won the division title with a 13-5 record as he garnered Coach of the Year honors. Led by quarterback Jim Kelly, the Gamblers led the league in total offense and scoring in both of Pardee's USFL seasons. Before leading the Gamblers, Pardee spent 1982 out of football, working as Vice-President/Marketing for Runnels

Mud Company in Midland, Texas. In 1981, he was the Defensive Coordinator for the NFL's San Diego Chargers as that club won the AFC's Western Division and advanced to the conference championship game before losing to Cincinnati.

From 1978-80, Pardee was the Head Coach for the Washington Redskins. In 1979, he led the team to a 10-6 record and Pardee received Associated Press NFL Coach of the Year honors. In 1975, Chicago Bears General Manager Jim Finks made Pardee the youngest head coach in the National Football League. Pardee coached the Bears through the '77 season when the team earned their first playoff berth since 1963. Named NFC Coach of the Year in 1976, Pardee's Bear teams improved from 4-10 to 7-7 to 9-5.

Pardee received his first head coaching assignment in 1974 with the Florida Blazers of the World Football League. While also carrying the title of general manager, Pardee led the Blazers to a 14-6 record, an Eastern Division title, and a berth in the league's championship game where they lost a 22-21 decision to Birmingham. His coaching career had officially begun the year before when he served as an assistant for the Redskins.

As a player, Pardee performed in the NFL for 15 years as one of the top linebackers in the league. A second round draft choice of the Los Angeles Rams in 1957, he played for them for 13 years despite sitting out the 1965 campaign while recovering from cancer (served as a special assistant at Texas A&M in '65). He was a Pro Bowler and an All-Pro selection for the Rams in 1963 and was named to the Rams' All-Time 40th Anniversary team. In 1971, Pardee was traded to the Redskins in a deal that involved six players and eight draft choices, and he earned All-Pro honors that year. In his two seasons with Washington, the team advanced to the playoffs both years and lost Super Bowl VII to the undefeated Miami Dolphins. He intercepted three passes in one game against the Cardinals in '71 and, upon his retirement following the '72 season, had notched 22 career interceptions and scored five TDs.

Collegiately, Pardee attended Texas A&M where he played both linebacker and fullback for Coach Paul "Bear" Bryant. While at A&M, he earned All-America, Academic All-America, and All-Southwest Conference honors. As a senior, Pardee helped lead the Aggies to a 9-0-1 mark and he was selected to play in the Blue-Gray and North-South all-star games.

He is a member of the Texas A&M Hall of Fame (inducted 1969), the National Football Foundation Hall of Fame (1986), the Texas Sports Hall of Fame (1987), and the Senior Bowl Hall of Fame (1990).

Extensively involved in community and charitable causes, Pardee is very active with the American Cancer Society on a local, state, and national level. He also is involved with the Fellowship of Christian Athletes, and donates his efforts to the Police Athletic League and the Drug Enforcement Agency.

Born John Perry Pardee on April 19, 1936, he is a native of Exira, lowa. Pardee was raised in Christoval, Texas where he starred in sixman football. Jack and his wife Phyllis have five children including sons Steven and Ted, and daughters Judee, Anne, and Susan.

PARDEE...

...is 14 wins shy of becoming the Oilers' all-time winningest coach (has 42 to Bum Phillips' 55). Pardee's winning percentage of .656 (42-22) is the best of any Houston coach.

...is 18-6 against AFC Central Division foes since becoming the Oilers' head coach in 1990 (7-1 vs. Cincinnati, 7-1 vs. Cleveland, 4-4 vs. Pittsburgh).

...has never lost a regular season game to Kansas City (5-0) or Tampa Bay (1-0).

...owns at least one victory as a head coach against every NFL team except Houston (0-2).

PARDEE'S HEAD COACHING RECORD

YEAR	TEAM	RECORD*
1974	Florida Blazers (WFL)	14-6 (2-1)
1975	Chicago Bears (NFL)	4-10
1976	Chicago Bears (NFL)	7-7
1977	Chicago Bears (NFL)	9-5 (0-1)
1978	Washington Redskins (NFL)	8-8
1979	Washington Redskins (NFL)	10-6
1980	Washington Redskins (NFL)	6-10
1984	Houston Gamblers (USFL)	13-5 (0-1)
1985	Houston Gamblers (USFL)	10-8 (0-1)
1987	University of Houston (NCAA)	4-6-1
1988	University of Houston (NCAA)	9-2 (Aloha Bowl, 0-1)
1989	University of Houston (NCAA)	9-2
1990	Houston Oilers (NFL)	9-7 (0-1)
1991	Houston Oilers (NFL)	11-5 (1-1)
1992	Houston Oilers (NFL)	10-6 (0-1)
1993	Houston Oilers (NFL)	12-4 (0-1)
Regular	season record as head coach	145-97-1
-	ootball League record	14-6
	Football League record	86-68
United States Football League record		23-13
NCAA re		22-10-1

^{*}Figures in parenthesis indicate post-season records

ALL-TIME COACHES' RECORDS

(Regular Season Only)

YEAR	HEAD COACH	W-L-T
1960-61 (a)	Lou Rymkus	11-7-1
1961, 1966-70(b)	Wally Lemm	37-38-4
1962-63	Frank "Pop" Ivy	17-11-0
1964	Sammy Baugh	4-10-0
1965	Hugh "Bones" Taylor	4-10-0
1971	Ed Hughes	4-9-1
1972-73 (c)	Bill Peterson	1-18-0
1973-74 (d)	Sid Gillman	8-20-0
1975-80	O.A. "Bum" Phillips	55-35-0
1981-83 (e)	Ed Biles	8-23-0
1983(f)	Chuck Studley	2-8-0
1984-85 (g)	Hugh Campbell	8-22-0
1985-89 (h)	Jerry Glanville	33-32-0
1990-93	Jack Pardee	42-22-0

(a) First five games of 1961

(b) Final nine games of 1961

(c) First five games of 1973.

(d) Final nine games of 1973

(e) First six games of 1983

(f) Final ten games of 1983 (g) First 14 games of 1985

(h) Final two games of 1985





Jack Pardee as an All-America at Texas A&M (left) and during his All-Pro career with the Los Angeles Rams (right).

ASSISTANT COACHES

CHARLIE BAGGETT



Receivers

2nd NFL Season, 2nd with Oilers

Born: January 21, 1953

In 1994, Charlie Baggett enters his second season as the Oilers' Receivers Coach having assumed that role on February 26, 1993. Under Baggett's guidance, Houston's "Fab Four" enjoyed another successful season in '93 as three members of the quartet (Webster Slaughter, Ernest Givins, Haywood Jeffires) ranked among the AFC's top 12 receivers. Baggett also oversaw the emergence of young Oiler receivers such as Gary Wellman. Despite the diversified offense planned for 1994, Baggett's corps of WRs should again be a cornerstone of the team.

Prior to joining the Oilers, Baggett spent ten years as an assistant coach at Michigan State, his alma mater. While at MSU, he tutored the receivers from 1983-84, 1986-87, and 1990-92, and coached the running backs in 1985 and 1988-89. Working for Spartan Head Coach George Perles, Baggett had several star pupils including Lorenzo White, Atlanta's Andre Rison, Miami's Mark Ingram, and

Tampa Bay's Courtney Hawkins.

From 1981-82, Baggett served as the receivers coach at Minnesota for Head Coach Joe Salem. While at UM, Baggett gained experience in the "Run 'N Shoot" offense which the Gophers used exclusively. He began his coaching career as the offensive backs coach at Bowling Green (1977-80) under former Michigan State Head Coach

Denny Stolz.

As a player, Baggett was a star quarterback at Michigan State after spending his freshman year at North Carolina. A Spartan QB from 1972-75, he ended his MSU career as the school's all-time total offense leader. As a senior, Baggett was the team's co-captain and set what was then an MSU single season total offense record (1713 yards). During his career at Michigan State, Baggett was named the team's Most Valuable Player and was also named to several All-Big Ten teams. He had a brief stint with the Hamilton Tiger-Cats of the Canadian Football League before embarking on his coaching career.

The 41-year-old Baggett owns a B.S. degree from Michigan State. A native of Fayetteville, North Carolina, Baggett has a daughter

named Camille (4/1/88) and resides in Houston.

TOM BETTIS



Defensive Backs

29th NFL Season, 4th with Oilers

Born: March 17, 1933

Tom Bettis is in the second season of his second stint as Defensive Backs Coach for the Oilers having previously held that position from 1986-87. A veteran of 28 years as an NFL coach, Bettis brings a wealth of knowledge and experience as a highly respected teacher of defensive backs. Last season, Bettis' charges led the NFL with 26 interceptions and his DBs scored five of Houston's NFL-best six defensive touchdowns. Bettis' talented group includes a mix of young veterans such as Cris Dishman and Bubba McDowell, with a talented group of age 25-or-under players like Marcus Robertson, Steve Jackson, Darryll Lewis, Blaine Bishop, Mike Dumas, and Tony Brown.

Before rejoining the Oilers, Bettis spent the 1991 season as the Defensive Backs Coach for John Robinson's Los Angeles Rams. Prior to that, he served in the same capacity for the Philadelphia Eagles from 1989-90. While with the Eagles, Bettis worked for former Oiler Defensive Coordinator Buddy Ryan who was then Philadelphia's head coach. In Bettis' first season in Philly, the Eagles led the NFL in interceptions while jumping 16 spots from the previous season in their league ranking for yards allowed.

Bettis spent the 1988 campaign in his second tour of duty as the defensive backs coach for the Kansas City Chiefs. He had returned to K.C. following his two seasons as DB coach for the Oilers. In Bettis' initial Houston season of 1986, the Oilers ranked second in the AFC in fewest passing yards permitted while allowing opposing quarter-backs to complete just 46.5% of their passes. In 1985, Bettis held the post of defensive coordinator/secondary coach for the Cleveland

Browns.

From 1978-84, Bettis was the defensive coordinator for the St. Louis Cardinals while also handling the secondary in his final three seasons there. In 1966, he joined Hank Stram's Chiefs staff and remained in Kansas City through the 1977 season. Serving as both defensive coordinator and defensive backs coach, Bettis' troops led their league or conference in interceptions from 1966-70 and in 1974. During his first tenure in K.C., the Chiefs appeared in a pair of Super Bowls (I, IV). Bettis was the Chiefs' interim head coach for the final seven games of the '77 season following the departure of Paul Wiggin. Bettis' non-playing career began when he served as a Chicago Bears' scout from 1964-65.

A native of Chicago, Bettis was a three-time All-Big Ten and two-time All-America selection (1953-54) at linebacker and guard at Purdue. He finished fourth in balloting for the 1954 Heisman Trophy and co-captained the 1955 College All-Stars. Bettis was Green Bay's first round draft choice in 1955 and he played linebacker for the Packers through 1961 (NFL champions that season). He was later traded to Pittsburgh and played for the Steelers in 1962 before finishing his playing career with the World Champion Bears in 1963.

Tom and his wife Valerie (6/4/55) have three grown daughters, Lisa, Karen, and Krista, plus six grandsons and twin granddaughters.

The Bettis' live in Pearland, Texas.

FRANK BUSH



Quality Control

8th NFL Season, 8th with Oilers Born: January 10, 1963

In 1994, Frank Bush's duties will again include quality control while also assisting the defensive positional coaches. Bush's involvement with quality control will include "breaking down" film of Oiler opponents and compiling coaching reports on their offensive/defensive tendencies. In 1992, Bush's first as an assistant coach, he was responsible for the team's linebackers. Under Bush's tutelage, several members of his LB corps had outstanding seasons. Al Smith earned All-Pro and Pro Bowl honors while Eddie Robinson was a productive contributor as a rookie. Bush was named a Houston assistant coach on May 15, 1992 after serving as the Oilers' college scout for the western states since July 1, 1987.

Bush, considered one of the most talented young players in the NFL, was an Oiler linebacker from 1985-86. He saw his playing career end in 1986 due to an irregularly narrow spinal canal. The 31-year-old Bush suffered a cervical sprain against Kansas City on September 21, 1986 and doctors then diagnosed the condition that forced him to retire.

In his rookie season of 1985, Bush played in all 16 games with 11 starts and contributed 114 tackles and four quarterback sacks. For his efforts, he was selected to UPI's First Team All-NFL Rookie squad. Bush opened the '86 season as the club's starting right outside linebacker. He was a fifth round draft choice of the Oilers in 1985 out of North Carolina State. As a three-year starter for the Wolfpack, Bush compiled 247 tackles, 15 sacks, and four interceptions. Bush earlier starred at Clarke Central High School in his hometown of Athens, Georgia.

Born January 10, 1963, Frank and his wife Stephanie live in Houston.

DICK COURY



Offensive Coordinator

18th NFL Season, 1st with Oilers

Born: September 29, 1929

Dick Coury joined the Oilers as Offensive Coordinator last February 8. His main mission will be to help Assistant Head Coach/Offense Kevin Gilbride diversify the Oilers' "Run 'N Shoot." As part of that expansion of the team's offense, Coury will be responsible for indoctrinating the use of a tight end into Houston's attack. Coury will also assist Gilbride with the implementation of additional offensive formations. Coury joins an offense that has been one of the most successful in the NFL over the past four seasons. In each of those campaigns, Houston has ranked among the league's top three in total offense. In three of those four years, the Oilers have boasted the NFL's

#1 passing attack.

A veteran NFL coach, Coury brings a wealth of solid experience to Houston. He came to the Oilers after spending the 1993 season coaching tight ends for the Minnesota Vikings. From 1991-92, Coury was the Offensive Coordinator for the New England Patriots after spending 1986-90 coaching quarterbacks for the Los Angeles Rams. While with the Rams, Coury tutored QB Jim Everett who enjoyed his most productive seasons under Coury. While Coury was with the Rams, Everett twice led the league in touchdown passes while also becoming the first quarterback in Rams' annals to throw for over 4000 yards.

Coury was a head coach in all three years of the United States Football League's existence as the boss of the Breakers. That franchise spent 1983 in Boston before relocating to New Orleans in 1984 and to Portland in '85. He was named USFL Coach of the Year in 1983. His Breaker teams competed against current Oiler Head Coach Jack Pardee's Houston Gambler clubs. Coury got the opportunity to be a USFL head coach after spending six seasons (1976-81) as Wide Receivers Coach for the Philadelphia Eagles under Head Coach Dick Vermeil. The '81 Eagles squad advanced to the Super Bowl. In 1975, Coury was the Linebackers Coach for the San Diego Chargers.

Coury got his first professional head coaching post in 1974 when he served as Head Coach/President of Operations for the Portland Storm of the World Football League. Ironically, Pardee got his first pro head coaching spot the same year for the WFL's Florida Blazers. Coury went to the Storm after tutoring wide receivers for the Denver

Broncos from 1972-73.

From 1970-71, Coury was the Head Coach for Cal State Fullerton's new program, leading the Titans to a pair of winning records and a bowl appearance. Prior to assuming that job, Coury was John McKay's Defensive Coordinator at USC from 1967-69 as the Trojans earned a Rose Bowl berth in each of those seasons and captured the national championship in '67. Coury began his coaching career as the head coach at Mater Dei High School in Santa Ana, California where he posted a nine-year record of 96-9-3. Heisman Trophy winning QB John Huarte (Notre Dame, 1964) was one of Coury's players at Mater Dei.

As a player, Coury was a quarterback at Notre Dame, earning his degree in 1951. He is a native of Athens, Ohio. Dick and his wife Bonnie have seven children including sons Mike (40), Rick (38), Steve (37), Rob (35), and Tim (30), and daughters Catherine (34) and Linda

(32).

JEFF FISHER



Defensive Coordinator

9th NFL Season, 1st with Oilers

Born: February 25, 1958

Jeff Fisher became the Oilers' Defensive Coordinator last February 9 after spending the previous two seasons as the Defensive Backs Coach for the San Francisco 49ers. Fisher's hiring was a perfect fit for

the Oilers who were looking for a young, aggressive coach who had experience in the "46" defense. Fisher had worked with the "46" for several years with former Houston Defensive Coordinator Buddy Ryan.

Fisher takes over a defense that achieved dominant status in 1993 but has since lost several key components to free agency. Last season, the Oilers led the NFL in sacks (52), interceptions (26), run defense (79.6 yards per game), opponent third down efficiency (30.8%), and defensive touchdowns (6). Houston's 43 takeaways ranked second in the league behind Buffalo's 47. Fisher's challenge lies in the ability to mix in the necessary new players with the returning veterans while still maintaining a high level of performance.

Prior to working for San Francisco, the 36-year-old Fisher served as Defensive Coordinator for the Rams for the 1991 season. From 1986-90, he was an assistant coach for Ryan with the Eagles, holding the title of Defensive Backs Coach from 1986-88 before becoming the NFL's youngest Defensive Coordinator. In 1989, under Fisher's tute-lage, the Eagle "D" ranked first in the NFL in interceptions (30) and sacks (62). The following season, Philly's defense paced the league in

rushing defense and ranked second in sacks.

From 1981-85, Fisher was a cornerback for the Chicago Bears after being a seventh round draft choice from USC. He missed the Bears' '85 Super Bowl season, spending the year on injured reserve with an ankle injury that prematurely ended his playing career. During that season, Fisher assisted Ryan as an "unofficial" coach as the Bears ultimately defeated the New England Patriots in Super Bowl XX. Overall, Fisher played in 49 games for the Bears and had five interceptions while also returning punts and kickoffs. He remains the Bears' all-time leader in punt return yards-season (509, 1981); punt returns-season (58, 1984); and punt returns-game (8, 12/16/84). Fisher's 88-yard punt return for a touchdown in 1981 (9/20/81 vs. Buccaneers) was the longest PR by a Bear in 39 years.

As a collegian, Fisher played for John Robinson in a star-studded defensive backfield that included Ronnie Lott, Dennis Smith, and Joey Browner. Current Oiler center Bruce Matthews was also one of Fisher's USC teammates. Fisher's career statistics included five interceptions and 108 tackles. He also served as the Trojans' backup placekicker and was a PAC-10 All-Academic selection in 1980.

Fisher, a native of Culver City, California, was a high school All-America wide receiver at Woodland Hills (Cal.) H.S. Jeff and his wife Juli have three children including sons Brandon (6/19/87) and

Trenton (6/19/92), and daughter Tara (1/27/89).

KEVIN GILBRIDE



Assistant Head Coach/ Offense

6th NFL Season, 6th with Oilers

Born: August 27, 1951

This past February 8, Kevin Gilbride was promoted from Offensive Coordinator to Assistant Head Coach/Offense. Even with his promotion, Gilbride will continue to oversee the Oilers' offense as they diversify from an exclusive Run 'N Shoot attack. In his five seasons with Houston, Gilbride has established himself as one of the top offensive minds in the National Football League. That claim is backed up by statistics: the Oilers ranked #1 in the NFL in passing yards from 1990-92 and were third in '93; for the fourth straight season, Houston

was among the league's top three in total offense (first in 1990, second in 1991, third in 1992-93); the Oilers have scored more points over the last four years than 26 of the NFL's other 27 clubs; and from 1990-93, the Oilers ranked in the NFL's top five in both third down efficiency and first downs per game. Gilbride served as offensive coordinator since January 30, 1990 after being the Oilers' quarterbacks coach for the 1989 season.

Before arriving in Houston, Gilbride coached at East Carolina University where he served as Offensive Coordinator in 1988 after being the Pirates' Passing Game Coordinator in 1987. In '88, utilizing the four-wide receiver offense, the Pirates averaged 390.5 yards and over 26 points per game playing a schedule that included six bowl teams (West Virginia, Miami, Florida State, Syracuse, South Carolina,

Southern Mississippi).

Prior to joining East Carolina, Gilbride was slated to be the Offensive Coordinator for the Montreal Alouettes of the Canadian Football League for the '87 campaign, but the club folded prior to the season. From 1985-86, Gilbride coached the four-wide receiver offense for the CFL's Ottawa Roughriders, serving as Quarterbacks/Receivers Coach in '85 before being elevated to Offensive Coordinator. From 1980-84, he was the Head Coach at Southern Connecticut State University in New Haven where the Owls posted a 35-14-2 mark during his tenure. During that span, SCSU was twice nationally ranked in NCAA Division II. While at Southern Connecticut, Gilbride was named Division II (ECAC region) Coach of the Year (1982), New England Coach of the Year (1983), and Walter Camp Division II Coach of the Year (1983).

Before joining SCSU, Gilbride served as Defensive Coordinator at American International University in Springfield, Mass. from 1978-79, and as Defensive Coordinator at Tufts University from 1976-77. Gilbride began his college coaching career at Idaho State where he was Defensive Ends Coach in 1974 and Secondary Coach in 75.

In 1992, Gilbride's courage captivated the football public. When a routine insurance physical revealed a cancerous kidney, Gilbride was required to immediately have the kidney surgically removed (12/11/92). Despite medical projections that said he would be "out of action" for three-six weeks, Gilbride courageously fought his way back to the team, missing just two games before his return to the Oiler sidelines.

Gilbride earned a bachelor's degree from Southern Connecticut where he played quarterback and tight end as a three-year starter. A native of North Haven, Connecticut, Gilbride also has a master's degree from Idaho State. Kevin and his wife Deborah (1/4/75) live in Missouri City, Texas with their two daughters, Kelly (9/17/75) and Kristen (6/19/77), and son Kevin (12/14/79).

FRANK NOVAK



Special Teams/ Running Backs

6th NFL Season, 6th with Oilers

Born: May 18, 1938

This past February 23, Frank Novak was named as the Oilers' Special Teams/Running Backs Coach after serving as the club's Running Backs Coach for the previous five seasons. Novak inherited special teams duty from Gregg Williams who is now coaching the

Oiler linebackers. One of the most popular coaches to ever work for the Oilers, Novak and Assistant Head Coach Kevin Gilbride are the two senior members of Houston's coaching staff.

Special teams-wise, Novak takes over a unit that has finished first and sixth in the NFL in kickoff coverage, and has had the NFL's top punting game in each of the past two seasons. As far as the running game, the Oilers have rated among the league's top five in average gain per rush in both 1992 and 1993. Novak has tutored 1000-yard rushers the past two seasons with Lorenzo White running for 1226 yards and a Pro Bowl berth in '92 and Gary Brown exploding onto the

scene with 1002 yards in just eight games last year.

The 56-year-old Novak came to Houston from the University of Missouri where he spent the 1988 season as the Tigers' Running Backs Coach. In 1986, he was the Quarterbacks Coach at the University of Massachusetts. He accepted the position at UMass after the Birmingham Stallions of the United States Football League folded. Novak was slated to be the Stallions' Offensive Coordinator in 1986 after serving as their Receivers Coach in '85. Novak spent the 1984 campaign as the Running Backs Coach for the USFL's Oklahoma Outlaws under Head Coach Woody Widenhofer whom he would later work for at Missouri.

Prior to joining the USFL, Novak served six seasons as an assistant coach at Holy Cross (1978-83). He was the Crusaders' Offensive Backs Coach from 1978-81 before being elevated to Offensive Coordinator. From 1976-77, he was the Offensive Coordinator at Western Illinois after spending the 1974-75 seasons at the University of Virginia (Quarterback Coach in '74, Offensive Backfield Coach in '75).

In 1973, Novak was hired to be the Offensive Coordinator at East Carolina as the Pirates won the Southern Conference championship that season. He began his college coaching career in 1966 at his alma mater, Northern Michigan. At NMU, he was the Offensive Backs/Receivers Coach from 1966-70 before being promoted to Offensive Coordinator (1971-72). Prior to that, Novak was a high school coach in New London, Connecticut and in Iron Mountain, Michigan.

Novak was an AP Honorable Mention All-America quarterback at Northern Michigan where he received both his bachelor's and master's degrees. A native of Leominster, Massachusetts, Frank and his wife Ellen (3/23/81) have one son, Jason, and live in Missouri City, Texas. Frank also has four grown children who live in the New England area including son Frank Jr. and daughters Kimberly, Tracy, and Linda.

JIM STANLEY



Defensive Line

11th NFL Season, 6th with Oilers Born: June 22, 1934

The play of Jim Stanley's defensive line was a primary reason for the success of the Oilers in 1992. Houston established a team record with an NFL-best 52 sacks (after posting 50 in 1992). In addition, the Oilers led the league in run defense, permitting just 79.6 yards per game. Houston has not allowed a 100-yard rusher in 24 games, the best current streak in the league. Stanley and his charges will face a challenge in 1994...two of his stalwarts, William Fuller and Sean Jones, were lost to free agency. With an anchor of Pro Bowlers Ray

Childress and Lee Williams, plus rising star Glenn Montgomery. Stanley will rely on his veteran coaching skills to form another topnotch unit for the Oilers. Stanley is hoping for immediate help from the club's top two draft choices, DEs Henry Ford and Jeremy Nunley.

Stanley is currently in his 11th season of NFL coaching and owns more league coaching experience than anyone else on the Houston staff except for Tom Bettis and Dick Coury. Stanley joined the Oilers full-time in his current role in January, 1990 after spending half of the '89 campaign with the club when former Defensive Line Coach Doug Shively underwent minor heart surgery. Stanley continued as a "special assistant" until December of that year following Shively's return.

Before joining the Oilers, Stanley served as the Defensive Coordinator for the Tampa Bay Buccaneers in 1986. Prior to that, he was the Head Coach for the Michigan Panthers of the United States Football League from 1983-84, compiling a 22-14 record during that span. In 1983, his Panthers posted a 12-6 record as the team won the inaugural (ISFL championship and Stanley earned Coach of the Year honors. That squad featured such current NFL stars as WR Anthony Carter and QB Bobby Hebert. From 1980-82, he was the Defensive Line Coach for the Atlanta Falcons as that '80 team recorded a 12-4 mark. Stanley served in that same capacity for the New York Giants in 1979.

Stanley was the Head Coach at Oklahoma State for six years (1973-78), posting a 35-33-2 mark during that term. His teams earned bowl victories in 1974 (Fiesta) and 1976 (Tangerine), and his '76 squad was the Big Eight co-champions (9-3). While holding that post, he also was selected to coach in the East-West Shrine Game (1973), the Hula Bowl (1977), and the Japan Bowl (1977). Before being elevated to head coach, he was the Cowboys' Defensive Coordinator/Assistant Head Coach for the 1972 campaign. Prior to arriving at OSU, Stanley was the Defensive Coordinator for the Winnipeg Blue Bombers of the Canadian Football League (1971-72). He also worked as the Defensive Coordinator at Navy (1969-70) and Oklahoma State (1963-68). His first two college positions came as an assistant coach at SMU (1961) and at Texas El Paso (1962). Stanley began his coaching career in the Amarillo high school system from 1959-60

As a player, Stanley was a three-year starter at Texas A&M under Paul "Bear" Bryant. While playing both ways for the Aggies (guard and defensive tackle), one of his teammates was Oiler Head Coach Jack Pardee. A&M's 1956 squad was undefeated and Stanley earned All-Southwest Conference honors.

Born June 22, 1934 in Dunham, Kentucky, Jim and his wife Sylvia have four grown children including daughters Rhonda (10/19/57) and Starlyn (6/14/62), plus sons Mark (2/12/60) and Matthew (10/19/67). The Stanleys reside in Pearland, Texas.

STEVE WATTERSON



Strength and Rehabilitation

11th NFL Season, 9th with Oilers

Born: November 27, 1956

Steve Watterson is recognized as one of the top strength and rehabilitation experts in the NFL. In 1992, Watterson received the biggest honor of his career when he was named Professional Strength and

Conditioning Coach of the Year. Watterson has been instrumental in helping to develop and implement various strength and conditioning programs with the Oilers. He directs the Oilers' successful off-season conditioning program that is widely credited with helping towards Houston's ascent to perennial playoff status. Watterson joined the Oilers in 1986 as Strength and Conditioning Coordinator before becoming an assistant coach in those areas prior to the 1988 season.

Before coming to the Oilers, Watterson spent two seasons (1984-85) as the assistant trainer for the Philadelphia Eagles. From 1979-80, he served as the Head Trainer at Tucson (Ariz.) High School before accepting a similar post at Amphitheater High School in Tucson (1980-84). Watterson's other activities have included serving as a trainer at the 1982 Olympic Development Camp and at the National Sports Festival in Colorado Springs in 1983. Following the 1990 season, Watterson received national attention when he personally supervised the rehabilitation of auto racing superstar A.J. Foyt. Foyt was able to come back from severe leg injuries to race in the 1991 Indianapolis 500.

Watterson has patents pending on shoulder and leg rehabilitation devices and on a leg measuring device through his company, Kelsea Plus Corp. He received his bachelor's degree from Rhode Island and his master's degree from Arizona.

A native of Newport, Rhode Island, Steve and his wife Kathryn (7/2/94) reside in Sugar Land, Texas with daughter Kelsea (9/27/88).

GREGG WILLIAMS



Linebackers

5th NFL Season, 5th with Oilers Born: July 15, 1958

In 1994, Gregg Williams will face his third different coaching assignment in the last three seasons. But if anyone can rise to that challenge, it's the 36-year-old Williams.

This season, he assumes control of the Oilers' linebackers after spending the '93 campaign as the team's special teams coach. In his one year of handling that responsibility, Williams' unit showed a renewed aggressiveness that quickly earned respect around the league. The Oilers had the top-rated punting game, were third in field goal percentage, and rated sixth in kickoff return defense. In taking over the linebackers, Williams will have plenty of young talent to call upon including Eddle Robinson, Joe Bowden, and Micheal Barrow, as well as Pro Bowler Al Smith.

From 1990-92, Williams served as the club's quality control coordinator. In that role, he was responsible for "breaking down" film of Oiler opponents and compiling coaching reports on their offensive/defensive tendencies. In addition, Williams has previously assisted in the coaching of the Oilers' defensive backs, has set up the "scout" teams for Oiler practice sessions, and has helped the defensive coaching staff on game day.

Prior to joining the Oilers, Williams spent the 1988-89 seasons as a graduate assistant (worked with linebackers) at the University of Houston for current Oiler Head Coach Jack Pardee. From 1984-87, Williams was the head coach at Belton (Mo.) High School after spending the 1980-83 campaigns as an assistant coach at Excelsior Springs (Mo.) High School.

A native of Excelsior Springs, Missouri, Williams played football (quarterback) and baseball at Northeast Missouri State where he received his B.S. degree. He later earned his master's in education from Central Missouri State. Gregg and his wife Leigh Ann (8/5/78) have two sons, Blake (12/30/84) and Chase (10/16/91), and a daughter Amy (3/12/90). The family resides in Katy, Texas.

BOB YOUNG



Offensive Line

5th NFL Season, 5th with Oilers Born: September 3, 1942

Bob Young has perhaps the toughest job of any Oiler assistant coach. Young oversees a group that must protect the quarterback. Considering that in each of Young's five Houston seasons, the Oilers have attempted more passes than any other NFL team, it is clear why Houston's offensive success begins with its offensive line. And that line has allowed the Oilers to lead the NFL in passing in three of the last four years, and to rank among the league's top three offenses in each of the past four seasons. Young's line has also keyed a running attack that has ranked among the NFL's top four in average gain per rush in both 1992 and '93. Led by perennial Pro Bowler Bruce Matthews, Young's "O-line" features a solid mix of veterans and youth that displays the promise of another successful season.

Young came to the Oilers after spending five seasons as an assistant under current Houston Head Coach Jack Pardee. From 1987-89, Young was the Offensive Line Coach for the University of Houston as the Cougars posted records of 4-6-1, 9-2, and 9-2. In 1989, Young's line blocked for Heisman Trophy winner Andre Ware as the Cougars set over 100 NCAV/Southwest Conference records for the second year in a row. UH led the nation in per game averages for total yards

(624.9), passing yards (511.3), and scoring (53.5).

Before coaching for the Cougars, Young served as the Offensive Line/Strength and Conditioning Coach for the Houston Gamblers of the United States Football League from 1984-85. During his two Gambler seasons, the team twice led the league in total offense and scoring. In '84, the team posted a 13-5 mark and won a division title.

Young enjoyed an outstanding 16-year professional playing career, primarily as a guard. He played for the Denver Broncos of the then-American Football League from 1966-70 before being traded to the Oilers prior to the '71 campaign. After being acquired on waivers by St. Louis in September, 1972, Young launched a nine-year Cardinal career. During that time, he twice earned All-Pro honors while being part of the offensive line that set the NFC record for fewest QB sacks allowed in a season (7). Young returned to the Oilers in 1980 before closing out his playing career with New Orleans in '81.

Young began his college career at Texas under Head Coach Darrell Royal, earning All-Southwest Conference honors before transferring to Howard Payne. He holds a B.S. from Southwest Texas State

and a master's from Sam Houston State.

Born September 3, 1942 in Marshall, Texas, Bob resides in Missouri City, Texas with his wife, Mickey (2/7/90) who is a doctor. Bob also has three grown children including daughters Kathy (28) and Jill (26), and son West (24).

PRO PERSONNEL

RICH SNEAD



Director of Pro Personnel

7th NFL Season, 1st with Oilers

Born: November 6, 1955

This past June 27, Rich Snead joined the Oilers in the newly-created position of Director of Pro Personnel. Snead's responsibilities will include the evaluation and grading of league personnel, researching free agents, and monitoring waiver and possible trade transactions.

Snead came to the Oilers after spending four seasons (1990-93) as a pro football scout for the Los Angeles Raiders. Prior to his stint with the Raiders, Snead worked as a scout for the San Diego Chargers from 1988-89. He began his pro career in the United States Football League (USFL), serving as Director of Player Personnel for the Los Angeles Express from 1984-86 after spending the '83 season as a scout for the Oklahoma Outlaws.

Snead's coaching experience includes a stint as wide receivers and quarterbacks coach at Santa Ana College from 1979-82. He earned his degree in physical education from Long Beach State University.

A native of San Gabriel, California, Rich and his wife M'Lissa have one son, Bill (18).

COLLEGE SCOUTING RAY BIGGS



College Scout

1st NFL Season, 1st with Oilers

Born: October 12, 1946

In his first season with the club, Ray Biggs will be responsible for scouting the west coast for the Oilers. Biggs joined the team this past June 28 after spending five years (1989-93) as a northwest area scout for National Football Scouting, Inc.

Prior to his scouting work, Biggs embarked on a successful coaching career, starting as an assistant at Walla Walla Community College (1969-71). In 1972, he began work on his master's degree at Colorado State and was a graduate assistant with the football program. From 1976-82, he was the assistant head coach and coordinated recruiting at Mesa State College before moving to Yakima Valley College (1983-89) in a similar role.

A native of Walla Walla, Washington, Biggs played two years at de-

fensive tackle at Montana State where he earned a B.S. in business management. He received his master's degree in college student personnel administration from Colorado State in 1975.

Born October 12, 1946, Ray and his wife Lynn (6/10/72) have two sons, Dave (16) and Chris (13). The family resides in Selah, Washington.

C.O. BROCATO



College Scout

17th NFL Season, 17th with Oilers Born: October 31, 1929

C.O. Brocato joined the Oilers in 1981 for his second tour of duty with the club as a scout. He is responsible for researching all college talent in the central United States. Brocato was recently selected as one of the top ten scouts in the NFL in a newspaper poll of league general managers.

Following his graduation from Baylor University, Brocato coached in the high school ranks as Head Coach at Jesuit High School in Shreveport, Louisiana. In 1968, he assumed the title of Defensive Coordinator at Northern Arizona, remaining at the Flagstaff school for three seasons. From 1971-74, he held a similar post at Texas-Arlington before joining the Oilers in a scouting capacity from 1974-76. From 1977 until rejoining the Oilers, Brocato served as a scout for the United Scouting Combine.

Born October 31, 1929, C.O. and his wife Lucy have one daughter, Becky. The family resides in Arlington, Texas.

GLENN CUMBEE



College Scout

9th NFL Season, 9th with Oilers Born: September 2, 1948

The man responsible for scouting the southeast and midwest regions for Houston is ninth-year Oiler scout Glenn Cumbee.

As a collegian, Cumbee attended Baptist College and the University of South Carolina. He then embarked on a successful high school coaching career in South Carolina, first serving as Head Coach at Paul Knox High School in North Augusta (1970-71) before moving to Ridge Spring-Monetta High School from 1972-73. In 1974, Cumbee began a stint as Defensive Coordinator at Newberry (S.C.) College, remaining there until 1978. He coached the linebackers at East Tennessee State in 1979 before entering private business for two years. In 1982, Cumbee joined the National Scouting Combine before accepting his current position with the Oilers.

Born September 2, 1948, Glenn and his wife Susan have a daughter, Meredith (6/25/79), and reside in Newberry, South Carolina.

DUB FESPERMAN



College Scout

14th NFL Season, 14th with Oilers

Born: December 21, 1933

The responsibilities of scouting the east coast for the Oilers belongs to Dub Fesperman. The 60-year-old Fesperman joined the Oilers in 1981 after a successful college coaching and scouting career.

A graduate of Duke University where he played both football and baseball, Fesperman began his career as a coach in the North Carolina school system from 1957-1960, After that, he accepted a position as Defensive Line Coach at Wake Forest, spending three years working for the Demon Deacons. From 1964-66, Fesperman served in the same capacity at Tulane (Asst. Head Coach in '66) before joining Bobby Dodd's staff at Georgia Tech (1967-68.). In 1969, Fesperman became the Defensive Coordinator at Massachusetts before accepting a similar post at Dartmouth (1972-74). Fesperman joined the CEPO Scouting Combine in 1975 (later merged with United States Scouting Service) before coming to the Oilers.

Born December 21, 1933, Dub and his wife Marie have two grown daughters, Anne and Sandra. The family resides in Pinehurst, North Carolina.

ADMINISTRATIVE STAFF



STEVE UNDERWOOD Vice-President/ General Counsel

On March 6, 1992, Steve Underwood joined the Oilers in the newly-created position of Vice-President/General Counsel. In his post, Underwood handles a myriad of legal functions including involvement in player contracts, promotional and corporate contracts, and litigation. He also serves as General Counsel for KSA Industries which is K.S. Adams Jr.'s private holding company.

Prior to joining the Oilers, Underwood was an attorney for the Houston firm of Caldwell and Hurst since 1977. For his entire tenure there, Underwood served as the Oilers' primary counsel, Caldwell and Hurst had handled the Oilers' legal affairs since the team's 1960 inception. While at Caldwell and Hurst, Underwood was also very involved with legal issues in the fields of oil and gas, credit unions, and automobile dealerships.

From 1981-85, Underwood also served as a part-time business law/real estate instructor at San Jacinto Junior College. He also worked in that same capacity at Baytown's Lee College from 1980-81. Underwood is a member of the Houston Bar Association, is a licensed attorney in the U.S. Federal Court system, and is a member of the Entertainment and Sports Law Section of the State Bar of Texas. He has also been a frequent lecturer on sports law. Underwood was is-

sued a special citation in 1990 by a student society at Texas Southern University's College of Law for his "educational contribution to the col-

lege.

A native of Baytown, Texas, Underwood received his B.S. degree from the University of Texas and his law degree from the University of Houston. From 1974-76, while a law student at UH, he was a legislative aide in the Texas State Legislature.

Steve has three children including daughters Christy (4/6/74) and Melissa (1/11/80), and son Dennis (12/12/91). Steve and his wife

Frances reside in Rosharon, Texas.



DON MacLACHLAN Senior Vice-President/ Marketing and Broadcasting

On February 1, 1991, the Oilers named Don MacLachlan as the team's Vice-President/Marketing and Broadcasting. He was promoted to Senior-Vice President on September 2, 1993. MacLachlan joined the Oilers from Northwestern University where he served as Associate Athletic Director for Public Affairs.

In his present position, MacLachlan is responsible for overseeing the daily operations of the Oilers' marketing, broadcasting, ticket office, and public relations departments as well as overseeing all aspects of game day operations and presentation at Oiler home games. In addition to working closely in continuing the Oilers' marketing efforts, MacLachlan is also very involved as a primary Itaison between the Oilers and KTRH (radio contact) and Raycom (pre-season TV, weekly shows).

At Northwestern, MacLachlan was responsible for coordinating and negotiating all radio and TV contracts, preparing sales proposals while securing corporate sponsorships, coordinating game management, preparing revenue projections, and developing the Wildcats'

marketing plan.

Prior to his promotion to Associate Athletic Director in 1988, MacLachlan served from 1985-88 as NU's Assistant Athletic Director. In that role, he supervised Northwestern's ticket office, sports information office, and sales and promotions. From 1981-85, MacLachlan was the Wildcats' Athletic Ticket Manager, handling all phases of the school's ticket operations including distribution, advertising, sales, accounting, and printing. He joined Northwestern in 1978 as their Assistant Sports Information Director and also assumed the duties of Head Men's Golf Coach the following year.

The 38-year-old MacLachlan is a native of Bloomfield Hills, Michigan and is a graduate of the University of Michigan. He and his wife Kathy have two daughters, Shannon (3/12/89) and Kelly

(10/8/93). The family resides in Sugar Land, Texas.



LEWIS MANGUM Director of Business Operations

In February of 1989, Lewis Mangum returned to the Oilers with the title of Executive Administrator. On March 26, 1990, he was named Director of Business Operations. In that position, Mangum is responsible for training camp, team travel, company purchasing, day-to-day administration of Sky Box Management, and serves as a liaison with Astrodome USA.

The 57-year-old Mangum previously had over 23 years of experience working for the Oilers and also for Owner K.S. "Bud" Adams, Jr.'s Ada Oil Company. From 1961-65, Mangum was an Accounting Supervisor for Ada before moving over to

the Oilers in '66. While serving as Business Manager, he left the Oilers in 1983 after having also served the club as an accountant, controller, and Director of Ticket Operations.

From 1983-85, Mangum was the Director of Operations for the Houston Gamblers of the United States Football League. After working for the Gamblers, he joined the Greater Houston Orthopedic Center as Manager of Business Affairs, a position he held until rejoining the Oilers.

Mangum, a native of Kosciusko, Mississippi, attended the University of Mississippi before graduating from the University of Houston. Lewis and his wife LaVerne have twin daughters, Lucy and

Laura, and a son, Larry. The Mangums live in Pearland, Texas.



DAVE PEARSON Director of Media Relations and Services

Dave Pearson is currently in his first season as Director of Media Relations and Services for the Oilers. He rejoins the club after spending the last two seasons as the Assistant Director of Public Relations with the Los Angeles Rams (1992-93). Pearson was previously with the Oilers from 1990-91, serving as an intern in media services.

Prior to his first stint with the Oilers,

Pearson worked as an intern with the Seattle Seahawks from 1989-90.

With the Oilers, Pearson is responsible for coordinating all football related media coverage for the team. Pearson is the liaison between the local/national media and the Oiler players and coaches. He also writes the team's press releases, compiles statistics, and works in conjunction with the TV networks in the televising of Oiler games.

A native of Tacoma, Washington, Pearson earned a B.A. in communications from Pacific Lutheran University in 1989 after transferring

from Whitworth College (Spokane, WA).

Dave and his wife Elizabeth (5/30/92) are expecting their first child this winter.



ROD ST. CLAIR Director of Public and Community Relations

This past June 28, Rod St. Clair was named to the newly-created position of Director of Public and Community Relations. In that position, St. Clair is responsible for establishing a community relations program through work with the front office, players, and coaches. In addition, he will be the point man for media inquiries on all non-football related stories. St. Clair will also be involved

with the NFL player program geared toward post-football career devel-

opment.

The 34-year old St. Clair comes to the Oilers from the Indianapolis Colts where he was the Assistant Director of Public Relations since 1990. In addition to assisting in the media relations area, St. Clair served as the Colts' GameDay editor, as well as player appearance representative and handling all community relations aspects for the team. Prior to joining the Colts, St. Clair was an assistant in the Promotions and Public Relations Department of the Los Angeles Clippers of the National Basketball Association (1987-89).

A graduate of Ohio University with both a B.S. degree in journalism and a master's in sports administration, St. Clair began his career as a sports and news reporter for WOUB radio and television in Athens, Ohio, followed by stints at Elmhurst (Illinois) College, California Polytechnic State University in Pomona, and Mt. San

Antonio College in Walnut, California,

A native of Columbus, Ohio, Rod and his wife Suzanne (9/25/92) have two children, stepson Michael (1/16/84) and daughter Chelsea (5/4/94).



JACKIE CURLEY Controller

During this past off-season, Jackie Curley was named as the Oilers' Controller. She assumed that position after serving as Tax Manager for K.S. "Bud" Adams' KSA Industries since 1989. Curley's responsibilities include supervising the Oilers' accounting department, maintaining a system of internal accounting controls, and assisting in salary cap accounting.

Prior to joining KSA Industries, Curley

worked from 1985-89 for the Houston accounting firm of Coopers and Lybrand.

A graduate of the University of Denver, Curley also earned an MBA from Rice University. A native of Annapolis, Maryland, she is single and resides in Houston.



MARILAN LOGAN Director of Accounting Services

Marilan Logan serves as the Oilers' Director of Accounting Services. Logan's responsibilities include accounting for player contracts, maintaining the club's financial records, and aiding club management with special projects. She was previously the Controller for KSA Industries (the Oilers' parent company) from 1978-84 and for the Oilers from 1982-90.

Prior to joining the Oilers, Logan was in the cost accounting department for Reed Tool Company.

Marilan and her husband Ricky reside in Kingwood, Texas with their three children, Sandy (5/31/70), Jeff (9/10/75), and Roy (12/11/80).



MIKE MULLIS Director of Ticket Administration and Services

Mike Mullis joined the Oilers' organization in June, 1987 as the team's Ticket Manager. In March, 1990, he assumed his current title of Director of Ticket Administration and Services. In that position, he is responsible for overseeing season and single game ticket sales. Additionally, he supervises the Oilers' telemarketing efforts and the team gift shop.

Mullis came to the Oilers from the University of Houston where he had worked since 1976. From 1976-84, he served as the Cougars' Ticket Manager before being promoted to Assistant Athletic Director/Business Affairs. In December, 1986, Mullis assumed the position of Assistant A.D./Ticket Promotions and Operations at UH before being hired by the Oilers. From 1972-75, Mullis served as the Ticket Manager for the Houston Aeros of the World Hockey Association.

A Houston native (Lamar High School) and a graduate of the University of Houston, Mike and his wife Joella live in Missouri City, Texas with sons Michael (2/7/75) and Matthew (2/20/84).



RALPH STOLARSKI Assistant Ticket Manager

Ralph Stolarski came to the Oilers in June, 1987 to serve in the capacity of Assistant Ticket Manager. He assists Mike Mullis in the day-to-day operation of the ticket office.

Prior to his hiring by the Oilers,

Stolarski was from 1980-87 the Assistant Ticket Manager for the Houston Livestock Show and Rodeo, annually one of the biggest events in the Houston area. For ten

years, he worked for the Houston Sports Association, serving as the Astrodome's Assistant Ticket Manager from 1970-75 before being promoted to Ticket Manager (1976-80). Stolarski also worked partime in tickets for the Astrodome for five years (1965-70) while working in the industrial safety industry.

A native Houstonian, Ralph and his wife Pat reside in Meadows,

Texas.



GRADY SESSUMS
Director of Security

Grady Sessums, a veteran of 22 years of law enforcement experience, is involved in every phase of security for the Oilers and KSA Industries. Prior to joining the Oilers, Sessums spent 14 years as a member of the Texas Rangers where he attained the rank off Captain in the Department of Public Safety.

Sessums oversees the team's security matters at home and on the road as well as at training camp. He works closely with local,

state, and national law enforcement agencies in his current position.

Retired from active service with the Texas Rangers, Sessums holds an instructor's certification from the Texas Commission on Law Enforcement Standards and Education. He attended Southwest Texas State Junior College and Sul Ross State University, serving both as a student and instructor in their law enforcement programs.

A past president and current member of the East Texas Peace Officers' Association, Sessums served in the Marine Corps Reserves from 1954-56, and later in the Air Force from 1956-60. He is a member of the Sheriff's Association of Texas and also serves on the Board

of Directors of Crime-Stoppers.

Grady and his wife Sandy have two grown children, Steve and Jana, and reside in Cypress, Texas.



WILLIE ALEXANDER Director of Player Relations

Willie Alexander joined the Oilers in May, 1981 as the team's Career Consultant, an innovative program dealing with players' goals during and after their playing career. His position was expanded to Director of Player Relations in July, 1987.

Alexander was a defensive back for the Oilers from 1971-79, participating in 123 of 130 regular season games. He finished his NFL career with 23 interceptions and his 95-

yard touchdown return on a pick-off against Green Bay in 1977 is the second longest in Oilers' history. Alexander was a sixth round draft choice of the Oilers in 1971 after a standout college career at Alcorn A&M.

Alexander has spent the last 21 years in the insurance/financial planning industry in Houston and is also an employee benefits consultant. He heads W.J. Alexander and Associates, a Houston-based company. In his position with the Oilers, he counsels players concerning

their outside opportunities for employment in the Houston area. In addition, he encourages players to complete their degree requirements and offers general assistance in adjusting to the NFL and the Houston

community.

Alexander is a past president of the Houston Ronald McDonald House and serves on its Board of Directors. In addition, he is on the Board of Directors for the United Negro College Fund, the Greater Houston Partnership, American Red Cross, and Unity National Bank. Willie and his wife Carolyn reside in Houston with their children Michael (5/20/78) and Alexis (3/22/80).



DAVID LANG Director of City, State, and Governmental Affairs

David A. Lang joined KSA Industries and its subsidiary the Houston Oilers in June of 1993 as Assistant to the Chairman of the Board and now serves in the newly created position of Director of City, State, and Governmental Affairs for both companies. In this role he serves as the liaison with local, state, and governmental leaders and entities.

Prior to joining KSA Industries and the Oilers, the 30-year-old Lang served as vice-

president for development of the Sigma Chi Foundation in Evanston, Illinois. There he directed record-setting fundraising programs. He also served as Vice-Chairman of the Junior Board for the prestigious Art Institute of Chicago.

Lang, an Eagle Scout, has recently accepted a position as Council Ticket Sales Chairman for the 1994 Sam Houston Area Council, B.S.A. Scout Fair. The Scout Fair, scheduled for December 3, 1994, annually draws more than 85,000 scouts, adult leaders, and visitors and is a major fundraiser for this area's Boy Scouts of America.

Lang grew up in Fort Worth, Texas and is a 1987 graduate of Stephen F. Austin State University (Nacogdoches, Texas), where he was an active student leader and served as Counsul for ETA TAU chapter of Sigma Chi Fraternity. He is an avid triathlete and resides in Houston.



STEVE REESE Director of Computer Services

Steve Reese serves as the Director of Computer Services for the Oilers in addition to serving in a similar role for KSA Industries, the Oilers' parent company. In his role with the Oilers, he is responsible for managing the organization's state-of-the-art computer and telecommunication systems as well as systems planning, analysis, design, and implementation. Additionally, Reese's responsibilities include consulting with other KSA affiliates in the automotive, travel, and ranch-

ing industries.

Prior to joining KSA and the Oilers, the 33-year old Reese was a Senior Consultant at Arthur Andersen and Company where he worked in the real estate, environmental, and health care industries. He was a founding member of the Business Systems Consulting Practice in Andersen's Detroit office which provides consulting services to highgrowth companies,

A native of Detroit, Reese ran track at Saginaw Valley State College where he earned All-America honors. He received his BBA from the University of Houston. Steve and his wife Darleen (5/1/81) reside in Katy, Texas with sons Steven (9/8/87) and Matthew (12/24/88).

TEAM STAFF



BRAD BROWN Head Trainer

In 1994, Brad Brown enters his eighth season as the Head Trainer for the Oilers. He came to Houston from his former position as Assistant Trainer for the Denver Broncos where he served from 1985 until joining the Oilers. Brown was a member of the Broncos' training staff when the team captured the AFC championship and advanced to Super Bowl XXI against the Giants.

Prior to his appointment in Denver, Brown was the Head Trainer at Fort Hays (Kan.) State University from 1978-85 while also serving as an instructor in the school's Health and Physical Education department, He had been a graduate assistant for the Tigers from 1977-78 after working as a student trainer there from 1974-77. In addition, Brown was employed as a student trainer for the Kansas City Chiefs during their 1975-76 training camps.

A native of Quinter, Kansas, Brown is certified by the National Athletic Trainers Association. He holds both a B.S. and master's degree from Fort Hays. Brad and his wife Kristi have two sons, Kyle (8/16/79) and Joel (7/21/82). The family lives in Sugar Land, Texas



DON MOSELEY Assistant Trainer

Don Moseley joined the Oilers in May, 1987 and serves as the club's assistant trainer. Prior to his arrival in Houston, he had been the Head Trainer at Cameron University in Lawton, Oklahoma since 1985.

Before his stint at Cameron, Moseley was the Head Trainer at Central High School in San Angelo, Texas from 1980-85. Moseley held the same position at Cholla High School in Tucson, Arizona (1979-80) and

was also a student trainer at Oklahoma from 1976-77. He is certified by the NATA.

Moseley, who served as an assistant in the Oilers' 1986 training camp, has a B.S. from Oklahoma and a master's degree from Arizona. Don and his wife Kim (6/15/91) reside in Missouri City, Texas with their son Matthew (3/8/93).



DAN MURRAY Equipment Manager

Dan Murray joined the Oilers as the team's Equipment Manager last March. He came to Houston after spending the previous seven years as the Assistant Equipment Manager for the Philadelphia Eagles. Prior to joining the Eagles, Murray spent two seasons as the Assistant Equipment Manager at the University of Pennsylvania.

The 27-year-old Murray orders all equipment and playing gear for the Oilers as

well as maintaining that equipment throughout the season. He also handles the computer inventory of the team's equipment.

A native of Philadelphia, Murray attended Temple University. Dan and his wife Maureen live in Missouri City with their son Dan (4/1/93).



KEN SPARACINO Video Tape Coordinator

A native of Houston, Ken Sparacino became a full time member of the Oilers' organization in March, 1986 as the team's Video Tape Coordinator. His responsibilities include the handling of all taping and production for the Oilers' organization.

Sparacino attended Waltrip High School in Houston, and Stephen F. Austin State University. He worked part-time for the Oilers from 1983-85 in film production

and cinematography.

He and his wife Marilyn reside in Houston with son Bobby (6/26/70) and daughter Angela (10/13/72).

1994-95 KEY DATES

July 17 Veterans, Rookies, and Free Agents Report to

Training Camp, San Antonio

July 18 First Workout

July 23 Oilers-Cowboys Scrimmage, Austin

July 30-31 Hall of Fame Weekend (Oilers vs. Chiefs,

July 31)

August 4-8 First Full Pre-Season Weekend

August 5 Last Day to Trade Rights of Drafted Rookies

August 15 Oilers vs. Cowboys, Mexico City

August 21 Oilers Break Camp, Return to Houston (tentative)

August 23 NFL Roster Cut-Down to 60 Players

August 28 NFL Roster Cut-Down to 53 Players
September 4-5 NFL Regular Season Opens

October 11 Trading Deadline

November 8 Last Day to Sign Drafted Rookies and Restricted

Free Agents who Received June 1 Tender

December 23 Deadline for Waiver Requests
December 24-26 NFL Regular Season Closes

Dec. 31-Jan. 1 AFC and NFC First Round Playoff Games
AFC and NFC Divisional Playoff Games


January 7-8 AFC and NFC Divisional Playoff Games

January 15
January 29
February 5

AFC and NFC Conference Championship Games
Super Bowl XXIX, Joe Robbie Stadium, Miami
AFC-NFC Pro Bowl, Aloha Stadium, Honolulu

February 9-13 Scouting Combine, Indianapolis

March 12-17 NFL Annual Meetings, Phoenix



STAFF PHOTOS



Joyce Bailey Administrative Asst. to GM



Bill Baptist Team Photographer



Linda Bell Sec./Owner-President



Dr. Thomas Cain Team Physician



Vicki Campbell Sec./Owner-President



Joe Dugger Equipment Assistant



Cindy Eaton Sec./Owner-President



Dr. Robert Fain, Sr. Team Physician



Dr. Robert Fain, Jr. Team Physician



Todd Fedewa Media Services Intern



Pam Finnerman Sec./Exec. Asst. to Chrm.



Paul Grabowski Asst. Dir. of Bus. Oper.



Lynda Greer Sec./Coaching



Shelley Grover Sec./Exec. V.P.-Finance



Stan Hanus Ticket Office



Geoffery Kaplan Trainer Intern



John Kelly Dir. Office/Postal Ser.



Jennifer Koroleski Accounting Services



Bill Lackey Equipment Assistant



Joe Malota Video Assistant



Tina Manuel Receptionist



Jorene Martin Sec./V.P.-Gen. Counsel



Brenda Merrill Sec./Exec. V.P.-Admin.



Charlotte Mitchell Sec./Pro Per. & Scout.



Dr. Joseph Morgan Team Dentist



Dr. James Muntz Team Physician



Paul Noska Equipment Assistant



Kim Percival



Lois Royster Sec./V.P.-Mktg. & Broad. Sec./Dir. of Tkt. Admin. & Ser.



Wilma Rugeley Sec./Owner-President



Bob Schranz Asst. Dir. Media Services



Lorraine Smith Receptionist



Stuart Spears Mktg./Broad. Asst.



Marcella Vaughan Sec./Dir. Media Services



Jon Verhaeghe Ticket Office



Cindy Villarreal Dir. Derrick Dolls



Bill Wainwright Asst. Ticket Admin. & Ser.



Karl Walker Ticket Office Intern




ORIGIN OF THE OILERS

YEAR	BY DRAFT (45)	BY TRADE (1)	FREE AGENTS (34)
1994	DE Henry Ford (1)	WR	Mario Bailey (FA)
	DE Jeremy Nunley (2)	P	Rich Camarillo (UFA)
	WR Malcolm Seabron (3)	TE	Pat Carter (UFA)
	CB Mike Davis (4a)	DE	Kenny Davidson (UFA)
	RB Sean Jackson (4b)	LB	Brett Faryniarz (FA)
	TE Roderick Lewis (5a)	G	Jimmy Golden (FA)
	T Jim Reid (5b)		Chris Hale (FA)
	WR Lee Gissendaner (6a)	Т	Shawn Harper (FA)
	LB Barron Wortham (6b)		Willie Jennings (FA)
	LB Lemanski Hall (7)		Curtis Luper (FA)
	ED Ecitionista France,		Emanuel Martin (FA)
			Jeff Neal (FA)
			Todd Peat (UFA)
			Sean Salisbury (UFA)
			Tracy Smith (FA)
			Tommie Stowers (FA)
			Leroy Truitt (FA)
			Danus Turner (FA)
			Jim Watson (FA)
			Dexter Wesley (FA)
			James Williams (FA)
			Lee Williamson (FA)
			Jimmy Witherspoon (FA
1993	T Brad Hopkins (1)		Melvin Aldridge (FA)
	LB Micheal Barrow (2)		Reggie Brown (FA)
	WR Travis Hannah (4)		Le'Shai Maston (FA)
	TE Johr: Henry Mills (5)	DE	Keith McCants (FA)
	S Blaine Bishop (8)		Mike Teeter (FA)
			Stan Thomas (FA)
1992	LB Eddie Robinson (2)		Erik Norgard (FA)
	LB Joe Bowden (5a)	WR	: Webster Slaughter (FA
	CB Tony Brown (5b)	RB	Spencer Tillman (FA-B
	DT Tim Roberts (5c)		
	QB Bucky Richardson (8)		
1991	S Mike Dumas (2a) DE	Lee Williams PK	Al Del Greco (FA)
	CB Darryll Lewis (2b)	(San Diego)	
	G/C John Flannery (2c)	•	
	CB Steve Jackson (3a)		
	T Kevin Donnalley (3b)		
	S Marcus Robertson (4b)		
	WR Gary Wellman (5)		
	RB Gary Brown (8)		
1000	LB Lamar Lathon (1)		Doug Dawson (FA)
1330	WR Pat Coleman (9)	`	Doug Dunson (11)
1989			
1903	LB Scott Kozak (2)		
	S Bubba McDowell (3)		
	DT Glenn Montgomery (5)		
4000	S Bo Orlando (6)		
1988	RB Lorenzo White (1)		
4000	CB Cris Dishman (5a)		
1987	WR Haywood Jeffires (1b)		
	QB Cody Carlson (3)		
	LB Al Smith (6a)		
	WR Curtis Duncan (10)	<u>. </u>	
	WR Emest Givins (2)		
1985	DT Ray Childress (1a)		
1983 1982	3		

PRONUNCIATION GUIDE

Bowden — BOW-din Camarillo — CAM-a-rio Donnalley — DON-a-lee

Dumas — DOO-mas Gissendaner — GISS-en-DAN-er Jeffires — JEFF-rees Lathon — LAY-thin Lemanski — LA-man-ski Le'Shai — LA-shay Salisbury — SAULS-berry Seabron — SEA-bron Truitt — TRUE-it



MICHEAL BARROW

Linebacker



51

Height6-1
Weight236
Born4/19/70
CollegeMiami (Fla.)
How Acq.,,D2, 1993
NFL2nd Year



1993: Enjoyed productive season as a rookie middle LB and special teamer...Aggressive, hard-hitting player who saw extensive action in passing situations...Appeared in all 16 games and ended up with 26 tackles (21, 5) as LB while also leading team with 14 special teams solos...Added a sack, a forced fumble, and seven passes defensed. first pro game (vs. Saints 9/5), split time at MLB with Al Smith and recorded four solo tackles...Notched first career sack (David Klingler) while also chipping in with three tackles and a team-best three ST hits in win at Cincinnati (11/14)...In 23-3 triumph over Steelers (11/28), contributed four tackles and first career forced fumble (recovered by S Marcus Robertson)...Had season-best six tackles plus two pass breakups and an ST tackle in 33-17 victory over Atlanta (12/5)...Played MLB in passing situations in playoff loss to Chiefs (1/16/94) and had two tackles plus an assist on ST...(Inderwent arthroscope in Colorado this past April for lateral meniscus tear in knee...Drafted by Oilers in second round (47th overall) in 1993.

COLLEGE: As middle linebacker, four-year Hurricane statistics included 420 tackles (228, 192), seven sacks, three interceptions, six forced fumbles, two fumble recoveries, and 15 passes defensed... As a senior, was named to several First Team All-America teams and was also All-Big East performer...Was Big East's Defensive Player of the Year and was finalist for the Butkus Award, symbolic of the nation's outstanding linebacker...Statistically, finished with career-best 131 tackles (80, 51) plus pair of sacks... Was ABC and Big East Defensive Player of the Week with 19 tackles in 17-16 edging of Penn State...Added 15 stops in 19-16 clutch victory over Florida State...Contributed three other 13-tackle efforts and had 17 hits against Syracuse...Was All-Big East as a junior, finishing with 115 tackles (64, 51) plus 2.5 sacks, three forced fumbles, and five pass breakups...Top player on defense that led nation in fewest points allowed (9.1 per game)...In 34-10 win over Tulsa, notched ten tackles, two forced fumbles, and a fumble recovery... Was conference's Defensive Player of the Week with 13 stops, a fumble recovery, and a forced fumble in 40-3 beating of Oklahoma State...Credited with 12 tackles versus Penn State and 13 against Florida State...In 19-14 decision over Boston College, had 12 tackles and key interception that set up TD...Had season-high 16 stops in 39-12 triumph over San Diego State...Became a starter in fifth game of sophomore campaign after season-ending knee injury to Jessie Armstead...Ended up with 125 total tackles (60, 65), five passes defensed, and 1.5 sacks...Top performance of season came with 18 tackles and a fumble recovery versus Notre Dame...Also had 13 stops in game with Florida State and 12 against Pittsburgh...In win over BC, notched 13 hits, a pair of goal line stops, and picked off pass at UM's one-yard line...Had 16 tackles against both Syracuse and San Diego State, then had 14 stops in 46-3 Cotton Bowl thumping of Texas...Played in all 11 games with three starts as a freshman and totaled 52 tackles (27, 25)...Had ten tackles and an Interception against Missouri, and a season-high 13 stops in 56-0 win over Cincinnati... Was redshirted as incoming freshman in 1988...Holds B.S. in accounting,

PERSONAL: Single, splits off-season between Missouri City and Naranja, Florida...Worked on MBA during off-season...Has donated considerable time to D.A.R.E. (drug awareness organization)...In 1992, helped rebuild family's home in Homestead that was mostly destroyed by Hurricane Andrew...Following hurricane, mother moved into his apartment which was shared with three other teammates jokes about being only senior to have mom living with him...Hobbies include reading, listening to music, and spending time with family...Lists favorite movies as "Beauty and the Beast" and "The Godfather," favorite TV show as "The Simpsons," and favorite book as "Black Boy"... Enjoys listening to Whitney Houston...Attended Homestead (Fla.) High School, lettering in football and track...H.S, honors included All-America, All-State, and All-County while also being named team's MVP...Has brother Wayne Cadogan who played for Montreal in CFL and another brother Carlos who played for Akron...Full name is Micheal Calvin Barrow, born April 19, 1970 in Homestead, Florida.

		1	NFL S	TATI	STICS			
YEAR	TEAM	G-S	TACK.	ASST.	TOTAL.		FUM.	
1993	Houston	16-0	35	5	40	0	1	1
PLAYO	FFS	1.0	2	1	3	0	0	0

BL	AINE BISI	HOP
Safety		
-	73	
6	23	
(et) (t)	Height5-9	
1000	Weight	J
	CollegeBall State How AcqD8, 1993	3,4
1 4	NFL2nd Year	1. 1

1993: Rookie who got significant playing time in Oilers' defensive backfield...A hard-hitter, has capability of playing either safety or cornerback... Appeared in 16 games and started final two contests at SS in place of injured Bubba McDowell (knee)...Ended up with 27 tackles (24, 3) and was second on club with 12 special teams hits (11, 1)...Also had a sack, an interception, two forced fumbles, a fumble recovery, and pair of passes defensed... Chipped in with three solos in wins over Bengals (11/14) and Steelers (12/19)... Also had two tackles plus two special teams hits against both Steelers (11/28) and Browns (12/12)...Nabbed first career interception to go with two tackles (plus 1 ST) in 33-17 win over Falcons (12/5)...Made first career start in 10-7 Christmas Day victory at San Francisco and racked up seven tackles, a sack, and a forced fumble...Made perhaps key play of game (on own sack) by forcing and recovering a Steve Young fumble that helped set up game-winning TD...Was named AFC Defensive Player of the Week for that performance... Again started for McDowell in regular season-ending 24-0 shutout of Jets (1/2/94) and had five tackles and a forced fumble...Returned to reserve role for playoff loss versus K.C. (1/16/94) and contributed three solos.

COLLEGE: Played final three seasons at Ball State after transferring from St. Joseph's (Ind.) College...Four-year college statistics included 313 total tackles (188, 125), 22 pass breakups, five forced fumbles, five fumble recoveries, 15 sacks, and four interceptions...**Senior** honors included Honorable Mention All-America and First Team


All-Mid-America Conference...Was selected to play in Senior Bowl and Blue-Gray Game...A team captain, started ten games at RCB and compiled 74 hits (50, 24) and four sacks... Notched ten tackles and a fumble recovery against Kansas... Versus Western Michigan, recorded eight tackles, two sacks, and a forced fumble...Also had nine stops and a fumble recovery against Toledo and nine tackles in contest with Bowling Green...Started all 11 games at RCB as a **junior** and racked up 84 tackles (42, 42) and personal best six sacks...In 28-27 edging of Kent State, recorded 13 tackles and blocked a field goal that was returned 76 yards for TD...Credited with 11 hits, a sack, and a forced fumble against Indiana State...Was conference Defensive Player of the Week after producing nine tackles, a sack, and a forced fumble that set up key TD against Toledo...Earned Second Team All-MAC mention as a sophomore after compiling career-best 85 tackles (47, 38) and pair of sacks... Played in all 11 games and started season's final seven contests...Totaled 13 tackles against both Central Michigan and Kent State...Sat out 1989 season after transferring from St. Joseph's... As a freshman at St. Joe's, was All-Great Lakes Valley Conference pick with 70 tackles (49, 21), three interceptions, and three sacks...Holds B.S. in insurance.

PERSONAL: Single, splits off-season between Houston and Indianapolis...Has donated time to Say No to Drugs campaign...Hobbies include bowling, playing basketball, and going to movies...Lists favorite movie as "A Few Good Men," favorite TV show as "Martin," and favorite book as "The Firm"...Enjoys listening to Vanessa Williams...Attended Cathedral High School in Indianapolis, lettering in football and track...Was First Team All-State selection...Full name is Blaine Elwood Bishop, born July 24, 1970 in Indianapolis, Indiana,

			NFI	STA	TIST	CS				
YEAR	TEAM	G-S	TACK.	ASST.	TOTAL		FOR.		YDS.	QB SACE
1993	Houston	16-2	35	4	39	1	2	1	1	1
PLAY	OFFS	1-0	3	0	3	0	0	0	0	0

ADDITIONAL STATS

Passes Defensed: 2 in 1993



1993: Second-year player who was six-game starter (weeks #1-2, #6-9) at RLB in place of injured Wilber Marshall...Overall, appeared in all 16 games with those six starts...Finished with 28 tackles (19, 9), seven ST tackles, a sack, a fumble recovery, and a pass defensed...Made first career start in season-opener at New Orleans (9/5) and had four solo tackles...Credited with first career sack (Jay Schroeder) to go with three solos and an ST hit in 28-12 victory over Cincinnati (10/24)...Totaled four tackles in wins over Chiefs (9/12), Patriots (10/17), and Seahawks (11/7)...In post-season loss to Kansas City (1/16/94), contributed a solo on special teams.

PRO: Hard-nosed player with good instincts and mobility... **1992:** As a rookie, played exclusively on special teams... Appeared in 14 games and ranked seventh on team in special teams tackles with nine (4, 5)... Was contributor to Oilers' kickoff coverage unit that ranked first in NFL (only 15.7 per return)... Suffered ankle sprain in 26-10 win over Cincinnati (10/25) and was on club's two-man inactive list in each of next two games (at Pittsburgh 11/1, vs. Cleveland 11/8)... In 24-7 besting of Bears (12/7), chipped in with two ST assists as Houston limited Chicago to just 50 yards on five kickoff returns... Participated in playoff loss at Buffalo (1/3/93) but was not credited with a tackle.

COLLEGE: Three-year Oklahoma statistics included 286 total tackles (168, 118), two sacks, three interceptions, six passes defensed, three fumble recoveries, and two forced fumbles... Senior accolades included AP and Football News First Team All-America, UPI Second Team All-America, First Team All-Big Eight, and Big Eight Defensive Player of the Year...Was selected to play in Senior Bowl...Led the team with career-best 127 tackles (75, 52) and also had two interceptions (both returned for TDs) and two sacks...Notched at least eight tackles in ten of OU's games...Brought back interception for TD against both Utah State and Virginia Tech...Racked up 18 tackles against both Iowa State and Texas...Was ABC Player of the Game with 17 hits versus Nebraska despite playing with dislocated finger...Was First Team All-Big Eight and Honorable Mention All-America as a **junior** after finishing with team-best 116 tackles (70, 46)...Had double-digit tackle efforts in seven games...Produced 17 tackles in win over Kansas, then was named Player of the Game with 14 tackles and a forced fumble versus Texas...Contributed 19 stops in game with Iowa State and 13 (with a fumble recovery and interception) against Nebraska...Became a starter midway through sophomore season and finished with 43 hits (23, 20) and pair of fumble recoveries...Did not play as a freshman due to Proposition 48...Majored in communications.

PERSONAL: Single, lives during off-season in Mesquite, Texas...Donates considerable time to Sickle Cell Anemia Foundation...Very fast for size, has been timed at 4.7 for 40-yard dash...In 1993, volunteered to give up jersey #58 for Wilber Marshall and now wears #59...Hobbies include playing basketball and dominoes...Lists favorite movie as "Beverly Hills Cop" and favorite TV show as "Cheers"...Enjoys listening to Ice Cube...Attended North Mesquite (Tex.) High School, lettering in football...As a senior, was First Team All-State and Parade Magazine All-America selection...Full name is Joseph Tarrod Bowden, born February 25, 1970 in Dallas, Texas.

	NFL STATISTICS								
YEAR	TEAM	G-S	TACK.	ASST.	TOTAL	FUM. REC.	FUM. FOR.	QB SACK	
1992	Houston	14-0	4	5	9	0	0	0	
1993	Houston	16-6	25	10	35	1	0	1	
2-YR. PLAYO	TOTALS OFFS	30-6 2-0	29 1	15 0	44 1	1 0	0	1 0	

GARY BROWN

Running Back



33

Height	5-11
Weight	233
Born	7/1/69
College	Penn State
How Acq	D8, 1991
NFL	4th Year



1993: One of the top stories in the NFL in 1993... Emerged from the bench for final eight games and became 1000-yard rusher and one of most productive backs in NFL...Was named First Team All-AFC by Football News...Played in 16 games with eight starts, entering lineup following hamstring injury to Lorenzo White (vs. Seahawks 11/7)...Carried 195 times for 1002 yards (AFC-best 5.1 avg.) and six touchdowns...Also caught 21 passes for 240 yards (11.4 avg.) and two scores...Chipped in with seven special teams solo tackles...Was T-4th in AFC in scoring with 48 points, 4th in AFC in rushing, and 5th in AFC in total yards from scrimmage with 1242...Three backs ahead of him in AFC rushing yards had from 78 to 160 more carries...Only eight backs in NFL history have gained 1000 yards on less carries...Amazingly, ran the ball a total of only 16 times in team's first eight games...Ended season with five 100-yard games...Became the sixth Oiler ever to rush for 1000 yards in a season (Charles Tolar, Hoyle Granger, Earl Campbell, Mike Rozier, White)...Scored TD on 25-yard run in 28-12 win over Bengals (10/24)...ln 38-3 victory at Cincinnati (11/14), made first career start (in place of injured White) and rushed 26 times for 166 yards (6.4 avg.) including four-yard TD jaunt...Named AFC Offensive Player of the Week for first career 100vard effort...Rushed for a career-best 194 yards on 34 totes (5.7 avg.) with an 11-yard scoring run in 27-20 triumph at Cleveland (11/21)... Was eighth highest rushing performance in team history and most yards by an Oiler since Earl Campbell's 203 versus Vikings in 1980 (12/21)...Two-game total of 360 yards marked best back-toback outings by an Oiler since Campbell's 368 yards in 1981 (182 vs. Bengals 10/4, 186 vs. Seahawks 10/11)...194 yards versus Browns was more than rushing total of other 27 NFL teams that week...Also marked first time in ten years that an RB has gone over the century mark in each of first two starts (last done by Cardinals' Stump Mitchell with 145 vs. Eagles 12/5/82, 108 vs. Giants 10/24/83)...Since 1980, only three other backs have gained 100 yards in first two starts (Lions' Billy Sims in 1980, Rams' Jewerl Thomas in 1980, Chiefs' Joe Delaney in 1981)...One of five active players to have posted back-toback 150-yard performances (Marcus Allen for Raiders in 1985, Gary Anderson for Chargers in 1988, Barry Sanders for Lions in 1991, Emmitt Smith for Cowboys in 1992)...With 222 combined yards, was first Oiler with 200+ total yards since White's 214 in 1990 (vs. Bills 11/26)...Following 79-yard rushing performance in 23-3 win over Steelers (11/28), was named AFC Offensive Player of the Month for November...With rushing touchdown in 33-17 win over Atlanta (12/5), tied Campbell (1981) and Alonzo Highsmith (1989) for second most consecutive games with a rushing TD in Oiler history (4, Campbell has record with 5)...Racked up 109 yards on 23 totes in 19-17 edging of Cleveland (12/12)...Followed that up with 100 yards on 20 attempts as Houston clinched AFC Central Division title with 26-17 victory at Pittsburgh (12/19)...In that Steelers' game, also had four receptions for 80 yards including key 38-yard TD off screen pass (1st career TD catch, longest reception of career)...Was again named AFC Offensive Player of the Week...In Christmas Day 10-7 road win over 49ers, again ran for over 100 yards (114 on 19 carries, 6.0 avg.)...Fifth 100yard game was most by an Oiler in one season since Rozier's five in

1987...Became the first Oiler in 13 years to rush for 100 yards in three consecutive games (also Campbell in 1980)...In 24-0 shutout of Jets (1/2/94), collected 128 total yards (85 rush., 43 rec.) and two scores (1 rush., 1 rec.) to signal first multi-TD game of career...Had personal-best seven receptions in that contest...In playoff loss to Chiefs (1/16/94), ran 11 times for 17 yards (two-yard TD) and caught four balls for 26 yards.

PRO: In just a half-season as a starter, has become one of top backs in AFC...Has outstanding mix of power, surprising quickness, and moves...Has also developed into good receiver and tough blocker...1992: Appeared in all 16 games, being used on special teams and as understudy to starting RB Lorenzo White...Carried the ball 19 times for 87 yards (4.6 avg.) with one TD while also catching one pass for five yards and returning one kickoff for 15 more...Was tenth on club in special teams tackles with seven (all solos)...ln 27-0 whitewash of San Diego (9/27), rushed six times for 31 yards (5.2 avg.)...Had season-best 26-yard run in following game's 38-24 win at Cincinnati (4/34 yds., 8.5 avg., 10/11)...Most action of season came in 27-3 beating of Bills in regular season finale (12/27) with eight carries (matched output of entire rookie season) for 21 yards including a super effort on a one-yard TD run...Played but did not record any statistics in post-season loss at Buffalo (1/3/93)...1991: Lower round draft choice who impressed coaches in training camp to secure roster spot...During regular season, played in 11 games as reserve running back and special teamer...Carried only eight times but averaged 10.6 yards per attempt (85 yds.) with one TD...Also caught two passes, returned three kickoffs for 30 yards, and had an ST tackle...Best game of season came in season-opening 47-17 besting of Raiders (9/1) with five carries for 60 yards...Had 39-yard TD run in that contest that was longest by an Oiler all season and longest since Allen Pinkett's 60yarder versus Bears in 1989 (10/15)...Was on two-man inactive list for weeks #2-4 due to hamstring injury...Played in both post-season games but did not accumulate any statistics...Drafted by Oilers in eighth round (214th overall) in 1991.

COLLEGE: Saw action at both running back and safety during career at Penn State...Three-year totals at RB included 260 carries for 1321 yards (5.1 avg.) and 11 TDs...Also caught 24 passes for 264 yards (11.0 avg.) and one score, and had 38 kickoff returns for 920 yards (24.2 avg., long 95)...Totals as DB (all as junior except 3 tackles) showed 24 solos and 13 assists for 37 total hits, two fumble recoveries, a sack, and four passes defensed...Returned to tailback during spring drills prior to **senior** season...Rushed 82 times for 359 yards (2nd on team, 4.4 avg.) and two scores while catching ten balls for 93 yards...Also returned eight kickoffs for 344 yards and 43.0 average to lead the nation in that category prior to injury...Was selected to play in Senior Bowl...Missed four games due to severe toe injuries incurred against Boston College...Enjoyed top game of season with 105 yards on 16 carries (1 TD) in 48-10 win over Temple...Broke 23year-old school record with 205 yards on five kickoff returns including 95-yarder versus Texas...Moved from tailback to strong safety during spring practice before **junior** year and ended up sharing starting job (4 starts)...In only full-time season as defensive player, contributed 34 tackles (21, 13)...Had season-high eight tackles in 17-0 whitewash of Rutgers, then had six stops and only sack of career in victory over Temple...Against Brigham Young, stole ball from QB Ty Detmer and ran 53 yards for game-winning TD in Holiday Bowl...As a **sophomore**, shared starting tailback job with Leroy Thompson and Sean Redman due to injury to Blair Thomas...Led team with 689 yards on 136 totes (5.1 avg.) and six TDs while also catching 11 balls for 152 yards (13.8 avg.) and one score...Returned 22 kickoffs for 427 yards (19.4 avg.) plus a tackle and two fumble recoveries...Scored three TDs (2 rush, 1 rec.) in 41-14 win over Virginia...Ran for 102 yards on 17 attempts (1 TD) in win over Maryland... Backed up Thomas as a freshman, gaining 273 yards on 42 tries (6.5 avg.)...First career TD came on 36-yard run against Cincinnati...Ran for 94 yards on just five


carries including 80-yarder against Syracuse...Started for injured Thomas in Citrus Bowl versus Clemson and ran for 51 yards...Majored in rehabilitation education.

PERSONAL: Single, spends off-season in Williamsport, Pennsylvania...Spent off-season working towards degree...Hobbies include video games, collecting comic books and reading...Lists favorite movie as "Scarface," favorite TV show as "The Odd Couple," and favorite book as Tony Dorsett's "Runnin' Tough"...Enjoys listening to Run DMC... Attended Williamsport Area (Pa.) High School, lettering in football and track...Was Pennsylvania's High School Player of the Year in 1986...In H.S. career, gained 4111 yards and scored 74 touchdowns...Was member of state championship 400-meter relay team...Full name is Gary Leroy Brown, born July 1, 1969 in Williamsport, Pennsylvania.

		9	NFI	. ST	AT	IS1	IC	S				
YEAR	TEAM	G-S		USH		. LG	TD			AVG		TD
1991	Houston	11-0	8	85	10.6	39t	1	2	1	.5	4	0
1992	Houston	16-0	19	87	4.6	26	1.1	1	5	5.0	5	0
1993	Houston	16-8	195	1002	5.1	26	6	21	240	11.4	38t	2
	TOTALS OFFS	43-8 4-1			5.3 1.5			24 4	246 26	10.3 6.5		

ADDITIONAL STATS

Tackles: 1-0-1 in 1991, 7-0-7 in 1992, 7-0-7 in 1993 for total of 15-0-15
Kickoff Returns: 3 for 30 yds., 10.0 avg., long 16 in 1991, 1 for 15 yds. in 1992, 2 for 29 yds., 14.5 avg., long 16 in 1993 for total of 6 for 74 yds., 12.3 avg., long 16



1993: Utility outside receiver who was re-signed by the Oilers to a free agent contract on 5/17...In first year on Oilers' active roster, appeared in four games and caught two passes for 30 yards...Played in first NFL game against New Orleans (9/5), seeing action at outside receiver but did not have a catch...Recorded first career reception by grabbing a 26-yard pass from QB Warren Moon versus Rams (9/26)...Dressed but did not play versus Buffalo (10/11)...Replaced Haywood Jeffires at outside receiver for the Oilers' last offensive series of the second quarter against New England (10/17) and caught a pass for four yards...Placed on Oilers' inactive list for games #2-3, 8-16...Did not play in playoff game versus Kansas City (1/16).

PRO: Possesses tremendous hands and runs accurate routes...With good size, gives Oilers depth at outside receiver...**1992:** Joined Oilers as a rookie free agent on 5/26, but waived prior to the regular season on 8/24...Signed to Oilers' practice squad on 9/25 and remained there for duration of the season.

COLLEGE: Finished collegiate career as one of the top receivers in Alabama State history...Holds all-time school record with 132 receptions for 2,271 yards and 23 touchdowns, topping the old marks of 124 catches for 1,829 yards by Darryl Pearson (1984-87) and 21 scores by William Evans (1962-65)...Additional career stats included nine rushes for 20 yards (12 long)...Started every game as a senior, leading the team with 37 receptions for 583 yards (15.8 avg.) and nine touchdowns, fifth best yardage performance by a Hornet receiver in school history...Nine TD receptions are topped only by Evans' 11 in 1965...Also threw for a 28-yard touchdown...Gained 107 yards with a score on four receptions in a 59-13 rout of Alabama A&M...All-SWAC second team pick as a junior...Started at slotback, leading the team with 48 catches for 815 yards (17.0 avg.) and eight TDs...Season total of 48 grabs are surpassed only by Pearson's 50 (1985) and Ricky Cotton's 58 (1980) on the school's all-time season list...Junior yardage total ranks second all-time behind Evans' 843 yards in 1965... Recorded six catches for 133 yards with two touchdowns in a 42-28 decision over Jackson State... As a sophomore, started ten games, missing the season finale versus Tuskegee after suffering ligament damage in left knee that required reconstructive surgery...Still managed to lead the team with 35 receptions for 614 yards (17.5 avg.) and four touchdowns...Hauled in seven passes for 128 yards and a four-yard score to give the Hornets a 17-10 win over Alabama A&M...Named the team's Outstanding Freshman after catching 12 passes for 259 yards (21.6 avg.) and two touchdowns in eight games...Hauled in longest catch of collegiate career on a 93-yard scoring bomb in a 45-7 rout of Prairie View A&M...Standout sprinter and high jumper on Hornet track team...Holds BA in business education.

PERSONAL: Single, splits off-season between Houston, Texas and Miami, Florida...Working on graduate courses in business education during the off-season...Has worked as a substitute teacher with the Houston Independent School District and as a TASS test "Rally Leader"...Hobbies include reading, golfing, and doing volunteer work with children...Lists favorite movies as "The Five Heartbeats" and "Pretty Woman," favorite TV show as "The Honeymooners," and favorite book as "Native Sun"...Enjoys listening to Anita Baker and Will Downing...All-Conference, All-County, and MVP at Miami Central (Fla.) High School...Led the county with 370 yards and a touchdown as a punt returner...Caught 37 passes for 538 yards and five TDs as a senior...Full name is Reginald Alonzo Brown, born May 5, 1970 in Miami, Florida.

NFL STATISTICS							
YEAR	TEAM	_G-S	NO.	YDS.	AVG.	LG.	TD
1993	Houston	4-0	2	30	15.0	26	0
1-YEA	R TOTALS	4-0	2	30	15.0	26	ō
PLAYO)FFS	0-0	0	0	0.0	0	0

TONY BROWN

Cornerback



22

Height	5-9
Weight	183
Born	5/15/70
College	Fresno State
How Acq	D5b, 1992
NFL	3rd Year



1993: Saw significant action as Oilers' nickel/dime back and on special teams...Played in all 16 games and had four tackles as DB and six on special teams (4, 2) plus one pass defensed...In loss to Rams (9/26), saw action at RCB after Darryll Lewis suffered knee injury and matched career-best with three solos...Played RCB following finger injury to Steve Jackson and had pass breakup in 28-12 win over Bengals (10/24)...Had pair of special teams tackles in 38-3 victory at Cincinnati (11/14)...Did not record any stats in playoff loss to Chiefs (1/16/94).

PRO: Possesses good coverage ability along with speed and quickness... 1992: As a rookie, played in 12 games and had one start as nickel back for Oilers,...Contributed five tackles (4, 1) plus a pass defensed as DB plus four more (2, 2) as special teamer...Did not see action in games against Steelers (9/6), Chiefs (9/20), Broncos (10/18), and Bengals (10/25)...Got only start in place of Darryll Lewis (injured on opening kickoff) in 17-13 win at Minnesota (11/15) when Oilers began game in nickel formation...Best personal play of season came with skillful bat-down of Dan Marino pass in 19-16 loss at Miami (11/22)...Racked up season-best three tackles in Thanksgiving Day 24-21 edging of Detroit (11/26)...Played but recorded no stats in playoff loss at Buffalo (1/3/93)...Drafted by Oilers with second of three fifth round picks (135th overall) in 1992.

COLLEGE: Four-year Fresno State statistics included 90 total hits (59, 31), seven interceptions, and 39 passes defensed... As senior starting left cornerback, was consensus First Team All-Big West choice...Was selected to play in Senior Bowl and Blue-Gray all-star games...Contributed 28 tackles (20, 8), three pick-offs, and personalbest 21 pass break-ups...Had pair of interceptions in 94-17 rout of New Mexico and returned pass theft 41 yards for touchdown in 38-7 win over Cal-Fullerton... Against Bowling Green in California Bowl, had six tackles and an interception... Enjoyed most productive season as a junior RCB with 51 tackles (30, 21), three pass thefts, and 17 passes defensed to earn First Team All-Big West honors...Had season-best 13 tackles versus Northern Illinois... Was a reserve cornerback as a sophomore, ending up with 11 tackles (9, 2) and one pick-off...First collegiate interception came in game with Cal-Long Beach and also added one in California Bowl versus Ball State... Saw action in three games as a freshman but did not record any tackles... Majored in criminal justice.

PERSONAL: Single, lives in Lakeview Terrace, California during offseason...Hobbies include playing basketball and dominoes...Lists favorite movie as "Scarface" and favorite TV show as "The Cosby Show"...Enjoys listening to Ice Cube...Attended John F. Kennedy High School in Granada Hills, California, lettering in football and track...Was All-Los Angeles as receiver and defensive back...Full name is Anthony Lamar Brown, born May 15, 1970 in Bangkok, Thailand.

		NFL S	TATIST	CS		
YEAR	TEAM	G-S	TACK.	ASST.	TOTAL	INT.
1992	Houston	12-1	6	3	9	0
1993	Houston	16-0	8	2	10	- 0
2-YEAR	TOTALS	28-1	14	5	19	0
PLAY	DFFS	2-0	1	0	1	0

ADDITIONAL STATISTICS

Passes Defensed: 1 in 1992, 1 in 1993 for total of 2 Kickoff Returns: (playoffs- 1 for 0 yds.)

RIC	RICH CAMARILLO						
Punter	16						
	Height						

1993: An unrestricted free agent, signed by the Oilers to a two-year contract this past May 5 (agreed to terms April 29)...Has more NFL experience than any other Oiler...Punted in all 16 games for Cardinals last season and enjoyed another standout season... Earned third straight Pro Bowl berth (fifth overall)...Other honors included Sports Illustrated First Team All-Pro, Second Team All-Pro mention from AP and College and Pro Football Newsweekly, and First Team All-NFC from UPI and Football News...Punted 73 times for 43.7 average which ranked third in NFC...37.8 net mark was second best in conference and third in NFL...Also had 23 kicks inside the 20 and just eight touchbacks...Had just four TBs in final 54 punts covering last 12 games...Against Patriots (10/10), had seven punts for 44.9 average and nailed three kicks inside the 20...In following week's game versus Redskins (10/17), 46.3 average included season-long 61-yarder...Had season-high single-game marks in both gross average (48.9) and net (44.4) in game with Saints (10/31)...Helped set up Cardinal safety with boot that went out of bounds on one-yard line against Dallas (11/14)...Had three kicks inside the 20 against Giants (11/28).

PRO: One of the most successful punters in NFL history...Has earned five Pro Bowl berths (1983, 1989, 1991, 1992, 1993) and was All-Pro (first or second team) in 1982, 1989, 1990, 1992, and 1993... Has played for Patriots (1981-87), Rams (1988), and Cardinals (1989-93)...With first appearance in a '94 game, will tie for second place on NFL's all-time list for seasons punted with 14 (16 by Jerrel Wilson, 14 by Dave Jennings, Ray Guy, Bobby Walden, Bobby Joe Green)...Ranks tenth on NFL's all-time list for punts with 854 (second on active list behind Colts' Rohn Stark), is ninth all-time in yards punted with 36,615 (second active behind Stark), and is 12th in league history in career punting average with a 42,9 mark...Has not had a punt blocked in ten of 13 pro seasons...In Patriots' annals, ranks first alltime in career punts (468), yards (19,922), and average (42.6)...Also owns five best punting seasons in New England history...For Cardinals, rates second all-time in both career punts (346) and average (43.7)... Has five of ten best punting seasons in Cardinal history...1992: Punted in 15 games for Arizona and averaged 42.9 yards on 54 kicks...Honors included Pro Bowl, NFL Alumni Punter of the Year, and Pro Football Weekly's Golden Toe (top kicker in

league)...Also was All-Pro selection by AP, PFWA, and NEA, and All-NFC choice by UPI...Amazingly, had just two touchbacks to go with 23 boots inside the 20 (2nd NFL) which included 13 inside the 10...For second straight season, led NFL with 39.6 net mark, just missing opportunity to become first punter in league history with 40yard net average...Cards' 6.4-yard average allowed on punt returns was second best in league...Due to pulled leg muscle, missed seasonopener at Tampa Bay (9/6) as PK Greg Davis filled in... Against Washington (10/4), averaged 47.5 gross and 43.3 net and was also called on for kickoff duty after Davis suffered pulled hamstring in pre-game warmups...Had five kickoffs and missed only PAT try prompting Davis to suit back up and convert three PATs...Marked first time placekicking since junior college...Had outstanding game against New Orleans (10/18) with five punts for 49.6 average (46.8 net) including three inside the 20...Had fifth-best single-game average in Cardinal history with 52.7-yard effort (46.6 net) versus Chargers (12/6)...Nailed three of four boots inside the 20 including kicks out of bounds at the three and one against Colts (12/20)...Punted once for 46 yards in Pro Bowl (2/7/93)...1991: Was Arizona's punter in all 16 games and posted career-best average with 45.3 on 76 punts...That average was second best in Cardinals' history and ranked third in NFL (2nd NFC)...Was NFL leader in net average with a 38.9 mark...Also had 19 kicks inside the 20 and seven touchbacks...Was NFC's punter in Pro Bowl...Last 53 punts of season produced miniscule 3.7 yards per return...Had gross average of over 45 yards in nine games with net figure over 40 eight times...In 16-10 win over Atlanta (10/20), posted career-best 53.2-yard average (3rd best in team history) on five kicks with three inside the 20...Suffered first block in four years against Dallas (11/3) but had season-best 60-yarder in next game versus Giants (11/10)...Had outstanding 47-yard net average in game with Philadelphia (11/24)...**1990:** Saw action in all 16 contests, averaging 42.8 on 67 punts with 16 kicks inside the 20 and five touchbacks...Was UPI Second Team All-NFC choice...In gross average, finished third in NFC (5th NFL) and ranked first in NFC (T-2nd NFL) in net with 37.4...Enabled Cardinals to lead conference in lowest punt return average allowed (6.3)...Opened season with 49-yard average against Washington (9/9)...Had season-high 50.8-yard average (42.8 net) on five punts that included season-best 63-yarder in game against Dolphins (11/4)...1989: Joined the Cardinals as a free agent and ended up earning Pro Bowl berth...Also was AP Second Team All-Pro and UPI First Team All-NFC...In 15 games, kicked 76 times for 43.4 gross average and 37.5 net to go with 21 boots inside the 20 plus six TBs...Led the NFL in punting with 43.4 average and ranked second in net with 37.5...Credited with four punts inside the 20 (44-yard gross, 40.3 net) in game against Tampa Bay (11/26)...Missed Raiders game (12/10) after spraining ankle playing WR for Cards' scout team in practice...In Pro Bowl, booted three punts for 49.3 average...1988: After seven seasons with Patriots, was waived on final cut-down (8/30) but was picked up the next day by Rams to replace injured Dale Hatcher (knee)...Kicked for L.A. for first nine games before being waived (11/2) following Hatcher's return...Punted 40 times for 39.5 average (10th NFC, 34.2 net) including 11 inside the 20 and two touchbacks...Had season-best number of punts (8) versus Falcons (10/16) and season-best average with 43.9 on seven kicks in game with 49ers (10/16)...1987: In 12 games in final New England season, averaged 40.1 yards (8th AFC) on 62 punts with 14 inside the 20 (4th AFC) and eight TBs...Totaled seven punts of 50+ yards...48.6 average against Denver (12/6) was season-high and also had 73-yard punt that was third longest in NFL in '87...1986: Appeared in all 16 games with 89 punts for 42.1 average (3rd AFC, 7th NFL) with 33.1 net plus 16 inside the 20 and seven touchbacks...Suffered three blocks, most of career...Had two punts over 60 yards plus one in post-season play...In playoff game against Denver (1/4/87), averaged 50.2 on nine kicks... 1985: Established Patriot single season records for punts (92) and yards (3953)... Was third in AFC (5th NFL) with 43.0 average (33.7 net) plus 17 inside the 20 and 13 TBs...Seasonbest average for a game was 47.7 on four boots against Green Bay (9/8)...Had longest punt of season in NFL with 75-yarder versus Chicago (9/15) while tying club record for most punts in that game with 11 (46.7 avg.)...In AFC Championship Game win over Miami (1/12/86), had clutch 49-yard punt against 11-man rush in final two minutes to preserve victory...Established Super Bowl record (since broken by Bengals' Lee Johnson) with 62-yard punt versus Bears (1/26/86)... **1984:** Due to knee injury, played only seven games for New England with 48 punts for a 42.1 average (7th AFC, 5th AFC with 34.7 net)...Injured knee in third pre-season game and was on injured reserve (on 8/18) for first nine games (activated 11/3)...Tied club record with 11 punts against Dallas (11/22)...1983: Earned first Pro Bowl trip by finishing second in league with 44.6-yard average (NFLbest 37.1 net) on 81 punts with career-best 25 inside the 20...In 16 games, totaled 18 punts over 50 yards and four over 60 (including 70yarder in snow vs. Saints 12/4)...1982: In nine-game season (due to strike) for Patriots, kicked 49 times for outstanding 43.7 average (37.7 net) with ten inside the 20 and five TBs...Was named Sports Illustrated First Team All-Pro...Had longest punt of career with 76-yarder versus Jets (9/19) which was longest of season in AFC (3rd in NFL)...1981: Earned New England roster spot as a rookie free agent...Originally signed (5/18) and then waived (8/24) before being re-signed (10/19) following season's seventh game...Averaged 41.7 yards on 47 punts (33.4 net) to earn All-Rookie honors...Had longest (75 yds. vs. Raiders, 11/1) and third longest (72 yds. vs. Bills, 11/22) punts in NFL all season.

COLLEGE: Transferred to Washington after spending first two years at Cerritos (Cal.) Junior College...Named to UW's all-century team...In **senior** season, punted 52 times for 37.9 average with a long of 57...**Junior** totals showed 51 kicks for a 40.7-yard mark and a long of 60 (vs. UCLA)...Average ranked third in PAC-10 and was fourth highest in school history...Best game came with 48.6 average on five kicks against UCLA...As a **sophomore** at Cerritos, averaged 42.8 yards per kick and was a First Team All-America JuCo selection...Shattered all school punting records...In **freshman** campaign, owned 40.5-yard average and earned First Team All-California JuCo honors...Majored in communications.

PERSONAL: Married to Mary (6/3/88), couple resides in Phoenix with daughter Nicole (6/20/90) and son Eric (12/9/93)...Has done extensive work with Special Olympics...Hobbies include playing golf, bowling, and traveling...Lists favorite movie as "The Fugitive" and favorite book as "Trial"...Enjoys listening to jazz...Brother Gary was a three-time All-New England placekicker/punter at Bridgewater State...Uncle Leo was 1977 Cowboy of the Year on the professional rodeo circuit...Attended El Rancho High School in Pico Rivera, California, lettering in football and baseball...Was baseball all-star as a shortstop...Full name is Richard Jon Camarillo, born November 29, 1959 in Whittier, California.

NFL STATISTICS											
YEAR	TEAM	G	NO.	YDS.	AVG.	TB	IN 20	LG	BLK.	NET	
1981	New England	9	47	1959	41.7	9	12	75	0	33.4	
1982	New England	9	49	2140	43.7	5	10	76	0	37.7	
1983	New England	16	81	3615	44.6	11	25	70	0	37.1	
1984	New England	7	48	2020	42.1	7	12	61	0	34.7	
1985	New England	16	92	3953	43.0	13	17	75	0	33.7	
1986	New England	16	89	3746	42.1	7	12	61	0	34.7	
1987	New England	12	62	2489	40.1	8	14	73	1	31.7	
1988	L.A. Rams	9	40	1579	39.5	2	11	57	0	34.2	
1989	Arizona	15	76	3298	43.4	6	21	58	0	37.5	
1990	Arizona	16	67	2865	42.8	5	16	63	0	37.4	
1991	Arizona	16	76	3445	45.3	7	19	60	1	38.9	
1992	Arizona	15	54	2317	42.9	2	23	73	0	39.6	
1993	Arizona	16	73	3189	43.7	8	23	61	0	37.8	
13-YE	AR TOTALS	170	854	36615	42.9	90	219	76	5	35.9	
PLAY	FFS	6	35	1559	44.5	7	4	62	1	37.3	

ADDITIONAL STATS

Passing: 1 for 1 for 0 yds. in 1989, 0 for 1 in 1991 **PAT:** 0 for 1 in 1992

Quarterback

14

Height	6-3
Weight	202
Born1	1/5/63
College	Baylor
How Acq	, 1987
NFL8t	h Year



1993: This past May 2, signed a restructured three-year contract with Oilers...Spent seventh season as backup to Warren Moon in '93...Appeared in eight games with two starts (vs. Patriots, Jets)...Completed 51 of 90 passes (56.7%) for 605 yards, two TDs, and four interceptions...Also rushed 14 times for 41 yards and pair of scores...In opening day loss at New Orleans (9/5), subbed for Moon (ribs) in fourth quarter and completed six of 13 for 128 yards while also scoring a TD on one-yard run...At San Diego (9/19), went in for ineffective Moon in fourth quarter and promptly led team on nine-play drive that culminated with go-ahead FG (Oilers eventually lost 18-17)...With Oilers' 1-4 start, replaced Moon as starter for 28-14 win at New England (10/17) but suffered severe groin strain on second quarter ten-yard TD run and was eventually replaced by Moon during next offensive series...Completed six of nine passes for 46 yards prior to injury...Replaced injured Moon (back/ribs) in fourth quarter of Christmas Day 10-7 win at San Francisco and helped protect lead by going three of three for 46 yards (including clutch 24-yarder to WR Gary Wellman on third-and-21) to run out final 6:41...Despite groin injury, started in place of injured Moon in regular season-ending 24-0 shutout of Jets (1/2/94)...Completed 23 of 38 passes for 247 yards, two TDs, and one interception...Dressed but did not participate in playoff loss to Chiefs (1/16/94).

PRO: With off-season trade of Warren Moon to Minnesota, is expected to be team's starting QB for first time in eight-year career...Is 10-4 as a starter (plus 0-1 in playoff)...Possesses strong arm and outstanding leadership ability...Ranks sixth on Oilers' all-time passing list with 3742 yards...**1992:** Saw most extensive playing time of career, playing in 11 games while starting the final six...Established personal

bests for games played, games started, passing attempts (227), completions (149, 10th AFC), passing yards (1710, 10th AFC), completion percentage (65.6%, 1st AFC, 2nd NFL), TD passes (9, 10th AFC), average gain per pass play (7.53, 2nd AFC, T-6th NFL), and TDs per pass attempt (4.0, T-6th AFC)...Had 81.2 QB efficiency rating (T-4th AFC, T-10th NFL)...65.6% completion mark set new Oiler team record, bettering Ken Stabler's 64.5% in 1980...Also rushed 27 times for 77 yards and one TD...In week #8 loss at Pittsburgh (11/1), stepped in when Moon suffered third quarter concussion (on hit by CB Rod Woodson) and completed 15 of 23 passes for 137 yards and a TD...Had team in position to win game but PK A! Del Greco missed a 39-yard field goal with one second remaining as Houston suffered 21-20 setback...Replaced a groggy Moon for fourth quarter of following Sunday's 24-14 home loss to Cleveland (11/8) and was accurate on nine of 11 passes for 111 yards and two scores...Following week at Minnesota (11/15), entered game with 3:03 left in fourth quarter (and Oilers trailing 13-10) when Moon suffered fracture of upper left arm on hit by Viking S Vencie Glenn...Finished off winning touchdown drive, completing both pass attempts before Lorenzo White scored on oneyard run...Began streak of six consecutive starts (4-2 record) in following week's 19-16 loss at Miami (11/22) and completed 22 of 35 throws for 228 yards, one TD, and two interceptions... Again gave club chance to win game, but in final two minutes, Oilers had a dropped TD pass and a missed 41-yard FG try...Had one of best statistical performances of career in 24-21 Thanksgiving Day win at Detroit (11/26) to win AFC Offensive Player of the Week honors... Connected on 24 of 33 passes for career-best 338 yards (1st 300-yd. game) and led team on 83-yard TD march in game's final three minutes to earn that victory...Engineered 24-7 Monday night win over Chicago (12/7) by completing 18 of 27 passes for 178 yards and a TD...ln 16-14 prime time loss to Green Bay (12/13), established career highs for attempts (36) and completions (25) while also registering second career 300-yard game (330) and scoring second career rushing touchdown...Rallied team with two touchdown passes in game's final three minutes in thrilling 17-14 triumph at Cleveland (12/20)...Winning 74-yard march in that contest featured 65-yard screen (2nd longest completion of career) to White and culminated with three-yard toss to Ernest Givins with 34 seconds remaining...In that Browns' game, was 19 of 34 for 248 yards, two TDs, and two pickoffs (rushed 6/26 yds.)...Played all but second quarter (Moon's return) of 27-3 besting of Buffalo in regular season finale (12/27), connecting on 12 of 19 passes for 105 yards with one touchdown and one interception...In playoff loss at Buffalo (1/3/93), did not see action as coaches elected to start Moon...1991: Appeared in fewest games since rookie year of 1987, seeing action in just three contests...Played only in mop-up duty against Raiders (9/1), Bengals (10/27), and Steelers (12/8)...Completed seven of 12 passes (58.3%) for 114 yards, one TD, and no interceptions...In 47-17 regular season opening win over Raiders, connected on two of three throws for 18 yards while leading team to final touchdown...Got most extensive action in 35-3 rout of Cincinnati, completing four of seven tosses for 92 yards including career-long 68-yard TD pass to WR Tony Jones (previous long was 53 yds. vs. Steelers 12/30/90)...Suited up but did not play in either playoff game...1990: Appeared in six games with one start, completing 37 of 55 passes (career-best 67.3%) for 383 yards, four TDs, and two interceptions (96.3 efficiency rating)...Also rushed 11 times for 52 yards...Played only once in season's first five games and did not attempt a pass until 48-17 win over Bengals (10/14)...Entered game early in third quarter in 58-14 blowout of Cleveland (12/9) and connected on 11 of 13 throws for 92 yards and one score...Had career-long runs of 16 and 12 yards in that game while going over 1000 career passing yards...Following Moon's thumb dislocation, played final series in 40-20 loss at Cincinnati (12/23)...Started regular season finale versus Steelers (12/30) in game Oilers had to win to qualify for playoffs...Completed 22 passes in 29 attempts for 247 yards and personal best three TDs while also rushing for best-ever 27 yards in 34-14 Houston triumph...Earned NFL Player

of the Week and AFC Offensive Player of the Week honors...Following that performance, became nationally known as "Commander Cody"...With Moon still sidelined, also started 41-14 playoff loss at Cincinnati (1/6/91), completing 16 of 33 passes for 165 yards, two TDs, and one pick-off... 1989: Made just six appearances, all in mopup duty for Moon...Completed 15 of 31 passes (48.4%) for 155 yards, no TDs, and one interception (49.8 rating)...Played final 1 1/2 quarters in 61-7 loss at Cincinnati (12/17) and had season bests in attempts (14), completions (7), and yards (85)...In that game, led team on 79-yard march for only TD and had season-high 23-yard completion to WR Ernest Givins...Suited up but did not play in Pittsburgh playoff loss...1988: Appeared in six games with five starts, all after Moon suffered fractured shoulder blade in third quarter of seasonopener at Indianapolis (9/4)...For season, completed 52 of 112 passes (46.4%) for 775 yards, four TDs, and six interceptions (59.2 QB rating)...Also rushed 12 times for 36 yards and one TD...In that Colts' game, got first NFL playing time replacing Moon with score tied 14-14...Completed three of six passes for 59 yards including clutch 21yarder to WR Drew Hill that set up Tony Zendejas' winning 35-yard FG in OT...Got first start versus Raiders (9/11) and led Houston to 38-35 win, connecting on season-best 21 passes on 34 attempts (61.8%) for 276 yards, two TDs, and one pick-off...First NFL TD pass was 16yarder to Hill (also had 12-yarder to WR Ernest Givins)...In that game, led team on winning 79-yard drive with 2:59 to play, completing six of nine throws including clutch fourth-and-ten toss to Givins...In leading Oilers to 31-6 win over New England (9/25), was good on eight of 17 passes for 166 yards, two scores, and two interceptions...Got first NFL rushing TD (1 yd.) in loss at Philadelphia (10/2)...In following game versus Kansas City, suffered chip fracture and dislocation of throwing thumb in first quarter after hitting hand on K.C. player's helmet while following through on passing motion...Although was not placed on injured reserve, thumb was placed in cast and remained on two-man inactive list until season's last regular season game...Dressed for both playoff games but did not see any action...1987: Did not see any action as a rookie...Suited up for first two games of season as back-up to Warren Moon, but lost that status to Brent Pease following players' strike...Also was in uniform for two other games when Oilers dressed three QBs due to shoulder injury to Moon...Drafted by Oilers in third round (64th overall) in 1987.

COLLEGE: Had record-setting four-year career at Baylor...Was Bears' captain for three seasons...Owns every Baylor career passing record including marks for passing attempts (705), completions (366), yards (5411), touchdowns (33), and total offense (5835)...In Southwest Conference history, ranked fifth in total offense, sixth in yards passing, and seventh in completions...Rotated playing time in first three seasons with Tom Muecke in Bears' famed "Quarterback Shuffle"...Capped career by winning SWC's American Spirit Award, symbolic of "utmost in scholarship, sportsmanship, leadership, and football skills"...As a senior, was named Dallas Times Herald Southwest Conference Offensive Player of the Year and was also nominated for Davey O'Brien Award which annually goes to nation's top quarterback...Was also Academic All-SWC pick...In 1986, also earned First Team All-SWC and Honorable Mention All-America honors, completing career-best 157 passes in 287 throws (54.7%) for Baylor record 2284 yards (eclipsed former Oiler Don Trull's 2157), ten TDs, and 14 interceptions...2640 yards of total offense led SWC and was fourth best mark in conference annals (264.0 per game average was third in nation)...Also finished second on team's rushing chart with 356 yards...Earned SWC Player of the Week honors against TCU, completing 16 of 25 passes for 312 yards and three TDs...Led Bears to 21-9 triumph over Colorado in Bluebonnet Bowl...As a junior, completed 61 of 127 passes for 844 yards while rushing for additional 127 yards...Captured MVP honors in 21-7 win over LSU in Liberty Bowl...Missed three sophomore games with groin injury, finishing with 50 completions in 111 throws for 666 yards, six TDs, and six pick-offs...As a **freshman**, led the conference in passing efficiency with a 144.1 mark, completing 98 of 180 passes (54.4) for 1617 yards, 12 touchdowns, and eight interceptions...Was named Dallas Morning News First Team All-SWC as well as being hailed SWC Offensive Newcomer of the Year...Started for Bears in Bluebonnet Bowl...Due to knee injury, was redshirted in 1982 as incoming freshman...Holds B.A. in business management.

PERSONAL: Married to Barbara (6/20/92), couple splits off-season between San Antonio and Houston...Considerable charity work includes involvement with Muscular Dystrophy, American Cancer Society, Big Brothers/Big Sisters, Fellowship of Christian Athletes and Candlelighters...Was chairman of Cody Carlson "Field of Dreams" golf tournament which raised money for underprivledged children to attend camp...Also runs and owns "Cody Carlson Football Camp"...Hobbies include hunting and photography...This past April went on month-long photography excursion to Africa...In March of 1993, was elected to Texas High School Football Hall of Fame...Lists favorite movie as "Dances with Wolves," favorite TV show as "Seinfeld," and favorite book as The Bible...Enjoys listening to Hal Ketchum and Michael English...Attended Churchill High School in San Antonio, lettering in football and baseball...Made most All-State lists in leading team to 31-5 record, two district titles, and pair of berths in state semi-finals...Full name is Matthew Cody Carlson, born November 5, 1963 in Dallas, Texas.

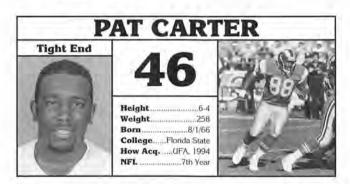
NFL STATISTICS PASSING											
YEAR	TEAM	G-S	ATT.	COM	P YDS.	РСТ	. TE	INT	LG	TKLD	QB RAT.
1987	Houston	0-0	0	0	0	0	0	0	0	0	0
1988	Houston	6-5	112	52	775	46.4	4	6	51t	10/80	59.2
1989	Houston	6-0	31	15	155	48.4	0	1	23	2/20	49.8
1990	Houston	6-1	55	37	383	67.3	4	2	53t	3/15	96.3
1991	Houston	3-0	12	7	114	58.3	1	0	68t	1/9	118.1
1992	Houston	11-6	227	149	1710	65.6	9	11	65	15/90	81.2
1993	Houston	8-2	90	51	605	56.7	2	4	47	8/53	66.2
7-YR.	TOTALS	40-14	527	311	3742	59.0	20	24	68t	39/267	74.5
PLAYO	FFS	1-1	33	16	165	48.5	2	1	23	1/6	70.9
				-	^	_					
YEAR	TEA	346	ATT		SHING YDS			VG.		LG	TD
1987		ston	0	•	0	.		0		0	0
1988		ston	12		36		3	1.0		10	ī
1989		ston	3		-3		_	.0		0	ô
1990		ston	11		52			.7		16	ő
1991		ston	4		-3			.8		0	ŏ
1992		ston	27		77			2.9		13	1
1993		ston	14		41			2.9		10t	2
	AR TOTA		71		200			.8		16	4
PLAY	OFFS		4		22		5	.5		12	0

TEAM-BY-TEAM

TEAM	GAMES	ATT.	COMP	. YDS.	PCT.	TD	INT.	LG	TKLD.
Arizona	- 0	0	0	0	0.0	0	0	0	0/0
Atlanta	0	0	0	0	0.0	0	0	0	0/0
Buffalo	2	34	21	200	61.8	1	2	22	2/6
Chicago	1	27	18	178	66.7	1	0	45	2/14
Cincinnati	6	40	15	221	37.5	1	4	68t	1/10
Cleveland	4	58	39	451	67.2	5	3	65	5/34
Dallas	0	0	0	0	0.0	0	0	0	0/0
Denver	0	0	0	0	0.0	0	0	0	0/0
Detroit	1	33	24	338	72.7	1	2	41	2/6
Green Bay	1	36	25	330	69.4	0	2	36	1/2
Indianapolis	5 2	6	3	59	50.0	0	0	21	0/0
Kansas City	y 3	13	6	59	46.2	0	0	21	1/10
L.A. Raider	s 3	37	23	294	62.3	2	1	34	5/35
L.A. Rams	0	0	0	0	0.0	0	0	0	0/0
Miami	2	36	23	238	63.9	1	2	44	3/27
Minnesota	2	6	4	22	66.7	0	0	8	0/0
New Englar	nd 2	26	14	212	53.8	2	2	51t	1/10
New Orlean	ns 1	13	6	128	46.2	0.	0	47	1/6
N.Y. Giants	0	0	0	0	0.0	0	0	0	0/0
N.Y. Jets	2	63	32	355	50.8	2	3	32	8/64
Philadelphia	a 1	28	10	158	35.7	0	1	46	2/19
Pittsburgh	4	55	38	388	69.1	4	1	53t	4/22
San Diego	2	13	7	65	53.8	0	1	17	0/0
San Francis	sco 1	3	3	46	100.0	0	.0	24	1/2
Seattle	0	0	0	0	0.0	0	0	0	0/0
Tampa Bay	0	0	0	0	0.0	0	0	0	0/0
Washington	n 0	0	0	0	0.0	0	0	0	0/0
TOTALS	40	527	311	3742	59.0	20	24	68t	39/267

ADDITIONAL STATS

Special Teams/Return Tackles: 1-0-1 in 1988, 1-0-1 in 1990, 1-0-1 in 1992 for total of 3-0-3



1993: As unrestricted free agent, signed one-year contract with Oilers this past March 30... Will become the first true Oiler tight end since Chris Verhulst and Bob Mrosko in 1989...Joins Houston as club diversifies its "Run" N Shoot" offense to incorporate tight end and two-back formations...Played 11 games with ten starts for Rams last season and caught 14 passes for 166 yards (11.9 avg.) and one touchdown...In season-opener against Packers (9/5), suffered foot sprain and ended up missing next five games...Tied career-best with four catches against Falcons (11/14)...In game with Redskins (11/21), established career bests in receiving yards (45) and longest reception (38).

PRO: Spent last five seasons with Rams after playing rookie year for Lions...Tough blocker with good hands and excellent agility for size... **1992:** Was L.A.'s starter for all 16 games and set personal bests for catches (20), receiving yards (232), and touchdowns (3)...Against San Francisco (10/4), caught three balls for 42 yards and a TD...Snagged three passes for 41 yards and a score in game with Giants (10/18)...Other TD reception came on eight-yarder in 31-27

win at Tampa Bay (12/6)...1991: Appeared in all 16 games with five starts at TE...Contributed eight catches for 69 yards (8.6 avg.) and pair of scores...Caught first NFL touchdown on 18-yard pass from Mike Pagel against Atlanta (10/27)...Other TD also came versus Falcons on six-yard toss from Jim Everett (12/8)...Had two receptions for 14 yards in contest against Vikings (12/15)...1990: Saw action in all 16 games with four starts and finished with eight catches for 58 yards...Also had four special teams tackles...Began season as starting tight end before signing of Damone Johnson...Had season-high three snags for 27 yards with long of 16 versus Saints (12/31)...1989: Acquired by Rams from Lions (8/18) in exchange for 1990 fourth round draft choice...Played in all 16 games, primarily on special teams and notched eight solo tackles...Did not catch any passes...1988: As a rookie for Detroit, appeared in 15 games with 14 starts...Caught 13 passes for 145 yards (11.1 avg.)...Became Lions' starter as a rookie despite missing first three pre-season games due to back injury...High game of season came with four catches for 38 yards versus Bears (10/9) and had 31-yard grab against 49ers (10/2)...Drafted by Lions with second of two second round picks (32nd overall).

COLLEGE: Played four seasons at Florida State and finished career with 83 receptions for 921 yards (11.1 avg.) and seven touchdowns...As a **senior**, earned First Team All-America honors with career-highs for catches (33, 2nd on team) and yards (328) to go with two TDs...In 34-6 victory over Auburn, contributed season-best seven catches for 79 yards and a TD...Was First Team All-South Independent and Honorable Mention All-America as a **junior** with 18 receptions for 183 yards (10.2 avg.)...**Sophomore** totals showed 19 snags for 235 yards (12.4 avg.) and three touchdowns while starting nine of 12 games...Top game that season featured five grabs for 81 yards in 34-23 win over Oklahoma State...Saw action in six games as a **freshman**, catching 13 balls for 175 yards (13.5 avg.) and two TDs...Holds B.A. in social science.

PERSONAL: Married to Charlene, couple splits off-season between Missouri City, Texas and Corona, California with sons Jamelle (1/8/88) and Alec (10/5/93)...Spent past off-season working towards master's degree...Hobbies include playing chess and listening to music...Lists favorite movie as "Shaft," favorite TV show as "Martin," and favorite book as "It Makes Me Want to Holler"...Enjoys listening to Grand Pubah...Attended Riverview High School in Sarasota, Florida, lettering in football and basketball...Was All-State selection in high school...Full name is Wendell Patrick Carter, born August 1, 1966 in Sarasota.

	NFL STATISTICS												
YEAR	TEAM	G-S	NO.	YDS.	AVG.	LG	TD						
1988	Detroit	15-14	13	145	11.1	31	0						
1989	L.A. Rams	16-0	0	0	0	0	0						
1990	L.A. Rams	16-4	8	58	7.3	16	0						
1991	L.A. Rams	16-5	8	69	8.6	18t	2						
1992	L.A. Rams	16-16	20	232	11.8	25	3						
1993	L.A. Rams	11-10	14	166	11.9	38	1						
6-YR.	TOTALS	90-49	63	670	10.6	38	6						
PLAY	OFFS	3-0	0	0	0	0	0						

ADDITIONAL STATS

Tackles: 8-0-8 in 1989, 2-1-3 in 1990, 2-0-2 in 1991 for total of 12-1-13

RAY CHILDRESS



79

Height	6-6
Weight	272
Born10/	20/62
College Texas	MAAA
How AcqDla.	1985
NFL10tf	Year



1993: One of NFL's premier defensive tackles, earned fifth Pro Bowl selection with another outstanding season...Other honors included Second Team All-Pro recognition from AP, College and Pro Football Newsweekly, and Football Digest... Also was named First Team All-AFC by UPI and Football News...Served as Oilers' defensive captain. for sixth consecutive season...In fourth year as DT after switch from DE, started all 16 games at LDT and ranked sixth on club with 58 tackles (45, 13)...For ninth time in nine-year career, paced all Oiler linemen in tackles...Also was third on team with nine sacks and tied for club lead in fumble recoveries with three... A major reason for Oilers leading NFL in run defense (79.6 yds. per game)...In 28-12 victory over Bengals (10/24), had seven tackles and recovered a QB Jay Schroeder fumble that led to a Houston TD...In 33-17 besting of Atlanta (12/5), scored second career touchdown by recovering Bobby Hebert fumble in end zone (fumble forced on sack by DE William Fuller)...That was one of Oilers' seven forced turnovers, most by club in 16 years...In 24-0 regular season-ending shutout of Jets (1/2/94), notched career-best three sacks for 12th multi-sack game to go with season-high eight tackles and a forced fumble (recovered by DE Sean Jones)...In N.Y. game, went over 800 career tackles...Started at LDT in playoff loss to K.C. (1/16/94) and had two solos.

PRO: A five-time Pro Bowler, was selected in 1989 to Oilers' 30th Anniversary "Dream Team"...Outstanding against the run and pass, is ferocious competitor...1992: Earned fourth Pro Bowl selection and third as DT...Other post-season accolades included First Team All-Pro from AP, PFWA, Pro Football Weekly, NEA, and College and Pro Football Newsweekly along with Pro Football Weekly First Team All-AFC...Was selected as NFL's best defensive tackle by Beckett...Started all 16 games at LDT and was second on the club in tackles (unusual for a DT) with 90 (64, 26)...Since Oilers began keeping tackles as a statistic in 1974, marked first time a DT had been among team's top two tacklers...Also led club in sacks with career-high 13 (T-8th AFC) which marked first time a defensive tackle had led Oilers in QB drops since Curley Culp's 11.5 in 1975...Had three multi-sack games in '92...Also led team in fumble recoveries and tied for lead (with S Bubba McDowell) in forced fumbles...Helped Oilers hold opposition under 100 yards rushing in ten of 16 games including six in a row (games #9-14)... Tied or led team in total tackles in four games (Colts, Chiefs, Browns 1, Lions), and in solos in three games...In season-opening 29-24 loss to Steelers (9/6), contributed seven tackles, two sacks, and second career blocked PAT...Had season-high 11 tackles, two sacks (including 50th of career), and a forced fumble in 23-20 OT edging of Chiefs (9/20)...Returned a Neil O'Donnell fumble (forced by DT Jeff Alm) eight yards for first NFL touchdown, notched a sack, and went over 700 career tackles in 21-20 loss at Pittsburgh (11/1)...In 27-3 regular season-ending victory over Bills (12/27), was named AFC Defensive Player of the Week after racking up eight tackles, pair of sacks, and a pass bat-down...One of those sacks caused second quarter knee injury to Buffalo QB Jim Kelly...Had two tackles (1, 1) in playoff loss at Buffalo (1/3/93)...1991: Earned third Pro Bowl berth but was unable to play due to rib/back injury...Honors included

NEA First Team All-Pro, College and Pro Football Newsweekly First Team All-Pro, UPI First Team All-AFC, and Pro Football Weekly First Team All-AFC...Also was one of five finalists for NFL Man of the Year...Started 15 games at LDT and paced all Oiler linemen in tackles (4th on team), ending up with 75 (55, 20)...Led the club in tackles for losses with 16...Ranked third on team in QB sacks with seven and was second in forced fumbles with three while also contributing a fumble recovery and a pass bat-down...Helped Oilers limit opponents to just 96.3 yards rushing per game...Slated to return to DE in camp, but started season at DT following acquisition of Lee Williams...Missed good portion of pre-season after suffering fractured right fibula against Chargers (8/3), but returned for regular seasonopening 47-17 beating of Raiders (9/1)...Tied season-best with 11 tackles in 24-20 loss at New England (9/22)...In consecutive wins over Jets (10/13), Dolphins (10/20), and Bengals (10/27), helped defense limit opponents to rushing totals of 43, 57, and 37 yards (lowest since 32 vs. Steelers 10/22/89)...Had sack and forced fumble as Cowboys managed just 50 yards on ground in 26-23 Oiler OT win (11/10)...In 28-24 clipping of Cleveland the following week, tied season-high with 11 stops as Browns rushed for only 52 yards on 23 tries...Chipped in with seven tackles, two sacks, and a forced fumble to win AFC Defensive Player of the Week accolades in 31-6 win over Pittsburgh (12/8) that clinched AFC Central Division title...Suffered rib and back injury in third quarter of 17-14 victory at Cleveland (12/15) and subsequently missed regular season finale plus playoff win over Jets...Returned to start in playoff loss at Denver (1/4/92) and notched four solos before leaving game in second quarter due to recurrence of injury...1990: With Oilers' shift from 3-4 to 4-3 base defense, was converted to defensive tackle...Honors included Pro Bowl selection; First Team All-Pro from PFWA, Sporting News, and College and Pro Football Newsweekly; Second Team All-Pro from AP and The National; Football News First Team All-AFC; and UPI Second Team All-AFC...Started all 16 games at LDT and led linemen in tackles (3rd on team) with 85 (65, 20)...Tied for second on club (with William Fuller) with eight QB sacks (3rd straight season with at least eight sacks)...In 20-9 loss at Pittsburgh (9/16), had 2.5 sacks while also recording a safety (Bubby Brister) and notching 500th career tackle...Against 49ers (10/7), had sack of Joe Montana while also getting first game exposure as tight end in short yardage offense...Got season-high 11 tackles in 13-10 loss at Seattle (12/2)...Started playoff loss at Cincinnati (1/6/91) and had four solos... 1989: Started season's first 14 games before suffering fractured leg and missing final two contests plus playoff match...Started first two games of season at NT in place of injured Doug Smith (knee)...Led linemen with 57 tackles (38, 19) and also had team-high 8.5 QB sacks, one fumble recovery, and one forced fumble...Led or shared team sack lead from 1986-89...Earned UPI Second Team All-AFC honors as Oilers finished second in AFC in rushing defense (104.3 per game)...Had multiple-sack game with two in season-opening loss at Minnesota (9/10)...Posted career best 2.5 sacks in 35-31 edging of Lions (11/5), then followed that up next week with 1.5 QB drops in Monday night 26-24 win over Cincinnati (11/13)...Suffered fractured fibula of right leg in 20-17 victory over Tampa Bay (12/10)...Was on two-man inactive list for remaining two games plus playoff loss, thus missing first non-strike games of career...1988: Started all 16 games at LDE and finished with 60 tackles (45, 15) plus 8.5 QB sacks (T-team lead, T-8th AFC), seven fumble recoveries, and one forced fumble...At the time, was most QB drops by an Oiler since Jesse Baker's 11 in 1984...Seven FRs came within two of NFL record of nine set by Minnesota's Don Hultz in 1963...Honors included Pro Bowl, UPI First Team All-AFC, World Almanac Second Team All-Pro, College and Pro Football Newsweekly Second Team All-Pro, and AP Honorable Mention All-Pro...Was major reason why Houston boasted AFC's top rushing defense (99.5 per game)...In season-opening 17-14 OT win at Indianapolis (9/4), earned AFC Defensive Player of the Week honors with six solos, two sacks, and key recovery of Gary Hogeboom fumble on Houston 18-yard line with score tied 14-14...Had first career blocked PAT against Teddy Garcia of New England (9/25)...ln 32-23 loss at Philadelphia (10/2), had seven tackles, a forced fumble, a fumble recovery, and a sack in what former Head Coach Jerry Glanville called "his best game ever"...Notched 2.5 sacks in 7-6 squeaker over Chiefs (10/9)...In 41-17 win over Washington (10/30), had team record three fumble recoveries (2 led to TDs)...Against Cleveland (11/7), recovered Bernie Kosar fumble with 61 seconds left in game to preserve 24-17 victory...Started both playoff games and had four tackles and a sack (in loss at Buffalo)...Received offer sheet from Chicago following season, but Oilers matched it...1987: Was starter in 13 games with linemen-leading 69 tackles (44, 25), two forced fumbles, and team-best six QB sacks...ln season-opening 20-16 win over Rams (9/13), forced an Eric Dickerson fumble with 2:47 left to play and Oilers ahead by one...Had seasonhigh 11 tackles and a sack versus Colts (11/29)...Started both playoff games and led all DLs with seven tackles plus a sack (vs. Seattle, 1/3/88)...By nationwide balloting, was one of ten finalists for Miller Lite NFL Defensive Lineman of the Year... 1986: Started all 16 contests, finishing second (behind John Grimsley) on team with 172 total tackles (67 solos, team-leading 105 assists) while also leading team in QB sacks with five... Was named First Team All-Pro by Football News...Had nine games with double figure tackle totals...Had 19 total tackles against Detroit (10/5) and 20 versus the Raiders (10/26)...In season-ending 16-7 victory over Buffalo (12/21), had two sacks while also sharing field goal block with Mike Golic... 1985: As a rookie, stepped right into Oilers' starting lineup and finished second on team in tackles with 135 (71, 64) to go along with 4.5 QB sacks...Accomplishments earned First Team All-Rookie honors from Pro Football Writers of America and Football Digest, as well as runner-up status to Colts' Duane Bickett as NFLPA Defensive Rookie of the Year...Had seven games with double digit tackles, averaging 10.5 tackles per game over last six contests...Had first multi-sack game (2) against Buffalo (11/10)...Chipped in with 12 tackles against Cleveland (12/15)...Was first of two first round picks by Oilers (3rd player overall) in 1985...Was the first defensive player picked by Houston in the first round since Robert Brazile was chosen in 1975.

COLLEGE: Enjoyed standout career at Texas A&M that included 360 total tackles (220, 140), 26 QB sacks, and nine fumble recoveries...In **senior** season, was credited with 124 tackles (68, 56) and ten sacks to earn First Team All-America honors from UPI and The Sporting News...Also was First-Team All-Southwest Conference and was one of 12 finalists for Lombardi Trophy...Selected to play in Hula Bowl and Japan Bowl...Had more than ten tackles in seven of ten games in 1984 senior campaign, including career-best 26 against Arkansas...Won Sports Illustrated Defensive Player of the Week that year for performance against Texas Christian (16 tackles, 3 sacks)...Was also First Team All-SWC as **jumior** with 117 tackles (82, 35) plus 15 sacks...Was twice AP Player of the Week in '83 versus Arkansas (17 tackles, 4 sacks) and Baylor (5 tackles, 2 sacks, 23-yd. int. return for TD)...Won starting job midway through **freshman** campaign...Majored in building construction.

PERSONAL: Along with wife Kara (1/5/84), sons Wells (11/20/90) and Ford (9/1/93), and daughter Sloan (7/9/92), resides year-round in Houston...Owns ranch in Garwood, Texas and also has cattle ranching business...In 1992, formed "The Childress Foundation" to try to "tackle" crime in Houston by steering children away from criminal activity...Was national runner-up for 1993 NFL Man of the Year (won by Derrick Thomas)...Is member of the Board of Directors of Ronald McDonald House and the Special Olympics...Also does extensive volunteer work for American Cancer Society, March of Dimes, American Heart Association, American Diabetes Association, (Inited Way, and Houston Livestock Show and Rodeo...In 1990, was inducted into Texas A&M Athletic Hall of Fame and is also a member of Texas High School Football Hall of Fame in Waco...Endows athletic scholarship

at Texas A&M...Hobbies include ranching, traveling, and spending time with family...Lists favorite movie as "Chism," favorite TV show as "The Bob and Ray Show," and favorite book as "The King Ranch"...Enjoys listening to George Strait and Randy Travis...Attended J.J. Pearce High School in Richardson, Texas, lettering in football and basketball...At Pearce, earned All-America, All-South, All-District, and All-State honors in senior season...Full name is Raymond Clay Childress, Jr., born October 20, 1962 in Memphis, Tennessee.

		NF	L STA	TISTI	CS			
YEAR	TEAM	G-S	TACK.	ASST.	TOTAL.	FOM. REC.	FUM.	QB SACE
1985	Houston	16-16	7.1	64	135	1	2	4.5
1986	Houston	16-16	67	105	172	I	T.	5
1987	Houston	13-13	44	25	69	1	2	6
1988	Houston	16-16	45	15	60	7	T	8.5
1989	Houston	14-14	38	19	57	1	1	8.5
1990	Houston	16-16	65	20	85	1	1	8
1991	Houston	15-15	55	20	75	I	3	7
1992	Houston	16-16	64	26	90	2	3	13
1993	Houston	16-16	45	13	58	3	1	9
20.222	TOTALS OFFS	138-138 8-8	494 21	307	801 23	18	15 0	69.5 2

ADDITIONAL STATS

Passes Defensed: 1 in 1985, 2 in 1986, 1 in 1987, 1 in 1988, 1 in 1990, 1 in 1991, 3 in 1992 for total of 10

Blocked FG: Shared with Mike Golic vs. Buffalo 12/21/86 Blocked PAT: vs. New England 9/25/88, vs. Pittsburgh 9/6/92

Touchdowns: 8-yd. fumble rec. vs. Pittsburgh 11/1/92, end zone fumble rec.

vs. Atlanta 12/5/93

PAT COLEMAN Wide Receiver Height 5-7 Weight 176 Born 4867 College Mississippi How Acq. D9, 1990 NFL 4th Year

1993: Utility slot receiver who participated in 13 games with one start...Grabbed nine passes for 129 yards (14.3 avg.), returned three kickoffs for 37 yards (vs. Chargers 9/19), and had one special teams solo...Missed two games (vs. Rams 9/26, Bills 10/11) due to shoulder injury suffered in loss at San Diego (9/19)...Also DNP in first matchup with Steelers (11/28)...In 28-12 triumph over Cincinnati (10/24), replaced Gary Wellman (hip) in third quarter and caught three balls for 57 yards including 21-yarder that set up TD...Season-long catch of 25 yards helped lead to FG in 24-14 victory over Seattle (11/7)...Made first NFL start (in place of injured Webster Slaughter) but did not have a reception in 10-7 Christmas Day edging of 49ers...Dressed but did not participate in playoff loss to Chiefs (1/16/94).

PRO: Has been used as slot receiver in Oilers' "Run 'N Shoot" offense and is also capable return man...Accurate route-runner with good speed and running ability after the catch...1992: Overall, appeared in 14 games (DNP vs. Steelers 11/1, Browns 11/8)...Caught two passes for ten yards, led team in kickoff returns with 14 and in

yards with 290 (20.7 avg.), and also returned seven punts (4 FC) for 35 yards...Assumed punt returning chores from Corey Harris in season's third game versus Chiefs (9/20)...In 19-16 loss at Miami (11/22), averaged 24.7 on three KO returns (3/74 yds.)...Season-best punt return was 19 yards (vs. Bengals 10/11) while long KOR was 28-yarder against Bills (12/27)...Was on two-man inactive list for playoff loss at Buffalo (1/3/93)...1991: Earned roster spot with impressive training camp after re-signing with team (5/19)...In first full NFL season, played in 13 games as back-up wide receiver and punt/kickoff returner...Finished with 11 catches for 138 yards (12.5 avg.) and one touchdown...Also returned 22 punts for 138 yards (6.3 avg.) and 13 kickoffs for 256 yards (team-best 19.7 avg.)...Suffered hamstring strain in season-opening win over Raiders (9/1) and was on two-man inactive list for following week's win at Cincinnati... Also didn't play versus Jets (10/13) and Redskins (11/3)...Statistically, enjoyed best game in 26-23 OT win over Cowboys (11/10) with career-highs in receptions (5), vards (78), and long catch (26)...In that Dallas contest, replaced Ernest Givins (concussion)...Got first touchdown catch of career on four-yard toss from Warren Moon in 28-24 edging of Browns (11/17)...In 26-14 loss at Pittsburgh (11/24), had career-long 24-yard punt return, then had personal-best 31-yard kickoff return in following week's loss to Philadelphia (12/2)...Played in both post-season games with three KO returns for 36 yards and three fair catches on punts...1990: An Oiler draft choice, made team's final 47-man roster and was on two-man inactive list for 47-27 season-opening loss at Atlanta (9/9)...Was waived two days later and eventually placed on team's practice squad (10/3) before ultimately signing with New England (11/21)...Played for Patriots in 34-14 loss to Phoenix (11/25) and returned two kickoffs for 18 yards...Was waived by New England the following day...Drafted by Oilers in ninth round (237th overall) in 1990.

COLLEGE: Played two seasons at Mississippi after transferring from Mississippi Delta Junior College...Initially came to Rebels as tailback before being converted to WR...Had been timed at 4.39 in 40-yard dash...Two-year Ole Miss statistics included 49 catches for 1014 yards (20.7 avg.) and 11 touchdowns while also rushing five times for 39 yards...Returned 44 kickoffs for 912 yards (20.7 avg.) and 44 punts for 450 yards (10.2 avg., 1 TD)...As a senior, earned Honorable Mention All-Southeastern Conference honors with 32 snags for 595 yards (18.6 avg.) and five TDs...Return-wise, brought back 16 kickoffs for 352 yards and 23 punts for 242 yards...Averaged 110.7 all-purpose yards per game...Against Arkansas State, caught five balls for school record 200 yards with three touchdowns (57, 42, 46 yds.)...Had 327 all-purpose yards in 32-28 win over Tulane with 92 receiving yards, 47 punt return yards, and 118 kickoff return yards...In Liberty Bowl win over Air Force, had 11-yard score on reverse plus 58yard punt return TD...In **junior** year, had 17 receptions for 419 yards for an outstanding 26.4-yard average (team-high 6 TDs), and also returned 28 kickoffs for school record 560 yards (20.0 avg.) plus 21 punts for 208 yards (1 TD, 9.9 avg.)...Ranked third in SEC punt returns and fifth in kickoff returns while averaging 108.8 all-purpose yards...Had 83-yard punt return for TD in game against Memphis State in Ole Miss debut...Caught two touchdown passes including game-winner in 25-22 edging of Arkansas State...Accounted for 245 all-purpose yards against Vanderbilt with 143 yards receiving (5 catches, TDs of 31 and 27 yds.) and five KO returns for 102 yards...As a sophomore JuCo star, was Mississippi Player of the Year, rushing for 1502 yards and eight TDs...Also averaged incredible 38.8 yards on five punt returns for 194 yards and two scores...Had 15 kickoff returns for 31.7-yard mark and pair of TDs...Was MVP in state JuCo allstar game with two touchdowns...Was also state champ in 100 and 200-meter dashes...Ran for 1313 yards in freshman campaign...Majored in physical education.

PERSONAL: Single, lives in Cleveland, Mississippi during off-sea-

son...Hobby is fishing...Lists favorite movie as "Predator" and favorite TV shows as "Sanford and Son" and "A Different World"...Enjoys listening to Heavy D...Attended Cleveland (Miss.) High School, lettering in football, track, and baseball...Was state champion in 100 and 200-meter dashes...Full name is Patrick Darryl Coleman, born April 8, 1967 in Cleveland, Mississippi.

			NF	L ST	TATI	ST	IC:	5					
RECEIVING PUNT RETURNS													
YEAR	TEAM	G-S	NO.	YDS.	AVG.	LG	TD	NO	.FC	YDS	.AVG	. LG	TD
1990	New Englar	nd 1-0	0	0	0	.0	0	0	0	0	0	0	0
1991	Houston	13-0	11	138	12.5	26	- 1	22	8	138	6.3	24	0
1992	Houston	14-0	2	10	5.0	6	0	7	4	35	5.0	19	0
1993	Houston	13-1	9	129	14.3	25	0	0	0	0	0	0	0
4-YEA	R TOTALS	41-1	22	277	12.6	26	1	29	12	173	6.0	24	0

ADDITIONAL STATS

Kickoff Returns; 2 for 18 yds., 9.0 avg., long 12 in 1990; 13 for 256 yds., 19.7 avg., long 31 in 1991; 14 for 290 yds., 20.7 avg., long 28 in 1992; 3 for 37 yds., 12.3 avg., long 16 in 1993 for total of 32 for 601 yds., 18.8 avg., long 31 (playoffs - 3 for 36 yds., 12.0 avg., long 15)

Tackles: 1-0-1 in 1991, 1-0-1 in 1993 for total of 2-0-2

Rushing: I for I yd. in 1993

1993: Had most productive season of four-year career...Statistically, finished with 26 solos and 25 assists for a career-high 51 total tackles plus 2.5 sacks, a fumble recovery, an interception, and seven pass breakups...Played in all 16 games with nine starts at LDE...Scored first NFL touchdown on an 18-yard fumble return and picked up a half sack at Atlanta (9/27)...Made first of five straight starts versus New Orleans (10/17)...Collected six tackles each at Cincinnati (11/7) and versus Buffalo (11/15), including a sack against the Bills...Pulled in first career INT by deflecting a pass versus New England (12/5) and finished with team-high eight tackles...Started in playoff loss at Kansas City (1/8) and made three stops.

PRO: Has shown steady improvement, is a player with excellent combination of size and speed...Experienced defenseman with 22 starts in last three seasons...Primary experience in first two seasons was in the 4-3 alignment...Entering 1994, has played in 38 consecutive games...1992: Started 12 of 16 games played at LDE, not starting only in dime defense...Finished season with 33 tackles (18, 15) and two sacks...Deflected pass at San Diego (9/20) resulting in an interception by LB David Little to set up a touchdown...Had team's only sack versus Indianapolis (11/22)...In 20-14 win over Seattle (12/6), had season-high eight stops and registered second sack of season...1991: For season, appeared in 13 games with one start...Played primarily in 4-3 situations for the Steelers, ending season with 13 tackles (8, 5) and a pair of passes defensed...Made eight

tackles in first five games before only start versus Seattle (10/20)...In that game, had a season-high four tackles (three solos)... 1990: As a rookie, saw action in 14 games and finished fourth on team with 3.5 sacks...Rounded out year with 20 tackles (19, 1) and two special teams stops...In opener at Cleveland (9/9), had a sack on first NFL play...Recorded a sack in each the Houston (9/16) and San Diego (10/7) contests...Registered season-high five solo tackles at Los Angeles Raiders (9/23)...Did not play in either Cincinnati games (11/18 and 12/2)...Drafted by Steelers in second round (43rd overall) in 1990.

COLLEGE: Saw action at five different positions over collegiate career at LSU...Moved to DT as a **senior**...Started two games and finished with 31 tackles and two sacks...Previously played TE, G, and OT before seeing action at DE late in **junior** year...Made two starts at OT as a **sophomore** after playing in four games at TE as a **freshman**...Graduated in 1990 with a degree in business administration.

PERSONAL: Single, lives in Shreveport, Louisiana during the off-season...Studying towards MBA degree at LSU during the off-season...Active volunteer in Big Brothers and D.A.R.E....Attended Huntington High School and was named team MVP...Also earned All-City, All-District, and All-Area honors...Full name is Kenneth Darrell Davidson, born August 17, 1967 in Shreveport, Louisiana.

NFL STATISTICS											
YEAR	TEAM	G-S	TACK.	ASST.	TOTAL.	FUM. REC.	FUM.				
1990	Pittsburgh	14-0	21	1	22	0	0	3.5			
1991	Pittsburah	13-1	8	5	13	0	0	0			
1992	Pittsburgh	16-12	18	15	33	0	0	2			
1993	Pittsburgh	16-9	26	25	51	1	0	2.5			
4-YEA	R TOTALS	59-22	73	46	119	1	0	8			
PLAYOFFS		1-1	1	2	3	0	0	0			

ADDITIONAL STATS

Passes Defensed: 0 in 1990, 2 in 1991, 1 in 1992, 7 in 1993 for total of 10 Interception: vs. New England 12/5/93 (six-yard return)

Touchdown: 18-yd. fumble rec. vs. Atlanta 9/27/93

1993: Unsung member of Oilers' offensive line, started all 16 games (for third time) at right guard in fourth season with Oilers following four-year layoff due to Achilles injury..., Helped Oilers rank among NFL's top three offenses for fourth straight season....Also played significant role in Oilers finishing fourth in league in both average gain per rush (4.4) and average gain per offensive play (5.3)...In 38-3 whipping of Bengals (11/14), part of O-Line that allowed Houston to rush for 240 yards, club's highest total in 13 years (257 vs. Packers 12/14/80)...Suffered back sprain (did not return) in first quarter of 24-0 shutout of Jets in regular season finale (1/2/94)...Rebounded to start at RG in playoff loss versus Chiefs (1/16/94)...Underwent back

surgery during off-season and is expected to be ready for training camp.

PRO: Is amazing comeback story considering four-year layoff (Achilles injury) and subsequent return as starter... Has versatility to play either guard or center...Possesses all necessary tools for offensive lineman combining size, strength, and intelligence...Entering 1994, has consecutive starts streak of 39 which is fifth best on team...Played for Cardinals for three years before joining Oilers after layoff... 1992: Started all 16 games (at RG) and helped team complete third straight year with NFL's top passing offense while also rating among league's top three offenses... Was key component of line that tied for seventh in NFL in fewest sacks allowed per game (2.0) while rating second in average gain per offensive play (5.9) and third in average gain per rush (4.6)...Line did not permit a QB sack in four of season's first nine games...In 17-14 win at Cleveland (12/20), suffered fourth quarter knee sprain and was replaced by Erik Norgard...In following week's 27-3 victory over Bills (12/27), started but left game in third period with knee sprain and was replaced by John Flannery...Despite injury, was able to start at RG in playoff loss at Buffalo (1/3/93)... 1991: Played 14 games with ten starts (3 at LG, 7 at RG)...Helped Oilers finish second in NFL in % of QB sacks allowed (3.6) and second in AFC (T-4th NFL) in total sacks allowed (24)...Also contributed to team having NFL's top passing offense while also finishing second in total offense and among league's top ten in average gain per rush...Actually was ticketed for center during training camp, but suffered knee sprain in pre-season game against Dallas (8/18) so Bruce Matthews moved to C and rookie John Flannery began season as starting RG...Missed season's first two games due to that knee injury...First playing time of season came in relief of injured Mike Munchak (knee) during second quarter of 17-7 Monday night win over Chiefs (9/16)...Started next three games versus Patriots, Broncos, and Jets at left guard in place of Munchak... Again became sub following Munchak's return, but subbed for injured Flannery (knee/ankle) at RG in second quarter of loss at Washington (11/3)...Started at right guard following week in win over Dallas and remained entrenched as starter for rest of season...In regular season finale versus Giants (12/21), incurred first quarter knee sprain and was sidelined for remainder of contest (replaced by Flannery)...Returned to start both playoff games at RG...1990: Capped amazing comeback story by appearing in 16 games with one start, primarily at guard and on special teams...Play in season opener at Atlanta (9/9) marked first regular season action in four years and two days (9/7/86 vs. Rams)...Decided to make comeback after four-season layoff due to major Achilles injury and Oilers were only team that offered opportunity...Entered training camp as long-shot free agent but easily made club's final roster...Made first appearance at TE in Oilers' short yardage "Bumble" offense in 24-10 win over Colts (9/23)...Played at RG in relief of Mike Munchak in wins over Bengals (10/14), Saints (10/21), and Browns (12/9)...Got only start of regular season (at RG) in win-or-miss playoffs victory over Steelers (12/30) as Bruce Matthews shifted to center... Again started at right guard in 41-14 playoff loss at Cincinnati (1/6/91)... 1989: Did not play football due to 1986 Achilles injury...Worked in insurance business...1988: Did not play football as Achilles rehabilitation continued...1987: Following Achilles rehabilitation, did not pass Cardinals' training camp physical and was waived (8/10)...Actually signed with Oilers day after being waived by Cardinals, but could not pass Houston physical... 1986: After recovery from foot fracture, was again ticketed for starting right guard spot...Sustained severe Achilles injury in season-opener versus Rams (9/7)...Was placed on injured reserve and remained there for duration of season... 1985: Started all 16 games for Cardinals at right guard...Won job following retirement of Terry Stieve...Was key member of line that helped Stump Mitchell rush for 1006 yards and Neil Lomax pass for 3214 yards... 1984: Appeared in 15 games for St. Louis with one start... Also saw considerable special teams action...Played extensively at guard in game with Giants (12/9)

following injury to Stieve, then got first NFL start in season finale (12/16) versus Redskins...Drafted by Cardinals in second round (45th overall) in 1984.

college: Enjoyed standout four-year career at Texas...Considered one of top offensive linemen in Longhorn annals...As a **senior**, served as UT captain and accolades included First Team All-Southwest Conference plus consensus All-America honors...Also received SWC American Spirit Award, symbolic of "utmost in scholarship, sportsmanship, leadership, and football skills" (Oiler teammate Cody Carlson also won this)...Was also Academic All-America...Helped Longhorns post 11-0 record capped by rout of Texas A&M...Junior honors included AP/UPI Second Team All-SWC selection...During **sophomore** campaign, produced several key blocks in 'Horns' 14-12 victory over Alabama in Cotton Bowl...Used mostly as a reserve as a **freshman**, but won starting job for good in Bluebonnet Bowl against North Carolina...Has B.S. in petroleum engineering.

PERSONAL: Married to Shannon (2/12/94), couple resides yearround in Houston...Is owner of Douglas A. Dawson & Associates which deals in insurance and investment planning...Also is Executive Vice-President of Trinity Beverage Co. which distributes Snapple and Crush in Texas (teammates Mike Munchak and Bruce Matthews are also involved)...Is very active in community work, being involved with Brookwood Community Center, Fellowship of Christian Athletes, Diabetes Awareness, and Cystic Fibrosis Foundation...Also is on Board of Directors for "Texas Ex-es," a group that raises scholarship funds for University of Texas...Is also a member of Board of Directors of the Houston Touchdown Club...Last season, starred in weekly segment on local news (NBC affiliate) entitled "In the Trenches"...Featured in 1992 United Way TV spot...Hobbies include playing basketball and tennis, and motivational speaking... Lists favorite movie as "It's a Wonderful Life," favorite TV show as "Lois and Clark," and favorite book as The Bible...Enjoys listening to Stevie Wonder...Attended Memorial High School in Houston, lettering in football and baseball...Full name is Douglas Arlin Dawson, born December 27, 1961 in Houston. Texas.

NFL STATISTICS

GAMES/STARTS: 1984: 15/1, 1985: 16/16, 1986: 1/1, 1990: 16/1, 1991: 14/10, 1992: 16/16, 1993: 16/16, **7-YEAR TOTALS: 94/61 (P-5/5)**

AL DEL GRECO



3

Height	5-10
Weight	200
Born	3/2/62
College	uburn
How AcqFA	1991
NFL1)1	h Year



1993: Enjoyed best season of ten-year NFL career and was named Second Team All-Pro by Football Digest...Finished second in AFC (4th NFL) in scoring with career-best and Oiler team record 126 points...Surpassed previous club mark of 115 set by George Blanda (1960) and Tony Zendejas (1989)...Was 29/34 on field goals (career highs) and 39/40 on PATs...Personal-best 85.3% FG success rate ranked second in AFC (3rd NFL) and broke team record of 85.0% by

Florian Kempf in 1983...29 total field goals also shattered Oiler record of 25 by Zendejas in '89... Finished season with a FG in nine straight games and at least one point in 39 straight to crawl within one of a pair of Blanda's team records...Also tied mark of most seasons with 100 or more points (2) and became just third player in team annals to notch back-to-back 100-point campaigns... Totaled careerhigh four FGs of 50+ in '93 which also tied for third best in NFL history...Was named AFC Special Teams-Player of the Month for November...In 30-0 whitewash of K.C. (9/12), hit three field goals (25, 22, 50) and was 3/3 on PATs...Nailed 52-yarder (T-3rd longest of career) in loss to Rams (9/26))...Did not attempt a FG in three straight games (vs. Bills 10/11, Patriots 10/18, Bengals 10/24)...In 24-14 triumph over Seahawks (11/7), connected on 3/3 FGs including a 51-yarder while also establishing a new Oiler record for consecutive PATs with 76 (broke Skip Butler's mark of 75)... Ironically, missed next PAT in that Seattle game after breaking record, thus marking first miss since 1989 (9/17 for Cardinals against Seahawks) and snapping overall streak of 134 PATs (144 including playoffs)...Put together streak of 10-consecutive FGs and came within one of tying Kempf's team record of 11 straight FGs before missing first try in 27-10 win at Cleveland (11/21)...Tied Butler's team mark with personal-high six FG attempts in a game in 33-17 victory over Falcons (12/5)... Made four of those six tries (including 52-yarder) with two misses coming from 56 and 52...Made 4/4 FGs (27, 48, 49, game-winning 25) in following game (19-17 win over Cleveland 12/12) to signal first back-to-back four field goal games of career...For eighth time in career, converted four FGs in a game as Houston clinched AFC Central title with 26-17 win at Pittsburgh (12/19)...Scored 800th career point in 24-0 shutout of Jets (1/2/94)...In playoff loss to Kansas City (1/16/94), hit field goals of 49 and 43 yards plus two PATs.

PRO: Is a proven veteran kicker with a strong leg...Ranks 32nd (8th active) on NFL's all-time scoring list with 800 points...Is tied with Ernest Givins for the ninth spot on Oilers' all-time scoring chart with 276 points...Playoff-wise, is fourth on Houston's scoring list with 27 points, first in PATs with 12, and third in both FGs with five and FG attempts with seven...Played with Packers for 3 1/2 seasons and with Cardinals for 3 1/2 years...Finished Packer tenure ranked 12th on club's all-time scoring list with 262 Green Bay points...Four FGs of 50+ yards for Cardinals was best in team history...Has kicked eight game-winning FGs in career... Will be reunited in '94 with former Cardinal kicking mate Rich Camarillo... 1992: Was Oilers' placekicker for all 16 games and racked up 104 points which ranked fourth in AFC (10th NFL)...Became only fourth Oiler to eclipse 100 points, joining George Blanda (115 in 1960, 112 in 1961), Earl Campbell (114 in 1979), and Tony Zendejas (114 in 1988, 115 in 1989)...Connected on 21 of 27 FGs (77.8%, T-10th NFL) and 41 of 41 PATs...Had a streak of seven straight FGs and one of six straight during season... Scored 11 of team's 23 points including game-winning 39-yard FG in overtime in 23-20 win over Kansas City (9/20)...In that Chiefs' contest, also booted career-long 54-yarder that tied for second best in Oiler annals (55 by George Blanda vs. Chargers, 12/3/61)...In 27-0 shutout of Chargers (9/27), was accurate on FG tries of 49 and 46 yards in becoming 56th player in NFL history to to eclipse 600 points...In 21-20 loss at Pittsburgh (11/1), had chance to win game with one second remaining but was wide left on 39-yard attempt...In 41-38 post-season loss at Buffalo (1/3/93), set Oiler playoff record with five PATs while also booting 26-yard field goal with 15 seconds left in regulation that sent game into overtime...Signed three-year contract extension during season...1991: Was signed by Oilers as a free agent (11/5) to replace waived Ian Howfield... Was on way to accept a corporate job in Birmingham when Oilers beckoned...Had been waived prior to season by Phoenix who elected to go with Greg Davis.,. Won Oiler job in "kick-off" with three other PKs including Charlie Baumann, Bjorn Nittmo, and David Browndyke...For Houston, appeared in seven games and converted ten of 13 field goal attempts and 16 of 16

PATs...Ranked third on club with 46 points...In first game as an Oiler against Dallas (11/10), hit on four of five FG tries and had 14 points...In that game, kicked a 52-yarder and also booted 23-yard game-winner with 32 seconds left in overtime that gave Oilers 26-23 victory...Accounted for Oilers' only points with FGs of 42 and 47 yards in 13-6 Monday night loss to Philadelphia (12/2)...In pair of playoff games, was accurate of two of four FGs and five of five PATs...In 17-10 wild card win over Jets (12/29), booted a playoff-best 53-yarder...In 26-24 divisional loss at Denver (1/4/92), kicked a 25yard FG but missed an important 33-yarder...1990: For Phoenix, appeared in all 16 games and connected on 17 of 27 FGs and 31 of 31 PATs for 82 points...Kicked seven straight field goals between games #4-8...In Head Coach Joe Bugel's first victory, booted FGs of 25, 50, and 42 yards with latter coming with 25 seconds remaining that gave Phoenix 23-21 win over Eagles (9/16)...In 20-19 loss to Giants (10/21), kicked four three-pointers to tie personal-best (from 39, 18, 34, and 45 yds.)... 1989: Was Cardinal kicker for all 16 games... Was 18 of 26 on FGs and 28 of 29 on PATs for 82 points...Made 13 of first 14 field goal attempts including streak of ten straight that tied Cardinal team record (Jim Bakken did it twice)...In 19-10 triumph over Cowboys (10/29), converted all four field goal tries (40, 25, 31, 42) thus becoming first Cardinal to accomplish that in 14 years (Bakken in 1975)...After making two FGs, missed a 47-yarder in final six seconds of 14-13 loss to Tampa Bay (11/26)...1988: Kicked in all 16 contests for Cards, accumulating 78 points (12/21 FGs, 42/44 PATs)...Boomed three FGs (47, 37, 23) in 30-24 win over Buccaneers (9/18)...Season-best kick was 51-yarder in 41-27 besting of Rams (10/2)...1987: Spent time with Packers and Cardinals...Kicked in five games for Green Bay before being waived (11/25)...Had tryouts with Patriots and Lions before inking with Cards (12/8)...Appeared in three games for St. Louis...Overall for season, scored 46 points (9/15 FGs, 19/20 PATs)...Was four of five FGs and eight of nine PATs for Cardinals...Missed PAT against Giants (12/13) that snapped streak of 77 straight...Booted three field goals in 21-16 season-ending loss at Dallas (12/27)...1986: Played in all 16 matches for Packers...Ended up with 80 points which came on 17 of 27 FGs and 29 of 29 PATs...Made 12 of 14 three-pointers inside 40 yards...In Monday nighter against Chicago (9/22), tied club record with four field goals (22, 46, 45, 50)... 1985: In 16 Green Bay games, racked up 95 points on 19 of 26 field goals plus 38 of 40 PATs...Was 14 of 16 from inside 40 yards...Had game-winner with seven seconds left with 22yard boot as Green Bay defeated Minnesota 20-17 (10/13)...In 26-23 edging of Detroit (12/15), kicked four FGs including 27-yarder as time expired...1984: Was completing work on degree at Auburn when contacted by Packers about replacing Eddie Garcia...Played in nine games after signing with Green Bay (10/17) and totaled 61 points (9/12 FGs, 34/34 PATs)...Had streak of nine consecutive field goals for Packers...In 23-13 victory over Saints (11/4), had three FGs and two PATs to account for 11 of team's points...Had tried out with Packers in mini-camp but did not sign contract...Inked with Dolphins (5/17) and made four of six pre-season FG tries but lost battle for job with Uwe von Schamann.

COLLEGE: Had four-year career at Auburn connecting on 42 of 69 field goals and 110 of 111 PATs for 235 total points...Ranked second in school history in FGs and first in PATs...Had streak of 55 consecutive PATs...As a **senior**, scored career-high 72 points including 12 of 16 FGs and 36 of 36 PATs...**Junior** totals featured 13 of 21 three-pointers and 26 of 27 PATs for 65 points...Kicked school-record six FGs in game against Kentucky...**Sophomore** numbers showed nine of 17 field goals and 21 of 21 extra points for 47 total points...As a **freshman** for Tigers, racked up 51 points (8/15 FGs, 27/27 PATs)...Holds B.S. in business transportation.

PERSONAL: Married to Lisa (6/14/86), couple spends off-season in Birmingham, Alabama with daughter Erica (12/22/87) and sons Trey

(11/29/90) and Derrick (10/6/93)...Almost a scratch golfer, has aspirations to become a teaching pro following football career...Recently named by Golf Magazine as best golfer among athletes in other professional sports...Along with PGA pro Billy Ray Brown, held golf tournament in Houston this past April to benefit Houston's "Make-A-Wish" Foundation and Multiple Sclerosis Foundation...In each of last two years won NFL Cadillac Classic which was played in conjunction with PGA Seniors Tour...Lists favorite movie as "The Godfather," favorite TV show as "Cheers," and favorite book as "The Green Road Home"...Enjoys listening to Whitney Houston, Vince Gill and Mariah Carey...Attended Coral Gables (Fla.) High School, lettering in football and soccer...Full name is Albert Louis Del Greco, Jr., born March 2, 1962 in Providence, Rhode Island.

	NFL STATISTICS											
YEAR	TEAM	G	PATs	FGS	PCT.	BLK.	NET	AVG	LG.	PTS.		
1984	Green Bay	9	34/34	9/12	.750	0	312	34.7	45	61		
1985	Green Bay	16	38/40	19/26	.731	2	613	32.3	46	95		
1986	Green Bay	16	29/29	17/27	.630	1	567	33.4	50	80		
1987	G.BPho.	8	19/20	9/15	.600	0	307	34.1	47	46		
1988	Phoenix	16	42/44	12/21	.571	0	402	33.5	51	78		
1989	Phoenix	16	28/29	18/26	.692	0	609	33.8	50	82		
1990	Phoenix	16	31/31	17/27	.630	0	610	35.9	50	82		
1991	Houston	7	16/16	10/13	.846	0	327	32.7	52	46		
1992	Houston	16	41/41	21/27	.778	0	666	31.7	54	104		
1993	Houston	16	39/40	29/34	.853	0	986	34.0	52	126		
10-YR PLAYO	. TOTALS OFFS	136 4	317/324 12/12	161/228 5/7	.706 .714	3 0	5399 196	33.5 39.2	54 53	800 27		

NFL FIELD GOAL ACCURACY

<u>YEAR</u>	1-19	20-29	30-39	40-49	50-PLUS	TOTAL	PCT.
1984	0/0	2/2	3/4	4/5	0/1	9/12	.750
1985	0/0	10/12	4/4	5/9	0/1	19/26	.731
1986	0/0	8/8	4/6	3/9	2/4	17/27	.630
1987	0/0	3/5	4/6	2/4	0/0	9/15	.600
1988	1/1	4/6	3/3	3/9	1/2	12/21	.571
1989	0/0	7/7	5/6	5/11	1/2	18/26	.692
1990	1/1	4/4	7/10	3/6	2/6	17/27	.630
1991	1/1	4/5	2/3	2/3	1/1	10/13	.846
1992	3/3	8/9	5/6	4/8	1/1	21/27	.778
1993	0/0	13/13	8/9	4/5	4/7	29/34	.853
10-YR. TOTALS	6/6	63/71	45/57	35/69	12/25	161/228	.706

1993 KICKING

At New Orleans (50), Kansas City (25, 22, 50), at San Diego (27), L.A. Rams (52, 25), at Buffalo (0 att.), at New England (0 att.), Cincinnati (0 att.), Seattle (33, 51, 39), at Cincinnati (39), at Cleveland (34, 28, 30), Pittsburgh (43, 21, 28), Atlanta (52, 43, 56, 52, 21, 36), Cleveland (27, 48, 49, 25), at Pittsburgh (41, 34, 22, 33, 21), at San Francisco (24), N. Y. Jets (38). Playoffs: Kansas City (49, 43).

1992 KICKING

Pittsburgh (36); at Indianapolis (27, 29, 20); Kansas City (21, 54, 39); San Diego (49, 46); at Cincinnati (39); at Denver (43); Cincinnati (27, 47); at Pittsburgh (29, 19, 39); Cleveland (0 att.); at Minnesota (30); at Miami (24, 41, 23, 41); at Detroit (46, 30); Chicago (19); Green Bay (0 att.); at Cleveland (47); Buffalo (28, 18). Playoffs: at Buffalo (26)

1991 KICKING

(Signed following ninth game)

Dallas (**52, 19, 22**, 41, **23**); Cleveland (25); at Pittsburgh (0 att.); Philadelphia (**42, 47**); Pittsburgh (**24,** 35); at Cleveland (**27**); at N.Y. Giants (**37, 34**). Playoffs: N.Y. Jets (46, **53**); at Denver (33, **25**)

1990 KICKING

at Washington (0 att.); at Philadelphia (**25, 50, 42**); at New Orleans (37, 52); Washington (**32**); Dallas (**28, 28**); at N.Y. Giants (**39, 18, 34, 45**); Chicago (36, 52); at Miami (**44**); at Buffalo (0 att.); Green Bay (58); New England (50, **29, 50**); Indianapolis (**32, 39**); at Atlanta (**37**, 40, 48); at Dallas (**38**); N.Y. Giants (47, 30); Philadelphia (0 att.)

1989 KICKING

at Detroit (**29, 23, 33**); at Seattle (0 att.); at N.Y. Giants (47); San Diego (**36, 33**); at Washington (0 att.); Philadelphia (**41**); Atlanta (**50, 22**); at Dallas (**40, 25, 31, 42**); N.Y. Giants (**37, 42, 46**); Dallas (**44, 41, 45**); at L.A. Rams (0 att.); Tampa Bay (**21, 28, 47**); Washington (50, **27**); at L.A. Raiders (0 att.); Denver (0 att.); at Philadelphia (**39, 45**)

1988 KICKING

at Cincinnati (58); Dallas (40); at Tampa Bay (47, 37, 47, 23); Washington (0 att.); at L.A. Rams (43, 51); Pittsburgh (19); at Washington (38, 47, 47); Cleveland (0 att.); at Dallas (32); San Francisco (24); N.Y. Giants (28); at Houston (0 att.); at Philadelphia (44, 28); at N.Y. Giants (0 att.); Philadelphia (40, 48); Green Bay (20, 20)

1987 KICKING

(Five games with Packers, three with Cardinals)

L.A. Raiders (0 att.); Denver (**32**, 47); at Detroit (**22**, 37, **45**); Tampa Bay (47, **36**); Chicago (39, 26, **47**); Phoenix (0 att.); N.Y. Giants (27); at Tampa Bay (**28**); at Dallas (**32**, **28**, **37**)

1986 KICKING

Houston (**26**, 40); at New Orleans (**50**); Chicago (**22**, **46**, **45**, **50**); at Minnesota (0 att.); Cincinnati (0 att.); Detroit (0 att.); at Cleveland (**24**); San Francisco (57, 42, **22**); at Pittsburgh (**34**, 43); Washington (37, 40); Tampa Bay (**27**, 49*); at Chicago (33, **22**); at Detroit (**34**, **48**, **24**, 46); Minnesota (**39**, **20**); at Tampa Bay (0 att.); at N.Y. Giants (45, **34**)

1985 KICKING

at New England (40*); N.Y. Giants (40); N.Y. Jets (39); at St. Louis (0 att.); Detroit (33, 21); Minnesota (45, 22); at Chicago (42); at Indianapolis (29); Chicago (40); at Minnesota (52, 46, 28); New Orleans (27); at L.A. Rams (38); Tampa Bay (25*, 24); Miami (42, 22); at Detroit (38, 29, 25, 27); at Tampa Bay (47, 24, 40)

1984 KICKING

(Signed following seventh game)

Seattle (42); Detroit (45, 34); at New Orleans (41, 34, 41); Minnesota (24); L.A. Rams (21, 54, 36); at Detroit (0 att.); Tampa Bay (0 att.); at Chicago (46); at Minnesota (30)

KICKING SURFACES

		HOME ROAD		ROAD	ROAD ROAD	
YEAR	HOME	PCT.	GRASS	TURF	TOTAL	PCT.
1984	5/7	.714	0/0	4/5	4/5	.800
1985	9/12	.750	3/4	7/10	10/14	.714
1986	9/15	.600	1/1	7/11	8/12	.667
1987	3/8	.375	1/1	5/6	6/7	.857
1988	5/8	.625	6/9	1/4	7/13	.538
1989	11/16	.687	0/0	7/10	7/10	.700
1990	7/12	.583	2/5	8/10	10/15	.667
1991	7/10	.700	1/1	2/2	3/3	1.000
1992	10/11	.909	4/6	7/10	11/16	.688
1993	20/22	.909	4/5	5/7	9/12	.750
10-YR, TOTALS	86/121	.711	22/32	53/75	75/107	.701

ADDITIONAL STATS

Rushing: 1 for 8 yds. in 1988

^{*} Blocked

CRIS DISHM

Cornerback



Height6-0
Weight188
Born8/13/65
CollegePurdue
How AcqD5a, 1988
NFL7th Year



1993: Continued to establish himself as one of top coverage cornerbacks in NFL...Started all 16 games at LCB and ended up third on club in tackles with career-best 78 (68, 10)...Ranked second on Oilers (T-6th AFC, T-7th NFL) in interceptions with six (tied career high), and also led team with personal-bests in both forced fumbles (4) and passes defensed (26)... Tied with LB Al Smith by being Oilers' solo tackle leader in five games while pacing club in total tackles three times...In season-opening loss at New Orleans (9/5), had six tackles and forced a fumble that S Marcus Robertson returned 80 yards for TD...Was team leader with six total hits and stripped ball from Chiefs' TE Mike Dyal, running 58 yards for third career touchdown in 30-0 shutout (9/12)...Notched eight tackles and a forced fumble as Houston won at New England 28-14 (10/17)...Got first interception of season in 24-14 triumph over Seattle (11/7)...In 27-20 victory at Cleveland (11/21), was credited with team-best seven tackles and an interception (30-yd. ret. to set up TD) while also forcing and recovering a Patrick Rowe fumble...Picked up interceptions in each of next three wins (23-3 over Steelers 11/28, 33-17 over Falcons 12/5, 19-17 over Browns 12/12)...Pickoff in that Cleveland game led to PK Al Del Greco's game-winning field goal and was fourth consecutive game with an interception, one short of team record (5 by Pete Jaquess in 1964)...Also had four-game interception streak in 1991...Made one of clutch plays of 10-7 Christmas Day win at San Francisco by grabbing pass out of hands of WR Jerry Rice in end zone for interception...Was named AFC Defensive Player of the Month for December...Paced club with season-best nine tackles and thus went over 300 career hits in 24-0 shutout of Jets in regular season finale (1/2/94)...Started at LCB in playoff loss to K.C. (1/16/94) and notched seven tackles and pair of passes defensed.

PRO: Outstanding coverage man with excellent speed (has been timed at 4.39 in 40-yard dash)...Ranks eighth on Oilers' all-time interceptions list with 23...1992: Did not sign contract (9/10) until after regular season started, missing first game before reclaiming starting left cornerback spot...Overall, started 15 games at LCB...Was tenth on team in tackles with 40 (27, 13) while also tying for second in interceptions with three and ranking second in passes defensed with 21 (CB Jerry Gray had 22)...Personal key play of season came in stripping Chiefs' WR J.J. Birden of ball in overtime (DT Doug Smith recovered at K.C. 23) as Al Del Greco's FG gave Houston 23-20 victory (9/20)...In 27-0 shutout of San Diego (9/27), suffered third quarter neck injury and did not return (replaced by Steve Jackson)...In 17-13 edging of Vikings (11/15), key part of defensive unit that limited Minnesota to 32.1% pass completion percentage (9 of 28)...Did not get first interception of season until 11th game at Miami (11/22) which marked first pickoff in almost a year (11/17/91 vs. Browns)...Top game of '92 came in 27-3 beating of Buffalo (12/27) with season-best six tackles, four pass break-ups and an interception...Started at LCB in playoff loss at Buffalo (1/3/93) and recorded three solos...1991: Earned starting spot in Pro Bowl with other honors including AP First. Team All-Pro, Pro Football Weekly First Team All-NFL, Football Digest First Team All-Pro, College and Pro Football Newsweekly Second Team All-Pro, UPI First Team All-AFC, Pro Football Weekly First Team All-AFC, and Football News First Team All-AFC...Also was selected by NFLPA as runner-up AFC Defensive Back of the Year (behind Raiders' Ronnie Lott)...Started 15 games at LCB and ended up sixth on team (2nd among DBs) in total tackles with 65 (52, 13 plus 1 ST tackle)...Led the team and tied for second in NFL with career-best (since tied) six interceptions...Also led club in passes defensed with 23, tied for team lead in fumble recoveries with three, and tied for third in forced fumbles with two...Attracted national attention during season with seven-game turnover streak that included five interceptions, one forced fumble, and a fumble recovery...Turnover streak began on opening series of 30-7 win at Cincinnati (9/8) by stripping TE Rodney Holman of ball at Oiler one-yard line...With Oilers clinging to seven-point lead, got fourth quarter end zone interception of Steve DeBerg pass to preserve 17-7 victory over Chiefs (9/16)...In 24-20 loss at New England (9/22), notched career-high ten tackles plus an interception and three passes defensed...In 42-14 ripping of Broncos (10/6), returned pickoff 43 yards to Denver one-yard line that led to score and also returned fumble 19 yards for second career touchdown (forced by William Fuller)...Against Jets (10/13), had interception in fourth consecutive game to come within one of Pete Jaquess' Oiler record (1964)...With about three minutes left in 17-13 edging of Dolphins the following Sunday, recovered Sammie Smith fumble in end zone (forced by Lamar Lathon)...Was named AFC Defensive Player of the Month for October...Got career-best (since tied) sixth interception inside Oilers' ten-yard line to help preserve 28-24 triumph over Browns (11/17), and at that point, had eight turnovers in previous 11 games...Missed only game of season at Pittsburgh (11/24) due to ankle injury...Started both playoff contests and totaled nine tackles and two pass break-ups...1990: Became full-time starter after having previously started just two games in two seasons...Started all 16 games at LCB and finished eighth (4th among DBs) with 58 tackles (42, 16) plus four ST hits (3, 1)...Tied for second on team (T-8th AFC) with four interceptions while also tying Richard Johnson for team-best in passes defensed with 16...Had interceptions in games against Falcons (9/9), Chargers (9/30), and Bengals (10/14)...ln 26-24 Monday night win over Buffalo (11/26), suffered bruised hip in first half and did not return...In 13-10 OT loss at Seattle (12/2), had final pickoff of season with career-best 42-yard return while also going over 100-tackle mark for career...Had season-best tackle effort with eight in regular season finale 34-14 win over Steelers (12/30)...Started playoff loss at Cincinnati (1/6/91) and recorded five tackles... 1989: Played in all 16 games with no starts and finished with 30 tackles (27, 3) plus seven on special teams...Tied for second on club in interceptions with four and was third in passes defensed with 11...Also had a touchdown, a forced fumble, a fumble recovery, and a blocked field goal...In 47-41 OT loss to Bills (9/24), recovered Bubba McDowell's blocked punt (by John Kidd) and returned it seven yards for TD...Notched first career interception off Mike Tomczak throw and deflected Maury Buford punt in 33-28 victory at Chicago (10/15)...Blocked Nick Lowery FG attempt in loss at K.C. (11/26) and helped seal 23-16 triumph over Steelers with interception of Bubby Brister pass (12/3)...Had two tackles in playoff loss to Pittsburgh (12/31)...1988: As a rookie, played in 15 games with pair of starts and was prime contributor to resurgence of Oiler special teams...Had 12 solos and nine special teams stops to go with a forced fumble, a fumble recovery, and five passes defensed...Both starts came in place of Steve Brown, who suffered pulled hamstring in season-opener at Indianapolis (9/4)...First career starts thus came in 38-35 win over Raiders (9/11) and in loss to Jets (9/18)...In 34-14 win at Pittsburgh (10/16), had one of two blocked punts off Harry Newsome (Eugene Seale had other) and recovered it on Steeler two-yard line (Allen Pinkett scored TD)...Oilers ended up tying then-NFL record for blocked punts in a season with five...Appeared in both playoff contests and had one tackle...Drafted by Oilers with first of two fifth round selections (125th overall) in 1988.

COLLEGE: Played three years at Purdue, starting in 33 of 34 games played...Statistical totals in Boilermaker career included 169 total tackles (146, 23), nine interceptions, 30 passes defensed (2nd in school history), two forced fumbles, and one fumble recovery...As a senior, paced the secondary with 67 tackles (61, 6) and also had career bests in interceptions (4) and pass break-ups (13)...Against Louisville, held opposing WR to no receptions while also contributing 12 tackles and three pass knock-downs...In 1986 pre-season drills, was moved to wide receiver, but ended up sitting out junior season to concentrate on academics...In sophomore year, started at LCB and had 54 tackles (47, 7), three pick-offs, and eight passes defensed...As a **freshman**, started every game, registering 48 total stops (38, 10), a pair of interceptions, and nine pass bat-downs...Had season-high 11 tackles against Wisconsin...Was red-shirted as a freshman receiver in 1983 and was moved to CB following season...Also participated in track at Purdue and in Big Ten Indoor Meet, finished second in the 60-meters and third in 300-meters...Majored in criminal justice.

PERSONAL: Married to Karen (7/6/91), couple splits off-season between Houston and Louisville...Has donated extensive time to Big Brothers/Big Sisters Foundation...Hobbies include bowling, going to movies, and bicycling...Lists favorite movies as "New Jack City" and "Ghost," favorite TV show as "Knots Landing," and favorite recording artists as Too Short and Teddy Pendegrass...Has brother Colan who played basketball at Kentucky State...Attended DeSales High School in Louisville, lettering in football, track, and basketball...As a senior, was voted top H.S. player in Kentucky by one poll while earning All-State honors...In May, 1993, was enshrined into DeSales' Hall of Honor...Full name is Cris Edward Dishman, born August 13, 1965 in Louisville, Kentucky.

	NFL STATISTICS												
YEAR	TEAM	G-8	TACK.	ASST.	TOTAL.	FUM. REC.		INT.	YDS.				
1988	Houston	15-2	21	0	21	1	1	0	0				
1989	Houston	16-0	31	6	37	1	1	4	31				
1990	Houston	16-14	45	17	62	0	1	4	50				
1991	Houston	15-15	53	13	66	3	2	6	61				
1992	Houston	15-15	27	13	40	0	1	3	34				
1993	Houston	16-16	68	10	78	2	4	6	74				
6-YEA	R TOTALS OFFS	93-62 8-5	245 22	59 5	304 27	7 0	10 0	23 0	250 0				

ADDITIONAL STATS

Passes Defensed: 5 in 1988, 11 in 1989, 16 in 1990, 23 in 1991, 21 in 1992, 26 in 1993 for total of 102 (p-total of 5)

Touchdowns: 7-yd. blocked punt rec. vs. Buffalo 9/24/89, 19-yd. fumble rec. vs. L.A. Raiders 9/1/91, 58-yd. fumble rec. vs. Kansas City 9/12/93

Blocked Punt: vs. Pittsburgh 10/16/88 **Blocked FG:** vs. Kansas City 11/26/89

KEVIN DONNALLEY



77



1993: Signed multi-year deal with Houston (4/11/94) after Oilers matched contract offer from Rams...Versatile "swing man" on offensive line who played in all 16 games and started first six...Started five games at LT and one at RT while also seeing action at guard...Got start at LT in season-opening loss at New Orleans (9/5) as Oilers' offense totaled 405 yards...Suffered dislocated thumb and was replaced by rookie Brad Hopkins in second half of loss at Buffalo (10/11)...Made first career start at RT in place of David Williams in 28-14 triumph at New England as offensive line permitted its fewest sacks (1) in nine games...In 24-0 shutout of Jets in regular season finale (1/2/94), replaced injured Doug Dawson (back) at RG in first quarter...Subbed for injured Williams (shoulder) at right tackle for final three quarters of loss to Chiefs (1/16/94).

PRO: Big, strong player with outstanding quickness who is expected to contend for starting job in 1994... 1992: Was perhaps Oilers' most improved player...Played in all 16 games with two starts at left tackle...Also was member of Oilers' FG/PAT team...In 19-16 loss at Miami (11/22), replaced Don Maggs (thigh) for entire second half...Got first career start in following game in place of Maggs as Houston defeated Detroit 24-21 on Thanksgiving (11/26)..., Again started at LT in 24-7 Monday night win over Chicago (12/2), but was replaced by Maggs in second quarter before re-entering game in third period when Maggs suffered elbow injury...Two weeks later in 17-14 come-from-behind win at Cleveland (12/20), saw some action at both RT (for David Williams) and at LT (for Maggs)...Played on special teams in playoff loss at Buffalo (1/3/93)...1991: Draft choice who earned roster spot and was used exclusively on special teams, appearing in all 16 games...Was featured part of field goal and PAT protection teams...Played in both post-season games...Drafted by Oilers with second of two third round picks (79th overall) in 1991.

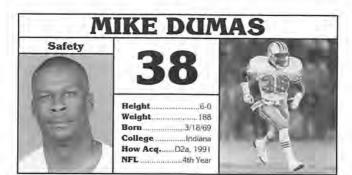
COLLEGE: Began college career at Davidson before transferring to North Carolina for 1989 junior season... As a senior, earned All-ACC accolades...Was also an Academic All-America selection and was selected to play in Japan Bowl...Was Tar Heels' starter at left tackle and had highest season grade-out of any UNC lineman...Racked up five "knockdown" blocks in helping team roll up 302 rushing yards in 56-0 win over Appalachian State... Had six "knockdowns" as Carolina offense amassed 520 yards in 34-10 victory over Maryland... Was a Second Team All-ACC choice as a junior...In first game as a Tar Heel, registered eight "knockdowns" as UNC ran for 318 yards and had 533 total yards in 49-7 win over VMI...Did not play in 1988 under NCAA transfer rules, playing both left and right tackle on Tar Heel scout team...Played for Davidson as a sophomore, seeing action at both guard and tackle... Was considered top offensive lineman for team despite DC's failure to win a game...Played sparingly as a freshman... Holds a B.A. in economics.

PERSONAL: Married to Erica (5/2/92), couple lives year-round in The Woodlands, Texas...While at North Carolina, did charity work with local children's hospitals as well as with other community service

groups set up through UNC athletic department...Hobbies include water sports, playing basketball, and golf...List favorite movie as "The Blues Brothers," and favorite TV show as "Seinfeld"...Enjoys listening to Eric Clapton, Tom Petty, and The Who...Was recipient of two graduate scholarships, one from the NCAA and one from the National Football Foundation...Had brothers Brian and Rick who also played for North Carolina...Rick was All-America who played in NFL from 1981-86 (Steelers, Redskins, Chiefs)...Upon H.S. graduation, weighed only 220 and consumed 6000 calories per day during freshman year at Davidson to gain weight...Attended Athens High School in Raleigh, North Carolina, lettering in football, track, and basketball...Played both guard and defensive end in H.S....Full name is Kevin Thomas. Donnalley, born June 10, 1968 in St. Louis, Missouri.

NFL STATISTICS

GAMES/STARTS: 1991: 16/0, 1992: 16/2, 1993: 16/6. 3-YEAR TO-TALS: 48/8 (P-4/0)



1993: Spent entire season on injured reserve after suffering ruptured Achilles tendon on first day of training camp (7/26)...Underwent surgery one day later (7/27) and was eventually placed on injured reserve (8/23).

PRO: Hard-hitting safety who has sufficiently recovered from 1993. Achilles injury and should be ready to challenge for playing time in '94...1992: Good special teamer who also played in nickel/dime packages...Saw action in all 16 games with one start...Finished second on club (behind Scott Kozak) in special teams tackles with 13 (10, 3) while adding 19 tackles as a DB (13, 6)...Also chipped in with an interception, a fumble recovery, and three passes defensed...In 20-10 win at Indianapolis (9/13), made first career start (at FS in place of injured Bo Orlando) and notched three solos...In 27-0 whitewash of Chargers (9/27), recorded only interception of season plus two solos, one ST tackle, and two pass break-ups...In that San Diego contest, deflected a John Kidd punt (4-yd. net) that led to a Houston TD... Had solid special teams performance in 21-20 loss at Pittsburgh (11/1) with four tackles, most single game ST stops by an Oiler in '92...Preliminary X-rays revealed fractured jaw but next day follow-up exam showed no break from injury suffered in 24-14 loss to Cleveland (11/8)...Alternated at FS with Marcus Robertson in 19-16 loss at Miami (11/22) and contributed three solos, an ST tackle, and recovered Tony Martin's fumbled punt that led to Oilers' first score...ln 27-3 victory over Bills (12/27), credited with career-high five tackles...Played but did not register any stats in post-season loss at Buffalo (1/3/93)...1991: As a rookie, saw action in 13 regular season games on special teams and as DB in "dime" situations... Missed most of training camp before agreeing to contract terms (8/12)... Was expected to be in running for playing time at free safety, but progress was slowed by holdout...Statistically, finished with seven tackles as DB (2,

5) plus ten total hits on special teams (8, 2)... Tied for second on team in ST tackles behind Eugene Seale's 20... Also tied for team lead in fumble recoveries with three while contributing an interception, a forced fumble, and three passes defensed...In 47-17 opening day win over Raiders (9/1), returned Sam Graddy's kickoff fumble (forced by Eric Fairs) 19 yards for touchdown...Recovered fumbled punt (forced by Scott Kozak) that led to Oilers' first TD in 17-7 victory over Kansas City (9/16)... Nabbed only interception of season off Hugh Millen pass in Houston's 24-20 loss at New England (9/22)...Rang up season-best four tackles in 23-20 edging of Jets (10/13)...Suffered hamstring injury in second half of loss at Pittsburgh (11/24) and was on two-man inactive list for three of next four games...Appeared in both playoff games and had a solo in loss at Denver (1/4/92)...Drafted by Oilers with first of three second round picks (28th overall) in 1991...With Houston's first round choice traded to Patriots, was actually team's top selection.

4

COLLEGE: Four-year letterman as Indiana defensive back...Also was excellent special teams player who holds Indiana record for blocked kicks in a career with nine...Played cornerback for Hoosiers until regular season finale of junior season... Was IU's free safety from that point on...Four-year Indiana totals included 206 tackles (157, 49) to go with five interceptions, 13 passes defensed, six fumble recoveries, and one forced fumble...Also returned seven punts for 91 yards (13.0 avg.)...Was First Team All-Big Ten and Football News Second Team All-America as a senior safety, finishing second on team with career-high 102 tackles (77, 25)...Also had personal best three pickoffs for 152 return yards (2nd in school history)...Along with Oiler draftees Darryll Lewis and Steve Jackson, was a semi-finalist for Jim Thorpe award (nation's outstanding DB)...Also was team's Most Valuable Player and earned spot in Japan Bowl all-star game...Had a career-best 17 tackles (12, 5) in loss to Michigan State and had 12 solo stops versus Illinois and Minnesota... Established IU record with 99yard interception return (did not score) in win over Purdue, surpassing Tim Wilbur's previous mark of 98 yards (vs. Michigan State, 1978)...Versus Auburn in Peach Bowl, recorded 14 tackles, four passes defensed, and blocked a punt...Junior honors included AP First Team All-Big Ten plus Honorable Mention All-America...Stats showed 48 total hits (39, 9) plus two interceptions, four blocked kicks, two TDs, and a safety...Started first ten games at CB before shift to FS prior to finale against Purdue...Was Sports Illustrated and Sporting News National Defensive Player of the Week in win over Toledo by blocking two punts to score a TD and a safety while also intercepting a pass...Also blocked a punt and returned it 28 yards for a touchdown in game with Illinois...Started all 11 games at cornerback as a sophomore, ending up with 38 tackles (26, 12), three blocked punts, and five passes defensed...Had pair of blocked punts in victory over Kentucky and added another against Illinois...Had season-best eight tackles plus a fumble recovery in Liberty Bowl versus South Carolina...In 1987, was IU's only true freshman to earn a letter...Contributed 18 tackles (15, 3) plus two fumble recoveries (both on kick returns to set up TDs vs. Illinois)...Became a starter in final game of season versus Purdue and also started Peach Bowl against Tennessee...Majored in sports marketing/management.

PERSONAL: Single, now lives year-round in Sugar Land...Hobbies include playing basketball and tennis...Lists favorite movie as "Coming to America," favorite TV show as "Martin," and favorite book as Charles Barkley's autobiography...Enjoys listening to Phyllis Hyman...Attended Lowell (Mich.) High School, lettering in football, basketball, and track...Was two-time H.S. conference MVP and was also Michigan Player of the Year as an all-state tailback/safety...Full name is Michael Dion Dumas, born March 18, 1969 in Grand Rapids, Michigan.

			NFL S	STATI	STICS	3			
YEAR	TEAM	G.S	TACK	ASST	TOTAL	17 July 18	FOR.	INT	VDS
1991	Houston	13-0	10	7	17	3	1	1	19
1992 1993	Houston Houston	16-1 IN.	23 JURED R	9 RESERVE	32	1	0	1	0
3-YEAR	TOTALS	29-1 3-0	33	16 0	49	4	0	2	19

ADDITIONAL STATS

Passes Defensed: 3 in 1991, 3 in 1992 for total of 6 Touchdown: 19-yd. fumble rec. vs. L.A. Raiders 9/1/91

CURTIS DUNCAN Wide Receiver BO Height 5-11 Weight 184 Born 1/26/65 College Northwestern How Acq. 10, 1987 NFL 8th Year

1993: Member of Oilers' "Fab Four," started 12 games at an outside receiver spot...Missed four consecutive games (vs. Rams 9/26, Bills 10/11, Patriots 10/17, Bengals 10/24) with foot injury...Finished fourth on team with 41 catches for 456 yards (11.1 avg.) and three TDs...Started at outside receiver in season-opening loss at New Orleans (9/5) and averaged 22.5 yards on four snags (90 yds. total) and had over-the-shoulder 47-yard catch that set up TD...Suffered strained ligaments in foot in third quarter of loss at San Diego (9/19)...By missing following week's game versus Rams (9/26), snapped streak of 51 straight starts (3rd best on team) and having played in 85 consecutive games (94 including playoffs, last DNP: 12/13/87 at Seattle)...Returned to action in 27-20 triumph at Cleveland (11/21) and paced team with seven receptions for 67 yards including a TD...In that Browns' contest, became sixth player in Oiler history to surpass 300 career catches...For first time in 27 games played, did not catch a pass in 19-17 edging of Browns (12/12)...Played in 100th NFL game in AFC Central Division-clinching 26-17 win at Pittsburgh (12/19)...In playoff loss to K,C. (1/16/94), started at outside receiver and caught six balls for 49 yards.

PRO: Possesses good hands, runs accurate routes, and has surprising speed...Ranks sixth on Oilers' all-time list for both receptions (322) and receiving yards (3935)...In Houston playoff records, is fourth in catches with 34...1992: Enjoyed finest season of career while earning first Pro Bowl selection...Actually was tied with Ernest Givins in Pro Bowl voting for final AFC receiver spot but NFL decided both would go thus giving one team three WRs (also Haywood Jeffires) for first time in Pro Bowl history...For fifth straight season, played in all 16 games (16 starts) and posted personal bests in receptions with 82 (66 in 1990) and vards with team-best 954 (785 in '90) while adding one TD...Reception total tied for sixth highest in franchise history...Ranked second in AFC (4th NFL) in catches and was second in AFC (8th NFL) in yards...Was one of four Oilers (also Jeffires, Givins, Lorenzo White) to rank among AFC's top ten receivers...Led Houston in receptions in a team-high seven games and was receiving yards leader in three contests...In each of season's first two games against Pittsburgh (9/6) and Indianapolis (9/13), led team with eight catches (98, 94 yds.)...In Steeler game, surpassed 200 career catches while also moving past Tim Smith (206) into sixth place on team's all-time receptions list...In 27-21 loss at Denver (10/18), had personal-best 133 yards on five catches including 72-yard snag that was longest reception of career and Oilers' longest play of season...Matched career best with nine grabs (also vs. Bengals 10/27/91) for 84 yards in 26-10 triumph over Cincinnati (10/25)...Moved past Smith (3107) into sixth place on Oilers' all-time receiving yards chart in 21-20 loss at Pittsburgh (11/1)...Despite 16-14 Astrodome loss to Packers (12/13), produced third career 100-yard game with six catches for 100 yards...Only touchdown of season was first score in last 108 receptions (since 10/20/91 at Miami) and came in 17-14 victory at Cleveland (12/20)...In post-season loss at Buffalo, caught personal playoff-best eight balls for 57 yards including 26-yard TD...1991: Started all 16 contests as one of four receivers in Oilers' "Run 'N Shoot" offense...Finished fourth on team in both receptions (55) and receiving yards (588) while tying for third in TD catches with four...Member of "Fab Four" that set NFL record for receptions by four players on same team with 315, surpassing the 299 by the 1989 Redskins...In 30-7 triumph at Cincinnati (9/8), handled punt returns for first time since 1988...Racked up second multi-TD game of career (also 10/25/87 vs. Atlanta) with a pair in 24-20 loss at New England (9/22)...ln 23-20 besting of Jets (10/13), contributed eight catches for 67 yards and a TD, then caught game-winner the following week in 17-13 win at Miami...Notched career-high (since tied) with nine receptions for 76 yards as Oilers defeated Bengals 35-3 (10/27)...Had season-best 42-yard snag before suffering minor shoulder injury in 28-24 win over Cleveland (11/17)...Had 17-game streak with at least one catch snapped in 13-6 loss to Philadelphia (12/2)...Started both playoff games and had four catches versus Jets (12/29) and six (plus TD) in loss at Denver (1/4/92)...1990: Started all 16 games after starting just one in prior three league seasons...Contributed 66 receptions (4th on team, 7th in AFC) for 785 yards (4th on team)...Was member of "Fab Four" that was first quartet in NFL annals to each get 65 catches...Got 100th reception of career on eight-yarder in 24-21 loss to 49ers (10/7)...Had seven catches for 99 yards in 17-12 loss to Jets (10/28)...In 35-23 victory at Cleveland (11/18), had top game of season with seven grabs for 130 yards and a TD (1st TD in 61 catches)...Started playoff loss to Bengals (1/6/91) and had one catch for 15 yards...1989: Appeared in all 16 games with one start and contributed 43 catches (4th on team) for 613 yards (4th) and five TDs...Led team in receptions in three games and in yards twice...Got first NFL start in place of injured Ernest Givins (ankle) in loss at K.C. (11/26)...Went over 1000 career receiving yards with 18-yard TD in 23-16 triumph at Pittsburgh (12/3)...In post-season loss to Steelers (12/31), caught two balls for 15 yards... 1988: Played in all 16 games, finishing third on team in receptions (22) and yards (302) with one score...Also returned four punts for 47 yards and a kickoff for 34 yards...In loss to Steelers (12/4), took over as team's punt returner following elbow injury to Willie Drewrey, who had taken over in previous week for injured Kenny Johnson...Had season-best 36-yard catch and only TD of season (13 yds.) plus team season high 26-yard PR in 41-6 romp over Cincinnati (12/11)...Appeared in both playoff games and had three receptions for 42 yards...1987: Played in ten games as a rookie and was third on club with 237 receiving yards and fourth with 13 catches...18.2-yard per-catch average was second on team while five TD receptions ranked third...Had touchdown catch on 38.5% of receptions...Also returned 28 kickoffs for 546 yards (19.5 avg.) to finish eighth in AFC...Along with Denver's Ricky Nattiel, was a Football Digest First Team All-Rookie selection...In 37-33 win over Atlanta (10/25), caught two passes for 55 yards with both snags going for touchdowns...In that game, caught 14-yarder in back corner of end zone with 27 seconds left to win contest...Was thus first Oiler to have two TD catches in one game since Drew Hill did it versus Colts (12/22/85)...In 31-29 win at Cincinnati (11/1), had four kickoff returns for 120 yards including 62-yarder that began Oilers' comeback from 15-point fourth quarter deficit and was longest Houston KO return of season (longest since Steve Brown's 93-yarder vs. Browns, 12/11/83)...At one point in season, five of eight catches went for touchdowns...Long catch of year was 48-yarder versus Cleveland (11/22)...Missed two games due to strained knee ligaments suffered in game with Colts (11/29)...Had season-best four catches for 32 yards in playoff loss at Denver (1/10)...Drafted by Oilers in tenth round (258th overall) in 1987.

COLLEGE: Played four seasons at Northwestern, winning letters in last three...Career receiving totals included 67 catches for 1159 yards (17.3 avg.) and six touchdowns...On kickoffs, returned 50 for 1308 yards and an outstanding 26.2-yard average... As a senior, earned AP/UPI Honorable Mention All-Big Ten honors with 29 receptions for 437 yards (15.1 avg.) and two scores... Was second in the conference and 12th in nation with 24.8-yard KO average... Was also Honorable Mention All-Big Ten as a **junior**, ending up with career-high 31 catches for 498 yards (16.1 avg.) and three touchdowns...Ranked third in country in kickoff returns with 27.2-yard mark on 11 tries for 299 yards...Had best '85 game against Northern Illinois with eight receptions for 173 yards plus 77-yard kickoff return... Sophomore totals included six catches for 171 yards (28.5 avg.) while finishing fifth in nation with 27.3-yard KO mark on 17 returns for 464 yards...Had school record 99-yard TD return that season against Indiana...In limited freshman play, caught one pass for 53 yards and averaged 24.8 yards on kick returns...Was also member of Wildcats' track team, specializing in 300-yard dash...Holds B.S. in business/pre-law.

PERSONAL: Married to Meredith (6/11/88), couple resides in Sugar Land...Received MBA from Houston Baptist University and spent past off-season working for Price Waterhouse...Spends considerable off-season time giving anti-drug talks to school children...Also is very involved with D.A.R.E. and Fellowship of Christian Athletes...Was named as one of 1993's Five Outstanding Young Houstonians by the Houston Junior Chamber of Commerce...Hobbies include reading and jogging...Lists favorite movie as "Rocky IV," favorite TV show as "60 Minutes," and favorite book as The Bible...Attended Redford High School in Detroit, lettering in football and track...Was All-City, team captain, and MVP as a senior...Was two-time state finalist in 100 and 200-meter dashes...Full name is Curtis Everett Duncan, born January 26, 1965 in Detroit, Michigan.

NFL STATISTICS

1												
YEAF	R TEAM		G-8	N	Ю.	YD	S .	AV	G.	LG.		<u> </u>
1987	Housto	n	10-0)	13	2	37	18	3.2	48		5
1988	Housto	n	16-0)	22	3	02	13	3.7	36		1
1989	Housto	n	16-1		43	6	13	14	4.3	55		5
1990	Housto	n	16-16	5	66	7	85	1	1.9	37t		1
1991	Housto	n	16-16	5	55	5	88	10	0.7	42		4
1992	Housto	n	16-16	5	82	9:	54	1	1.6	72		1
1993	Housto	n	12-12	?	41	4	56	1	1.1	_47		3
7-YE	AR TOTALS	1	02-6	1 3	22	393	35	12	.2	72	20)
PLA	YOFFS		10-5		34	27	74	8	.1	26t	2	2
_												
_	ICKOFF F						1			RETŒ		i
YEAR	TEAM	NO.	YDS.		LG	TD	NO.	FC	YDS.	RETU AVG.	LG	TD
YEAR 1987	TEAM Houston	NO. 28	YDS. 546	19.5	62	0	NO .	FC	YDS. 23	AVG. 2.9		
YEAR 1987 1988	TEAM	NO.	YDS.					FC	YDS.	AVG.	LG	TD
YEAR 1987	TEAM Houston	NO. 28	YDS. 546	19.5	62	0	8	FC	YDS. 23	AVG. 2.9	LG	TD
YEAR 1987 1988	TEAM Houston Houston	NO. 28	YDS. 546 34	19.5 34.0	62 34	0	8	2 2	YDS. 23 47	AVG. 2.9 11.8	LG 9 26	TD 0 0
YEAR 1987 1988 1989	TEAM Houston Houston Houston	NO. 28 1 0	YDS. 546 34 0	19.5 34.0 0	62 34 0	0 0 0	8 4 0	2 2 0	YDS. 23 47 0	2.9 11.8 0	9 26 0	0 0 0 0
YEAR 1987 1988 1989 1990	Houston Houston Houston Houston	NO. 28 1 0 0	YDS. 546 34 0	19.5 34.0 0	62 34 0 0	0 0 0 0	8 4 0 0	2 2 0 1	23 47 0 0	2.9 11.8 0 0	9 26 0 0	0 0 0 0
YEAR 1987 1988 1989 1990 1991	Houston Houston Houston Houston Houston	28 1 0 0	YDS. 546 34 0 0 0	19.5 34.0 0 0	62 34 0 0	0 0 0 0	8 4 0 0	2 2 0 1 3	23 47 0 0 -1	2.9 11.8 0 0 -1.0	9 26 0 0	0 0 0 0 0
1987 1988 1989 1990 1991 1992 1993	Houston Houston Houston Houston Houston Houston	28 1 0 0 0 0	YDS. 546 34 0 0 0 0	19.5 34.0 0 0 0 0	62 34 0 0 0	0 0 0 0 0	8 4 0 0 1	2 2 0 1 3 0	23 47 0 0 -1 0	2.9 11.8 0 0 -1.0	9 26 0 0 0	0 0 0 0 0 0

ADDITIONAL STATS

Tackles: 1-0-1 in 1988, 3-0-3 in 1989, 2-0-2 in 1990, 1-0-1 in 1991, 1-0-1 in

1993 for total of 8-0-8

Rushing: 1 for 0 yds. vs. Tampa Bay 12/10/89

JOHN FLANNERY



55

Height	6-3
Weight	304
Born	1/13/69
College	Syracuse
How Acq	D2c, 1991
NFL	4th Year



1993: Spent entire season on injured reserve after suffering torn anterior cruciate ligament in left knee during training camp (7/31)...Underwent reconstructive surgery three weeks later (8/24) after being placed on injured reserve (8/23).

PRO: Is expected to challenge for starting job in '94 after rehabilitating from knee surgery...Strong, physical player who is capable of playing either guard or center... Has primarily played guard thus far in Oiler career...1992: Appeared in 15 games with two starts at left guard while also playing on special teams and serving as backup deep snapper...In 27-0 shutout of San Diego (9/27), saw action at left guard, right guard, and center...Got start at LG in place of Mike Munchak (back) as Oilers did not allow a sack in 38-24 victory at Cincinnati (10/11)...Again started at LG following week as Houston racked up 407 offensive yards in 27-21 loss at Denver (10/18)...In 24-14 loss to Browns (11/8), returned a short kickoff 12 yards but injured knee on play and missed only game of season in following week's 17-13 win at Minnesota (11/15)...In Oilers' next two games (at Miami 11/22, at Detroit 11/26), saw extensive action at LG in place of Munchak (back)...Also got plenty of playing time in regular season's final two games, subbing for Munchak (neck) at Cleveland (12/20) and at RG for Doug Dawson (knee) against Bills (12/27)...In playoff loss at Buffalo (1/3/93), played special teams, replaced Munchak (shoulder) in fourth quarter, and returned a kickoff five yards...Had arthroscope on knee this during this off-season (1/19/93)...1991: Got significant playing time as a rookie...Overall, played in all 16 regular season games and started first nine contests at right guard... Honors included First Team All-Rookie selection by Pro Football Writers of America, College and Pro Football Newsweekly, Football News, and Football Digest...Missed beginning of training camp before signing (7/21)...Was originally ticketed for center, but ended up playing primarily at guard following shift of Bruce Matthews to center... Also served as back-up deep snapper... Suffered knee/ankle sprain in 16-13 OT loss at Washington (11/3), then saw limited action in next two games...Did not start any more games following injury (replaced by Doug Dawson) but played on special teams and in reserve role...Following second quarter knee injury to Dawson in loss to Giants (12/21), played remainder of game at RG...Was special teams participant for both playoff games...Drafted by Oilers with third of three second round picks (44th overall) in 1991.

COLLEGE: Was touted as the top center eligible for 1991 draft after four-year career at Syracuse...As a **senior** co-captain, was Football News Second Team All-America and AP First Team All-East...Was a semi-finalist for Outland and Lombardi trophies...Had six "knock-

downs" as Orangemen racked up 289 yards rushing and 508 total yards in 49-14 win over Vanderbilt... Again had six "knockdowns" as Syracuse had 335 yards on the ground and 503 overall versus Rutgers...Junior honors included Football News First Team All-America and Sporting News Honorable Mention All-America... Was key member of line that allowed offense to record 575 yards in contest with Rutgers...In sophomore season, was Sporting News Honorable Mention All-America and AP All-East selection... Had been moved from guard to center prior to spring drills...Did not permit opponent to record a tackle against Ohio State... Credited with five "knockdowns" as Orangemen ran for 259 yards and totaled 541 in first SU triumph at Boston College in ten years...Was surprise starter for Syracuse in ten games at guard in freshman season... Missed Virginia Tech game due to ankle injury...Was key blocker in Orange offense that was led by former Oiler QB Don MacPherson...Helped SU gain 560 yards in 52-6 trouncing of Colgate...Was redshirted as incoming freshman...Has B.S. in political science and is currently working on a master's in elementary education.

PERSONAL: Married to Kristine (5/1/93), couple resides year-round in Sugar Land, Texas...Has donated considerable time to Multiple Sclerosis Foundation...Hobbies include playing golf, hunting, and fishing...Lists favorite movie as "The Quiet Man," favorite TV show as "NYPD Blue," favorite book as "A Time To Kill," and favorite recording artist as Bruce Springsteen...Attended Pottsville (Pa.) Area High School, lettering in football and wrestling...Was a center and defensive tackle in H.S....Was state heavyweight wrestling champion as a senior...Full name is John Joseph Flannery, born January 13, 1969 in Pottsville, Pennsylvania.

NFL STATISTICS

GAMES/STARTS: 1991: 16/9, 1992: 15/2, 1993: Injured Reserve.

3-YEAR TOTALS: 31/11 (P-3/0)

ADDITIONAL STATS

Kickoff Returns: 1 for 12 yds. in 1992 (P-1 for 5 yds in 1992)

ERNEST GIVINS Wide Receiver B Height 5-9 Weight 178 Born 9/3/64 College Louisville How Acq. D2, 1986 NFL 9th Year

1993: Continued long-standing reputation as one of AFC's most exciting and durable receivers...Considering hits taken, again showed amazing durability by starting all 16 games as slot receiver in Oilers' "Run 'N Shoot"...Also saw limited action as outside receiver to utilize speed...Has missed just two games due to injury in eight-year career...Finished season second on club in both catches (68, T-9th AFC) and yards (887, 10th AFC) to go with four TDs...Also rushed six times for 19 yards...Led team in receptions in four games and in receiving yards twice...Due to foot injury to Curtis Duncan, started at outside receiver in loss to Rams (9/26) and recorded only 100-yard effort of season with three catches for 107 yards (35.7 avg.)...In that game, had 80-yard TD snag which tied for second longest reception of career (83 yds. vs. Browns 11/22/87) and was longest by an Oiler in

three years (Haywood Jeffires 87 yds. vs. Chiefs 12/16/90)...ln 24-14 win over Seattle (11/7), had eight catches for 78 yards (14-yd. TD) to move past Ken Burrough's 6907 into second place on Oilers' all-time receiving yards list...Went over 7000 career receiving yards before leaving game in second quarter with neck strain in 38-3 romp at Cincinnati (11/14)...Had club record streak of 82 consecutive games with a catch (5th longest in NFL) snapped in 27-20 victory at Cleveland (11/21)...With a six-yard second quarter pass from QB Warren Moon, passed Drew Hill (480) to become the Oilers' all-time leading receiver in team's 23-3 besting of Pittsburgh (11/28, 5/86 yds.)...Scored game-winning TD on seven-yard catch in 10-7 Christmas Day game at San Francisco...In playoff loss to Chiefs (1/16/94), caught seven balls for 63 yards including seven-yard TD in fourth quarter.

PRO: The Oilers' all-time leading receiver (506 catches), is considered one of the NFL's best after-the-catch receivers...Ranks second on team's all-time chart for receiving yards (7414) behind Drew Hill's 7477...With 276 career points, is tied with Al Del Greco for ninth on Houston's all-time scoring list and is fifth on the touchdowns chart with 46 (Earl Campbell's 73, Charlie Hennigan's 51, Ken Burrough's 48, Hill's 47)...Entering '94 season, receptions total ranked second in AFC (behind Buffalo's Andre Reed with 586) and ninth in NFL among active receivers...Is the Oilers' all-time leader in playoff receptions (60), receiving yards (774), points (48), and TDs (8)...With Arizona's Gary Clark, is only player in NFL history to catch at least 50 passes in each of first eight seasons...Entered '94 season third among active NFL WRs in consecutive starts with 68 (2nd on Oilers behind Bruce Matthews' 101)...Has 17 career 100-yard games (plus 2 in playoffs) to rank third in club annals (Hennigan's 26, Hill's 24)...Has thus produced a 100-yard game in 15.2% of 132 regular season and playoff games...1992: Started all 16 games as slot receiver in Oilers' "Run 'N Shoot", but also saw limited action as an outside receiver to utilize speed...Earned second Pro Bowl berth by catching 67 passes (6th AFC, 3rd on team) for 787 yards (9th AFC, 3rd on team)...Also averaged 10.7 on seven reverses for 75 yards...Had career-best ten touchdown snags which was most by any receiver in AFC (3rd NFL)...Marked first time since 1988 that an Oiler had produced double-digit TD receptions (Drew Hill's 10)...Was one of four Oilers (also Haywood Jeffires, Curtis Duncan, Lorenzo White) to rank among AFC's top ten receivers...Actually was tied with Curtis Duncan in Pro Bowl voting for final AFC receiver spot but NFL decided both would go, thus giving one team three WRs for first time in Pro Bowl history...By exceeding 50 receptions, set club record for most seasons with 50+ catches (7, now has 8)...In individual games, led team in receiving yards four times...In 29-24 opening day loss to Steelers (9/6), had pair of touchdown catches to move past Bill Groman (32) into fourth place on Oilers' all-time TD reception list...Got fourth multi-TD game of regular season career (plus 3 in playoffs) with two in 38-24 win at Cincinnati (10/11)...Led team with eight catches for 79 yards and a score while going over 6000 career receiving yards in 27-21 loss at Denver (10/18)...Got first of two '92 regular season 100-yard games (8/100 yds.) and also became sixth player in Oiler history to amass 400 receptions as Houston defeated Cincinnati 26-10 (10/25)...In 24-14 loss to Browns (11/8), moved past Charlie Hennigan (410) into second place on team's all-time receptions list...In 100th career game played/started for Oilers, collected eight grabs for 91 yards and a TD in 17-13 come-from-behind win at Minnestoa (11/15)...Suffered first quarter ankle sprain and did not return in 19-16 loss at Miami (11/22)...Notched 16th regular season 100-yard game (4/100 yds.) and had season-best 41-yard catch in 24-21 Thanksgiving Day triumph at Detroit (11/26)...In next game, had career-best 44-yard rush on reverse in 24-7 Monday night win against Chicago (12/7)...With 34 seconds left in game, caught winning three-yard TD pass from QB Cody Carlson in 17-14 victory at Cleveland (12/20)...Recorded third career 100-yard playoff performance by leading team in receptions (9)

and yards (117) in Oilers' 41-38 OT loss at Buffalo (1/3/93)...1991: Started all 16 games as member of Oilers' "Fab Four" receivers...Ranked third on team in both receptions (70, T-7th AFC) and yards (996, 9th AFC), was second in receiving TDs (5), and was first in average-per-catch for fourth time in six years (14.2)...Also rushed four times for 30 yards...For fourth time in last five years, just missed out on 1000 receiving yards (933 in 1987, 976 in '88; 979 in '90)...Was thus four yards short of allowing Oilers to tie NFL record for most 1000-yard receivers in a season (3)... "Fab Four" set NFL record for receptions by four players on same team with 315, surpassing 299 by 1989 Redskins...In individual games, led team in receptions four times and in yards six times...Earned AFC Offensive Player of the Week honors with five receptions for 151 yards (long 49) in 42-14 rout of Denver (10/6)...Became fourth Oiler to amass 5000 receiving yards (Charlie Hennigan, Ken Burrough, Drew Hill) in 23-20 edging of Jets (10/13)...Returned punts for first time since rookie year of 1986 in 17-13 triumph at Miami (3/50 yds., 10/20)...In following week's 35-3 beating of Bengals (10/27), had team's season-best 29yard punt return which was longest PR by an Oiler in ten years (Carl Roaches 40 yds. vs. 49ers 12/13/81)...Suffered concussion in first half of 26-23 OT win over Dallas (11/10), but returned for second half...ln 13-6 Monday night loss to Philadelphia (12/2), suffered fractured nose on hit by Wes Hopkins and underwent surgery the following day...Forced to wear protective shield for remainder of season...Started both playoff games and led team in catches (12), yards (194), and TDs (2)...in post-season win over Jets (12/29), grabbed six passes for 83 yards while racking up third straight two TD performance in a playoff game...Had second career playoff 100-yard game with six catches for 111 yards in loss at Denver (1/4/92)...Underwent off-season surgery (3/6/92) to repair nose injury suffered during season...1990: Started all 16 games and established personal best with 72 catches (3rd on team, 4th AFC, 8th NFL) for nine TDs (2nd on team, T-6th AFC) while gaining 979 yards (3rd on team, 5th AFC)...Also rushed three times for 65 yards (21.7 avg.)...Earned first Pro Bowl trip and was also AP Second Team All-Pro and was named to CBS' All-Madden team... "Fab Four" ended up with 286 combined receptions (14 short of breaking NFL record they eventually broke in 1991) while becoming first quartet in league annals to each get 65 catches...In individual games, led team in receptions six times and in yards five times...In season-opening loss at Atlanta (9/9), caught four balls for 109 yards and two TDs, including season-best 80-yarder...Went over 4000-yard mark for career in 24-10 win over Colts (9/23)...Had second and final 100-yard game of season with six catches for 101 yards and a TD in 48-17 rout of Bengals (10/14)...In 34-14 triumph over Pittsburgh (12/30), caught 300th career pass and rushed for 44 yards on pair of reverses...In playoff loss to Bengals (1/6/91), caught six passes for 60 yards and two touchdowns...1989: Started 15 games and had 55 receptions (2nd on team) for 794 yards and three TDs...Was fourth straight season as Oiler runner-up in receptions and for third time in four years, had team's highest per-catch average (15 or more catches)...In individual games, led team in receptions six times and in yards three times...With fourth quarter catch at Minnesota in season-opener (9/10), went over 3000-yard mark...Scored most spectacular Oiler TD in recent memory with 26-yard pass play that culminated with somersault into end zone in 47-41 OT loss to Buffalo (9/24)...Had five grabs for 128 yards including season-best 48-yarder in loss at New England (10/8)...Caught 200th career pass in third quarter of 27-0 whitewash of Steelers (10/22)...Injured ankle in second quarter of 23-7 win over Raiders (11/19) and thus missed only game of season following week at K.C....In regular season finale versus Cleveland (12/23), tied season high with six catches while also recovering fumble on infamous lateral by Brown LB Clay Matthews...In one of best games of career, caught personal-best 11 balls for Oiler playoff-best 136 yards and two TDs (18, 9 yds.) in wild card loss to Pittsburgh (12/31)...1988: Started all 16 games and finished second on team (behind Drew Hill) with 60 receptions (8th in AFC) for 976

yards (5th in AFC) and five scores...Was club leader with 16.3-yard per-catch average and shared club lead with Hill for most 100-yard games with four...For the second year in a row, combined with Hill for most receiving yards (2117) of any duo in NFL...During course of season, led team in receptions in seven games and in yards seven times...Went over 2000-yard receiving mark in just 28th NFL game in opening day OT win at Indianapolis (9/4)...In 38-35 win over Raiders (9/11), had personal regular season-best nine catches for 108 yards and TD...Had key play in that game with 14-yard fourth-and-ten catch in Houston's winning drive...Was shut out against New England (9/25) first of only two times (other vs. Browns 11/21/93) in NFL career...In loss at Philadelphia (10/2), was knocked unconscious by Eagle S Andre Waters and spent night in Philly as precaution... As Oilers defeated Cardinals 38-20 (11/20), snagged five balls for 118 yards while producing first multi-TD game (2) plus season-best 46-yard catch...That contest marked only time in '88 that two Oilers had 100-yard efforts in same game (Hill)...In regular season finale at Cleveland, had six receptions for 119 yards...Started both playoff games and caught two balls for 31 yards... 1987: Started all 12 non-strike games and led Oilers in receptions with 53 (7th in AFC) while finishing second in yards with 933 (4th in AFC, trailed Drew Hill's 989)...Tied with Hill for team TD lead with six while catching at least three passes in every regular season and playoff game...Combined with Hill for 1922 receiving yards, the most of any WR teammates in NFL...In season-opening 20-16 win over Rams (9/13), caught seven balls for 117 yards including spectacular, game-winning 59-yard TD with three minutes left in game...Against Browns (11/22), had season-best 126 yards and also caught 83-yard pass that was Oilers' longest since Dan Pastorini threw to Ken Burrough for 85 yards (vs. Bears, 11/6/77)...That was also AFC's longest pass play in '87...Caught 100th NFL pass against Chargers (12/6)...Started both playoff games and led Oilers in receptions (13) while finishing second in yards (173)...1986: Had sensational rookie season, starting 15 games and catching 61 balls (2nd on team behind Drew Hill's 65) for 1062 vards (9th in AFC), three TDs, and team-leading 17.4 per-catch average...Also ran nine reverses for 148 yards and returned eight punts for 80 yards...Finished tenth in AFC in total yards from scrimmage with 1210...Averaged 16.5 yards in each of 78 times touching the ball... Became only ninth rookie receiver in NFL annals to produce 1000-yard season... Along with Hill's 1112 yards, became the 19th tandem in NFL history to each go over 1000 receiving yards in same season...That achievement had been accomplished one other time in Oiler history by Charles Hennigan (1746) and Bill Groman (1175) in 1961 (happened again in 1990 and 1991)...Was one of three players to earn unanimous NFL First Team All-Rookie honors from Pro Football Weekly while also being named to same honor by Football News...Had four 100-yard games and caught at least two balls in all 15 games played...Had first NFL TD on 35-yard catch against Steelers (9/28) and had first 100-yard game following week at Detroit with five receptions for 155 yards...Scored only rushing TD on 43-yard reverse versus Raiders (10/26) to lead all Oiler rushers...Also led team in rushing at Miami (11/2, 3/52 yds.), but was carried from field on stretcher and later hospitalized in Miami with concussion and neck sprain...Missed next game versus Bengals but returned against Steelers (11/16) to post season-highs in catches (8) and yards (156, career-best) that included 33-yard TD...Drafted by Oilers in second round (34th overall) in 1986.

COLLEGE: At various times in collegiate career, was utilized as receiver, rusher, passer, kick returner, and punt returner...Enjoyed successful two-year career at Louisville following transfer from Northeast Oklahoma Junior College...Two-year Cardinal career statistics included 67 receptions for 1266 yards (18.9 avg.) and eight touchdowns...Also rushed 20 times for 222 yards (11.1 avg.), returned 43 kickoffs for 1054 yards (24.5 avg., 2 TDs), and had 22 punt returns for 176 yards (8.0 avg.)...As a 1985 **senior** for first-year Head Coach Howard Schnellenberger, single-handedly accounted for 34% of Louisville's of-

fense with 1847 total offensive yards...Finished '85 with 34 catches for 577 yards (17.0 avg., long 49) and four TDs while excelling on the reverse with 15 rushes for 204 yards (13.6 avg., 1 TD)...Finished second in the nation in kickoff returns (behind Utah's Erroll Tucker) with 29 for 801 yards (27.6 avg., 2 TDs)...Two kickoff returns for scores came on 94-yarder versus Western Kentucky and 93-yarder against Indiana...Also returned 18 punts for 154 yards (8.6 avg., long 40) and completed four of five passes for 111 yards and two touchdowns...Earned AP Honorable Mention All-America honors and was AP First Team All-South Independent selection... Received invitations to play in Blue-Gray Game, Hula Bowl, and Senior Bowl...Won MVP honors in Senior Bowl with four catches for 115 yards and two TDs...Was selected Cardinals' MVP...In 1984 junior season, caught 33 balls for 689 yards (20.9 avg.) and four touchdowns (5 rush/18 yds.)...Returned 14 kickoffs for 253 yards, and four punts for 22 yards...Had four 100-yard games in '84...Top game of career came with 148 yards on seven receptions in game with SMU...JuCo statistics included 37 catches for 712 yards (19.2 avg.) and ten TDs...Also was member of Northeast Oklahoma's track team, earning Honorable Mention All-America honors...Was timed by pro scouts at 4.36 in 40yard dash...Holds B.S. in physical therapy.

PERSONAL: Single, lives in St. Petersburg, Florida during off-season...Spends considerable time giving anti-drug speeches to schools...Runs successful annual talent show in St. Petersburg to help "discover" local musical acts...During past three off-seasons, served as head coach of St. Petersburg Sharks semi-pro football team...In 18-team league, has led Sharks to records of 6-6, 12-0, and 8-2 plus one league title (1993)...Hobbies include swimming, dancing, singing, and playing tennis...Lists favorite movies as "Nightmare on Elm Street I-V," favorite TV shows as "Sanford and Son" and "Living Single," and favorite book as "Dancing the Dream"... Enjoys listening to Michael Jackson...Competed in "NFL's Fastest Man" race in 1987...Attended Lakewood High School in St. Petersburg, lettering in football, baseball, and track...Was school's Player of the Year as well as achieving All-America status as a senior...In high school, had two 105-yard kickoff returns called back in same game...Father played in Cleveland Indians' farm system...A good high school baseball player, decided to concentrate on football after facing Dwight Gooden in H.S. game...Full name is Ernest Pastell Givins, Jr., born September 3, 1964 in St. Petersburg, Florida.

	NFL STATISTICS											
RECEIVING										HING		_
	TEAM	G-8		YDS.						AVG.		
1986	Houston	15-15	61	1062	17.4	60	3	9	148	16.4	43t	1
1987	Houston	12-12	53	933	17.6	83t	6	1	-13	-13.0	-13	0
1988	Houston	16-16	60	976	16.3	46	5	4	26	6.5	10	0
1989	Houston	15-15	55	794	14.4	48	3	0	0	0	0	0
1990	Houston	16-16	72	979	13.6	80t	9	3	65	21.7	31	0
1991	Houston	16-16	70	996	14.2	49	5	4	30	7.5	23	0
1992	Houston	16-16	67	787	11.7	41	10	7	75	7.5	44	0
1993	Houston	16-16	68	887	13.0	80t	4	6	19	3.2	16	0
8-YR.	TOTALS	122-122	506	7414	14.7	83t	45	34	350	10.3	44	1
PLAY	DFFS	10-10	60	774	12.9	35	8	2	-2	-2.0	0	0
								,				

ADDITIONAL STATS

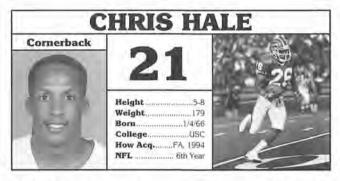
Punt Returns: 8 for 80 yds., 10.0 avg., long 17 in 1986; 11 for 107 yds., 9.7 avg., long 29 in 1991 for total of 19 for 187 yds., 9.8 avg., long 29 **Passing:** 0 for 2 in 1986

100-YARD GAMES

(17 regular season, 3 playoff)

DATE	OPPONENT	NO.	YDS.	AVG.	LONG	TD
10/5/86	at Detroit	5	155	31.0	60	0
11/16/86	at Pittsburgh	8	156	19.5	33	1
11/23/86	INDIANAPOLIS	7	102	14.6	28	0
12/14/86	MINNESOTA	6	108	18.0	48	1
9/13/87	L.A. RAMS	6	117	19.5	59	1
11/22/87	CLEVELAND	3	126	42.0	83	1
9/11/88	L.A. RAIDERS	9	108	12.0	22	1
10/16/88	at Pittsburgh	5	104	20.8	43	1
11/20/88	PHOENIX	5	118	23.6	46	2
12/18/88	at Cleveland	6	119	19.8	31	0
10/8/89	at New England	5	128	25.6	48	0
= 12/31/89	PITTSBURGH	1.1	136	12.4	30	2
9/9/90	at Atlanta	4	109	27.3	80	2
10/14/90	CINCINNATI	6	101	16.8	30	1
10/6/91	DENVER	5	151	30.2	49	0
= 1/4/92	at Denver	6	111	18.5	29	0
10/25/92	CINCINNATI	8	100	12.5	30	1
11/26/92	at Detroit	4	100	25.0	41	0
* 1/3/93	at Buffalo	9	117	13.0	27	0
9/26/93	L.A. Rams	3	107	35.7	80	1

^{*}Playoff game



1993: Re-signed by Buffalo as a restricted free agent (7/16) but was waived prior to the regular season (8/24)...Signed by Denver and placed on inactive list against the Jets (9/5)...Released by the Broncos prior to home opener versus San Diego (9/12).

PRO: Possesses tough man-to-man coverage and strong tackling ability despite small stature...Outstanding special teams player with solid punt returning skills...Spend first four seasons of career in Buffalo...Finished Bills' tenure with 38 tackles (31, 7) on defense and added 46 stops on special teams (19, 27)... 1992: Played in 14 games, primarily on special teams, and ended up tied for fourth in ST tackles with 16 (6, 10)...Became Bills' punt returner while CB Cliff Hicks was injured early in the season...Finished with 14 punt returns for 175 yards and a 12.5 average...Had season-long 27-yard return versus the Rams (9/6)...Received a game ball for 83-yard outing on seven returns versus Indianapolis (9/20)...Registered three solos on punt coverage at Raiders (10/11)...Posted first NFL points versus New England (11/1), tackling P Shawn McCarthy for a safety...Placed on injured reserve (12/19) with a sore hamstring...Reactivated from IR during post-season, seeing action in final two games...Had an assist on special teams at Miami (1/17) and recorded two solos on punt coverage versus Dallas in Super Bowl XXVII (1/31)... 1991: Spent first six weeks on the Physically Unable to Perform list, still recovering from Achilles injury... Appeared in five games, collecting 11 tackles (10, 1), four passes defensed, and an INT...Returned against the Colts (10/13). for first game action since 11/4/90...Recorded first career INT in a

Monday night contest versus Cincinnati (10/21), picking off QB Boomer Esiason in the end zone to prevent a TD...Placed on IR (11/23) with a hamstring pull... 1990: Played in first eight games of the season in the Bills' nickel/dime packages...Had year cut short after suffering a torn right Achilles tendon at Cleveland (11/4)...Despite missing half the season, finished with 16 tackles (11, 5) and one pass defensed...Added 10 stops (4, 6) on special teams and returned 10 punts for 76 yards (7.6 avg.)...Had Bills' longest return of the season at Cleveland (25 yards)...1989: Appeared in all 16 games as a rook-ie...Finished with 9 stops (8, 1) on defense, adding 20 tackles on special teams (9, 11)...Replaced injured CB Derrick Burroughs at LCB, posting seven tackles and a pass defensed in a 47-41 overtime win at Houston (9/24)...Saw action at RCB against Seattle (12/4) after Nate Odomes left with an injury...In that contest, batted away a would-be touchdown pass on first play after entering the game.

COLLEGE: Began collegiate career at Nebraska on a track scholarship...Transferred to Glendale J.C. (Cal.) before settling in at USC as a member of the football and track teams...All-Pac 10 Conference honorable mention and USC's Special Teams Player of the Year as s semior...Started entire season at DB, finishing fourth on the team in tackles with 94 (79, 15)...Led team with 4 INTs for 47 yards in returns and 30 passes defensed...Blocked a field goal and picked off a pass with 0:49 left to preserve a 24-20 win over Stanford, earning Pac-10 Conference Defensive Player of the Week honors...Closed out collegiate career with 11 tackles versus Michigan in the Rose Bowl...Moved into the Trojan starting lineup in the seventh game of junior year...Joined USC during fall drills...Had a pair of tackles versus Michigan State in the Rose Bowl... As a **sophomore**, earned All-America honorable mention and All-State first team accolades as a DB at Glendale Community College...Posted 50 tackles (40, 10) with six INTs for 198 yards in returns and a touchdown...Also blocked a field goal...Did not play in 1985...Walked onto the Nebraska freshman football team...Started at CB, leading the team with a pair of INTs in five games...Was a long jumper and sprinter in track...Majored in communications.

PERSONAL: Single, lives in Marina Del Ray, California during off-season...Hobbies include playing basketball and video games...Lists favorite movie as "One Flew Over the Cuckoo's Nest" and favorite TV show as "Seinfeld"...Enjoys reading Stephen King novels and listening to Wu Tang Clan...Attended Monrovia High School in California, lettering in football, track, and baseball...Full name is Christopher Hale, born January 4, 1966 in Los Angeles, California.

	N	FL S	TATIS	STICS				
YEAR TEAM	G-S	TACK.	ASST.	TOTAL.		FOR. FUM.	INT.	YDS.
1989 Buffalo	16-0	17	12	29	0	0	0	0
1990 Buffalo	8-0	15	11	26	1	0	0	0
1991 Buffalo	5-0	10	1	11	0	0	1	4
1992 Buffalo	14-0	8	10	18	0	0	0	0
1993 Denver	0-0	0	0	0	0	0	0	0
5-YEAR TOTAL PLAYOFFS	8 43-0 3-0	50 5	34 1	84 6	1	0	1	4 0

ADDITIONAL STATS

Passes Defensed: 4 in 1989, 1 in 1990, 4 in 1991, 0 in 1992, 0 in 1993 for total of 9 (p-total of 0)

Punt Returns: 10 ret., 4 FC, 76 yds., 7.6 avg., long 25 in 1990; 14 ret., 2 FC, 175 yds., 12.5 avg., long 27 in 1992 (p-total of 0 ret., 1 FC, 0 yds., 0.0 avg., long 0)

Safety: vs. New England 11/1/92

TRAVIS HANNAH



82

Height	5-7
Weight	
Born	
College	
How Acq	
NFL	2nd Year



1993: Rookie speedster who played on special teams with limited action at WR...Overall, appeared in 12 games with six special teams tackles (4, 2) but did not have any receptions...Was on inactive list for season's first four games, making first regular season appearance in loss at Buffalo (10/11)...In post-season loss to Kansas City (1/16/94), returned a kickoff for 11 yards and had one ST solo...Drafted by Oilers in fourth round (102nd overall) in 1993.

COLLEGE: Was receiver and return specialist during four-year career at USC...Was also key member of Trojans' track team...Career totals included 53 catches for 852 yards (16.1 avg.) and two TDs...Also returned 25 kickoffs for 484 yards (19.7 avg.)...Teammate of WR Curtis Conway who was selected in first round by Chicago in 1993...As a senior, caught 28 balls for 395 yards (14.1 avg.) but did not return kicks...Snagged three balls for 98 yards including seasonlong 52-yarder against Washington...In track, finished fourth in NCAA finals in 400 meters and was second in PAC-10 meet...Qualified for the Olympic trials...Junior totals showed nine receptions for 183 yards (20.3 avg.) plus ten KORs for 173 yards...Had 45-yard catch against Arizona State and caught three for 77 yards versus Washington...Track-wise, was PAC-10 champion in the 400-meters...Played behind current Oiler teammate Gary Wellman as a sophomore and caught 15 passes for 267 yards (17.8 avg.) for two scores...Also brought back ten kickoffs for 195 yards (19.5 avg.)...Racked up 101 total yards in game with Penn State...In 56-7 win over Oregon State, had career highs in catches (6) and yards (102) including touchdown grabs of 15 and 45 yards...In track, finished second in the PAC-10 and sixth in the NCAA in the 400-meters...In **freshman** season, caught just one ball for seven yards, carried twice for 46 yards, and returned five kickoffs for 116 yards (23.2 avg.)...For Trojan tracksters, ended up second behind Carl Lewis in the 400-meters at UCLA Invitational...In 1988, was redshirted as incoming freshman...Holds B.S. in public administration.

PERSONAL: Single, spends off-season in Inglewood, California... As college senior, was one of only two athletes on USC's committee to select a new athletic director...Has been timed as low as 4.21 in 40-yard dash and was considered one of the fastest players in college football in 1992...Worked as intern in Los Angeles Lakers' public relations department...Is cousin of Giants' WR Stephen Baker...Hobbies include going to movies...Lists favorite movie as "Menace II Society" and favorite TV show as "Martin"...Enjoys listening to Coming Atcha...Attended Hawthorne (Cal.) High School, lettering in football and track...Was 1988 California state champion in 400-meters...Full name is Travis Lamont Hannah, born January 31, 1970 in Los Angeles, California.

NFL STATISTICS												
RECEIVING KICKOFF RETURNS YEAR TEAM G-S NO. YDS. AVG. LG TD NO. YDS. AVG. LG TD												
1993	Houston	12-0	0	0	0.0	0	0	0	0	0	0	C
PLAY	OFFS	1-0	0	0	0	0	0	1	11	11.0	11	0

BRAD HOPKINS



72

Height	6-3
Weight	306
Born	9/5/70
College	lllinois
How Acq	1, 1993
NFL	2nd Year



1993: Had successful rookie season, playing in all 16 games while starting final 11 at left tackle...Honors included First Team All-Rookie from Pro Football Weekly/PFWA, Football Digest, and College and Pro Football Newsweekly...Had early-season playing time limited by contract holdout (signed 8/10)...Helped Oilers rank among NFL's top three offenses (for 4th straight season)...Also played significant role in Oilers finishing fourth in both average gain per rush (4.4) and average gain per offensive play (5.3)...First career start came in 28-14 win at New England (10/17) in place of Kevin Donnalley who moved to RT in place of David Williams...In 24-14 besting of Seattle (11/7), helped offense gain 458 total yards, most by Houston in two years...In wins at Cincinnati (11/14) and Cleveland (11/21), part of O-Line that helped Oilers register back-to-back 200-yard rushing games (240, 202) for first time in 13 years (257 vs. Packers 12/14/80, 219 vs. Vikings 12/21/80)...Started at LT in playoff loss to Chiefs (1/16/94)...Drafted by Oilers in first round (13th overall) in 1993...Oilers traded up with Philadelphia from 19th to 13th spot in first round (plus third rounder) to ensure pick.

COLLEGE: Played both tackle and guard during four-year career at Illinois...As a senior, honors included First Team All-America and First Team All-Big Ten selection... Was also chosen to play in Senior Bowl and Japan Bowl...Started every game at left tackle and graded out at 84%...Got season-high 93% grade with seven "knockdowns" as Illini rushed for 238 yards in victory over Northwestern...Got key goal line block on QB Jason Verduzco's game-winning touchdown in 13-12 triumph over Wisconsin... Was Illinois' starter at LT as a junior as team's offense averaged 397.8 yards per game...Earned All-Big Ten accolades...Paced offensive line that permitted just 14 sacks in 12 contests...Key blocker as Illini rolled up 645 yards in 51-10 win over Houston...In sophomore campaign, became a starter at LT in season's second game...Potent Illinois squad averaged 385.2 yards per game...Had key blocks on pair of TD runs as Illini racked up 496 yards in 34-0 shutout of Purdue...Had six "knockdowns" and vital block on two touchdowns as team gained 503 yards in 28-23 victory over Northwestern...Was redshirted in 1989 following freshman season...As a freshman, was a reserve offensive lineman...Was moved to that position following high school career as tight end... Holds B.S. in speech communications.

PERSONAL: Single, splits off-season between Houston and Moline, Illinois...Has donated considerable time making "stay in school" and anti-drug speeches to schools...Good speed for size, was timed at 5.0 for 40-yard dash...Lists favorite movie as "Boyz-N-The-Hood," favorite TV show as "Martin," and favorite book as "To Kill a Mockingbird"...Enjoys listening to Sade...Attended Moline (Ill.) High School, lettering in football and basketball...Honors as a tight end included All-State, All-Area, and All-Conference...On H.S. basketball squad, teamed with former lowa All-America Acie Earl to reach state playoffs...Full name is Bradley D. Hopkins, born September 5, 1970 in Columbia, South Carolina.

NFL STATISTICS

GAMES/STARTS: 1993: 16/11 (P-1/1)

ADDITIONAL STATS

Tackles: 3-0-3 in 1993

STEVE JACKSON Cornerback Leight 5-8 Weight 82 Born 48/69 College Purdee How Acq. D3a, 1991 NFL 4th Year

1993: One of Oilers' most improved players over course of '93 campaign...Played in all 16 games and started final 12 at RCB following season-ending knee injury to Darryll Lewis (vs. Rams 9/26)... Was fifth on club in tackles with career-best 55 (45, 10) and added a pair of stops on special teams...Was also third on team with personal-high five interceptions and second in passes defensed with 18...In 28-14 victory at New England (10/17), had five solos and returned a Scott Secules pass 22 yards for first career touchdown... With nine (tied career-best), shared team tackle lead with LB Al Smith in 38-3 triumph at Cincinnati (11/14)...Also went over 100 career tackles in that contest...Enjoyed perhaps best game in 33-17 win over Atlanta (12/5) with first career multi-interception game (2) plus six tackles and four passes defensed...First INT came on key play of game by wrestling ball away from Falcon WR Andre Rison in end zone... Became third straight Oiler defender to be named AFC Defensive Player of the Week for that performance versus Atlanta... Houston notched six interceptions against Falcons, most by Oilers in 16 years (6 vs. Steelers 10/9/77)...In Christmas Day 10-7 edging of San Francisco, racked up six tackles and had clutch end zone interception to prevent TD...Notched pickoff in 24-0 shutout of Jets in regular season finale (1/2/94)...Started at RCB in playoff loss to Kansas City (1/16/94) and chipped in with three tackles, a game-high seven passes defensed, and an interception that led to an Oiler FG.

PRO: Possesses good coverage ability, speed, and toughness...ls expected to compete for starting CB spot in '94...1992: In second season, got significant playing time as cornerback in nickel/dime defense and on special teams...Played in all 16 games with one start and contributed 33 tackles (22, 11) plus additional eight (5, 3) on special teams...Tied for second on team with three interceptions and also had a sack and seven passes defensed...In 27-0 win over San Diego (9/27), replaced Cris Dishman (neck) in third quarter and got first career interception off Stan Humphries pass at Oilers' two-yard line to preserve shutout...Recovered blocked punt (by Bubba McDowell) and returned it eight yards to Denver 14 to set up TD in 27-21 loss (10/18)...In 24-21 Thanksgiving Day win at Detroit (11/26), tied for team tackle lead with seven while also getting interception...Got final pickoff of season in clutch 17-14 road victory versus Browns (12/20)...Racked up career-best nine tackles (since tied), lone sack of season, two pass break-ups, and made only start of regular season when Oilers opened game in nickel formation in 27-3 besting of Bills (12/27)... Again started at nickel back and had four solos and pair of passes defensed in playoff loss at Buffalo (1/3/93)...1991: Was key contributor as rookie, appearing in 15 games with two starts at cornerback while also playing extensively on special teams...Finished with 24 total tackles (19, 5) plus seven solos and three assists on special teams (T-2nd on team)...Also had a sack, two fumble recoveries. and two passes defensed...In Oilers' 42-14 victory over Denver (10/6), had season-best six tackles but suffered mild groin injury...Got first NFL start at RCB in place of Richard Johnson (knee) and had three tackles in 17-13 edging of Dolphins (10/20)...Replaced injured Cris Dishman (ankle) at LCB in second half of 28-24 besting of Browns (11/17) and had two solos...Started in place of Dishman following week and contributed five solos and first career sack in 26-14 loss at Pittsburgh (11/24)...Suffered ankle sprain in Monday night loss to Eagles (12/2) and was sidelined for team's next game versus Steelers (12/8)...Played in both post-season contests and totaled one solo as CB, one ST solo, and a pass break-up...Drafted by Oilers with first of two third round picks (71st overall) in 1991.

COLLEGE: Was a four-year starter for Purdue at cornerback (4.38 in 40-yard dash)...Career statistics included 171 total tackles (154, 17), three interceptions, a school-record 35 passes defensed, three forced fumbles, and three blocked kicks...In senior season, was named AP Honorable Mention All-America and Gannett First Team All-America plus All-Big Ten... Was semi-finalist for Jim Thorpe Award, team's MVP, and co-captain...Playing LCB, contributed career-best 82 tackles (65, 17), two forced fumbles, and pair of pick-offs...Played last eight games of campaign with broken hand...Had 12 tackles against Notre Dame, 11 stops versus Michigan, and season-best 16 in game with lowa...Interceptions came against Ohio State and Northwestern...Was AP Honorable Mention All-Big Ten as a **junior** with 65 tackles (61, 4) plus personal high 15 pass break-ups (led Big-Ten) and three kick blocks...Notched season-high 11 hits and an interception versus Michigan State...Punt blocks came in games with Illinois, Michigan, and Iowa...Sophomore honors included UPI Honorable Mention All-Big Ten after starting ten games at LCB and finishing with 45 tackles (40, 5) and two interceptions... Had five tackles, a fumble recovery, and first career pick-off against Ohio State... Had seasonbest eight tackles against Minnesota with other pass theft coming versus Michigan State...As true freshman, started seven games at RCB and notched 61 tackles (53, 8) and ten passes defensed...Had nine stops versus Notre Dame and season-high 11 against Michigan State...Majored in advertising.

PERSONAL: Single, lives in Houston year-round...Has donated considerable time to Houston chapter of "Just Say No to Drugs"...Hobbies include playing chess and reading...List favorite movie as "The Five Heartbeats," favorite TV show as "A Different World," and favorite book as the biography of Malcolm X...Enjoys listening to Alex Bugnon...Has brother John who was a DB/RB at Purdue...Attended Klein Forest High School in Houston, lettering in football and track...Was a wide receiver and cornerback in H.S....Full name is Steven Wayne Jackson, born April 8, 1969 in Houston.

	NFL STATISTICS													
YEAR	TEAM	G-S	TACK.	ASST.	TOTAL		FOM.		INT.	YDS.				
1991	Houston	15-2	26	В	34	2	0	1	0	0				
1992	Houston	16-1	27	14	41	0	0	1	3	18				
1993	Houston	16-12	47	10	57	0	_ 1	0	5	54				
3-YEA	R TOTALS	47-15	100	32	132	2	1	2	8	72				
PLAYO)FFS	4-2	9	0	9	0	0	0	1	14				

ADDITIONAL STATS

Passes Defensed: 2 in 1991, 7 in 1992, 18 in 1993 for total of 27 (p-total of 10)

HAYWOOD JEFFIRES



84



1993: After being courted by several other teams, re-signed with Oilers this past May 13... Continues to be one of the most productive receivers in the NFL...Earned third consecutive Pro Bowl appearance...For fourth straight season, started all 16 games at outside receiver spot in Oilers' "Run 'N Shoot"...Had streak of three consecutive years as AFC pass-catching champ snapped...Finished third on club in both receptions (66) and yards (753), but led all receivers with six TDs...Led team in receptions and receiving yards in three games...Had streak of 53 straight games with a catch broken in 28-14 win at New England (10/17)...Then caught seven balls in each of succeeding three games (wins vs. Bengals 10/24, Seahawks 11/7, and Bengals 11/4)...In 38-3 romp over Cincinnati (11/4), those seven catches (81 yds.) included career-best three touchdowns (2nd career multi-TD game) which tied a team record (done 13 times, last by Jeffires 10/11/92 vs. Bengals)...Produced top yardage game of season with 139 (3rd highest of career) on seven receptions including 66-yard TD (2nd longest of career) in 23-3 besting of Pittsburgh (11/28)...That sum of 139 receiving yards marked fifth career 100-yard game (3rd vs. Steelers) and was highest total by an Oiler in two years (Drew Hill's 144 vs. Browns 11/17/91)...Started post-season loss versus Chiefs (1/16/94) and led team with personal playoff-best nine receptions for 88 yards.

PRO: Possesses tremendous talent with combination of size, speed, and ability to run away from defenders after the catch... Has been to last three Pro Bowls, led AFC in receptions in 1990, 1991, and 1992, and paced conference in receiving yards in 1990 and 1991...Owns two of three most prolific receiving seasons in Oiler history... Has 256 catches over last five seasons which is fifth in NFL behind Sterling Sharpe's 289, Jerry Rice's 262, Andre Rison's 260, and Michael Irvin's 259...Is fifth on Oilers' all-time list for receptions (386), receiving yards (4652), and receiving TDs (33)...On Oilers' all-time playoff charts, is second in catches (41) and is tied with Drew Hill for second in receiving yards (513)...Entering '94 season, ranks fourth among NFL WRs in consecutive starts with 64 (3rd on Oilers behind Bruce Matthews' 101, Ernest Givins' 68)... 1992: Enjoyed another outstanding statistical season for Oilers in earning second straight Pro Bowl berth as starter plus First Team All-AFC recognition from UPI and Pro Football Weekly...Signaled first time in Pro Bowl history that one team provided three receivers (also Curtis Duncan, Ernest Givins)...Started all 16 games at WR and collected an AFC-leading 90 catches (3rd NFL) for 913 yards (4th AFC, 10th NFL) and personal-best nine touchdowns (T-4th AFC)...That marked third straight season to lead AFC in receptions (74 in 1990, 100 in '91), thus becoming only second player since 1970 merger to achieve that feat (in either AFC or NFC)...Only other was San Diego's Kellen Winslow from 1980-82 with totals of 89, 88, and 54 (in '82 strike season)... Prior to merger, three players from NFL and one from AFL led their respective leagues in catches for three or more seasons in a row including the Packers' Don Hutson from 1941-45 (58, 74, 47, 58, 47), the Rams' Tom Fears from 1948-50 (51, 77, 84), the Eagles' Pete Pihos from 1953-55 (63, 60, 62), and the Broncos' Lionel Taylor from 1960-63 (92, 100, 77,

78)...190 receptions in '91 and '92 is fourth highest two-year total in NFL history behind Sterling Sharpe's 220 (108 in 1992, 112 in 1993), Art Monk's 197 (106 in 1984, 91 in 1985), and Taylor's 192 (92 in 1960, 100 in 1961)... Was one of four Oilers (also Duncan, Givins, Lorenzo White) to rank among AFC's top ten receivers...In individual games, led team in receptions six times and in receiving yards teambest five times...Had only 100-yard game of season (4th career) with seven snags for NFL week one best 117 yards in 29-24 loss to Steelers (9/6)...Went over 3000 career yards in that Pittsburgh contest...In 27-0 whitewash of Chargers (9/27), collected ten catches (2nd most of career) for 77 yards and a score...Tied Oilers' single-game record (set 11 times) and notched first career multi-TD game with three touchdown catches (9/82 yds.) in 38-24 road win over Cincinnati (10/11)...Grabbed nine balls for 68 yards in 21-20 loss at Pittsburgh (11/1)...Had 24-game streak with at least four catches snapped with just one in 24-14 loss to Cleveland (11/8)...Registered 300th career catch in 19-16 loss at Miami (11/22)...in 24-21 Thanksgiving Day win at Detroit (11/26), had fourth quarter scoring catch, then snagged clutch 37-yarder with 1:33 left to set up game-winning TD...In 41-38 OT playoff loss at Buffalo (1/3/93), caught eight balls for 98 yards and two touchdowns (3, 27 yds.), thus becoming only third Oiler ever to have pair of TD catches in a post-season game (also Givins, Mike Barber)...1991: Had best season of career and one of best statistical seasons of any receiver in league history...Earned first Pro Bowl berth (was starter)...Other honors included First Team All-Pro selection from AP, PFWA, NEA, Football Digest, and College and Pro Football Newsweekly, and First Team All-AFC accolades from UPI, Pro Football Weekly, and Football News...Led NFL with 100 catches for 1181 yards (1st AFC, 3rd NFL) and seven touchdowns (1st among Oiler WRs, 2nd on team)... Yards also rated fourth in AFC in total vards from scrimmage...Became just fifth player (now six) in league history to amass 100 receptions in a single season joining Washington's Art Monk (106 in 1984), Houston's Charlie Hennigan (101 in 1964), Denver's Lionel Taylor (100 in 1961), and San Francisco's Jerry Rice (100 in 1990)...Along with Drew Hill, was fourth time in Oiler history that team had pair of 1000-yard receivers in same season (Charlie Hennigan and Bill Groman in 1961, Hill and Ernest Givins in 1986, Hill and Jeffires in 1990)...Became first player since Baltimore's Raymond Berry (1959-60) to lead a conference (or a league before AFL-NFL merger) in receptions and receiving yards in consecutive seasons...Also is first player since San Diego's Lance Alworth (1965-66) to lead AFC (or AFL before merger) in reception yards in back-to-back seasons...Combined with Hill for 190 catches which was more than any other duo in NFL annals (surpassed 171 by San Diego's Kellen Winslow and John Jefferson in 1980)...Thus was member of first same-team twosome to rank 1-2 in AFC receptions since aforementioned Chargers...In individual games, led team in receptions eight times and in receiving yards six times...Member of "Fab Four" that set NFL record for receptions by four players on same team with 315, surpassing 299 by 1989 Redskins...In 23-20 edging of Jets (10/13), was named AFC Offensive Player of the Week after tying 30-year-old club record with 13 catches (Hennigan vs. Patriots 10/13/61) for 186 yards (2nd best of career, 9th best in team history)...Led team with eight receptions for 122 yards (3rd career 100-yard game) and a score despite 26-14 loss at Pittsburgh (11/24)...In 13-6 loss to Philly (12/2), snagged eight balls for 82 yards to move past Tim Smith into fifth place on Oilers' all-time receptions list...Had season-best 44-yard grab among 91 receiving yards and game-winning TD in 17-14 besting of Browns (12/15)...100th catch of season came on fourth quarter six-yarder in regular season-ending loss to Giants (12/21)...Started both playoff games and contributed 11 catches for 148 yards and a TD...ln post-season loss at Denver (1/4/92), led team with seven receptions for 99 yards and first playoff TD... 1990: Started all 16 games finishing with 74 catches (T-1st AFC, T-5th NFL, T-1st on team) for 1048 yards (1st AFC, 6th NFL), a team-best 14.2 per-catch average, and eight TDs (T-10th AFC)...In leading AFC in both yards

and receptions, recorded first 1000-vard season and earned Second Team All-NFL honors from College and Pro Football Newsweekly and The National...Along with Drew Hill, was third time in Oiler history that team has had pair of 1000-yard receivers in same season (accomplished 4th time in '91)...In individual games, led team in receptions club-best seven times and in receiving yards three times...Member of "Fab Four" that ended up with 286 catches, 14 shy of eclipsing NFL record for four players on same team (broken in '91), and also was first quartet in league history to each get 65 or more receptions...Caught third TD pass in four games while snagging eight balls for 89 yards in 17-12 loss to Jets (10/28)...100th career reception went for 37-yard TD in 27-24 Monday night victory over Buffalo (11/26)...ln 27-10 win at K.C. (12/16), had sensational game with nine catches for 245 yards (NFL's best in 1990) including 87-yard TD (longest by an Oiler since 12/13/70)...That marked second best receiving performance in team history behind Hennigan's 272 yards versus Boston (10/13/61)...Had two grabs for 33 yards in playoff loss at Cincinnati (1/6/91)... 1989: Played in all 16 games with four starts while finishing third on club with 47 catches for 619 yards and pair of scores...Started regular season opener at Minnesota (9/10) in place of Drew Hill...To take advantage of height and leaping ability, actually played defensive back at end of first half in 39-7 win over Miami . (10/1)...Finished with 72 receiving yards including spectacular 45-yard diving TD grab in 33-28 victory at Chicago (10/15)...Started three consecutive games versus Raiders, Chiefs, and Steelers (weeks #11-13) in place of injured Hill (back)...Had play of game with leaping 37-yard reception in snowstorm that led to Lorenzo White's winning TD in 23-16 triumph at Pittsburgh (12/3)...Had three catches for 16 yards in post-season loss to Steelers (12/31)...1988: Spent most of season on injured reserve (on 8/29) due to ankle injury...Activated prior to 14th game (12/2), had acrobatic 42-yard snag in 41-6 win over Bengals (12/11)...Caught first NFL touchdown pass (7 yds. from Warren Moon) in loss to Browns (12/18)...Really began to emerge in playoffs, finishing second on team in both receptions (8) and yards (130)...Had five catches for 78 yards in divisional playoff at Buffalo (1/1/89)...1987: As a rookie, appeared in nine games with one start, catching seven balls for 89 yards...Recorded first NFL reception on 22-yard pass from Warren Moon in 20-16 win over Rams (9/13)...Got first NFL start in 21-7 replacement team loss to New England (10/18)...Longest reception of season came on 23-yarder versus Colts (11/29)...Drafted by Oilers with their second of two first round picks (20th overall) in 1987...That pick had been acquired from Rams in Jim Everett trade...Had been ranked by most scouting services as top receiver in that draft.

COLLEGE: Finished four-year career for Wolfpack with 111 receptions (second in school history) for 1733 yards (third) and 14 touchdowns (first)...As a senior, racked up 40 catches for 591 yards (14.8 avg.) and four TDs to earn Second Team All-Atlantic Coast Conference honors...Added 67 yards on three rushing attempts including 62-yard TD reverse against Clemson...Top '86 game included seven snags for 164 yards and a touchdown in game with Western Carolina...Also caught pair of passes in East-West Shrine Game...Led Wolfpack as a junior with 36 catches for 542 yards (15.1 avg.) and school-best six touchdowns...Earned ACC Player of the Week honors against South Carolina with five receptions for 114 yards and two scores...In that game with Gamecocks, seven and 75-yard TDs came in contest's final 4:10 and rallied N.C. State to 21-17 win...Caught 22 balls for 405 yards (18.4 avg.) and four touchdowns as a sophomore...Credited with 53-yard TD against Wake Forest and 32-yard score versus Clemson...Played in seven games with two starts as a freshman, contributing 13 receptions for 195 yards (15.0 avg.)...Timed at 4.47 in 40-yard dash, was fastest member of North Carolina State team...Holds B.A. in recreation administration.

PERSONAL: Married to Robin (6/13/92), couple splits off-season between Houston and Greensboro, North Carolina...Participated in

1993 "Superstars" competition in Cancun...In May of 1988, was one of eight league players who competed in the "NFL's Fastest Man" event in California...While a student in Raleigh, spent considerable time working with handicapped children...Hobbies include fishing, jogging, and playing basketball...Lists favorite movie as "The Exorcist" and favorite TV show as "The Cosby Show"...Enjoys listening to Stevie Wonder...Attended Page High School in Greensboro, lettering in football, basketball, and track...As a senior, had 27 receptions for 500 yards and five TDs to help lead team to Class 4-A state championship...Also averaged 14 points and seven rebounds for 4-A state basketball champs...Had several basketball scholarship offers...Nominated Page's Stephanie Henderson for NFL Teacher of the Month which she won in November, 1992...Full name is Haywood Franklin Jeffires, born December 12, 1964 in Greensboro, North Carolina.

NFL STATISTICS										
YEAR	TEAM	G-S	NO.	YDS.	AVG.	LONG	TD			
1987	Houston	9-1	7	89	12.7	23	0			
1988	Houston	2-0	2	49	24.5	42	1			
1989	Houston	16-4	47	619	13.2	45	2			
1990	Houston	16-16	74	1048	14.2	871	8			
1991	Houston	16-16	100	1181	11.8	44	7			
1992	Houston	16-16	90	913	10.1	47	9			
1993	Houston	16-16	66	753	11.4	66t	6			
7-YEAR	RTOTALS	91-69	386	4652	12.1	87t	33			
PLAY	OFFS	9-5	41	513	12.5	49	3			

S	COTT KO	ZAK
Linebacker	=0	110
0	56	Con .
19,5	Height6-3	AU.
566	Weight	
1 = 4	CollegeD2, 1989 NFL	

1993: For fifth consecutive season in five-year career, appeared in all 16 games...One of Oilers' better special teams players, was third on team with 11 ST tackles (9, 2)...Recovered onsides kick in fourth quarter of 27-20 win at Cleveland (11/21)...Notched pair of solos on special teams in victories over Falcons (12/5) and Jets (1/2/94)...Led special teams in tackles with two in playoff loss to Kansas City (1/16/94).

PRO: Intelligent player with good speed and agility...Has not missed a game in five-year career... 1992: Appeared in all 16 games and led Oilers in special teams tackles with 15 (9, 6), thus snapping Eugene Seale's streak of being club leader in that category for four straight seasons...Had pair of special teams tackles in four games...Saw only action of season at linebacker in 17-14 win at Cleveland (12/20)...Appeared in playoff loss at Buffalo (1/3/93) and had one special teams solo...1991: Played in all 16 games for Oilers...Most action came on special teams with very limited duty at linebacker...Finished with one solo and one assist as LB plus a half sack and a forced fumble...Tied for second on club (behind Eugene Seale) in special teams tackles with ten (9, 1)...In 17-7 Monday night win over Chiefs (9/16), had two solos and forced a Fred Jones fumble on a punt return (recovered by Mike Dumas) that led to a Houston TD...Also had pair of ST tackles in wins over Denver (10/6) and Cleveland (12/15)...In 31-6 win over

Steelers (12/8), replaced Johnny Meads at LB in final quarter and recorded three tackles and a half-sack...Had a special teams solo in each of team's two playoff games...1990: Appeared in all 16 contests, primarily on special teams, and ended up fifth on team with 11 ST tackles plus a forced fumble and a fumble recovery...Had pair of special teams tackles in loss to 49ers (10/7) while also forcing a John Taylor fumbled punt...Also had two ST tackles in games against Cleveland (11/18) and Cincinnati (12/23)...Played on special teams and at LB in post-season loss at Cincinnati (1/6/91)...1989: As a rookie, appeared in all 16 games and ended up with ten tackles (9, 1) at LB plus six on special teams...Got considerable playing time at linebacker in 38-7 loss at Minnesota in season-opener (9/10) and had three solos...In 26-24 Monday night win over Bengals (11/13), recovered Kendal Smith's fumbled kickoff (forced by Bubba McDowell)...Suffered concussion in 23-7 win against Raiders (11/19) and did not return to game...Credited with career-best four solos in loss at Cincinnati (12/17)...Had one ST hit in post-season loss to Steelers (12/31)...Underwent arthroscope on knee in June...Drafted by Oilers in second round (50th overall) in 1989.

COLLEGE: Four-year Oregon totals included 206 total tackles (156, 50), plus two interceptions, ten QB sacks, nine fumble recoveries, and four forced fumbles...As a senior, was named Second Team All-PAC 10, was Oregon's Player of the Year, and was a finalist for the Butkus Award (given annually to the nation's top linebacker)...Also earned GTE Academic All-America honors and was selected to play in the Senior Bowl and the Japan Bowl...Started at left outside linebacker, finishing second on the team in total tackles with 92, and leading the Duck defense in solos (67), QB sacks (6), fumble recoveries (4), and tackles for losses (11)...Also had pair of interceptions...Had seasonhigh 11 tackles against Arizona, UCLA, and Hawaii...Junior totals included 51 total tackles (34, 17), a team-high nine tackles for losses, and three sacks in ten games...Had two of those sacks against Colorado and had season-best ten tackles against San Diego State...In sophomore season, finished with 32 tackles (29, 3) with four for losses in nine contests (2 starts)...In freshman year, missed four games due to back injury...Was key reserve LB, ending up with 31 tackles (26, 5) plus a sack in seven games...Recovered two fumbles versus Stanford, picking one out of the air and returning it 28 yards for a touchdown...Was redshirted in 1984...Holds B.S. in physical education.

PERSONAL: Married to Kim (3/18/89), couple spends off-season in Clackamas, Oregon with son Kody (12/16/92)...During off-season, works for own Portland-based contracting company called Kozak Enterprises...Has given time to Houston's Ronald McDonald House and also worked as a weightlifting instructor for Special Olympics...Hobbies include hiking, snow skiing, and playing golf...Lists favorite movie as "Somewhere in Time," favorite TV show as "Home Improvement," and favorite book as "The Hunt for Red October"...Enjoys listening to Phil Collins and Clint Black...Played on same Oregon team as brother Kyle...Father was minor league baseball pitcher...Attended Colton (Ore.) High School, lettering in football, basketball, and track...Played linebacker, tailback, safety, and punter...Was three-time Oregon Class A champion in long jump, 200- and 400-meter dashes...Also was member of National Honor Society...Full name is Scott Allen Kozak, born November 28, 1965 in Hillsboro, Oregon.

NFL STATISTICS										
YEAR	TEAM	G-S	TACK.	ASST.	TOTAL	FUM. REC.	FUM.	SACK		
1989	Houston	16-0	14	2	16	1	0	0		
1990	Houston	16-0	11	0	11	1	1	0		
1991	Houston	16-0	10	2	12	D	1	0.5		
1992	Houston	16-0	9	6	15	0	0	0		
1993	Houston	16-0	9	2	11	0	0	0		
-	AR TOTALS	80-0 6-0	53 6	12	65 6	2	0	0.5		

1993: Hard-hitting linebacker with great speed, appeared in 13 games with one start... Missed season's first three games after undergoing pre-season surgery (7/30) for fractured forearm (suffered 7/27)...Statistically, was tenth on team with 39 tackles (29, 10), tied for fourth (1st among LBs) in passes defensed with eight, and also had two sacks...As Oilers defeated Bengals 28-12 (10/24), contributed pair of solos, a sack, a forced fumble (recovered by DE Sean Jones), and two passes defensed...In following game's 24-14 victory over Seattle (11/7), led team in tackles with six and also pressured QB Rick Mirer into intentionally grounding pass in end zone which was credited as a safety...Due to Pittsburgh's three-WR alignment, got only start of season in 23-3 Houston win (11/28) and helped limit TE Eric Green to 15 receiving yards...Chipped in with six tackles in victories over the Falcons (12/5) and Steelers (12/19)...Got first post-season sack in playoff loss to Chiefs (1/16/94)... Underwent arthroscope to repair lateral meniscus tear in left knee during this past off-season (5/12/94).

PRO: Combines size, strength, speed (timed as fast as 4.5 in 40-yard dash), and quickness...1992: Started season's first 11 games at left linebacker before suffering regular season-ending injury...Despite missing five games, still ranked sixth on team in tackles with 54 (40. 14) while also chipping in with 1.5 sacks, two forced fumbles, and a pass defensed...Had best game of season in opening 29-24 loss to Pittsburgh (9/6) with team-best seven solos, two forced fumbles, and a sack...That sack of Steeler QB Neil O'Donnell forced a fumble that was returned 15 yards for a TD by LB Johnny Meads...In 23-20 OT win over Kansas City (9/20), had seven tackles but suffered ankle/foot injury and was eventually replaced by Rick Graf... Tied for team tackle lead (with Al Smith) with six at Minnesota in 17-13 victory (11/15)...Suffered leg injury in third quarter during 19-16 loss at Miami (11/22)...MRI results later showed fracture just below knee and was placed on injured reserve (11/24)...Activated from IR (1/2/93) on day before team's playoff loss at Buffalo...Did not start in that game but had two assists... Had off-season surgery to repair wrist (1/25/93)...1991: Completed one of most remarkable on-field turnarounds in recent memory...Won left linebacker job and started all 16 games after rebounding from January (1991) shoulder surgery...Ranked second on team in total tackles with 115 (behind Al Smith's 143) on 85 solos and 30 assists (plus 1 ST solo), was first in

forced fumbles with six, was third in interceptions with three, and was third in passes defensed with ten... Had streak of four straight games with at least one turnover (5 forced fumbles, 2 interceptions during streak)...In individual games, led team in solos seven times and in total tackles five times...Got first NFL sack (on Vince Evans) in 47-17 opening-day win over Raiders (9/1)...ln 30-7 victory at Cincinnati (9/8), intercepted Boomer Esiason pass and returned it 52 yards (longest by Oiler since Eugene Seale's 73-yarder vs. Broncos 10/4/87) for a TD to earn AFC Defensive Player of the Week honors...Had ten tackles in 42-14 beating of Broncos (10/6)...In 17-13 win at Miami (10/20), started turnover streak with pair of forced fumbles including one by Sammie Smith at Oiler one-yard line with three minutes remaining in game (recovered in end zone by Cris Dishman)...In following week's 35-3 romp over Cincinnati (10/27), chipped in with nine tackles, an interception (that led to TD on next play), and a forced fumble...Contributed seven tackles, an interception, and a forced fumble in 16-13 OT loss at Washington (11/3)...As Houston beat Dallas 26-23 in OT (11/10), had seven hits, three pass break-ups, and key forced fumble (in OT on Emmitt Smith at Oiler 15-yard line)...Had ten tackles in 28-24 clipping of Cleveland (11/17), then had career-high 13 stops in Monday night 13-6 loss to Philadelphia (12/2)...In 31-6 rout of Pittsburgh (12/8), had seven tackles, a sack, and forced a Neil O'Donnell fumble that was returned 70 yards for a TD by Al Smith...Notched ten solos in 17-14 win at Cleveland (12/15), then in next game, suffered rib/back injury on opening series as Oilers lost to Giants (12/21)...Started both playoff games and led team in total tackles with 18...Had 11 tackles in win over Jets (12/29) and seven in loss at Denver (1/4/92)...Had arthroscope during off-season (2/12/92) to repair lateral meniscus tear in left knee... 1990: As a rookie, played in 11 games with one start as special teamer and reserve linebacker...Had ten tackles (8, 2) at LB and added three solos on special teams to go with a forced fumble and a fumble recovery...Was on two-man inactive list for season-opener, played in week #2, then went on injured reserve (9/19) due to shoulder injury...Had arthroscopic surgery on shoulder (9/25, had tear in lining around shoulder joint) but was later activated from IR (10/19)...Got first tackle of career on Eric Metcalf in 35-23 win at Cleveland (11/18)...Got first playing time at LB in place of Al Smith (shoulder) in loss at Seattle (12/2)...Had first career start (at LLB) in regular season finale versus Pittsburgh (12/30) and had seven tackles while forcing a Tim Worley fumble on Steelers' first play that led to Oilers' initial points...Also started playoff loss at Cincinnati (1/6/91) and had six solos, an ST hit, and a pass break-up...Drafted by Oilers in first round (15th overall) in 1990.

COLLEGE: Made decision to apply for NFL draft despite having one season of eligibility at Houston remaining...Two-year (plus one game) totals included 188 total tackles (111, 77)...Played just one game as a senior due to injuries that required surgery...Suffered fractured and displaced sternum in auto accident that required surgery in late July...Returned to action in season's second game versus Arizona State and had three tackles before incurring torn anterior cruciate knee ligaments in practice the next week... Underwent surgery and was sidelined for remainder of season...Had been pre-season First Team All-Southwest Conference selection after being moved to inside linebacker during spring drills...In **junior** campaign, racked up 103 total tackles (60, 43) to go along with two interceptions, two forced fumbles, two fumble recoveries, three passes defensed, and a QB sack...Was Cougars' starter at left outside linebacker...Earned Second Team All-SWC and Associated Press Honorable Mention All- America honors...Top tackle game of season included 15 versus Arkansas and 12 in game with Texas A&M...Had 11 tackles against both Missouri, Baylor (plus interception), and Texas Christian (sack, forced fumble)...Played left outside linebacker as a sophomore and finished with 82 total tackles (48, 34) to go with one pass defensed...Had five hits against Oklahoma State in first college game...Notched 12 tackles in contest with Baylor and recorded season-high 15 stops in loss to Texas A&M...Due to NCAA's Proposition 48, did not play for UH as a **freshman**...Majored in education.

PERSONAL: Has daughter Octavia and resides year-round in Houston...Is represented by former Oiler Assistant General Manager Tom Williams...Hobbies include hunting and motorcycle riding...Lists favorite movie as "RoboCop" and favorite TV show as "The Cosby Show"...Enjoys listening to Angela Winbush...Attended Wharton (Tex.) High School, lettering in football, basketball, and track...Named First Team All-District as linebacker...Was basketball team captain and also finished second in 110 hurdles in state championship...Full name is Lamar Lavantha Lathon, born December 23, 1967 in Wharton, Texas.

NFL STATISTICS											
YEAR	TEAM	G-S	TACK.	ASST.	TOTAL		FOM.		YDS	QB SACE	
1990	Houston	11-1	11	2	13	1	1	0	0	0	
1991	Houston	16-16	86	30	116	0	6	3	77	2	
1992	Houston	11-11	40	14	54	0	2	0	0	1.5	
1993	Houston	13-1	29	10	39)	1	0	0	2	
	TOTALS OFFS	51-29 5-3	166 18	56 10	222	2	10	3	77	5.5	

ADDITIONAL STATS

Passes Defensed: 10 in 1991, 1 in 1992, 8 in 1993 for total of 19 (p-total of 1)

Touchdown: 52-yd. interception ret. vs. Cincinnati 9/8/91

1993: Had promising season come to an early end due to injury...Won RCB job in training camp and started first four games before suffering knee injury in loss to Rams (9/26)...Eventually underwent reconstructive surgery (10/22) and was placed on injured reserve (10/25) for remainder of season...Was replaced in starting lineup by Steve Jackson...Finished with 14 tackles (13, 1), an interception, and three passes defensed...Scored second career touchdown on 47-yard interception return and had six tackles in loss at San Diego (9/19)...Tore anterior cruciate ligament in left knee while trying to defend Jim Everett's TD pass to WR Flipper Anderson in first quarter of Rams' game...Was expected to recover in time for '94 training camp.

PRO: Effective coverage man with good speed...**1992:** In second season, appeared in 13 games as nickel/dime back and on special teams while also serving as part-time kick returner...As a DB, contributed 27 tackles (21, 6) and ranked fourth on club in special teams stops with 11 (9, 2)...Additionally, had a sack, three passes defensed, and eight KORs for 171 yards (team-best 21.4 avg.)...Got three tackles and a sack in 20-10 road win at Indianapolis (9/13)...Had top tackle effort of season with six plus two hits on special teams in 23-20 OT clipping of Chiefs (9/20)...In following Sunday's 27-0 shutout of

Chargers (9/27), notched five tackles as DB and pair of ST solos...Had season-best 26-yard kickoff return in 27-21 loss at Denver (10/18)...Was scheduled to make rare start in 17-13 triumph at Minnesota (11/15) but suffered knee sprain on opening kickoff and was replaced by Tony Brown...MRI results next day on knee were negative, but sprain caused placement on two-man inactive list for next three games (vs. Dolphins, Lions, Bears)...Participated in regular season's final three games but did not register any tackles...Saw action in playoff loss at Buffalo (1/3/93) and had one kickoff return for seven yards after replacing Spencer Tillman (stomach contusion)...1991: As a rookie, appeared in all 16 games with one start as special teamer and cornerback in nickel/dime packages...Statistics included 26 tackles as DB (17, 9) plus six total hits (5, 1) on special teams...Also added an interception, a sack, a fumble recovery, and tied for fifth on club with seven passes defensed...In 23-20 victory over Jets (10/13), registered four tackles and a fumble recovery...Scored Oilers' first touchdown on 33-yard interception return of Dan Marino pass in 17-13 triumph at Miami (10/20)...In following week's 35-3 rout of Cincinnati (10/27), got first start of career (at RCB) in place of Richard Johnson (knee) and notched three tackles and a pass break-up...Had top tackle effort of season with seven (5, 2) plus a pass defensed in 17-14 victory over Browns (12/15), then got first NFL sack (Phil Simms) in following week's 24-20 loss to Giants (12/21)...Played in both playoff games and ranked seventh in tackles with seven (4 vs. Jets 12/29, 3 vs. Broncos 1/4/92)...Drafted by Oilers with second of three second round picks (38th overall) in 1991.

COLLEGE: Actually played running back for redshirt and freshman seasons at Arizona before conversion to cornerback...Three-year Wildcat CB totals included 146 total tackles (105, 41), 14 interceptions, 18 passes defensed, five fumble recoveries, and five forced fumbles...Also had 53 punt returns for 463 yards for an 8.7 average...As a senior, was consensus First Team All-PAC 10 choice and was also All-America at LCB...Named by Sporting News as hardest hitting DB in PAC-10 (5th in nation)...Won Jim Thorpe Trophy (nation's outstanding DB) and was also conference's Co-Defensive Player of the Year, racking up 48 tackles (32, 16) to go with seven pick-offs (192 return yds. was a U of A record), 11 pass break-ups, and a pair of TDs...Had 22 punt returns for 220 yards (10.0 avg.)...Was PAC-10 Defensive Player of the Week against Oregon, USC, and UCLA...Versus Ducks, intercepted pair of passes (1 ret. 52 yds. for TD) and tackled QB on fourth down play at one-yard line with nine seconds left to preserve 22-17 win...Against Bruins, picked off pass and raced 70 yards for TD with 50 seconds remaining to give Arizona 28-21 win...Nabbed two interceptions in 35-26 besting of USC...Earned Second Team All-PAC 10 accolades as a junior...Started every game and notched 54 tackles (39, 15), five interceptions, plus career-best three fumble recoveries and three forced fumbles...Returned 22 PRs for 152 yards (6.9 avg.)...Had season-best 11 tackles against Oregon and picked off pair of passes in 23-21 edging of Washington State...During spring practice prior to sophomore season, shifted from RB to CB...Started every game of campaign, finishing with 44 stops (34, 10), to go with pair of pick-offs and nine PRs for 91 yards...Had blocked punt and interception of Troy Aikman pass versus UCLA...Had ten starts at running back as a freshman, gaining 197 yards on 46 carries (4.3 avg.) for three TDs while also catching 16 passes (2nd on team) for 272 yards (17.0 avg.) and one score...Ran for 59 yards (7 att., 1 TD) and caught three passes for 54 more in win over Oregon State... Was redshirted as incoming freshman in 1986...Holds B.A. in sociology.

PERSONAL: Married to Stacey (6/13/92), couple now lives year-round in Missouri City...Has donated considerable time to Big Brothers/Big Sisters of America...Has twin brother who played college base-ball...Very quiet, did not tell Arizona sports information department that they were misspelling his first name until senior season...Hobbies

include going to movies...Lists favorite movie as "Boomerang," favorite TV show as "Martin," and favorite book as The Bible...Enjoys listening to Luther Vandross and Ice Cube...Attended Nogales High School in West Covina, California, lettering in football and baseball...Was CB and RB (1423 yds., 9.1 avg. as senior) in H.S. and was conference Co-MVP in final season...Was team captain in both football and baseball...Full name is Darryll Lamont Lewis, born December 16, 1968 in West Covina, California.

NFL STATISTICS											
YEAR	TEAM	G-S	TACK.	ASST.	TOTAL	FUM. REC.	INT.	YDS.	QB SACK		
1991	Houston	16-1	22	10	32	1	1	33t	1		
1992	Houston	13-0	30	8	38	0	0	0	1		
1993	Houston	4-4	13	1	14	0	1	47t.	0		
	AR TOTALS	33-5 3-0	65 7	19	84	1 0	0	80	0		

ADDITIONAL STATS

Passes Defensed: 7 in 1991, 3 in 1992, 3 in 1993 for total of 13

Touchdowns: 33-yd, interception ret. vs. Miami 10/20/91, 47-yd, interception ret, vs. San Diego 9/19/93

Kick Returns: 8 for 171 yds., 21.4 avg., long 26 in 1992

Running Back Height 6-1 Weight 232 Born 10/7/70 College Baylor How Acq. 7A, 1993 NFL 2nd Year

1993: Signed by the Oilers as a non-drafted free agent on June 30, 1993...Was waived by Houston on team's final cut-down (8/30) before being re-signed to practice squad (8/31)...Was moved to 53-man roster (9/10) following season-opener...During training camp, played linebacker, running back, and safety...Just three days after being moved from college position of LB to RB during camp, scored TD while averaging over five yards per carry in pre-season opener against Saints (8/7)...Three days later, was shifted to safety (3rd different position in a week) and promptly intercepted a pass in following pre-season game versus Lions (8/16)...In regular season, appeared in ten games as reserve running back and special teamer...Contributed two ST solos...Caught first career pass (14 yds.) against Rams (9/26)...Got first NFL carry in win over Bengals (11/14) and carried ten yards before fumbling...Played on special teams in post-season loss to Kansas City (1/16/94).

COLLEGE: Played four years at Baylor ending up tenth on Bears' all-time tackles list with 275 (147, 128)...Also had three interceptions, ten passes defensed, and two fumble recoveries...Was consensus First Team All-Southwest Conference choice as a **senior**...Collected team-high 120 tackles (63, 57), two pickoffs, and six pass breakups...Notched personal-best 20 total hits in 31-27 win over Georgia Tech...Was All-SWC as a **junior** while leading Bears with 110 tackles (58, 52) which included a season-best 16 against Texas Tech...**Sophomore** numbers showed 35 stops (17, 18) in first sea-

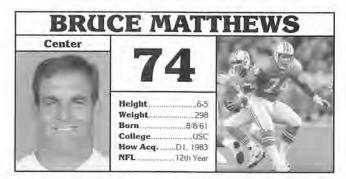
son as linebacker...Also had an interception and a fumble recovery...Played safety as a **freshman** and contributed ten tackles (9, 1),...Majored in business management.

PERSONAL: Has daughter Le'Shaila (7/1/91) and spends off-season in Dallas...Spent this past off-season working towards college degree and was expected to earn B.A....Hobby is playing tennis...Lists favorite movie as "Deep Cover," favorite TV show as "Martin," and favorite book as "All I Really Need to Know I Learned in Kindergarten"...Enjoys listening to Prince, Ice Cube, and Snoop Doggy Dog...Has cousin Melvin Patterson who played WR for the Eagles and cousin Ryan Bowen who is a pitcher for the Florida Marlins...Attended Carter High School in Dallas, lettering in football and track...Full name is Le'Shai Edwoin Maston, born October 7, 1970 in Dallas.

NFL STATISTICS											
		R	RUSH	ING			RECEIVING				
YEAR TEAM	G-S	NO.	YDS	AVG.	LG	TD	NO.	YDS.	AVG	LG	TD
1993 Houston	10-0	1	10	10.0	10	0	-1	14	14.0	14	0
PLAYOFFS	1-0	0	0	0	0	0	0	0	0	0	0

ADDITIONAL STATS

Tackles: 2-0-2 in 1993



1993: Solidified reputation as top offensive lineman in NFL,..For sixth straight season, started all 16 games in third year at center while also serving as club's deep snapper... Was voted as starter in sixth consecutive Pro Bowl while also being named NFL's best offensive lineman by Pro Football Weekly...Other honors included First Team All-Pro recognition from Pro Football Weekly/PFWA, The Sporting News, and College and Pro Football Newsweekly... Was Second Team All-Pro by AP and First Team All-AFC by UPI and Football News...Helped Oilers rank among NFL's top three offenses for fourth straight season... Also played significant role in Oilers' finishing fourth in both average gain per rush (4.4) and average gain per offensive play (5.3)...In 38-3 win at Cincinnati (11/4), was part of offense that registered team's highest rushing total in 13 years with 240 yards (257 vs. Packers 12/14/80)...When Oilers rushed for 202 yards in following week's 27-20 victory at Cleveland, signified Houston's first back-toback 200+ rushing games in 13 seasons (257 vs. Packers 12/14/80, 219 vs. Vikings 12/21/80)...Had key block on RB Gary Brown's 38yard TD on screen pass in AFC Central Division-clinching 26-17 win at Pittsburgh (12/19)...Was starter at C for playoff loss to K.C. (1/16/94) as O-Line helped QB Warren Moon pass for 306 yards.

PRO: Superb and unselfish performer who has started games at all five line positions during Oiler tenure... Owns longest current consecutive starts streak on club with 101 (last missed start vs. Browns 11/22/87)... Has played in 168 games as an Oiler which ranks third on

club's all-time list (behind Elvin Bethea's 210, Gregg Bingham's 173)...In career, has started 75 games at guard, 59 at center, and 30 at tackle...A six-time Pro Bowler, has been selected for that prestigious event as both center and guard...1992: For fifth consecutive year, started all 16 games and also served as team's deep snapper...Voted as starter in earning fifth straight Pro Bowl selection...Also was named NFL Offensive Lineman of the Year by NFLPA...Other honors included First Team All-Pro recognition from AP, PFWA, Pro Football Weekly, NEA, and Sporting News...Was UPI and Pro Football Weekly First Team All-AFC as well as College and Pro Football Newsweekly Second Team All-Pro...Helped offense tie for seventh in NFL in fewest sacks allowed per game (2.0) while ranking second in league in average gain per rush (4.6)...Also helped team complete third straight year with NFL's top passing offense while also rating among league's top three offenses for third consecutive season...Helped Oilers generate over 400 yards of offense in five of season's first seven games...Line did not permit a sack in four of first nine contests...ln 24-21 win at Detroit (11/26), moved past Robert Brazile (147) into third place on Oilers' all-time games played list (Gregg Bingham is second with 173)...Key block sprung RB Lorenzo White on 65-yard screen pass that set up last-minute game-winning TD in 17-14 win at Cleveland (12/20)...Started at C in 41-38 OT postseason loss at Buffalo (1/3/93)...1991: Began training camp expecting to shift to center, but moved back to guard during camp before eventual return to center...Started all 16 games at center (also served as deep snapper) and earned multitude of honors in first season following positional shift...Was selected as Pro Bowl starter for fourth consecutive year...Other accolades included First Team All-Pro honors from AP, NEA, Pro Football Weekly, and Football Digest; Second Team All-Pro from College and Pro Football Newsweekly; and First Team All-AFC by Pro Football Weekly...Was also NFLPA runner-up to Raiders' Steve Wisniewski as league's Offensive Lineman of the Year...Member of offensive line that ranked second in NFL in percentage of QB sacks allowed (3.6%) and was second in AFC (T-4th NFL) in total sacks allowed (24)...Also helped team complete second straight season with NFL's top passing offense while also finishing second in total offense and among league's top ten in average gain per rush...Actually started at center in season-opening 47-17 win over Raiders (9/1) in place of injured Doug Dawson (knee)...Helped Oilers surpass 30-year-old club record with 583 yards of total offense in 26-23 OT win versus Dallas (11/10)...Started both playoff games versus Jets (12/29) and Broncos (1/4/92)...1990: Started all 16 games including 15 at right guard and regular season finale at center while also handling long snapping duties...Many honors included third straight Pro Bowl as starter plus First Team All-Pro recognition from AP, PFWA, Sports Illustrated, Pro Football Weekly, Sporting News, NEA, and College and Pro Football Newsweekly...Additional honors included First Team All-AFC from UPI and Pro Football Weekly plus being named to CBS' All-Madden team...Was one of key reasons for Oilers leading NFL in offense with 388.9 yards per game while finishing second in points scored with 405...In season-opening loss at Atlanta (9/9), started at RG but moved to C after Jay Pennison left game with cramps...Agreed to multi-year contract extension October 20...With playoff berth on line against Pittsburgh in final game (12/30), replaced Pennison as starting center with Doug Dawson moving to RG (Oilers won 34-14)...Also started at center in playoff loss at Cincinnati (1/6/91)...1989: Started all 16 games (15 at RG, 1 at C) and was long snapper...Accolades included second straight Pro Bowl spot (starter); First Team All-Pro honors from AP, Sports Illustrated, Sporting News, and Pro Football Weekly; First Team All-AFC honors from UPI and Pro Football Weekly; and Second Team All-Pro mention from PFWA, NEA, and College and Pro Football Newsweekly...For second year in a row, brother Clay, an LB with the Browns, was also selected for Pro Bowl...They are the only set of brothers to be chosen for that prestigious event in the same season and only the second pair of brothers to be Pro Bowlers in any season (Patriots' Sam Cunningham

in '79 and Eagles' Randall Cunningham in '88)...Prime reason why line did not permit a QB sack in six games, the most sackless contests by Oilers since 1978 (also 6)...In 23-7 win over Raiders (11/19), moved from guard to center in place of injured George Yarno (knee) who was playing C in place of injured starter Jay Pennison (knee)...In following week's loss at K.C. (11/26), got first start at center since 1984...Got 100th career NFL start as Oilers piled up 483 yards (most since 9/4/83) in 24-20 loss to Cleveland (12/23)...1988: Started all 16 games at right guard while also handling long snapping duties...Many honors included first Pro Bowl selection (starter), plus First Team All-Pro honors from AP, PFWA, Sports Illustrated, Sporting News, and Pro Football Weekly as well as UPI First Team All-AFC, and Second Team All-Pro accolades from World Almanac and College and Pro Football Newsweekly...Was prominent member of offensive line that permitted just 24 QB sacks which tied for fourth fewest in NFL and was fewest allowed by Oilers since giving up 17 in 1978...Prior to playoff loss at Buffalo (1/1/89), Oilers had only allowed seven sacks in nine games...Helped Oilers decrease sacks allowed by 50% over last three seasons from 48 in 1986 (3.0 per game) to 30 in '87 (2.0 per game) to 24 in '88 (1.5 per game)...Helped Houston's NFL running game ranking improve from 19th in 1986 to 14th in '87 to fourth (tie) in '88...Started both playoff games...1987: Missed portion of season due to contractual holdout...Saw first action at San Francisco (11/8) after signing multi-year pact (11/4)...Did not start versus 49ers, thus ending streak of 63 consecutive starts that dated back to second game of rookie season...Regained starting job in game with Colts (11/29), but at right guard, marking first time to play that spot since 1984...Was also Oilers' long snapper...Overall, played eight regular season games with five starts, then started both playoff games...1986: Started all 16 contests at left tackle, enduring severe back pain all season...Finally underwent microscopic disectomy (2/25/87) to alleviate problem...Helped offensive line decrease QB sacks allowed 17.2% over 1985...Was also long snapper plus back-up center following early-season injury to Jim Romano... Was selected as alternate for Pro Bowl and was one of five finalists for NFL Miller Lite Offensive Lineman of the Year...1985: Started all 16 contests at right tackle while also serving as long snapper...A durable performer, played every down and was honored by peers by being chosen as alternate for Pro Bowl...1984: Started all 16 games including a threeweek stretch with starts at center, right guard, and right tackle...Started first nine games at center until Houston acquired Jim Romano, then returned to previous right guard position, but only for one game...An injury in that game to Dean Steinkuhler forced shift to right tackle for season's final six games...1983: Did not start season opener versus Green Bay (9/4), but then started all remaining 15 games, primarily at right guard...Was named to all-rookie teams selected by Pro Football Weekly, Pro Football Writers of America, and Football Digest...Was the second of three consecutive number one draft choices invested by Oilers in offensive linemen (Mike Munchak in '82, Dean Steinkuhler in '84)...Drafted in the first round (ninth overall) in 1983.

COLLEGE: Had outstanding career at USC...Selected to virtually every All-America team as a **senior**, including AP, UPI, NEA, Walter Camp, Football News, College and Pro Football Newsweekly, and Football Coaches of America...Also was an All-PAC 10 choice in both **junior** and senior seasons...At various times during Trojan career, played all five offensive line positions as well as serving as deep snapper...Holds B.S. in industrial engineering.

PERSONAL: Married to Carrie (5/28/83), couple lives in Missouri City, Texas year-round with sons Steven (3/16/85), Kevin (2/4/87), Jacob (2/11/92), and Michael (1/27/94), and daughter Marilyn (4/14/88)...Hobbies include golf, hockey, and singing...Lists favorite movie as "The Natural," favorite TV show as "The Rush Limbaugh Show," and favorite book as The Bible...Enjoys listening to Elvis Pres-

ley and The Beatles...Brother Clay plays linebacker for Atlanta Falcons while father Clay, Sr. played LB for San Francisco 49ers (1950, 1953-55)...Attended Arcadia (Cal.) High School, lettering in football, wrestling, and baseball...Was a two-time all-league wrestler and was a prep All-America as both offensive and defensive lineman in final two seasons...Full name is Bruce Rankin Matthews, born August 8, 1961 in Raleigh, North Carolina.

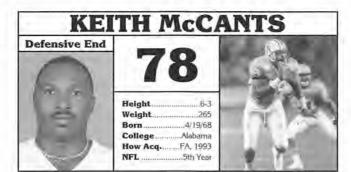
NFL STATISTICS

GAMES/STARTS: 1983: 16/15, 1984: 16/16, 1985: 16/16, 1986: 16/16, 1987: 8/5, 1988: 16/16, 1989: 16/16, 1990: 16/16, 1991: 16/16, 1992: 16/16, 1993: 16/16, 11-YEAR TOTALS: 168/164 (P-10/10)

ADDITIONAL STATS

Tackles: N/A 1983-85, 6-2-8 in 1986, 1-0-1 in 1987, 3-0-3 in 1988, 1-1-2 in 1990, 4-1-5 in 1991, 4-0-4 in 1992, 3-1-4 in 1993 for total of 22-5-27

Fumbles Recovered: 1 in 1989, 1 in 1990, 1 in 1991 for total of 3



1993: Signed by the Oilers as a free agent on September 2, 1993...Had been waived earlier in pre-season by Tampa Bay (8/25) and New England (8/30)...Had been utilized as both defensive end and linebacker by Tampa Bay but was used strictly as DE upon Houston arrival...Saw action in 13 games as reserve defensive lineman and special teamer...Missed two games (vs. Bengals 11/14, Browns 11/21) due to groin injury...Statistics included four tackles as DE and one on special teams...Made first appearance as an Oiler in 30-0 shutout of Kansas City (9/12) and notched a solo tackle...From DE spot, also recorded solo tackles against Bills (10/11), Falcons (12/5), and Steelers (12/19)...Dressed but did not see action in playoff loss to Chiefs (1/16/94).

PRO: Possesses exceptional speed and agility for size...Played for Tampa Bay from 1990-92 after being Bucs' first round draft choice in '90...1992: Played in all 16 games with 15 starts for Tampa Bay...First 14 starts came at RE before also seeing some action at LB in final two contests... Contributed 58 tackles (40, 18), five sacks, two forced fumbles, and one fumble recovery... Was second on team with 21 QB pressures...Forced a fumble at New Orleans (11/1) that led to Tampa Bay touchdown...Enjoyed perhaps finest game as a pro versus Chicago (11/15) with career-best (tied) eight tackles, two sacks, and a forced fumble...Played linebacker against 49ers (12/19) and earned Buc Player of the Game honors with seven tackles, a sack, and a fumble recovery... 1991: For Buccaneers, started all 16 contests at right end in team's new 4-3 defense... Was converted from linebacker to end during training camp...Racked up 54 tackles (42, 12), five sacks, three forced fumbles, and a fumble recovery...Paced squad with 36 QB pressures and ranked second among DLs in tackles...Had key sack in season-opener against Jets (9/1)...Was team's Player of the Game with career-high (since tied) eight tackles and two sacks versus Packers (10/27)...**1990:** As a Tampa Bay rookie, played in 15 games with four starts at LB and contributed 44 total hits (27, 17) to go with pair of sacks, four pass breakups, two forced fumbles, and one fumble recovery...Got first NFL sack against Chicago (11/4)...First NFL start came at Atlanta (12/2) and had season-best six tackles...In Bears' rematch (12/23), notched five tackles and a sack...Drafted by Buccaneers in first round (4th overall) in 1990.

COLLEGE: Following career at Alabama, was considered the top defensive player in college football...Applied to be eligible for NFL draft following junior season...Played two years for Crimson Tide and finished with total of 216 tackles, eight sacks, two interceptions, three forced fumbles, and eight passes defensed... Was one of college football's most decorated players as a junior...Was unanimous First Team All-America choice by AP, UPI, Football Coaches, Kodak, Walter Camp, Football News, Scripps Howard, and College and Pro Football Newsweekly...Also was CBS' Defensive Player of the Year and consensus First Team All-SEC selection...Led Alabama with 119 tackles while also chipping in with four sacks and an interception...Was Sports Illustrated's Defensive Player of the Week with 18-tackle performance against LSU...Also had career-best 18 stops versus Auburn to win network Player of the Game honors... Sophomore totals included 78 tackles and three sacks...Started final eight games for Tide with first start coming against Ole Miss...Top games featured 14 tackles (and pickoff) versus Mississippi State, 17 hits against Auburn, and 13 stops in Sun Bowl win over Army...Did not play as a freshman due to Proposition 48...Majored in broadcast communications.

PERSONAL: Married to Janette, couple spends off-season in Tampa with son David (6/22/92)...Has done extensive work with the Boy's and Girl's Clubs and also runs the Keith McCants Summer Basketball League...Hobbies include fishing, sailing, and scuba diving...Lists favorite movie as "Tombstone," favorite TV show as "Beverly Hills 90210," and favorite book as "The Autobiography of Malcolm X"...Enjoys listening to Whitney Houston...Was third Alabama LB in four years to be drafted among first four players (Cornelius Bennett 2nd pick in 1987, Derrick Thomas 4th pick in 1989)...Cousin of NBA's Willie Anderson...Attended Murphy High School in Mobile, Alabama, lettering in football, basketball, and track...Full name is Alvin Keith McCants, born April 19, 1968 in Mobile.

NFL STATISTICS											
YEAR TEAM	G-S	TACK.	ASST.	TOTAL.	FUM. REC.	FUM. FOR.					
1990 Tampa Bay	15-4	27	17	44	1	2	2				
1991 Tampa Bay	16-16	42	12	54	1	3	5				
1992 Tampa Bay	16-15	40	18	58	1	2	5				
1993 Houston	13-0	5	0	5	0	0	0				
4-YEAR TOTALS	60-35	114	47	161	3	7	12				

ADDITIONAL STATS

Passes Defensed: 4 in 1990, 1 in 1991 for total of 5

BUBBA McDOWELL



25

Height6-1
Weight198
Born 11/4/66
CollegeMiami (Fla.)
How Acq D3, 1989
NFL6th Year



1993: One of the top strong safeties in AFC...Started first 14 games before sitting out final two (replaced by Blaine Bishop) due to strained patella (knee) tendon...Finished fourth among Oiler tacklers with 75 (56, 19) to go with three interceptions, a sack, two forced fumbles, and seven passes defensed... Marked first time in career to not lead Oiler DBs in tackles (S Marcus Robertson had 82, CB Cris Dishman had 78)...Also registered fourth career regular season blocked punt...Was Oilers' leader in solo tackles in three games and in total hits twice...Had outstanding effort in 28-14 win at New England (10/17) with seven tackles, an interception, a sack, a forced fumble, and pair of pass breakups... Blocked a Brian Hansen punt in fourth quarter of 27-20 besting of Browns (11/21) while also adding six tackles...Paced team with six tackles plus an interception (set up FG) in 23-3 victory over Pittsburgh (11/28), then also had pickoff in following week's 33-17 defeat of Atlanta (12/5)...Credited with career-high 13 tackles to lead club in 19-17 edging of Browns (12/12)...Suffered strained patella tendon in AFC Central Division-clinching 26-17 triumph at Pittsburgh (12/19)...Thus had streak of 47 straight starts (last missed start: 12/30/90 vs. Steelers) snapped in Christmas Day 10-7 win at San Francisco... Had two tackles and a pass defensed as starting SS in playoff loss to K.C. (1/16/94).

PRO: Outstanding player, combines size, strength, and intelligence with ferocious hitting ability...Won starting SS job as a rookie in training camp and has missed just three games in five-year career (12/23/90, 12/25/93, 1/2/94)...Including playoffs, has five career blocked punts and one blocked FG... 1992: Was one of only four defensive players to start all 16 games for Oilers (also Ray Childress, Jerry Gray, Al Smith)... Was third on team's tackle chart with 71 (56, 15) and added two special teams hits... Was leading tackler among DBs for fourth time in four-year career...Also tied for team lead (with Ray Childress) in forced fumbles with three, tied for second in interceptions with three, was third in passes defensed with 12, and had 1.5 sacks...In 23-20 OT victory over Kansas City (9/20), suffered hyperextended elbow which caused problem for remainder of season...Tied for team tackle lead and blocked punt off foot of Mike Horan which led to Houston TD in 27-21 loss at Denver (10/18)...Produced season-best seven solos in 24-14 Astrodome loss to Cleveland (11/8), then helped secondary limit Minnesota to 32.1 completion percentage (9 of 28) in following week's 17-13 road win (11/15)...In 24-21 Thanksgiving Day triumph at Detroit (11/26), got sack of QB Erik Kramer, thus forcing a fumble that was recovered and returned ten vards for a TD by DE William Fuller...Notched first career interception return for a touchdown by bringing back Peter Tom Willis pass 26 vards for score in 24-7 Houston win (12/7)...Racked up six tackles, a forced fumble, an interception, and pair of pass breakups in 27-3 regular season-ending win over Bills (12/27)...In 41-38 OT playoff loss at Buffalo (1/3/93), got second interception return for TD in Oiler playoff history (also Vernon Perry, 75 yds. vs. Steelers 1/6/80) with 58-yarder on Frank Reich throw that gave Houston 35-3 third quarter lead....1991: Honors included Second Team All-Pro selection from AP and College and Pro Football Newsweekly... Was awarded Ed Block Memorial Courage Award for Oilers that recognizes "a player's courage in the pursuit of professional excellence"...Started all 16 games at strong safety and ranked third on team (1st among DBs) in total tackles with 91 (65, 26) while adding four special teams hits (3, 1)...Also tied for second on team in interceptions with four, tied for first in fumble recoveries with three, and was second in passes defensed with career-best 13...In individual games, led the team in total tackles twice and in solos twice...In 47-17 opening day win over Raiders (9/1), had a fumble recovery on L.A. 30 that led to TD, plus an interception... Enjoyed best game of season in 42-14 beating of Broncos (10/6) with 11 tackles (9, 2), a sack, and a blocked field goal while also recovering a blocked punt (by Bo Orlando, punted by Mike Horan) and returning it 12 yards for a TD...Had second multi-interception game of career (also vs. Steelers 10/22/89) with pair in 17-13 victory at Miami (10/20)...Second pick-off in that Dolphin game came at Houston's three-yard line and helped to preserve the win...Recovered an Emmitt Smith fumble at Oilers' 15-yard line in overtime (forced by Lamar Lathon) that set stage for winning FG in 26-23 triumph over Dallas (11/10)...Led team with nine total hits in 31-6 pasting of Pittsburgh (12/8)...Started both playoff games and contributed nine tackles (5, 4), two interceptions, and three pass break-ups...In 17-10 postseason win over Jets (12/29), nabbed two interceptions with first coming on Houston's two-yard line that prevented N.Y. TD and second coming on Oilers' one-yard line on game's final play...Underwent surgery in off-season (2/18/92) to have epiglotal (throat) cyst removed...1990: Started 15 games and was fourth on team (1st among DBs) with 81 tackles (55, 26)...Also had pair of interceptions and blocked punt...Chipped in with a half-sack (vs. Saints 10/21), a fumble recovery (vs. Colts 9/23), and five passes defensed...Led team in total tackles in three games and in solos twice...First interception of season came in 17-7 win at San Diego (9/30), then had six tackles while also playing outside LB in nickel packages in loss to 49ers (10/7)...In 17-13 loss to Rams (11/4), blocked a Keith English punt...Notched interception (led to TD) plus eight solos as Oilers won in Cleveland 35-23 (11/18)...Had season-best ten stops in key 27-24 Monday night edging of Buffalo (11/26)...Suffered partial dislocation of kneecap in fourth quarter of 27-10 win at K.C. (12/16) and was replaced by Leander Knight... Underwent MRI on knee and spent following game at Cincinnati (12/23) on two-man inactive list...Returned to lineup for playoff-clinching 34-14 victory over Pittsburgh (12/30), but was replaced by Knight in third quarter due to knee...Had seven tackles and two pass break-ups in playoff loss at Cincinnati (1/6/91)...Had arthroscope on both knees during off-season (winter, 1991)... 1989: Started all 16 games at SS, one of five defensive Oilers and one of nine drafted NFL rookies to do so...Honors included First Team All-Rookie accolades from Pro Football Weekly and Football News...Finished second on team in total tackles (88), second in solo hits (63), fifth in special teams tackles (9), tied for second in interceptions (4), led the team in forced fumbles (4), and was fourth in passes defensed (10)...Also had a blocked punt, a QB sack, and a fumble recovery...In individual games, led Oilers in solos a team-best seven times and in total tackles on five occasions...Notched first career NFL sack against Jim McMahon in 34-27 win at San Diego (9/17)...In loss to Bills (9/24), blocked a John Kidd punt that was returned for a touchdown by Cris Dishman...Had standout game in key 33-28 win at Chicago (10/15) with team-leading eight tackles plus pair of forced fumbles (recovered by John Grimsley, Richard Byrd)...In 27-0 shutout of Steelers (10/22), had multi-interception game with two as Oilers limited Pittsburgh to 105 passing yards...Credited with interception though 29yard return for TD was nullified in loss at Cleveland (10/29)...ln 26-24 Monday night win over Bengals (11/13), had season-high ten tackles and forced Kendal Smith fumble on kickoff return (recovered by Scott Kozak)...Scored safety by tackling Steeler P Harry Newsome in end zone in 23-16 triumph (12/3)...Started in post-season loss to Pittsburgh and had seven tackles, a fumble recovery, and blocked a Newsome punt...Drafted by Oilers in third round (77th overall) in 1989.

COLLEGE: Four-year Miami totals included 181 total tackles (99, 82), plus four interceptions, 18 pass break-ups, two fumble recoveries. and ten tackles for losses... Also returned six punts for 15.0-yard average...Is Miami's all-time leader in blocked punts with nine...As a senior, started first five games of season at free safety before switching over to right cornerback...Earned selection on several All-America teams and was selected to play in Japan Bowl...Finished with 69 tackles (38, 31) to go with two interceptions and five tackles for losses...Helped UM become nation's second stinglest defense...Had 11 tackles and an interception in one-point loss to Notre Dame and also had interception and a blocked punt in win over East Carolina...In Orange Bowl versus Nebraska, had a blocked punt and a sack while helping Hurricanes limit Huskers to 55 passing yards (8 of 22)...Junior stats showed 51 total tackles (28, 23) plus career-best seven passes defensed in ten games... Was inserted into starting lineup at CB in third game after injury to Donald Ellis...In game Ellis was injured, made top play of career in batting away two-point conversion pass in 26-25 win over Florida State...Had 11 tackles, two pass breakups, and blocked a punt that was returned for a TD in earning game ball against Maryland...Deflected a pass on a last-ditch drive against Oklahoma in Orange Bowl that secured national title for UM...Sophomore statistics featured 45 tackles (28, 17), a pair of interceptions, and an incredible five blocked punts (4 led directly to UM TDs)...Had two blocked punts against both Texas Tech and Cincinnati...Versus Red Raiders, also returned an interception 30 yards for a touchdown...Against Bearcats, returned one of two blocks 34 yards for a score...Freshman totals included 16 stops (5, 11) while being considered Hurricanes' top special teamer...Blocked a punt against Notre Dame that was recovered in end zone for TD...Was redshirted in 1984 but was a member of scout team that faced QB Bernie Kosar (Browns) and WR Eddie Brown (Bengals) every day in practice...Holds B.S. in business management.

PERSONAL: Single, splits off-season between Missouri City, Texas and Merritt Island, Florida...Enjoys volunteer work, especially with kids and with the Sickle Cell Foundation...Hobbies include video games and automobile racing...Lists favorite TV show as "Family Ties"...Enjoys listening to Stephanie Mills...Attended Merritt Island (Fla.) High School, lettering in football, basketball, and track...Full name is Leonard McDowell, born November 4, 1966 in Fort Gaines, Georgia.

	NFL STATISTICS													
YEAR	FUM. FUM. YEAR TEAM G-S TACK. ASST. TOTAL REC. FOR. INT. YDS. 8													
1989	Houston	16-16	72	25	97	1	4	4	65	1				
1990	Houston	15-15	55	26	81	1	0	2	11	0.5				
1991	Houston	16-16	68	27	95	3	0	4	31	2				
1992	Houston	16-16	57	16	73	1	3	3	52	1.5				
1993	Houston	14-14	57	19	76	0	2	3	31	1				
5-YR. PLAY	TOTALS OFFS	77-77 6-6	309 19	113 9	422 28	6 1	9	16 3	190 90	6 0				

ADDITIONAL STATS

Passes Defensed: 10 in 1989, 5 in 1990, 13 in 1991, 12 in 1992, 7 in 1993 for total of 47 (p-total of 7)

Blocked Punts: vs. Buffalo 9/24/89, vs. Pittsburgh (playoff) 12/31/89, vs. L.A. Rams 11/4/90, vs. Denver 10/18/92, vs. Cleveland 11/21/93

Blocked FG: vs. Denver 10/6/91 **Safety:** vs. Pittsburgh 12/3/89

Touchdowns: 12-yd. blocked punt recovery vs. Denver 10/6/91, 26-yd. interception return vs. Chicago 12/7/92, 58-yd. interception return vs. Buffalo (playoff) 1/3/93

JOHN HENRY MILLS

Tight End



48



1993: Rookie tight end who emerged late in season as Oilers' top kick returner...Appeared in all 16 games and notched ten special teams tackles (9, 1)...Averaged 20,9 yards on 11 kick returns for 230 yards...Also saw limited action at tight end in Oilers' "Run 'N Shoot" offense...In loss at Buffalo (10/11), had three KORs for 70 yards (23.3 avg.) with long of 26...Lined up at tight end in 28-14 victory at New England (10/17) marking first time Oilers had utilized TE since Chris Verhulst played there against Cleveland in 1989 (12/23)...In 33-17 defeat of Atlanta (12/5), had Oiler season-best 37-yard kick return...Played on special teams and had one solo in post-season loss to Chiefs (1/16/94)...Is expected to back up Pat Carter at tight end in Oilers' expanded offense in '94...Drafted by Oilers in fifth round (131st overall) in 1993.

COLLEGE: Three-time First Team All-Atlantic Coast Conference tight end who was also considered one of nation's top special teamers...Career totals for Demon Deacons included 142 catches (3rd in school history) for 1652 yards (6th in WFU annals, 11.6 avg.) and six touchdowns plus 23 special teams tackles... Senior totals showed 34 receptions for 369 yards (10.9 avg) and a score...Started every game while earning Honorable Mention All-America and First Team All-ACC honors...Also was selected to play in Hula Bowl...Had five catches against Florida State and six versus North Carolina State...In 39-35 Independence Bowl win over Oregon, had four grabs for 83 yards plus three ST tackles...As a junior, was Honorable Mention All-America and First Team All-ACC with career-best 51 receptions for 559 yards and a TD...Against Northwestern, had season highs with 12 catches for 108 yards...Credited with five grabs in game with N.C. State and seven against Virginia...In sophomore season, caught 46 balls for career-bests in yards (623), average per-catch (13,5), and TDs (3)...Was First Team all-conference choice...Missed one game due to arthroscopic knee surgery... Average receiving yards per game ranked second in ACC...In game with Maryland, racked up six catches for 101 yards...Enjoyed one of top receiving performances in ACC history against Duke with 14 receptions for 230 yards and a TD...Both reception and yards total in that contest ranked second in school history...Won starting job as a freshman but was injured in third game against Army and missed remainder of season...With injury occurring in third game, received medical redshirt season from NCAA...Ended up with 11 catches for 101 yards (9.2 avg.) and one TD...Had seven grabs in first college game (against Appalachian State)... Actually played in five different seasons at WFU, playing briefly on special teams as a true incoming freshman in 1988...Holds B.A. in speech communications.

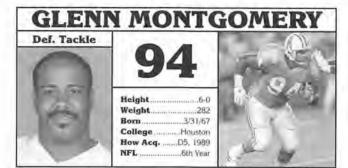
PERSONAL: Single, splits off-season between Houston and Winston-Salem, North Carolina...Worked three years for Athletes Who Care, a big brother program in Winston-Salem...During college career, also served as a volunteer at local homeless soup kitchen...Hobby is listening to music...Lists favorite movie as "Alien," favorite TV show as "Def Comedy Jam," and favorite book as autobiography of Arthur Ashe...Enjoys listening to Brian McKnight...Attended Godby

High School in Tallahassee, lettering in football, track, basketball, and weightlifting...Helped lead H.S. football team to pair of state titles...Full name is John Henry Mills, born October 31, 1969 in Jacksonville, Florida.

NFL STATISTICS											
RECEIVING KICKOF											
1993	Houston	16-0	0	0	0.0	0				20.9	(
PLAY	OFFS	1-0	0	0	0	0	0	0		0.0	0

ADDITIONAL STATS

Tackles: 9-1-0 in 1993



1993: In fifth season, got long awaited opportunity to be a starter...Played in all 16 games with 11 starts at right tackle and finished ninth with 45 tackles (35, 10)...Also tied for team lead in fumble recoveries with three...Ranked fourth on club with career-best six sacks after only having 2.5 in previous four NFL seasons combined...Started first two games of season in place of injured Lee Williams but did not assume full-time starting role until season's eighth game...Got first career start in regular season-opening loss at New Orleans (9/5) and had three total hits...Got first "full" sack in four years to go with a fumble recovery and three tackles in 30-0 shutout of Chiefs (9/12)...Credited with career-high six tackles in loss to Rams (9/26)...Contributed a sack and a fumble recovery in wins over Bengals (11/14) and Steelers (12/19) with both FRs leading to FGs...In regular season finale, chipped in with four tackles, a sack, and a forced fumble as Oilers shut out Jets 24-0 (1/2/94)...Had two tackles while starting at RDT in playoff loss to Kansas City (1/16/94).

PRO: Tough, aggressive player who has succeeded despite lack of size for a defensive tackle...After being named transition player by Oilers (2/15/94), signed three-year contract during off-season (4/13/94)...1992: Saw action in all 16 games as reserve defensive tackle and special teamer...Contributed six tackles (5, 1) as DT, a half-sack, and two fumble recoveries...In 24-14 loss to Cleveland (11/8), recovered a Randy Baldwin fumble that set up a Houston TD...Returned a kickoff 13 yards in 24-21 Thanksgiving Day win at Detroit (11/26), then in following game, got a half-sack (with Lee Williams) in 24-7 besting of Bears (12/7)...In 27-3 clipping of Bills (12/27), replaced injured Jeff Alm (knee) in third quarter and contributed two solos and a fumble recovery...Saw action but did not record any stats in playoff loss at Buffalo (1/3/93)...1991: Appeared in all 16 games as reserve defensive tackle and special teamer...Finished with just one solo and one assist as DT, but tied for second on club (behind Eugene Seale) with ten special teams tackles (7, 3)...Had pair of ST tackles in wins over Broncos (10/6), Jets (10/13), and Bengals (10/27)...Played in both playoff games and had one ST solo in 17-10 victory over Jets (12/29)...In 26-24 post-season loss at Denver (1/4/92), replaced injured Ray Childress (rib/back) at LDT but did not record a tackle...1990: Participated in 15 games on special teams and as back-up defensive tackle... Notched seven tackles (6, 1) plus a half-sack at DT and added nine solos on special teams...In 20-9 loss at Pittsburgh (9/16), relieved Doug Smith in third quarter and recorded two tackles...Had best game of season in 17-7 road win at San Diego (9/30) with five tackles and half-sack (shared with William Fuller) which came on fourth quarter goal-line stand...Had one of Oilers' hardest hits in recent seasons with tackle that knocked helmet off head of Bengals' Mitchell Price in 48-17 Houston win (10/14)...Missed only game due to guad injury in 17-12 loss to Jets (10/28, two-man inactive list)... Was ejected from 58-14 beating of Browns (12/9) for fighting with Gregg Rakoczy...Played special teams in playoff loss at Cincinnati (1/6/91)...1989: As a rookie, played in 15 games (DNP at New England 10/8), both on special teams and at nose tackle...Contributed 19 tackles (10, 9) at NT, plus four ST tackles...Had season-best four tackles and half-sack in 26-24 Monday night win over Cincinnati (11/13)...In 23-7 victory over Raiders (11/19), had first full NFL sack (Vince Evans) while also forcing Tim Ware to fumble on kickoff...Saw action in playoff loss to Steelers (12/31) and had one assist plus ST tackle...Drafted by Oilers in fifth round (131st overall) in 1989...Was first University of Houston player drafted by Oilers since WR Eddie Foster in 1977 (8th round).

COLLEGE: Four-year Houston statistics included 283 total tackles (175, 108), plus 21 QB sacks, 35 tackles for losses, and six pass batdowns...In senior season, finished with career highs in solos (68), total tackles (team-leading 107), sacks (12), and tackles for losses (20)...12 sacks was one short of UH school record set by Mack Mitchell in 1973...Earned First Team All-Southwest Conference honors and was also AP, UPI, and Sporting News Honorable Mention All-America...Contributed pair of QB drops in season-opening win over Louisiana Tech...Forced two fumbles and had eight tackles in win over TCU...In Cougar victory over Wyoming, had an incredible six sacks...In that game, had 11 tackles (7 behind the line of scrimmage) and was named Southwest Conference Player of the Week...As a junior, ended up with 86 total stops (41, 45), plus four sacks (tied for team lead)...Had top '87 game against Texas Tech with 15 tackles (8, 7) and two sacks... Sophomore totals showed 63 total hits (48, 15) and a sack in ten games as a starter at nose guard...High game of season was ten-tackle effort against Rice...As a freshman, played as a reserve in all 11 games with 27 tackles (18, 9) and four sacks...Had six tackles and a sack against Texas Tech... Majored in sports administration.

PERSONAL: Married to Dwannah, resides in Houston with son Glenn Jr. (8/29/88)...Hobbies include fishing, music, and watching TV...Lists favorite movie as "Predator," favorite TV show as "Wild Kingdom," and favorite recording artists as Maze and Heavy D...Attended West Jefferson High School in Harvey, Louisiana, lettering in football, wrestling, and track...Was standout fullback, rushing for 1664 yards as a senior...Full name is Glenn Steven Montgomery, born March 31, 1967 in New Orleans, Louisiana.

		NI	FL ST	ATIS	rics			
YEAR	TEAM	G-S	TACK.	ASST.	TOTAL.	FUM. REC.	FUM. FOR.	QB SACK
1989	Houston	15-0	14	9	23	0	1	1.5
1990	Houston	15-0	15	1	16	0	0	0.5
1991	Houston	16-0	8	4	12	0	0	0
1992	Houston	16-0	5	1	6	2	0	0.5
1993	Houston	16-11	35	10	45	3	1	6
	R TOTALS	78-11 6-1	77	25	102	5	2	8.5

ADDITIONAL STATS

Kickoff Return: 1 for 13 yds. in 1992



1993: Maintained level of play that earned selection as Pro Bowl starter... Eclipsed Elvin Bethea's team record with ninth Pro Bowl (seventh as starter)...Other honors included First Team All-Pro by Football Digest, plus Second Team All-Pro accolades from AP and College and Pro Football Newsweekly...Also was named First Team All-AFC by UPI and Football News...Still one of Oilers' most valuable offensive players, struggled with health in '93 due to chronic knee problems (eight prior surgeries)...Overall, played in 13 games with 12 starts at customary left guard spot...Did not play against Chargers (9/19), Rams (9/26), and 49ers (12/25) and was replaced by Erik Norgard...Due to situation with knees, season-long routine included no practice during the week...Presence on field was credited by many players as key to Oilers' 11-game winning streak...Played only one series of three consecutive losses that preceded that streak...Helped Oilers rank among NFL's top three offenses for fourth straight season...Also played significant role in Oilers finishing fourth in both average gain per rush (4.4) and average gain per offensive play (5.3)...Passed Robert Brazile's 147 for fourth place on Oilers' all-time games played list in season-opening loss at New Orleans (9/5)...Played in 150th game as an Oiler in 28-14 win at New England (10/17)...In 38-3 win at Cincinnati (11/14), helped offense collect 240 yards rushing, the Oilers' highest such output in 13 years (257 vs. Packers 12/14/80)...Houston produced another 200+ rushing performance in following game (27-20 victory at Cleveland 11/21) thus signaling team's first back-to-back 200-yard rushing games in 13 years (257 vs. Packers 12/14/80, 219 vs. Vikings 12/21/80)...Started at LG in playoff loss to K.C. (1/16/94) but left game in fourth quarter due to knee soreness.

PRO: One of the premier guards in the National Football League, was selected to NFL's "Team of the Decade" for the 1980's...Also was chosen in 1989 to Oilers' 30th Anniversary "Dream Team"...Holds Oiler record with nine Pro Bowl selections (seven as starter)...With first game played in '94, will become just the second Oiler to play in 13 seasons (Elvin Bethea's 16)...Entering '94, ranks fourth on Houston's

all-time games played list with 159...Despite injuries, has started every non-strike game in seven of 12 league campaigns... 1992: Selected to play in eighth (6th as starter) Pro Bowl and also earned Pro Football Weekly First Team All-AFC and College and Pro Football Newsweekly Second Team All-Pro honors...Played in 15 games with 14 starts at left guard...Helped offense tie for seventh in NFL in fewest sacks allowed per game (2.0) while ranking second in average gain per rush (4.6)...Also helped team complete third straight year with NFL's top passing attack while also rating among league's top three offenses for third consecutive season...Was factor in Houston generating over 400 yards of offense in five of season's first seven games...Line did not permit a sack in four of first nine contests...ln 27-0 shutout of Chargers (9/27), left game on second play due to back spasms...Because of that back problem, missed only game of season in 38-24 victory at Cincinnati (10/11), and saw only limited action (did not start) in following week's 27-21 loss at Denver (10/18)...Played only first half of loss at Miami (11/22) and first quarter of win at Detroit (11/26) due to back injury (was replaced by John Flannery in both games)...Started playoff loss at Buffalo (1/3/93) but left game in fourth quarter because of shoulder problem (replaced by Flannery)...1991: Started 13 games at left guard, missing first non-strike games since 1986...Despite missing three games due to knee problems, earned seventh Pro Bowl berth (5th as starter)...Other honors included First Team All-Pro accolades from AP, PFWA, Pro Football Weekly, NEA, Football Digest, and College and Pro Football Newsweekly; and First Team All-AFC recognition from UPI, Pro Football Weekly, and Football News...Was major factor in Oilers leading NFL in passing (288.8 yds. per game), finishing second in total offense (374.2), and fourth in scoring (24.1)...Member of offensive line that ranked second in NFL in percentage of QB sacks allowed (3.6) and was second in AFC (T-4th NFL) in total sacks allowed (24)...Also helped team again finish among league's top ten in average gain per rush (4.1)...In 17-7 Monday night win over Chiefs (9/16), suffered second quarter knee injury and was replaced by Doug Dawson... (Inderwent MRI (9/17), then had arthroscope to repair meniscus damage (9/18)...Had string of 59 straight starts (63 non-strike) snapped in following week's loss at New England (9/22)...Dressed but did not play in subsequent wins over Broncos (10/6) and Jets (10/13), but returned to starting lineup for 17-13 triumph at Miami (10/20)...Helped Oilers break 30-year-old team record with 583 yards of offense in 26-23 OT win over Dallas (11/10)...Started in Houston's playoff games against Jets (12/29) and Broncos (1/4/92)...1990: Started all 16 games and teamed with fellow Pro Bowler Bruce Matthews to form best guard tandem in NFL...Honors included AFC Pro Bowl (starter), AP Second Team All-Pro, Football News First Team All-AFC, UPI Second Team All-AFC, and CBS' All-Madden team...Was Oilers' recipient of annual Ed Block Memorial Courage Award that symbolizes "a player's courage in the pursuit of professional excellence"... Was one of key reasons for Oilers leading NFL in total offense (388.9 per game) and passing offense (300.3) while finishing second in points scored (25.3)...Helped Houston rack up over 400 yards in eight of 16 games...Played important role as team scored club-record 58 points against Browns (12/9), and gained highest yardage output in 280 games (563) versus Chiefs (12/16)...Started at LG in playoff loss at Cincinnati (1/6/91)...1989: Was team's starter in all 16 games at LG...Honors included fifth Pro Bowl selection, PFWA First Team All-NFL, NEA First Team All-NFL, Pro Football Weekly First Team All-NFL (also First Team All-AFC), AP Second Team All-Pro, and UPI First Team All-AFC...Was key component in line that did not allow a QB sack in six games, the most sackless games by the Oilers since 1978 (also 6)...Played in 100th NFL game in loss at Cincinnati (12/17)...Helped offense generate 483 yards, most in previous six years (498 vs. Packers, 9/4/83) in loss to Browns (12/23)...Was starter at left guard in post-season loss to Steelers (12/31)...Underwent elbow surgery during off-season...1988: Started all 16 games with honors including fourth Pro Bowl selection, World Almanac First Team All-Pro, AP Second Team All-Pro, and UPI

Second Team All-AFC...Was prominent member of Oilers' offensive line that permitted just 24 QB sacks which tied for fourth fewest in NFL and was fewest allowed by Oilers since giving up 17 in 1978...Prior to playoff loss at Buffalo (1/1/89), Oilers had only allowed seven sacks in nine games...Helped Oilers decrease sacks allowed by 50% over last three seasons, from 48 in 1986 (3.0 per game) to 30 in '87 (2.0 per game) to 24 in '88 (1.5 per game)...Helped Houston's running game ranking in NFL improve from 19th in 1986 to 14th in '87 to fourth (tie) in '88...Started both playoff games...1987: Started all 12 non-strike contests and was named to virtually every all-star team including First Team All-NFL from AP, Sporting News, Pro Football Weekly, World Almanac/NEA, PFWA, and Football Digest...Also was named First Team All-AFC by UPI, Football News, and Pro Football Weekly...Received third selection to Pro Bowl and second as a starter...Was named by Pro Football Weekly as best guard in NFL...Finished third in national balloting for Miller Offensive Lineman of the Year...Started both playoff games in which line allowed just two sacks...1986: Started first six games of season, scoring first NFL touchdown against Cleveland (9/14) on one-yard fumble recovery following bobble by Larry Moriarty...In game versus Bears (10/12), suffered severe sprain of medial collateral knee ligaments while blocking William Perry...Was placed on injured reserve two days later and remained there for duration of season...Injury broke streak of 53 consecutive starts... 1985: Started all 16 games for Oilers, achieving highest honor by being voted by peers as a starter for AFC in Pro Bowl...Received several other honors including Football Digest First Team All-NFL, AP Second Team All-Pro, NEA Second Team All-NFL, Football News First Team All-AFC, and UPI Second Team All-AFC...1984: After starting all 16 games, was chosen First Team All-AFC by Pro Football Weekly, Second Team All-NFL by NEA, and Second Team All-AFC by UPI...Also was selected to AFC roster for Pro Bowl...Almost missed beginning of season after undergoing arthroscopic knee surgery during training camp, but was in opening day lineup...1983: Started all 16 contests in first season of emergence as one of league's top linemen...1982: As a rookie, won starting left guard spot in training camp, but suffered broken left ankle in first game following players' strike versus Pittsburgh (11/21)...Returned to play in season's final two games... Was the first of three consecutive picks invested by Oilers in offensive linemen (Bruce Matthews in '83, Dean Steinkuhler in '84) with first round selections... Was first offensive lineman taken in entire 1982 draft (8th overall).

COLLEGE: Had outstanding career at Penn State...Played both tackle and guard during Nittany Lion tenure, but started every game of **senior** season at guard...Teamed with Sean Farrell to give Penn State two of top offensive linemen in the country...Was eligible to play for Nittany Lions in 1982 (had been redshirted in 1980), but receipt of college degree permitted coming out for '82 draft...Senior honors included being named to virtually every All-America team...Was also a participant in Olympia Gold Bowl...Holds B.S. in business logistics.

PERSONAL: Married to Marci (5/14/83), couple resides in Sugar Land, Texas with daughters Alexandria (8/13/86) and Julie (4/12/88)...Along with teammates Bruce Matthews and Doug Dawson, owns Snapple distributorship for Houston and Dallas areas... Is a prominent investor in eight Gold's Gym franchises (five in Houston, three in Dallas)...Is a member of the Board of Directors for Big Brothers/Big Sisters...Has been an active Big Brother for seven years...Also has done extensive work for Leukemia Society... Was Oilers' Traveler's NFL Man of the Year nominee in 1990...Starred with Bruce Matthews in 1991 national United Way TV spot...Lists favorite movie as "It's a Wonderful Life," favorite TV shows as "Seinfeld" and "Cheers," and favorite recording artists as Bruce Springsteen and Neil Diamond...Attended Scranton (Pa.) Central High School, lettering in football, basketball, and track...Did not play offensive line until college, starring at fullback and defensive end as a high schooler...Full name is Michael Anthony Munchak, born March 5, 1960 in Scranton, Pennsylvania.

NFL STATISTICS

GAMES/STARTS: 1982: 4/3, 1983: 16/16, 1984: 16/16, 1985: 16/16, 1986: 6/6, 1987: 12/12, 1988: 16/16, 1989: 16/16, 1990: 16/16, 1991: 13/13, 1992: 15/14, 1993: 13/12. 12-YEAR TOTALS: 159-156 (P-10/10)

ADDITIONAL STATS

Touchdown: 1 yd. fumble rec. vs. Cleveland 9/14/86

1993: Turned down offer from Falcons and signed three-year deal with Houston during this past off-season (3/8/94)...Valuable reserve on Oilers' offensive line who can play either guard or center...Got into all 16 games with four starts at left guard in place of Mike Munchak (knees)...Also saw significant special teams duty...Got virtually all "reps" every week with Munchak unable to practice...Prior to season, had never started a game in pro career...Made first career start (for Munchak) in loss at San Diego (9/19), then also started in following week's loss to Rams (9/26)...After replacing Munchak in first quarter of loss at Buffalo (10/11), had a reception for 13 yards after QB Cody Carlson pass was deflected by Bills' LB Marvcus Patton...Started final two regular season contests as Houston defeated the 49ers (12/25) and Jets (1/2/94)...Subbed for Munchak in final quarter of playoff loss to Chiefs (1/16/94).

PRO: Has demonstrated toughness and versatility on offensive line...Can play either center or guard...Effective pass blocker with quick feet... 1992: Appeared in 15 regular season games as reserve lineman and special teamer... Actually was waived by Oilers on final cut-down (8/31) before being re-signed (9/11) following first game...Primary action as lineman came in games against Chargers (9/27), Bengals (10/11), and Browns (12/20)...In that 17-14 comefrom-behind win at Cleveland, replaced Doug Dawson at RG and had key block on RB Lorenzo White's 65-yard reception that set up lastminute winning TD...Played on special teams in post-season loss at Buffalo (1/3/93)...1991: Spent entire season on injured reserve (on 8/29) due to shoulder injury...Spent spring playing for San Antonio Riders in World League...Started all ten WL games at center as Riders led league in rushing... 1990: Saw action in all 16 games, being utilized at center, guard, and on special teams...Was used at fullback in Oilers' short-yardage "Burnble" offense and contributed key block on Lorenzo White's one-yard TD in 20-9 loss at Pittsburgh (9/16)...Also lined up at FB in "Bumble" in games against San Francisco (10/7) and New Orleans (10/21)...Made first NFL appearance on offensive line (at RG) in fourth quarter of 48-17 rout of Bengals (10/14)...Got almost a half of playing time at center in 58-14 triumph over Cleveland (12/9), then again relieved Jay Pennison at C late in 40-20 loss at Cincinnati (12/23)...Made first post-season appearance (on special teams) in 41-14 loss to Bengals (1/6/91)...1989: Was not drafted and signed with Oilers as free agent...Spent season on club's developmental squad.

COLLEGE: Played first two seasons at Western Washington University before transferring to Colorado...Was two-year starter for Buffaloes...As a **senior**, honors included UPI First Team All-Big Eight, AP Second Team All-Big Eight, and AP Third Team All-America...Did not get called for penalty during entire season...**Junior** accolades included Honorable Mention All-Big Eight mention...Was a starter as **sophomore** at WWU and saw significant playing time as a **freshman**...Holds B.A. in communications.

PERSONAL: Married to Lisa (4/28/90), couple resides in The Woodlands, Texas with son Clay (11/1/93)...Has been working on a novel...Spends considerable time working in "Just Say No to Drugs" and D.A.R.E. campaign with area youngsters...Also does volunteer work for Fellowship of Christian Athletes...Hobbies include skiing, reading, and playing golf...As another hobby, breeds English bulldogs...Lists favorite movie as "My Life," favorite TV shows as "Coach" and "Seinfeld," and favorite book as "Eaters of the Dead"...Enjoys listening to Stevie Ray Vaughan and Jimi Hendrix...Attended Arlington (Wash.) High School, lettering in football, basketball, and track...Full name is Erik Christian Norgard, born November 4, 1965 in Bellevue, Washington.

NFL STATISTICS

GAMES/STARTS: 1990: 16/0, 1991: IR, 1992: 15/0, 1993: 16/4. 3-YEAR TOTALS: 47/4 (P-3/0)

1993: Hard-working player who regained starting opportunity following season-ending knee injury to All-Pro FS Marcus Robertson (vs. Browns 12/12)...Played in all 16 games and started last three at free safety...Racked up 18 tackles (16, 2) plus seven on special teams...Also had three interceptions and five passes defensed... Had been Oilers' starter for all 16 games in 1991 before suffering knee injury following opener of '92 season...Replaced Robertson in third quarter of that Cleveland contest and recorded first interception in two years (on QB Vinny Testaverde pass) to go with five solos and an ST hit...Turned in clutch performance in AFC Central Division-clinching 26-17 triumph at Pittsburgh (12/19) with two interceptions including first career touchdown on 38-yard return...That also marked first multi-interception game...Started and was credited with six solos in 10-7 Christmas Day victory at San Francisco (12/25), then had three stops in start in regular season-ending 24-0 shutout of Jets (1/2/94)... Started at FS and led team with ten tackles plus a pass breakup in playoff loss to Kansas City (1/16/94).

PRO: Enthusiastic player who is aggressive hitter for size...Has good knowledge of game, has played both safety and cornerback... **1992:** Had injury-plagued season, appearing in just six games with one start...Statistically, had five tackles (2, 3) as safety and one solo on

special teams...Also had pair of passes defensed...Missed portion of training camp after contract holdout (signed 8/11)...Entered season as starting free safety and had five tackles in opening day 29-24 loss to Steelers (9/6)...Suffered knee injury during practice prior to second game and was placed on injured reserve (9/11)...Remained on IR but counted on practice squad upon availability to begin practice (11/12)...Activated from IR (11/24) following leg injury to LB Lamar Lathon...First game back came in 24-21 Thanksgiving Day win at Detroit (11/26)...Played mostly on special teams for remainder of season...Did appear as special teamer in post-season loss at Buffalo (1/3/93)...1991: Despite being fourth string at one point on team's training camp depth chart, won starting free safety job and started in all 16 games...Ended up eighth on team's tackle chart with 56 (35, 21) to go along with three solos on special teams...Also tied for second on team (with Bubba McDowell) in interceptions with four, tied for fourth in fumble recoveries with two, and tied for fifth in passes defensed with seven...All four interceptions came in successive games in weeks #12-15...First NFL start came in 47-17 opening-day win over Raiders (9/1)...In 42-14 besting of Broncos (10/6), blocked a Mike Horan punt on opening series that was recovered for TD by McDowell...Had a fumble recovery (forced by LB Lamar Lathon) and batted Dan Marino pass into hands of McDowell at Houston goal line in 17-13 road edging of Dolphins (10/20)...Got first NFL interception off Neil O'Donnell pass in 26-14 loss at Pittsburgh (11/24), then had pickoff and five tackles in following week's 13-6 loss to Philadelphia (12/2)...Notched an interception and a fumble recovery (forced by LB Al Smith) in 31-6 division-clinching win over Steelers (12/8)...As Houston won at Cleveland 17-14 (12/15), intercepted pass in fourth consecutive game to tie for second best such streak in team history (Pete Jaquess had 5 in 1964)...In regular season finale versus Giants (12/21), chipped in with career-best ten tackles (8, 2)...Started both playoff games and was fifth on club with nine tackles (6, 3) plus an ST solo...In 17-10 wild card win over Jets (12/29), had interception while also teaming with Smith for key tackle of Freeman McNeil on fourthand-inches on Oiler goal line...Had four tackles versus Jets and five hits plus a forced fumble in playoff loss at Denver (1/4/92)...1990: Played in all 16 games, seeing action on special teams and in some nickel packages...As DB, had just three tackles (1, 2), but ranked fourth on club with 13 special teams tackles (10, 3)...Made first NFL appearance at safety replacing Terry Kinard (thumb) in 24-10 win over Indianapolis (9/23)...Had pair of ST tackles against both 49ers (10/7) and Saints (10/21)...Had two tackles from safety spot in 35-23 win at Cleveland (11/18)...Had an ST solo in playoff loss at Cincinnati (1/6/91)...Had re-signed with Oilers (4/17) after Houston's developmental squad contract rights expired after '89 season... 1989: Spent season on Oilers' developmental squad...Drafted by Oilers in sixth round (156th overall) in 1989.

COLLEGE: Four-year West Virginia totals included 173 total tackles (118, 55), plus five interceptions (2 TDs), two fumble recoveries, and a forced fumble...As a **senior**, finished with 57 total stops (44, 13) and a career-high three pick-offs while serving as Mountaineers' co-captain...Honors included NEA First Team All-America, College and Pro Football Newsweekly Second Team All-America, AP Honorable Mention All-America, and First Team All-East Independent...Won WVU's "Gridiron Gladiator Award" along with '89 Oiler draft choice Brian Smider...Helped Mountaineers finish as nation's 13th best pass defense (146.9 yds. per game)...Returned an interception 56 yards for TD versus Maryland...Had season-high 13 tackles against East Carolina and also notched 11 plus a pass theft in game with Rutgers...Shifted from strong safety to free safety for Fiesta Bowl against Notre Dame...In junior campaign, racked up career-bests in solos (56), assists (27), total tackles (83), and tackles for losses (5) while starting every game at SS...Set a WVU home record with 84-yard interception return for TD versus East Carolina... As a sophomore, saw action in nine games with one start, finishing with 18 tackles (10, 8)...In freshman season of 1985, was a top special teamer for WVU...Ended up with 15 tackles (8, 7), an interception and a blocked kick...Was redshirted in 1984...Holds B.S. in sports management.

PERSONAL: Married to Mary (5/7/88), couple now lives year-round in Missouri City with sons Joseph (7/26/90) and Anthony (1/20/94), and daughter Gabrielle (10/30/91)...Received B.S. degree during past off-season...Has worked as a volunteer at a children's hospital and also donates time to Ronald McDonald House...Hobbies include playing golf and spending time with his children...Lists favorite movie as "Scent of a Woman," favorite TV show as "Knots Landing," and favorite book as "Wise Guy"...Enjoys listening to Bobbie Brown...Attended Berwick (Pa.) High School, lettering in football, track, baseball, and basketball...Was All-America selection as QB and DB in H.S....Full name is Joseph John Orlando, born April 3, 1966 in Berwick, Pennsylvania.

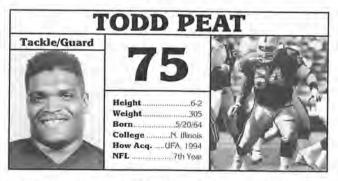
		N	FL S	TATI	STICS				
YEAR	TEAM	G-S	TACK.	ASST.	TOTAL.		FUM.		YDS
1990	Houston	16-0	11	5	16	0	0	0	0
1991	Houston	16-16	38	21	59	2	0	4	18
1992	Houston	6-1	3	3	6	0	0	Ô	0
1993	Houston	16-3	20	5	25	0	0	3	68
	AR TOTAL	554-20 5-3	72 17	34 5	106 22	2	0	7	86

ADDITIONAL STATS

Passes Defensed: 7 in 1991, 2 in 1992, 5 in 1993 for total of 14 (p-total of 2)

Touchdown: 38-yd. interception ret. vs. Pittsburgh 12/19/93

Blocked Punt: vs. Denver 10/6/91



1993: Agreed to terms with the Oilers as an unrestricted free agent (Raiders) this past off-season (6/23/94)...Experienced lineman who saw action in all 16 games for the Raiders...Played reserve role for Pro Bowlers, LG Steve Wisniewski and RG Max Montoya...Also participated on special teams...Played in both playoff games for the Raiders.

PRO: Versatile offensive lineman with experience, size, and quickness...Has play guard, center, and tackle during career..Played three seasons with the Raiders (missed the 1991 campaign due to injury), appearing in 48 games with nine starts...Began career with Cardinals, starting in 27 of 31 games between 1987-89...1992: Re-signed by the Raiders (2/4) and capped off comeback from prior season by making seven starts at right guard with another at left tackle...Overall, appeared in all 16 regular season games with eight starts...Saw action at guard, center, tackle, and on special teams...1991: Did not play after suffering pre-season injury...Was released by Raiders (8/20)...1990: Signed by Raiders to a free agent contract during off-season

(3/8)...Saw action in all 16 games with one start, being utilized as a reserve lineman...Also saw action in short yardage and goal line situations, as well as on special teams...In 38-24 loss to Buffalo (10/7), started as an extra tight end on the Raider line...Appeared in both of Los Angeles' post-season contests...1989: Started four games at guard for Cardinals before being released (10/6)...Picked up off waivers by Buffalo (10/9) but was released two days later (10/11)...1988: Was a full-time starter in second season, starting in all 15 games played...Missed a game at mid-season with injury...1987: Appeared in 12 non-strike games as a rookie, staring the last eight at guard...Named to All-Rookie team for outstanding play...Drafted by Cardinals in 11th round (285th overall) in 1987.

COLLEGE: Had outstanding four-year career at Northern Illinois...Became first player in team's history to gain All-America recognition in three seasons...Started 42 of 45 games played in...As a senior, honors included AP Third Team All-America...Led team with an 88% blocking grade...Had standout performance against Miami DT Jerome Brown...Junior accolades included AP Honorable Mention All-America and All-Mid American Conference first team...Also won Offensive Lineman of the Week honors versus Bowling Green, Ohio University, and Central Michigan...Utilized as a fullback in the Ohio (J. game...Named All-MAC first team and All-America honorable mention as a sophomore...Started entire season at right guard...As a freshman, was All-MAC second team and became only the third first-year man in school history to receive that honor...Majored in sociology.

PERSONAL: Married, couple resides in Phoenix, Arizona with one son...All-State and two-time All-Big 12 Conference pick at Central (Champaign, Ill.) High School...In addition to football, lettered in track and baseball...Full name is Marion Todd Peat, born May 20, 1964 in Champaign, Illinois.

NFL STATISTICS

GAMES/STARTS: 1987: 12/8, 1988: 15/15, 1989: 4/4, 1990: 16/I, 1991: DNP, 1992: 16/8, 1993: 16/0. 6-YEAR TOTALS: 79/36 (P-4/0)

BUCKY RICHARDSON



7





1993: Despite status as third-string QB, remains one of Oilers' most popular players...Intense competitor, began season as special teamer and holder because of overwhelming desire to get in games but plan was scrapped following ankle injury in opener...Played just in season's first and last games...Was the "dressed third quarterback" in all other games except 28-12 win over Bengals (10/24, active but DNP)...Became only quarterback in NFL playing on special teams kickoff and punt teams in season-opening loss at New Orleans (9/5) but suffered sprained ankle in fourth quarter...With Warren Moon sidelined (ribs/back), replaced Cody Carlson at QB in fourth quarter of regular season finale 24-0 shutout of Jets...In only action of season at quar-

terback, completed three of four passes for 55 yards...Led team on 88-yard TD drive with first NFL completion coming on 34-yarder to WR Ernest Givins...Also rushed twice for nine yards.

PRO: Exceptional athlete with great competitiveness and leadership ability...Skills as QB have dramatically improved since Houston arrival...1992: Earned spot on roster with impressive performance in pre-season...Uniquely versatile player, was initially slated to get training camp look at quarterback, running back, defensive back, and on special teams...However, limited availability of quarterbacks in training camp forced concentration on just one position...ln pre-season, completed 14 of 17 passes (82.4%) for 187 yards, one TD, and no interceptions...Led Oilers to winning TDs in successive pre-season games...Guided team on 75-yard fourth quarter drive and scored game-winner on one-yard run in 17-7 win at Detroit (8/8)...In 17-16 triumph at Dallas (8/15), entered game with 1:42 remaining and marched team 72 yards in six plays that included game-winning 22yard pass to WR Wade Hopkins...That series featured much-publicized left-handed completion that kept drive alive...In regular season, appeared in seven games, primarily on special teams...Had one rush for -1 yard...Was on two-man inactive list for season's first five games...First regular season action came on kickoff return team in 27-21 loss at Denver (10/18)...With injury to Warren Moon, became backup QB and was taken off special teams for regular season's final six contests...Took first snap as QB in last play of 24-7 Monday night win over Bears (12/7)...In 27-3 beating of Bills (12/27), took final four snaps but did not attempt a pass...Was on two-man inactive list for playoff loss at Buffalo (1/3/93)...Drafted by Oilers in eighth round (220th overall) in 1992.

COLLEGE: Four-year Aggie statistics included 196 completions (6th in school history) in 405 attempts (5th, 48.4%) for 3039 yards, 14 touchdowns, and 23 interceptions...Also rushed 370 times for 2095 yards (5.7 avg.) with 30 TDs (4th in school history)...Owns Southwest Conference record for rushing yards by a QB...With 5134 all-purpose yards, ranks fourth in that category on A&M's all-time list...In bowl games, connected on 11 of 20 throws for 218 yards and one TD while rushing 25 times for 215 yards and four TDs...As a senior, was named to several All-America teams and was named college football's Most Inspirational Player by one outlet...Was also consensus First Team All-SWC and placed tenth in Heisman Trophy voting...Played in East-West Shrine Game and Japan Bowl...Completed 79 of 156 passes (50.6%) for 1492 yards, eight TDs, and ten interceptions while also rushing 103 times for 448 yards and ten scores...Suffered foot sprain early in season-opener against Louisiana State and missed following contest versus Tulsa...Ran for 76 yards and three touchdowns in 37-14 win over Texas Tech...In 34-12 victory over Baylor, ran for two scores and caught a 38-yard TD pass on a flea-flicker to earn SWC Offensive Player of the Week honors...Threw for 231 yards and ran 18 times for 128 more with two TDs in 38-21 triumph over Rice...Top passing game of season came with 16 of 25 effort for 321 yards and pair of touchdowns (plus two rushing TDs) in 44-7 rout of TCU...Threw for three scores in 65-6 beating of SMU...Regained starting QB job in sixth game of **junior** campaign, finishing with 59 completions in 116 tries (50.9%) for 847 yards, four TDs, and eight pick-offs...Also gained 670 yards rushing on 97 carries (6.9 avg.) with eight scores...Passed for two scores and ran for two more in 28-24 edging of Texas Tech...As Aggies gained 680 yards in 65-14 Holiday Bowl win over BYU, passed for 203 yards (1 TD), ran for 119 more (2 TDs), and caught a 22-yard TD pass...Was redshirted in 1989 due to knee rehabilitation...Started first nine games as a sophomore and was accurate on 42 of 88 passes for 544 yards, one TD, and five pickoffs while running for 554 yards on 108 totes with nine scores...Suffered season-ending knee injury in game #10 against Texas and underwent reconstructive surgery (redshirted in 1989)...Rushed for pair of TDs in win over Texas Tech, and gained over 90 yards running in three other games...Was selected SWC Newcomer of the Year as a **freshman**, starting five contests and completing 16 of 45 passes for 156 yards and a score...Also ran for 423 yards on 62 carries (6.8 avg.) with three TDs...In first college game, ran for 102 yards on just five attempts including an 82-yard run in victory over Southern Mississippi...Was named MVP of 35-10 Cotton Bowl win over Notre Dame after running for 96 yards and two touchdowns...Holds B.S. in kinesiology.

PERSONAL: Lives year-round in Bellaire...Hobbies include golf and water skiing...So popular in Texas, Oilers held post-draft press conference for him (despite eighth round selection) due to media demand...Lists favorite movie as "Basic Instinct," favorite TV show as "Rescue 911," and favorite book as "Willie" (biography of Willie Nelson)...Enjoys listening to Sting...Attended Broadmoor High School in Baton Rouge, lettering in football, baseball, and basketball...Was First Team All-State football selection and also played on state championship basketball team...Legal name is John Powell Richardson, but was nicknamed Bucky by little league baseball coach...Born February 7, 1969 in Baton Rouge, Louisiana.

NFL STATISTICS											
YEAR	TEAM	G-S	ATT.	сомр	YDS	PCT.	TD	INT	LG	TKLD	QB RAT.
1992	Houston	7-0	0	0	0	0	0	0	0	1/7	-1.0
1993	Houston	2-0	4	3	55	75.0	0	0	34	1/8	116.7
2-YR.	TOTALS	9-0	4	3	55	75.0	0	0	34	2/15	116.7

ADDITIONAL STATS

Rushing: 1 for -1 yd. in 1992, 2 for 9 yds., 4.5 avg., long 11 in 1993 for total of 3 for 8 yds., 2.7 avg., long 11

TI	M ROBE	RTS
Def. Tackle	60	
	00	
但到	Height	
3	College Southern Miss.	
	NFL	

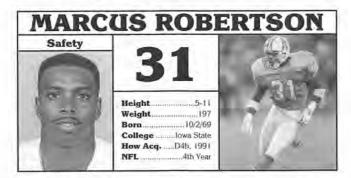
1993: Reserve defensive tackle who played in six games but did not register any statistics...Besides spot duty at DT, also played on FG and PAT units...Saw action against Saints (9/5), Chiefs (9/12), Chargers (9/19), Bengals (11/14), Browns (11/21), and Steelers (11/28)...Was on inactive list for all other games except for win at New England (10/17, dressed but DNP)...Spent playoff loss to Chiefs (1/16/94) on inactive list.

PRO: Big, strong player who excels in stopping the run... **1992:** Showed tremendous potential in training camp to earn roster spot...Did not see action until regular season's final six games...Was on two-man inactive list for games #2-6 and #10, and dressed but did not play in games #1 and #7-9...First NFL action came in short yardage situations in 19-16 loss at Miami (11/22)...Got only tackle of season in 17-14 win at Cleveland (12/20)...Played in short yardage situations and on special teams in playoff loss at Buffalo (1/3/93)...Drafted by Oilers with third of three fifth round picks (136th overall) in 1992.

COLLEGE: Four-year statistics for Golden Eagles included 156 total tackles (93, 63), and nine sacks...As a **senior**, contributed careerhigh 55 tackles (32, 23) plus five sacks...Played in Senior Bowl...Top tackle game of campaign came with 12 plus a sack against Tulsa...**Junior** totals showed 46 hits (26, 20) including ten for losses, plus four sacks...Started for most of the season at LDT...Credited with pair of sacks in 16-7 win over East Carolina...High tackle game came with seven against both Georgia and Auburn...Had 30 tackles (19, 11) as a **sophomore** with a season-high of five against Tulane...Played in nine games as a **freshman** with 15 stops including five versus Louisville...Was redshirted as incoming freshman...Holds B.S. in criminal justice.

PERSONAL: Single, splits off-season between Houston and Rex, Georgia...Plans on obtaining master's degree...Hobbies include reading, swimming, and playing chess...Lists favorite movie as "Lethal Weapon," favorite TV show as "A Different World," and favorite book as "The Color Purple"...Enjoys listening to Vanessa Williams...Attended Therrell High School in Atlanta, lettering in football (captain)...Full name is Timothy Roberts, born April 14, 1969 in Atlanta, Georgia.

	NFL STATISTICS									
YEAR TEAM	G-S	TACK.	ASST.	TOTAL						
1992 Houston	6-0	- 1	0	1						
1993 Houston	6-0	0	0	0						
2-YEAR TOTALS	12-0	1	0	1						
PLAYOFFS	1-0	0	0	0						



1993: In third NFL season, emerged as one of top safeties in AFC...Enjoyed super season for Oilers before suffering season-ending knee injury versus Browns (12/12)...Ruptured patella tendon in that game and was placed on injured reserve (12/30)...Received numerous post-season honors including First Team All-Pro selection by AP and The Sporting News plus Second Team All-Pro from College and Pro Football Newsweekly...Also was named First Team All-AFC by UPI...Started 13 games at FS and was second on club in tackles with 82 (62, 20 plus 1 on ST)... After getting just one interception in previous two seasons combined, led team with seven pickoffs (T-4th AFC, T-4th NFL)...Major factor in Oilers leading NFL in interceptions with 26...Also tied for club lead in fumble recoveries with three, had pair of forced fumbles, and 12 passes defensed...Led team in total tackles twice and in solos twice... Was two-time AFC Defensive Player of the Week winner...In season-opening loss at New Orleans (9/5), tied career best with team-leading ten tackles and also returned recovered fumble by FB Lorenzo Neal (forced by CB Cris Dishman) 80 yards for first career touchdown...Earned AFC Defensive Player of the Week honors after intercepting two passes (resulted in 10 points) to go with five tackles in 30-0 shutout of Chiefs (9/12)... Was club leader in total tackles (8) and solos (7) in loss at San Diego (9/19)...In loss at Buffalo (10/11), notched eight total hits plus a fumble recovery...Contributed eight tackles and picked off fourth quarter Scott Secules pass to seal 28-14 triumph at New England (10/17)...Had spectacular performance in 27-20 victory at Cleveland (11/21) with three interceptions (2nd career multi-int. game) to again earn AFC Defensive Player of the Week...Those three 'picks' tied a club record (done 6 times) and marked first time in 22 years that an Oiler had accomplished that feat (Willie Alexander vs. Raiders 11/14/71)...Had career-best 69-yard return on one of those three interceptions which signaled longest by an Oiler in six years (Eugene Seale's 73-yarder vs. Broncos 10/4/87)...In Houston's 33-17 defeat of Atlanta (12/5), collected six stops, forced a fumble, and made diving interception in end zone to prevent a TD.

PRO: One of the top "up-and-coming" defensive players in AFC...Talented player with good speed, agility, and toughness...1992: In just second NFL season, became starter at free safety following knee injury to Bo Orlando...At various times, also saw limited action at strong safety...Ended up playing in all 16 games and started final 14 while finishing fifth on team (3rd among DBs) with 71 tackles (39, 32)...Also added eight special teams hits (5, 3)...Other season stats included first career interception and six passes defensed...Began season wearing special cast to protect broken hand...In 23-20 OT win over Chiefs (9/20), made first career start and had personal-best ten tackles (5, 5)...Collected first career interception (27-yd. return) off Boomer Esiason pass in 38-24 win at Cincinnati (10/11)...Shared team tackle lead (with DT Jeff Alm) with eight in 21-20 loss at Pittsburgh (11/1)...Paced team with ten tackles in regular season-ending 27-3 rout of Bills (12/27)...Got first playoff start in loss at Buffalo (1/3/93) and had six stops plus a special teams tackle...1991: As a rookie got significant playing time as special teamer and defensive back in all of team's situational packages...Appeared in all 16 games and recorded 25 solos and five assists, plus three solos on special teams...Other statistics included a QB sack and two passes defensed...In some specialty alignments, actually played linebacker for Oilers...In 24-20 loss at New England (9/22), racked up four solos and first career sack (on Hugh Millen)...Had season-best five solos in 16-13 OT loss at Washington (11/3)...Saw action in both playoff games and ranked tenth on club with six solos (plus an ST solo)...Had two solos in wild card win over Jets (12/29) and four in divisional loss at Denver (1/4/92)...Drafted by Oilers with second of two fourth round picks (102nd overall) in 1991.

COLLEGE: Four-year totals at lowa State included 257 total hits (155, 102), six interceptions, 22 passes defensed, nine forced fumbles, and five fumble recoveries...Also had 48 punt returns for 267 yards (5.6 avg.)...As a **senior**, despite missing final three games due to broken leg, still earned Honorable Mention All-America and Second Team All-Big Eight honors...As team captain, had 47 tackles (30, 17), three forced fumbles, and a pick-off...Had a forced fumble and a fumble recovery against both Kansas and Northern Iowa...Earned First Team All-Big Eight accolades as starting junior at LCB...Stats showed career highs in total tackles (89, 2nd on team), solos (56), assists (33), and passes defensed (11) to go with three forced furnbles...Had 11 tackles and forced a fumble in game with lowa and had matching number of hits versus Oklahoma...In sophomore season, was selected Honorable Mention All-Big Eight by league coaches...Started every game at left corner and had 70 tackles (41, 29) and led team with personal-high three pick-offs...Had season best nine tackles plus an interception against Colorado...Became a starter during freshman year and had 51 tackles (28, 23) plus ten PRs for 67 yards...Had season-high eight tackles and first collegiate pick-off versus Nebraska...Was also member of ISU's indoor track team...Majored in industrial engineering.

PERSONAL: Married to Holly (6/27/92), couple splits off-season between Houston and Altadena, California...While in school, did work for Iowa Special Olympics...Hobbies include fishing and going to

movies...Lists favorite movie as "Lethal Weapon 2," favorite TV show as "A Different World," and favorite book as the biography of Malcolm X...Enjoys listening to Luther Vandross, Anita Baker, and Ice Cube...Attended Muír High School in Pasadena, lettering in football, track, basketball, and baseball...Was a member of 400-meter relay team that won California championship in state record time...Full name is Marcus Aaron Robertson, born October 2, 1969 in Pasadena, California.

			NFL	STAT	FISTI	CS				
							FUM			QB
YEAR	TEAM	G-S	TACK.	ASST.	TOTAL	REC.	FOR.	INT	YDS	.SACH
1991	Houston	16-0	28	5	33	0	0	0	0	- 1
1992	Houston	16-14	44	35	79	0	0	1	27	0
1993	Houston	13-13	63	20	83	3	2	7	137	0
3-YR.	TOTALS	45-27	135	60	195	3	2	8	164	1
PLAY	OFFS	3-1	11	3	14	0	0	0	0	0

ADDITIONAL STATS

Passes Defensed: 2 in 1991, 6 in 1992, 12 in 1993 for total of 20 Touchdown: 80 yd. fumble ret. vs. New Orleans 9/5/93

1993: Has been a starter in both NFL seasons...Last year, played in all 16 games with 15 starts at LLB...Ended up sixth on team with 57 tackles (42, 15) while adding seven special teams hits...Also had a sack, three passes defensed, and a blocked field goal...Had season-best eight tackles plus only sack in season-opening loss at New Orleans (9/5)...Chipped in with seven tackles as LB and also paced club with three ST hits in loss at Buffalo (10/11)...For only time of season, did not start in 23-3 triumph over Pittsburgh (11/28), thus snapping consecutive starts streak at 16...In Christmas Day 10-7 victory at San Francisco, contributed five tackles while also getting first blocked field goal of career (Mike Cofer's 24-yd. attempt)...Had five tackles in post-season loss to Kansas City (1/16/94).

PRO: Smart, instinctive player with outstanding agility...1992: Oilers' second round draft choice who was club's only rookie starter...At season's end, was one of only four NFL rookies starting at linebacker with others including Dallas' Robert Jones, Cincinnati's Ricardo McDonald, and Detroit's Tracy Scroggins...Earned College and Pro Football Newsweekly First Team All-Rookie honors...Played all 16 games with 11 starts at RLB...Ranked seventh on team with 54 tackles (33, 21) while also finishing sixth in special teams hits with ten (6, 4)...Also had one sack and pair of pass breakups...Saw significant action in season-opening 29-24 loss to Pittsburgh (9/6) due to ejection of Rick Graf...Assumed Johnny Meads' starting RLB spot with first career start in 38-24 triumph at Cincinnati (10/11)...Got first career sack in 24-7 Monday night besting of Bears (12/7)...In 16-14 loss to Green Bay (12/13), led team with career-best ten tackles (6, 4)...Had most important tackle of season with stop of Kevin Mack for no gain on

clutch third-and-two play with two minutes remaining in 17-14 win at Cleveland...Notched eight tackles and a pass defensed in 27-3 win over Bills (12/27), then had three tackles in first playoff start at Buffalo (1/3/93)...Drafted by Oilers in second round (50th overall) in 1992.

COLLEGE: Originally, attended Alabama State on an academic scholarship, was shifted to linebacker after playing on the offensive line as a walk-on freshman...Three-year LB totals included 233 total tackles (128, 105), 11 QB sacks, ten passes defensed, two fumble recoveries, and an interception... As a senior, was First Team All-Southwestern Athletic Conference selection while also being named SWAC Defensive Player of the Year...Also was AP 1-AA First Team All-America and Sheridan Black College First Team All-America pick...Contributed 77 total tackles (33, 44) to go with career-high 6.5 sacks...Also had a fumble recovery and two pass break-ups...Leader of run defense that ranked sixth in nation in Division 1-AA (104.1)...Racked up regular season-best 12 tackles in season-opening 28-27 win over Jackson State...Notched 11 stops including pair of sacks in 22-19 edging of Troy State...Helped defense limit Prairie View A&M to 69 total yards (-12 rushing) in 92-0 victory...Chipped in with ten hits for Hornets in Heritage Bowl victory...Greatly improved stock with outstanding all-star game play...Had 16 tackles and a forced fumble in Blue-Gray game, then registered eight hits in East-West Shrine Game...Junior honors included AP First Team All-America, Sheridan Black College Defensive Player of the Year, SWAC Defensive Player of the Year, and First Team All-SWAC...Was also SWAC All-Academic choice with 3.53 GPA...Statistically, led team with personal-high 89 tackles (46, 43) to go with 3.5 sacks, five passes defensed, and an interception...In season-opener versus Samford, had 13 tackles (12 solos), then had ten (along with sack and interception) versus Mississippi Valley...Sophomore season marked first as an LB, earning Second Team All-SWAC accolades...Totaled 67 tackles (49, 18), a sack, and three passes defensed...Top tackle game of campaign came with 12 versus Alcorn State...As a freshman walkon, started at offensive tackle but also saw action at guard and center...Credited with four knockdown blocks...Holds B.S. in chemistry.

PERSONAL: Single, lives year-round in Houston...Father Eddie Sr. is an events and facilities coordinator at Superdome...Donates considerable time to giving anti-drug and stay-in-school speeches to elementary and junior high students...Is also very active in Texas Southern University's Black Male Initiative Program...Hobbies include collecting football cards and tropical fish...Lists favorite movie as "Menace II Society," favorite TV show as "Sanford and Son," and favorite book as "The Color Purple"...Enjoys listening to Too Short...Attended Brother Martin High School in New Orleans, lettering in football and track...Was captain of football team and was named high school's Senior Athlete of the Year...Full name is Eddie Joseph Robinson, born April 13, 1970 in New Orleans, Louisiana.

		NFL	NFL STATISTICS								
YEAR	TEAM	G-S	TACK.	ASST.	TOTAL	QB SACK					
1992	Houston	16-11	39	25	64	1					
1993	Houston	16-15	46	18	64	1					
2-YEAR TOTALS PLAYOFFS		32-26 2-2	85 4	43 4	128 8	2					

ADDITIONAL STATS

Passes Defensed: 3 in 1993

SEAN SALISBURY



12

Height6-5	
Weight217	
Born3/9/63	
CollegeUSC	
How Acq UFA, 1994	
NFL	



1993: Signed by Oilers as unrestricted free agent (from Vikings) this past April 28...Played 11 games with four starts for Minnesota last season... Established personal NFL-bests for completions (115), attempts (195), and yards (1413)...Completed 59.0% of passes with nine touchdowns, six interceptions, and a QB rating of 84.0...Did not play in season's first three games... Four starts were consecutive versus Chargers, Broncos, Buccaneers, and Saints... Was outstanding in relief of injured Jim McMahon (shoulder) in 30-27 loss to Lions (10/31), completing 25 of 37 passes (67.6%) for 234 yards with two TDs and an interception...In following week's start versus San Diego (11/7), had first 300-yard game of NFL career (347) while also setting personal-bests for completions (29) and attempts (47)...Followed that game with career-high 366 yards passing in 26-23 victory at Denver (11/14)...Against Broncos, connected on 19 of 37 passes with pair of TDs and one pickoff... Thus became first Minnesota QB in eight years to produce back-to-back 300-yard games (Tommy Kramer, 1985)...Was 15 of 34 for 161 yards with a TD in game versus Tampa Bay (11/21)...In final start before McMahon's return, was accurate on 16 of 26 throws for 208 yards and pair of TDs in 17-14 loss to New Orleans...In reserve role in 37-20 win over Dallas (12/12), completed all seven passes for 61 yards and a touchdown... Twice relieved McMahon due to injuries in playoff loss to Giants (1/9/94) and completed three of nine passes for 47 yards.

PRO: A solid quarterback who possesses a strong arm and excellent leadership qualities...Is expected to back up Cody Carlson as Houston's QB...Joined Oilers after playing for Indianapolis (1987), Winnipeg of the CFL (1988-89), and Minnesota (1990-93)...1992: For Vikings, played ten games with four starts (3-1 as starter)...Completed 97 of 175 passes (55.4%) for 1203 yards, 12 TDs, and 13 interceptions...Had QB efficiency rating of 81.7...In 26-20 triumph over Buccaneers (9/20), threw first NFL touchdown pass (29 yds. to WR Cris Carter)...In first NFL start, engineered 31-17 road win over Rams (11/29) by completing 23 of 34 throws (67.6%) for 238 yards...Started in loss to Eagles (12/6), connecting on 12 of 23 passes for 122 vards...Was at QB for club's division-clinching 6-3 win at Pittsburgh (12/20)... As starter, enjoyed best performance of season in 27-7 victory over Green Bay (12/27) by completing 20 of 33 passes for 292 yards and two touchdowns...Started in 24-7 playoff loss to Washington (1/2/93) but completed just six of 20 tosses for 113 yards...1991: Was on the inactive list for all 16 games for Vikings...Led team in passing in pre-season by connecting on 28 of 48 (58.3%) for 420 yards and four TDs... 1990: Signed by Vikings as free agent (3/17)...Did not take a regular season snap for Minnesota...Served as third-string guarterback behind Wade Wilson and Rich Gannon...Was on active roster for 14 of 16 games (inactive vs. Giants 12/9 and Buccaneers 12/16)...1989: Played for Winnipeg Blue Bombers of CFL...Started 17 games and completed 293 of 595 passes (49.2%) for 4049 yards, 26 TDs, and 26 pickoffs...Was CFL's Eastern Division passing leader...1988: Following release by Colts (7/23), signed with Winnipeg (9/13)...In first season with Blue Bombers, connected on 100 of 202 passes (49.5%) for 1566 yards, 11 TDs, and five interceptions (QB rating of 83.5)...Became team's starter for final seven games and then led team to Grey Cup championship...**1987:** Was waived by Seattle on final cut-down (9/1) and was signed (10/14) as replacement player by Indianapolis during players' strike...Played in two games for Colts, completing eight of 12 passes (66.7%) for 68 yards (all stats in relief of Jack Trudeau vs. Bills 12/13)...Also relieved Trudeau in playoff loss at Cleveland (1/9/88) and was one of six for 15 yards...**1986:** Signed as free agent by Seattle (5/12)...Was on active roster for season's first seven games but did not play...Suffered shoulder injury and was placed on injured reserve (10/22) for remainder of season...Was originally a territorial draft choice of the USFL's New Jersey Generals.

COLLEGE: Actually played parts of five seasons at USC and ended tenure there as school's all-time leading QB in yards and completions (now ranks fourth)...During Trojan career, completed 346 of 602 passes (57.5%) for 4481 yards, 25 TDs, and 19 interceptions...Also rushed for four scores...Senior numbers in 1985 showed 98 completions in 172 attempts (57.0%) for 1180 yards, six TDs and four pickoffs...Started season's first eight games to become USC's first three-year starting QB in 14 years (Jimmy Jones 1969-71)...Was replaced by Rodney Peete for final four starts and suffered separated right (throwing) shoulder in regular season finale against Oregon...Top games of year featured 20 of 29 performance for 235 vards and pair of TDs versus Baylor and career-high 21 of 34 effort for 191 yards against Notre Dame...Senior season was actually 1984 but was granted additional season of eligibility after tearing knee cartilage early in Trojans' second game (vs. Arizona State)...In those '84 contests, was accurate on 15 of 25 passes (60.0%) for 212 yards, one TD, and no pickoffs...Enjoyed best season as junior, establishing personal bests for completions (142), attempts (248), yards (1882), and TDs (10)...Had five games with over 200 yards passing including high mark of 256 on 19 of 25 and three touchdowns against Washington State...Helped USC earn a tie versus Florida with TD pass to Timmie Ware with no time left on clock...Started first seven games of sophomore campaign before suffering ligament damage in right knee versus Arizona State...Completed 82 of 142 throws (57.7%) for 1062 yards, six TDs, and five interceptions...Best game came with 222 yards against Florida...Was backup QB as a **freshman**, completing nine of 15 passes (60.0%) for 145 yards, two TDs, and one pickoff...Holds B.A. in broadcasting.

PERSONAL: Married to Kimberly (8/26/88), couple lives in Scottsdale, Arizona with sons Dylan (9/28/91) and Dodge (9/6/93)...Is on the Board of Directors and is a part-owner of the Harlem Globetrotters...Charity-wise, is on the Board of Directors of "Operation Smile"...Has worked for Honeywell Corp. during Viking off-seasons...Trained this past off-season with Mac Newton who was credited with rehabilitating Bo Jackson following his hip surgery...Hobbies include reading, traveling, playing golf, and listening to music...Enjoys comedy, does excellent impersonations...Lists favorite movies as "Caddyshack" and "Jagged Edge," favorite TV show as "Cheers," and favorite books as "The Firm" and "All That Remain"...Enjoys listening to Elton John, Luther Vandross, and Toni Braxton...Teammate at USC was current Oiler Bruce Matthews...While in college, was intern in sports department of Los Angeles TV station...Has brother Brett who was Division II passing leader for Wayne State... Attended Orange Glen High School in Escondido, California, lettering in football, baseball, and basketball...Full name is Richard Sean Salisbury, born March 9, 1963 in Long Beach, California.

NFL STATISTICS PASSING

											QB
YEAR	TEAM	G-S	ATT.	COMP	YDS.	PCT.	TD	INT	LG	TKLD	RAT.
1986	Seattle	0-0	0	-0	0	0	0	0	0	0	0
1987	Indianapolis	2-0	12	-8	68	66.7	0	- 2	11	2/18	41.7
1990	Minnesota	0	0	0	0	0	0	0	0	0	0
1991	Minnesota	0	0	0	0	0	0	0	0	0	0
1992	Minnesota	10-4	175	97	1203	55.4	12	13	60t	15/116	81.7
1993	Minnesota	11-4	195	115	1413	59.0	9	6	55	12/77	84.0
6-YR.	TOTALS	23-8	382	220	2684	57.6	21	21	60t	29/211	80.7
PLAY	OFFS	3-1	35	10	175	28.6	0	3	42	4/38	12.2
				RU	SHIN	G					
TOTAL	TEAM		AT	-	VD	•	- 0	WC.		10	TT

		RU	ISHING			
YEAR	TEAM	ATT.	YDS.	AVG.	LG	TD
1986	Seattle	0	0	0	0	0
1987	Indianapolis	0	0	0	0	0
1990	Minnesota	0	D	0	0	0
1991	Minnesota	0	0	.0	0	0
1992	Minnesota	11	0	0	4	0
1993	Minnesota	10	-/1	-1	6	0
6-YEAR	TOTALS	21	-1	-1	6	0
PLAYO	FFS	1	0	0	0	0

			CFL	STAT PASS	127.7	CS				
YEAR	TEAM	G-S	ATT.	СОМР	YDS.	PCT.	TD	INT	LG	QB RAT.
1988	Winnipeg	7-7	202	100	1566	49.5	11	5	72	83.5
	Winnipeg	17-17	595	293	4049	49.2	26	26	94	67.8
2-YR.	TOTALS	24-24	797	393	5615	49.3	37	31	94	71.8
				RUSH	ING					
YEAR	TEA	M	ATT.		YDS.	A	IG.		LG	TD
1988	Win	nipeg	13		9		7		7	0
1989		nipeq	24		54		2.3		15	- 0
2-YE	AR TOTA		37		63		.7		15	0

WEBSTER SLAUGHTER



89



1993: Enjoyed one of most productive seasons of eight-year career before suffering season-ending knee injury at Pittsburgh (12/19)...Tore anterior cruciate and medial collateral ligaments in left knee while blocking for RB Gary Brown in that game...Underwent reconstructive surgery in Palo Alto, California (12/28) and was then placed on injured reserve (12/30)...Prior to that, had not missed a game due to injury since 1988...Despite injury, was still selected to second Pro Bowl (starter) but was unable to participate...Started 14 games at slot receiver in Oilers' "Run 'N Shoot" and led team with career-best 77 catches for 904 yards (11.7 avg.) plus five touchdowns...Led AFC in receiving for most of season but following injury

fell to sixth in AFC in receptions and ninth in yards...Paced team in receptions in club-best seven games and in receiving yards in team-best five contests...Had pair of 100-yard games and now has 17 for career...Led team in receptions in games #2-4 (6 vs. Chiefs 9/12, 7 vs. Chargers 9/19, 6 vs. Rams 9/26)...Played in 100th NFL game in 28-14 win at New England (10/17) and recorded highest reception total as an Oiler with nine that included pair of touchdowns (1st multi-TD game as an Oiler, 4th of career)...In 24-14 triumph over Seahawks (11/7), snared nine balls for 135 yards (1st 100-yard game for Houston) including three-yard score...Went over 400 career catches with team-best eight for 77 yards in 38-3 rout of Bengals (11/14), then went over 6000 career receiving yards in following week's 27-20 besting of Browns (11/21)...Produced eight snags for 108 yards including 25-yard TD and season-long 41-yarder in 33-17 victory over Atlanta (12/5).

PRO: Excellent route-runner with good hands, is considered one of top receivers in AFC...Spent first six NFL seasons with Cleveland Browns (1986-91) before signing with Oilers after being declared a free agent...Wrapped up Cleveland career in sixth place on team's alltime list for receptions (305) and receiving yards (4834)...Caught at least one pass in 83 of 84 games played for Browns and had at least two in 74 of 84...Has 17 career 100-yard games, (Cleveland record of 15 plus 2 for Houston)...Tied Gary Collins as Browns' record-holder for playoff TD catches with five...Selected to two Pro Bowls...1992: In one of season's most ballyhooed signings, inked with Oilers (9/29) after being one of four NFL veteran players declared as free agents by Minneapolis Judge David Doty (also Keith Jackson, Garin Veris, D.J. Dozier)...Signing came during "bye" week and played in first Houston game 12 days later...Overall, played in 12 games with nine starts at slot receiver in Oilers' "Run 'N Shoot" offense...Ranked fifth on club in receptions (39) and receiving yards (486), was first in average percatch (12.5), and fourth in TDs (4)...Also emerged as team's punt returner with 20 for 142 yards (7.1 avg.) while also rushing three times for 20 yards...Did not catch a ball in first game for Houston (at Cincinnati 10/11), thus ending streak of 49 straight games with a reception...First catch as an Oiler was 22-yarder from QB Warren Moon in 27-21 loss at Denver (10/18), then got first TD in Houston uniform on 36-yarder from Moon in following week's 26-10 beating of Bengals (10/25)...ln 21-20 loss at Pittsburgh (11/1), got first Houston start and snagged five balls for 71 yards and a score...In first game versus former Cleveland teammates (11/8), eclipsed 5000 career receiving yards while also getting TD catch in third straight game...In 24-21 Thanksgiving Day victory at Detroit (11/26), had regular season highs in catches (7) and yards (84) while also producing 20-yard punt return that was team's longest of season...Despite playing with broken bone in right hand, started at WR and collected eight catches for 73 yards and a TD plus one punt return for seven yards in playoff loss at Buffalo (1/3/93)...1991: Started all 16 games and led Browns for third year in a row with 64 receptions for 906 yards (3 100-yard games)...Following injury to Eric Metcalf, also served as punt returner for final eight games (17/112 yds.)...Got 25th career TD on 62-yard bomb from QB Bernie Kosar in season-opener against Dallas (9/1)...ln 14-13 edging of Bengals (9/15), caught game-high eight balls for 107 yards, then grabbed five passes for 107 yards in rematch at Cincinnati (11/3)...In season-ending loss at Pittsburgh (12/22), collected career-best 11 catches (T-2nd best in Cleveland annals) for 138 yards...1990: In 16 starts, produced team-leading 59 catches for 847 yards and four TDs...Also rushed five times for 29 yards...Slowed by season-long tendinitis in leg...In 30-29 squeaker over Denver (10/8), contributed seven catches for 123 yards including 43-yard TD while also having career-best 17-yard rush...Despite 35-23 loss to Oilers (11/18), contributed 104 yards on six receptions...Notched seven catches for 93 yards in loss to Rams (12/2)...In regular season finale, got six catches for 115 yards in loss at Cincinnati (12/30)...1989: Started all 16 games and posted career highs in receptions (65, 7th

AFC), yards (1236, 3rd AFC), and average per-catch (19.0)...Yardage total bettered Paul Warfield's club record of 1067 in 1968...Honors included Pro Bowl berth (starter), AP Second Team All-Pro, and First Team All-AFC recognition from UPI and Football News...Also tied team mark with four 100-yard efforts...Produced three of NFL's ten longest touchdown catches in '89 (97, 80, 77 yds.)...In 51-0 opening day victory at Pittsburgh (9/10), was ejected from game along with Steeler CB Rod Woodson...Had first 100-yard effort of season with 106 yards on seven grabs in loss to Steelers (10/15)...In 27-7 Monday night win over Chicago (10/23), had eight receptions for 186 yards including team record 97-yard touchdown (also longest ever on MNF)...That marked second most productive receiving yards game in Cleveland history behind Ozzie Newsome's 191 (vs. Jets 10/14/84)...Recorded third straight 100-yard game with four snags for 184 yards and two TDs (80, 77 yds.) in 28-17 triumph over Oilers (10/29)...46.0-yard average in that game was team record...Was named AFC Offensive Player of the Month for October...Became third Brown to reach 1000 receiving yards (also Warfield, Newsome) in loss to Bengals (12/3)...Eclipsed Warfield's yardage mark with 152 on six catches in loss at Indianapolis (12/10)...Started both playoff games and totaled six catches for 150 yards and two TDs...In 34-30 postseason win over Buffalo (1/6/90), had three receptions for 114 yards and two TDs (52, 44 yds.)... 1988: Due to injury, started only eight games while catching 30 balls for 462 yards and three TDs...Missed seven games after suffering fractured forearm in 19-3 victory over Eagles (10/16)...Placed on IR (10/21-12/12)...Upon return, played rest of season with pin inserted in forearm...Also sat out game versus Jets (9/11) due to hamstring injury incurred in previous week's game versus K.C....Had six catches for 136 yards and caught game-winning TD pass from QB Don Strock that gave Browns playoff berth in regular season-ending 28-23 triumph over Houston (12/18)...Against Oilers in playoffs the following week (12/24), started and had five catches for 58 yards and pair of touchdowns... 1987: For Browns, started all 12 non-strike games and paced team with 806 receiving yards (7th AFC) on 47 catches (17.1 avg.) and career-best seven TDs (T-3rd AFC)...Caught at least two passes in every game...Got 119 receiving yards in 38-24 win over Bengals (12/13), then followed that up with 115 yards in 24-14 clipping of Raiders (12/20)...Started both playoff games, collecting five receptions for 67 yards and one TD...In 38-33 loss to Denver in AFC Championship Game, had four catches for 53 yards and a TD...1986: As a rookie, immediately won starting job and started all 16 games for Cleveland...Season totals showed 40 receptions (3rd on team) for 577 yards and four touchdowns...Got first career 100-yard game with six snags for 134 yards including 36-yard game-winning score in 37-31 OT win versus Steelers (11/23)...Was starter for both post-season games and totaled seven receptions for 106 yards...In 23-20 double OT playoff win over Jets (1/3/87), caught six balls for 86 yards including 37-yarder with 18 seconds left in fourth quarter that set up tying FG...Drafted by Browns in second round (43rd overall, 3rd WR behind Cincinnati's Tim McGee and Houston's Ernest Givins) in 1986...With first round choice dealt to Bills as part of Kosar deal, was actually Cleveland's top pick.

COLLEGE: Had outstanding two-year career at San Diego State after transferring from Delta (Cal.) College...Totals at SDSU included 122 receptions for 1647 yards (13.5 avg.) and 13 TDs...As a **senior**, ranked fourth in NCAA with 82 catches for 1071 yards (13.1 avg.), and was tenth in NCAA in total yards with 1754...Also added ten touchdowns and had seven 100-yard games...Returned 19 kickoffs for 413 yards (21.9 avg.) and 29 punts for 270 yards (9.3 avg.)...Honors included AP and Football News Second Team All-America as well as First Team All-WAC...Was selected to play in East-West Shrine Game...Led conference in receptions and all-purpose yards...Top performances of season included 13 catches for 183 yards against New Mexico, 15 for 168 versus Oregon, and 13 for 116 in game with UCLA...**Junior** totals showed 40 snags for 576 yards (14.4 avg.) and

three TDs...In **sophomore** campaign at Delta, caught 43 balls for 841 yards and ten touchdowns to earn First Team All-California JuCo honors...As a **freshman**, had 22 catches for 487 yards...Majored in criminal justice.

PERSONAL: Single, spends off-season in Stockton, California... Hobbies include singing and playing the saxophone...Has donated considerable time to disabled veterans and United Negro College Fund...One of seven children, was 14 when father died...Has half-brother, Joe Little, who was a free agent in Oilers' 1993 training camp...Attended Franklin High School in Stockton, lettering in foot-ball, basketball, and track...Actually did not play football until senior year of H.S....At 148 lbs. as high school senior, only scholarship offer came from Delta...Noted saxophonist, H.S. jazz band was ranked number one in country...Full name is Webster M. Slaughter, born October 19, 1964 in Stockton, California.

		NFL	STATI	STICS	3		
YEAR	TEAM	G-S	NO.	YDS.	AVG.	LG	TD
1986	Cleveland	16-16	40	577	14.4	47t	4
1987	Cleveland	12-12	47	806	17.1	54t	7
1988	Cleveland	8-8	30	462	15.4	41	3
1989	Cleveland	16-16	65	1236	19.0	971	6
1990	Cleveland	16-16	59	847	14.1	50	4
1991	Cleveland	16-16	64	906	14.2	62t	3
1992	Houston	12-9	39	486	12.5	36t	4
1993	Houston	14-14	77	904	11.7	41	5
8-YR	TOTALS	110-107	421	6224	14.8	97t	36
PLAY	OFFS	8-8	31	454	14.6	52t	6

ADDITIONAL STATS

Rushing: 1 for 1 yd. in 1986; 5 for 29 yds., 5.8 avg., long 17 in 1990; 3 for 20 yds., 6.7 avg., long 10 in 1992 for total of 9 for 50 yds., 5.6 avg., long 17 Punt Returns: 1 for 2 yds. in 1986: 17 for 112 yds., 3 FC, 6.6 avg., long 17 in 1991; 20 for 142 yds., 8 FC, 7.1 avg., long 20 in 1992 for total of 38 for 256 yds., 11 FC, 6.7 avg., long 20 (p-total of 1 for 7 yds.)

AL SMITH								
Linebacker	54 Height							
	How Acq. D6a, 1987 NFL 8th Year	9 1						

1993: An unrestricted free agent, elected to re-sign with Oilers this past spring (5/17)...For fifth time in seven-year career, led Oilers in tackles...Started all 16 games at MLB for third consecutive season and finished with 95 tackles (67, 28)...Was a first alternate for Pro Bowl after being selected as starter in previous two campaigns...Led Oilers in total tackles in team-best seven games while pacing club in solos in five contests...Helped Oilers finished with top-ranked run defense in NFL (79.6 yds. per game) while also having not permitted a 100-yard rusher in league-best 24 games...Paced Oilers with season-high ten tackles for 25th career double-digit tackle effort in loss to Rams (9/26)...That began streak of four straight games as Oilers' tackle leader...Racked up nine total hits in each of next three games as Houston lost at Buffalo (10/11) but defeated New England (10/17)

and Cincinnati (10/24)...Went over 700 career tackles in 38-3 rout of Bengals (11/14)...Started at MLB in playoff loss to Kansas City (1/16/94) and produced seven stops.

PRO: A two-time Pro Bowler, remains established as one of top middle linebackers in NFL...Solid player with uncanny knack for being around ball... Has finished among team's top three tacklers in all seven pro seasons and has been the leader on five occasions... Has gone over the 100-tackle mark four times in career...Entering 1994, consecutive starts streak stands at 48 (4th on club)...1992: Had another outstanding season for Oilers, earning second straight starting spot in Pro Bowl...Other honors included AP First Team All-Pro; Second Team All-Pro accolades from NEA and College and Pro Football Newsweekly; and Pro Football Weekly First Team All-AFC...Started all 16 games at middle linebacker and led team with 120 tackles (68, 52) while adding an interception, a sack, two ST tackles, and two pass breakups...In individual games, led Oilers in total tackles a team-best seven times and in solos in a team-best six games...Helped spearhead defense's 27-0 shutout of Chargers (9/27) with 13 tackles, then had ten stops in 26-10 defeat of Bengals (10/25)...Got second interception of career but fumbled following 26-yard return in 21-20 loss at Pittsburgh (11/1)...Matched season-high with 13 tackles in 24-7 Monday night victory over Chicago (12/7)...Recorded just third career sack to go with eight tackles in 16-14 loss to Packers (12/13)...Started at MLB in playoff loss at Buffalo (1/3/93) and led team with seven tackles (4, 3) and a pass defensed. 1991: Finally got deserved post-season recognition...Earned starting middle linebacker spot for AFC in Pro Bowl with other honors that included First Team All-Pro accolades from PFWA and Pro Football Weekly; Second Team All-NFL by College and Pro Football Newsweekly; and First Team All-AFC from UPI, Pro Football Weekly, and Football News...Was the Oilers' leading tackler with personal-best 143 (99, 44) while also adding three special teams tackles (2, 1)...Also chalked up first NFL interception and touchdown, a sack, a fumble recovery, two forced fumbles, and six passes defensed...In individual games, led or tied for team lead in total tackles in amazing 13 of 16 contests, and was club leader in solo tackles ten times...In 47-17 opening-day win over Raiders (9/1), got first career interception off Vince Evans pass...Led team in tackles in each of season's first four games including 11 in Monday night win over Chiefs (9/16) and 13 (plus a sack) in loss at New England (9/22)...Notched 12 tackles as Oilers limited Browns to 52 yards rushing on 23 tries in 28-24 Houston win (11/17)...Paced team with ten hits versus Pittsburgh (11/24) and 12 in following game with Philadelphia (12/2)...ln 31-6 division-clinching victory over Steelers (12/8), forced a fumble (recovered by S Bo Orlando) and also returned a recovered fumble (forced by LB Lamar Lathon) 70 yards for first NFL TD...Racked up 11 and 13 tackles respectively in regular season's final two games versus Browns (12/15) and Giants (12/21)...Started both playoff games and finished second on club with 15 total tackles (12, 3)...In 17-10 wild card win over Jets (12/29), teamed with Orlando for key fourth-and-inches goal-line stop of Freeman McNeil...Had off-season arthroscope on right knee to repair lateral meniscus tear (2/11/92)...1990: Started at MLB in 15 of 16 games (missed 1 due to thumb injury)...In team's shift from 3-4 to 4-3 defense, anticipated battle with John Grimsley for starting MLB spot never materialized due to Grimsley's holdout...Led team in total tackles with 101 (75, 26) plus three ST tackles to go with career-best three forced fumbles...ln individual games, was Oilers' total tackle leader in team-best seven games and solo leader in team-best six...Had outstanding game with 13 stops in 24-21 loss to San Francisco (10/7)...In following week's 48-17 besting of Bengals (10/14), racked up 14 tackles (tied careerhigh), forced a fumble, and got first NFL sack (on Boomer Esiason)...Again had double-digit tackle efforts with 12 in 17-12 loss to Jets (10/28) and with 11 in 13-10 OT loss at Seattle (12/2)...In 27-10 victory at K.C. (12/16), suffered open dislocation of thumb and was replaced by Grimsley (Lamar Lathon moved to LLB)...Underwent

thumb surgery that night upon return to Houston...Despite injury, still started following game as Oilers lost 40-20 at Cincinnati (12/23)...Was on two-man inactive list for playoff-clincher against Pittsburgh (12/30) and saw limited action as reserve in post-season loss at Cincinnati (1/4/91)... 1989: After missing season-opener at Minnesota (9/10) due to toe injury, started remaining 15 games at RILB...Finished with 72 tackles (47, 25) while adding four ST sonotched two forced fumbles and a recovery...Forced a fumble and recovered one in 34-27 win at San Diego (9/17)...Had six tackles in a game on seven occasions...Top tackle effort of regular season came with seven in 20-17 victory over Buccaneers (12/10)...Credited with eight stops plus an ST hit in playoff loss to Pittsburgh (12/31)... 1988: Started all 16 games and was second on team with 96 tackles (57, 39) plus two ST tackles and three passes defensed...In loss to Jets (9/18), tied with Richard Johnson for team lead with nine stops, then had ten against Eagles (10/2)...In 25-17 win at Dallas (11/24), made key play with Oilers ahead 22-17 and 4:22 left in game, forcing and recovering Cornell Burbage's KO return on Cowboys' 15-yard line (led to Houston FG)...Despite loss at Cleveland (12/18), had season-best 13 total tackles which was second highest by an Oiler in '88 (Robert Lyles had 15 in same game)...Started both post-season contests and ranked fourth on team with nine tackles (6, 3)...1987: As a rookie, won starting job in training camp and played in all 12 non-strike games with 11 starts...Led team in tackles with 100 (44, club-high 56 assists)... Had seven double-digit tackle efforts...Had 11 stops including season-high eight solos in loss at Buffalo (9/20)...Notched 13 tackles against Cleveland (11/22) and season-best 14 versus Colts (11/29) and Steelers (12/20)...Did not start New Orleans game (12/6) due to toe injury...Started both playoff games and was fifth on club with eight tackles (5, 3)...Drafted by Oilers with first of two sixth round selections (147th overall) in 1987.

COLLEGE: Had three-year career at Utah State and was dominant linebacker in Pacific Coast Athletic Association for final two seasons...Began college career at Cal-Poly Pomona under Roman Gabriel before that school dropped football...Sat out 1983 season as redshirt after transferring to Utah State...Career statistics included 342 total tackles (141, 201), five forced fumbles, four fumble recoveries, three interceptions, 22 tackles for losses, four QB sacks and seven passes broken up...Enjoyed outstanding senior season, breaking own school record for tackles with conference-leading 166 (69, 97) including nine for losses plus three interceptions...Was named PCAA Defensive Player of the Year as well as earning First Team All-Conference honors...Was also selected to several All-America teams...Was Defensive Player of the Week against Kansas with 18 tackles and two interceptions...As a junior, eclipsed school tackle record previously held by brother Aaron, finishing with 138 (57, 81) and a career-best 11 for losses...Also had personal highs that season in sacks (2) and forced fumbles (3)...Was chosen First Team All-PCAA...Top 1985 performances included 18 tackles versus Utah, and 17 against Brigham Young and Cal State-Long Beach...Was a reserve in first Aggie season as a sophomore, finishing with 23 tackles in 122 plays...ln 1982 freshman campaign at Cal-Poly Pomona, played both ways as a linebacker and fullback, ending up with 15 tackles plus 34 yards rushing (15 att.) and three receptions for 15 yards (4 kickoff returns for 40 yds.)...Holds B.A. in sociology.

PERSONAL: Single, now lives year-round in Sugar Land, Texas...Has spent considerable time doing work for Big Brothers and Sisters of America, "Just Say No to Drugs," and Drug Enforcement Agency...In 1992, donated money for each tackle to research fund at Houston's Hermann Hospital for Women...Hobbies include racquetball, bowling, and basketball...Lists favorite movie as "Aliens," favorite TV shows as "The Cosby Show" and "L.A. Law," and favorite recording artist as Luther Vandross...Enjoys reading The Bible...Brother Aaron played for Denver Broncos in 1984-85...Attended St. Bernard High School in Playa Del Ray, California, lettering in football and

track....Was team's co-MVP in senior season as running back and linebacker...Full name is Al Fredrick Smith, born November 26, 1964 in Los Angeles, California.

			NFL	STA	TIST	ICS				
YEAF	TEAM	G-S T	ACK.	ASST	TOTAL.	-	FOM.		INT	.YDS
1987	Houston	12-11	44	56	100	0	0	0	0	0
1988	Houston	16-16	59	39	98	1	1	0	0	0
1989	Houston	15-15	51	25	76	1	2	0	0	0
1990	Houston	15-15	78	26	104	1	3	1	0	0
1991	Houston	16-16	101	45	146	1	2	1	1	16
1992	Houston	16-16	70	52	122	0	0	1	1	26
1993	Houston	16-16	67	28	95	0	0	0	0	0
7-YR. PLAY	TOTALS	106-105 10-9	470 35	271 20	741 55	4	8	3	2	42

ADDITIONAL STATS

Passes Defensed: 3 in 1987, 3 in 1988, 1 in 1989, 3 in 1990, 6 in 1991, 2 in 1992, 1 in 1993 for total of 19 (p-total of 1)

Touchdown: 70-yd, fumble rec. vs. Pittsburgh 12/8/91

MIKE TEETER							
Defensive End		ALL.					
1	71						
(A) A	Height6-3	7. 714					
	Weight272 Born10/4/67						
	CollegeMichigan How AcqFA, 1993						
	NFL3rd Year	1-5					

1993: Signed by the Oilers as a free agent on April 1, 1993...Impressed coaches with toughness during training camp and made club's final roster...Overall, appeared in 14 games as reserve defensive end and special teamer...Contributed five tackles (3, 2) as DE plus three solos on special teams...Also credited with a sack, a forced fumble, and a pass defensed...Played on special teams and recovered onsides kick by Al Del Greco in fourth quarter of loss at New Orleans (9/5)...In 28-14 victory at New England (10/17), saw some action at LDE and also recovered a field goal that was blocked by Sean Jones...Recorded first career sack and also forced a fumble in 33-17 triumph over Falcons (12/5)...Had season-high two stops in win over Cleveland (12/12), then had solo hit and a pass defensed in regular season finale versus Jets (1/2/94)...Saw action on special teams in playoff loss to Chiefs (1/16/94).

PRO: Strong, aggressive player with good agility...1992: Was waived by the Vikings prior to season (8/26)...1991: Signed as a free agent by Philadelphia (6/19) but was released prior to season (8/30)...Was claimed off waivers by Minnesota (9/3)...Was active for game against Atlanta (9/8) but did not play...Waived six days later (9/14), was then re-signed to Vikings' practice squad...Moved to active roster for Green Bay game (11/16) but did not see action...Played in first NFL game versus Lions (11/24)...Placed on injured reserve (12/20) due to leg injury...Also played '91 season for Frankfurt Galaxy of World League...Started all ten games and had 23 tackles and three sacks...Had been a first round pick in World League's positional draft...1990: Signed free agent contract with Indianapolis (4/30) but

was waived late in training camp (8/28).

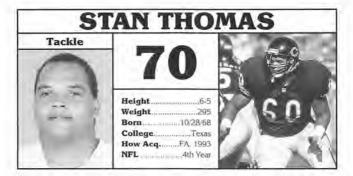
COLLEGE: Had four-year career at Michigan totaling 67 tackles (47, 20), three passes defensed, and a fumble recovery...As a **senior**, earned Second Team All-Big Ten honors after becoming starting NT in season's second game...Finished with 41 tackles (30, 11) and three pass breakups...Notched season-high six hits against Purdue and chipped in with four tackles in Rose Bowl versus USC...Had 17 tackles (11, 6) as a **junior** including season-best five versus N'western...Saw limited action as a **sophomore** due to knee injury suffered in game with Notre Dame...Overall, played in eight games and had four tackles (3, 1)...Also appeared in eight games as a **freshman** and had five hits (3, 2) and a fumble recovery...Majored in education.

PERSONAL: Married to Kimberly (4/28/90), couple spends off-season in Spring Lake, Michigan...Is expecting first child in summer of '94...Hobbies include hunting, fishing, camping, and photography...Lists favorite movie as "Highlander," favorite TV show as "Home Improvement," and favorite book as Mike Singletary's autobiography...Attended Fruitport (Mich.) High School, lettering in football, basketball, and track...Full name is Michael Lee Teeter, born October 4, 1967 in Grand Haven, Michigan.

		I	NFL S	TATIS	STICS			
YEAR	TEAM	G-S	TACK.	ASST.	TOTAL.		FUM. FOR.	QB SACK
1991 1992	Minnesota DID NOT P	I-0 LAY	0	0	0	0	0	0
1993	Houston	14-0	6	2	8	0	1	1
	TOTALS OFFS	15-0 1-0	6 0	0	8	0	1	1 0

ADDITIONAL STATS

Passes Defensed: 1 in 1993



1993: Signed two-year contract with Oilers on August 30, 1993...Had been traded by Bears to Falcons (8/15) before being waived by Atlanta (8/23)...Was one of 11 former first round draft picks on Oilers' roster last year...Appeared in 14 games for Houston as reserve offensive lineman and special teamer...Also saw occasional action as tight end in short yardage situations...Got limited playing time at left guard against Bengals (11/14) and Steelers (11/28)...Played on FG/PAT units in playoff loss to Chiefs (1/16/94).

PRO: Agile, tough performer, can play either tackle or guard...Spent first two NFL seasons with Chicago after being Bears' first round draft choice in 1991...**1992:** Played in 11 games for Bears, seeing action at both right tackle and guard...Was active but did not play in season's first four games...Was inactive versus Lions (12/20)...**1991:** As

a Chicago rookie, appeared in 15 games with seven starts...Started first seven contests at LT before suffering ankle sprain at Green Bay (10/17)...Played three quarters of Miami game (11/24) following injury to Keith Van Horne...Missed only game of season versus 49ers (12/23) and also did not play in playoff loss to Cowboys (12/29)...Drafted by Bears in first round (22nd overall) in 1991.

COLLEGE: Was four-year letterman at Texas and started every game in each of final three Longhorn seasons...As a **senior**, was named to several All-America teams and was consensus First Team All-Southwest Conference pick...Was selected to play in Senior Bowl and East-West Shrine Game...Amazingly, did not permit a sack all season and averaged seven "knockdown" blocks per game...Started all 11 games of **junior** campaign...Was slowed by shoulder injury but did not miss any playing time...Was a full-time starter as a **sophomore**...Credited with key block on Eric Metcalf's 60-yard run against Baylor...Played in every game as a **freshman** and got only start in game with Texas A&M...Had important block that led to Metcalf's 50-yard run in that contest...Was redshirted as incoming freshman in 1986...Holds B.S. in communications.

PERSONAL: Single, splits off-season between Houston and San Diego...Charity involvement includes work with Houston Crime Stoppers, Hockley (Tx.) Boys Country, and Better Boys Foundation...Hobbies include playing golf, basketball, and racquetball...Lists favorite movie as "The Firm," favorite TV show as "60 Minutes," and favorite recording artists as Janet Jackson and Luther Vandross...Was victim of drive-by shooting in San Diego (2/8/92)...Father (Stan) was baseball player in Pittsburgh Pirates' organization...Attended El Centro (Cal.) Union High School, lettering in football, baseball, and track...Full name is Stanley Thomas, born October 28, 1968 in El Centro, California.

NFL STATISTICS

GAMES/STARTS: 1991: 15/7, 1992: 11/0, 1993: 14/0, 3-YEAR TOTALS: 40/7 (P-1/0)

SPENCER TILLMAN



32





1993: Oilers' special teams captain and reserve running back...Played in 15 games (on inactive list for 9/26 loss to Rams) and contributed three ST tackles...Carried the ball nine times for 94 yards with outstanding 10.4 average...Also caught one pass for four yards and a TD...In 38-3 victory at Cincinnati (11/14), rushed for careerhigh 57 yards on seven attempts (8.1 avg.)...Yardage total for that one game surpassed rushing sum for previous five seasons combined...As Houston defeated Pittsburgh 23-3 (11/28), had longest run of career with 34-yarder which was also longest run by an Oiler in 26 games...Gained more yards on that one run than in five of previous six pro seasons combined...Got third reception of career and first TD

catch on four-yard score from QB Warren Moon in 19-17 edging of Browns (12/12)...That marked just second overall touchdown of career (one-yd. run vs. Bengals 11/1/87)...Played on special teams in playoff loss to Chiefs (1/16/94) but did not record any statistics.

PRO: Quick runner who is also outstanding special teams performer...Played for Oilers from 1987-88 before signing with 49ers as "Plan B" free agent...Played for San Francisco from 1989-91 before rejoining Houston... 1992: Returned to the Oilers as a "Plan B" free agent (signed 4/1/92) and played in all 16 games as one of team's top special teamers...Also served as reserve running back...Totaled 12 special teams tackles (10, 2) which ranked third on club...Also returned ten kickoffs for 157 yards (15.7 avg.) and rushed once for one yard...On Houston's kickoff team, had the tough task of serving as 'the wedgebuster"...Had season-best 33-yard KO return in 23-20 OT victory over Kansas City (9/20), then had only carry in following 27-0 win over San Diego (9/27)...In 24-14 Astrodome loss to Cleveland (11/8), matched team's season best with four special teams tackles (also Mike Dumas vs. Steelers 11/1)...In playoff loss at Buffalo (1/3/93), returned one kickoff for 15 yards but suffered stomach contusion and did not return to game. 1991: For the 49ers, served as special teams captain and back-up running back...Appeared in all 16 games and rushed 13 times for 40 yards while also ranking second on club in kickoff returns with nine for 132 yards...Had two receptions for three yards...Finished fourth on team in special teams tackles with 12 (8, 4)...In 27-10 win over Rams (9/22), rushed for season-best 17 yards on four carries...Notched season-high four special teams tackles in 24-22 edging of Seattle (12/8)...Ran six times for 14 yards, caught a pass, and had a tackle in 52-14 trouncing of Bears (12/23)...1990: Saw action in all 16 games as reserve RB and special teamer...Did not carry the ball but returned six kickoffs for 111 yards and added five special teams tackles...Long KOR of season was 30yarder versus Giants (12/3)...Played in both playoff games and totaled two ST tackles plus one KOR for 11 yards... 1989: Joined San Francisco as "Plan B" free agent after being left unprotected by Oilers...Played in 15 games and had nine special teams tackles while also returning ten kickoffs for 206 yards...Blocked a punt in 13-12 loss to Rams (10/1)...Missed Atlanta game (11/12) due to ankle sprain...Had career-best 60-yard kickoff return that set up TD in 34-24 victory over Giants (11/27)...In 30-27 triumph over Rams (12/11), had season-best three ST tackles...Got playing time in all three postseason games and returned three KO's for 42 yards...Blocked a punt in 41-13 divisional playoff win over Minnesota (1/6/90)...1988: Appeared in all 16 games for Oilers but rushed just three times for five vards while also contributing nine solos on special teams and one kickoff return for 13 yards...Saw action in both playoff games but did not record any statistics... 1987: As a rookie, played in five games with one start...Rushed 12 times for 29 yards and one TD while also contributing three ST solos...ln 37-33 win over Atlanta (10/25), had career-best 22 yards on four attempts (including personal-high 13yard run)...In 31-29 triumph at Cincinnati (11/1), scored only NFL touchdown on one-yard run as Houston battled back from 15 points down in fourth quarter...Got only league start in place of injured Mike Rozier (foot) at San Francisco (11/8)...Did not play in either of Houston's two playoff games...Drafted by Oilers in fifth round (133rd overall) in 1987.

COLLEGE: Played both fullback and halfback during four-year career at Oklahoma finishing eighth on Sooners' all-time rushing list with 2257 yards on 434 carries (5.2 avg.) and 21 touchdowns...As **senior** captain, was Honorable Mention All-Big Eight with 519 yards on 80 attempts (6.5 avg.) and two TDs to earn invitations to Hula Bowl and Japan Bowl...Gained 109 yards on only seven carries (TDs of 77, 21 yds.) in 42-8 Orange Bowl triumph over Arkansas...Was slowed by injuries as a **junior**, still finishing with 5.1-yard average (47/242 yds.) and five scores...In **sophomore** campaign, missed first four games

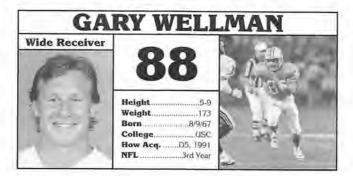
with hamstring injury and ended season with 449 yards on 119 carries and four TDs...Gained 105 yards versus Texas in first game back following injury and also racked up 102 yards against Oklahoma State in season finale...Made instant impact on OU program as **freshman**, becoming only player in school history to run for over 1000 yards in first season...Overall, gained 1047 yards on 188 carries (5.6 avg.) and ten touchdowns...Had five 100-yard games and was named Big Eight Newcomer of the Year...Holds B.S. in radio/TV communications.

PERSONAL: Married to Rita, couple resides in Houston year-round with daughters Alisa (5/21/87) and Blair (4/13/94)...Spends off-season working for Houston's KPRC-TV (NBC affiliate) as sports reporter and weekend anchor...This past off-season had opportunity to be top sports anchor at CBS affiliate in San Francisco (KPIX-TV) but elected to continue football career...While in college, hosted radio sports talk show in Oklahoma City...ls in process of authoring a book...Has produced motivational tapes and books, and has also hosted five telethons including functions for March of Dimes, Muscular Dystrophy, and Arthritis Foundation... Made national headlines on way to game in 1987 when driver of taxi had apparent heart attack while traveling at 70 MPH---riding as passenger, managed to take control of steering wheel, stop vehicle, and administer CPR (learned while working in nursing home in junior high) to regain driver's pulse...Hobby is reading...Lists favorite movie as "Crocodile Dundee," favorite TV show as "The Cosby Show," and favorite book as The Bible... Enjoys listening to Phil Driscoll and Bryan Duncan...Attended Edison High School in Tulsa, lettering in football, track, and wrestling...Full name is Spencer Allen Tillman, born April 21, 1964 in Tulsa, Oklahoma.

	N	FL	STA	ATIS	TI	CS				
YEARTEAM	G-S		YDS.	G AVG.	LG	TD			RETUR	
1987 Houston	5-1	12	29	2.4	13	1	1	0	0	0
1988 Houston	16-0	3	5	1.7	2	0	1	13	13.0	13
1989 San Francisco	15-0	0	0	0	0	0	10	206	20.6	60
1990 San Francisco	16-0	0	0	0	0	0	6	111	18.5	30
1991 San Francisco	16-0	13	40	3.1	8	0	9	132	14.7	27
1992 Houston	16-0	1	1	1.0	- 1	0	10	157	15.7	33
1993 Houston	15-0	9	94	10.4	34	0	0	0	0	0
7-YEAR TOTALS PLAYOFFS	99-1 9-0	38	169	4.4	34	1	37	619	16.7	60

ADDITIONAL STATS

Tackles: 3-0-3 in 1987, 9-0-9 in 1988, 8-1-9 in 1989, 5-0-5 in 1990, 10-2-12 in 1991, 10-2-12 in 1992, 1-2-3 in 1993 for total of 44-9-53 (p-2-0-2)
 Blocked Punts: vs. L.A. Rams 10/1/89, vs. Minnesota 1/6/90 (playoffs)
 Receptions: 2 for 3 yds. in 1991, 1 for 4 yds., 1 TD in 1993 for total of 3 for 7 yds., 2.3 avg., long 4, 1 TD



1993: Was a late-season success story for Oilers...Emerged as starter at WR late in campaign following season-ending knee injury to

Webster Slaughter (at Pittsburgh 12/19)...Overall, played in 11 games with three starts (vs. Patriots, Bengals, Jets) and was sixth on team with 31 receptions for 430 yards and one TD...Average per-catch of 13.9 was tops on team among players with at least ten receptions...Replaced Leonard Harris (hamstring) in second quarter of loss at Buffalo (10/11) and picked up first career reception on 22yard pass from QB Warren Moon...Also had first career rush in that game (gained 2 yds.)...Got first career start (in place of Harris) in 28-14 triumph at New England and caught two passes for six yards before leaving game with hip contusion (replaced by Pat Coleman)...Again started in following week's 28-12 win over Cincinnati (10/24), racking up three receptions for 38 yards including first career touchdown (9 yds. from Moon) before reinjuring hip in third quarter...Caught four balls in each of wins over Atlanta (53 yds., 12/5) and Pittsburgh (59 yds., 12/19)...In 10-7 Christmas Day victory at San Francisco, had four receptions for 82 yards (20.5 avg.) including career-long 44-yarder that set up key Al Del Greco FG...Also had important 24-yard grab in traffic on second-and-21 that helped Oilers kill final 6:41 of game...Made third career start in 24-0 shutout of Jets in regular season finale (1/2/94) and established personal bests for catches (8) and yards (106, 1st career 100-yard game)...Started at slot receiver in playoff loss to Kansas City (1/16/94) and produced six catches for 80 yards including 30-yard snag that set up a Gary Brown touchdown.

PRO: Very tough for size, is good route-runner with excellent hands...1992: Earned spot on roster after spending previous season on Oilers' practice squad...Was re-signed by Houston (4/3/92) after achieving free agent status due to practice squad standing...Appeared in nine games, primarily on special teams and as backup slot receiver...Dressed out for all 16 games but did play in seven of them (games #1-3, #8-9, #14-15)...Did not compile any statistics...First regular season action of career came as WR in 27-0 shutout of Chargers (9/27)...Also got limited playing time at receiver in wins over Bengals (10/11) and Bills (12/27)...Suited up but did not play in post-season loss at Buffalo (1/3/93)...1991: Spent most of season on practice squad...Was moved from practice squad to active roster (9/20) following injury to WR Leonard Harris...Dressed but did not play in 24-20 loss at New England (9/22) and was waived the following day...Re-signed to practice squad (9/25) and remained there for rest of season...Drafted by Oilers in fifth round (129th overall) in 1991.

COLLEGE: Four-year totals showed 105 receptions for 1756 yards (16.7 avg.) and 12 touchdowns...Also returned six kickoffs for 106 yards (17.7 avg.)...Ranked fourth on USC's all-time receptions list...Senior honors included First Team All-PAC 10 and Football News Honorable Mention All-America as well as being selected as Trothe Year (over QB Offensive Player of Marinovich)...Nabbed a career-high 63 passes for personal-best 996 yards (15.8 avg.) and four scores...66 catches was second best in USC annals behind Erik Affholter's 68 in 1988 and 996 yards was tops, besting Jeff Simmons' 973 in '82...In Kickoff Classic win over Syracuse, had seven snags for 109 yards including 46-yard TD...Also had nine grabs for 121 yards in 19-14 besting of Penn State...Top game of season came with seven catches for 194 yards (7 shy of school record) with TDs of 77 and 34 yards in 37-22 win over Stanford...As a **junior**, was named Honorable Mention All-PAC 10 finishing with 22 receptions for 421 yards (careerbest 19.1 avg.) and personal-high of six scores...Had pair of receiving TDs in 42-3 beating of Ohio State...Caught two-point conversion to give USC 18-17 triumph over Washington State and had one catch in Rose Bowl game versus Michigan...Despite not starting, saw considerable playing time as a sophomore and ended up with 19 receptions for 330 yards (17.4 avg.) and two scores...Missed California game due to sprained ankle...Scored first college TD on 33-yard catch against Boston College...Recovered onside kick to preserve 28-27 win over Washington...Top game of campaign came with four snags for 115 yards in 50-0 win over Arizona State...Also caught pair of passes versus Michigan in Rose Bowl...Also ran track in '88 for USC...Saw limited action as a **freshman**, catching one ball for nine yards...Was red-shirted as incoming freshman...Holds B.A. in public administration.

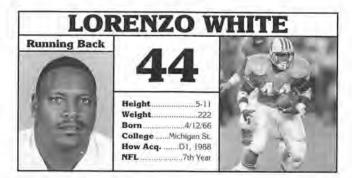
PERSONAL: Single, spends off-season in Westlake Village, California...Spent off-season sharpening golf game...Ran lead-off leg in 400 meter relay for USC track team in 1990...Hobbies include body surfing, skydiving, and extreme skiing...Lists favorite movies as "Roadhouse" and "Top Gun," and favorite recording artist as AC/DC...Brother Glenn played DB at Arizona...Attended Westlake High School in Westlake Village, lettering in football and track...Holds Westlake's career scoring record with 206 points...Also finished lifth in California state finals in 100-meter dash...Full name is Gary James Wellman, born August 9, 1967 in Syracuse, New York.

NFL STATISTICS										
YEAR	TEAM	G-S	NO.	YDS.	AVG.	LG.	TD			
1991	Houston	0-0	0	0	0	0	0			
1992	Houston	9-0	0	0	0	0	0			
1993	Houston	11-3	31	430	13.9	44	1			
3-YEAR	TOTALS OFFS	20-3	31 6	430 80	13.9 13.3	44 30	1 0			

ADDITIONAL STATS

Rushing: 2 for 6 yds., 3.0 avg., long 4 in 1993

Tackles: 2-0-2 in 1993



1993: Missed season's final eight games (on inactive list) due to double hamstring strains suffered in win over Seattle (11/7)...Prior to injury, was among AFC leaders in rushing and total yards from scrimmage...Started season's first eight games, rushing 131 times for 465 yards (2nd on team, 3.5 avg.) and two TDs...Also caught 34 balls (5th on team) for 229 yards (6.7 avg.)...Was team rushing leader in seven games...In 30-0 shutout of Chiefs (9/12), lost ball in second quarter which signaled first lost fumble in an amazing 485 "touches" (345 regular season runs, 53 playoff runs, 77 regular season catches, 10 playoff catches)...Became fifth player in Oiler annals (Earl Campbell, Hoyle Granger, Mike Rozier, Charles Tolar) to rush for over 3000 career yards in loss at San Diego (9/19)...Produced 117 total yards in loss to Rams (9/26) including 74 rushing and 43 receiving... Again had over 100 combined yards (103) in following game's loss at Buffalo (10/11) with 38 on the ground plus 65 through the air (8 rec.)...In 28-14 win at New England (10/17), ran for season-best 94 yards on 20

carries while also catching six balls for 41 yards...Before suffering season-ending hamstring injury versus Seattle (11/7), moved past Tolar (3288 yds.) into fourth place on Oilers' all-time rushing list...Was on inactive list for playoff loss to Kansas City (1/16/94).

PRO: Talented runner with size, speed, and strength...Entering 1994, ranked fourth on Oilers' all-time rushing list with 3322 yards...With 296 yards in '94, will move into second place (needs 105 to pass Mike Rozier and 296 to pass Charles Tolar)...With 163 career receptions, needs 17 to pass Fred Willis and become club's all-time leader in catches by a running back... Also is third on team's chart for career rushing TDs with 26...Checks in second on Houston's all-time playoff rushing list with 264 yards (behind Earl Campbell's 420)...1992: Emerged as one of top backs in NFL in earning first Pro Bowl berth...Started all 16 games and rushed 265 times for 1226 yards (4.6 avg.) and seven TDs...Also finished fourth on team with 57 receptions for 641 yards and a TD...Established career highs for carries, yards, receptions, and receiving yards...Was third in AFC (T-5th NFL) in rushing yards, T-third in AFC (T-8th NFL) in average gain per rush, third in AFC (4th NFL) in total yards from scrimmage with 1867, T-tenth in AFC in receptions, and T-sixth in AFC in non-kicker scoring with 48 points... Was first Oiler since Mike Rozier (1002 in 1988) to amass 1000 rushing yards and was just fifth Oiler (now six) ever to accomplish that feat, joining Charles Tolar (1012 in 1962), Hoyle Granger (1194 in 1967), Earl Campbell (5 times), and Rozier...Racked up most receptions by an Oiler back since Butch Woolfolk's 80 in 1985...Rushing/receiving yards total of 1867 was second best in team history behind Campbell's 1981 (1934 rushing, 47 receiving) in 1980...Amazingly, did not lose a fumble despite handling ball 322 times (265 rushes, 57 receptions)...Had ten games with over 100 rushing/receiving yards including six straight (games #10-15)...Was named AFC Player of the Month for December...Besides leading team in rushing in all 16 games, also led team in receptions in four games and in receiving yards in three...One of four Oilers (also Haywood Jeffires, Curtis Duncan, Ernest Givins) to rank among AFC's top ten receivers...In 29-24 opening day loss to Steelers (9/6), rushed for 100 yards on 13 carries (7.7 avg.) with a career-best 44-yarder...That game marked just fourth time in Oiler history team had 300-yard passer, 100-yard rusher, and 100-yard receiver in same game...In following week's 20-10 victory at Indianapolis (9/13), had first career 100-yard receiving day (4/106) which was first by a Houston RB in seven years (Woolfolk's 124 vs. Broncos 10/6/85) and only fifth Oiler RB ever to accomplish that feat (also Sid Blanks, Billy Cannon, Roy Hopkins)...In that win over Colts, had personal-best 69-yard catch (for TD) plus 69 rushing yards...Established career highs for carries (25) and yards (149, most by an Oiler in five years) in 38-24 triumph at Cincinnati (10/11) while eclipsing 2000 career rushing yards and 500 attempts...In 17-14 clutch victory at Minnesota (11/15), ran for 81 yards, had career-best nine catches (went over 100 for career) for 58 yards, scored the winning TD with 48 seconds left in game, and in season's tenth game, bettered previous season marks for rushing and combined yards...Had 137 combined yards (68 rush., 69 rec.) and scored game-winning touchdown on eight-yard draw with 7.7 seconds left in game in 24-21 Thanksgiving Day win at Detroit (11/26)...In that Lions' contest, moved past Allen Pinkett into third place on team's alltime rushing TD list while also going over 1000 career receiving yards...ln 24-7 Monday night thumping of Bears (12/7), had third and final 100-yard rushing performance of '92 (6th of career) with 116 on 21 totes in going over 1000 yards for season...ln 17-14 come-frombehind win at Cleveland (12/20), had 175 combined yards (105 rec., 70 rush.), set up game-winning TD with 65-yard screen pass with 76 seconds left, and moved past Ronnie Coleman into fifth place on team's all-time rushing chart...In 41-38 OT playoff loss at Buffalo (1/3/93), ran 19 times for 75 yards and caught one ball for 11 yards...1991: Missed all of pre-season plus regular season's first three games due to contract holdout (signed 9/5)...Following signing,

was placed on Commissioner's Roster Exemption before being placed on active roster (9/15)...For season, played in 13 games and rushed 110 times for 465 yards (2nd on team) with four touchdowns while also catching 27 passes (6th) for 211 yards...In individual games, led team in rushing eight times...Ran for 81 yards with a TD in 15 attempts with six receptions in 26-23 OT edging of Dallas (11/10)...ln regular season finale against Giants (12/21), ran for 1991-best 82 yards on just ten totes (8.2 avg.)...Was elevated to starter for both playoff games and led team in rushing with 144 yards on 34 attempts while also contributing nine catches for 66 yards...In 17-10 wild card win over Jets (12/29), ran for 65 yards and caught four balls for 31...Gained 79 yards on 17 tries to go with five snags for 35 in 26-24 divisional loss at Denver (1/4/92)... 1990: Came from fourth-string on team's depth chart (behind Alonzo Highsmith, Mike Rozier, Allen Pinkett) at beginning of training camp to win job in first year of club's one-back "Run 'N Shoot" offense... Started all 16 games with teamhigh 702 yards rushing on 168 carries (4.2 avg.) for eight TDs...Also was fifth on team (1st among backs) in receptions with 39 for 368 yards and four scores...Paced team with total of 12 TDs (4th AFC, 8th NFL), most scores by an Oiler since Earl Campbell got 12 in '83...Led team in scoring with 72 points, thus marking first time since 1982 (Dave Casper's 36) that a non-kicker has paced team...Finished with 1070 rushing/receiving yards (8th AFC)...In individual games, led team in rushing in ten games and had pair of 100-yard efforts...First career start came in season-opening loss at Atlanta (9/9)...Notched first-ever multi-TD game with first two career scoring receptions in 24-10 win over Colts (9/23)...In Monday night 26-24 victory over Buffalo (11/26), was named AFC Offensive Player of the Week with 125 yards rushing on 18 totes (7.0 avg.) while also catching five passes for 89 yards...In 58-14 rout of Cleveland (12/9), ran for 116 yards on 18 attempts (6.4 avg.) while also rushing for four touchdowns...That was first time in two years any NFL back had four rushing TDs (Seattle's Curt Warner 12/11/88) and was only second time an Oiler had accomplished that feat (Earl Campbell 11/20/78)...Green Bay's Jim Taylor was only other back to ever do it against Cleveland...In playoff-clinching 34-14 win over Steelers (12/30), ran for 90 yards on 18 tries with a TD...Started in playoff loss at Cincinnati (1/6/91)...1989: Played in all 16 games and was third on team's rushing chart with 349 yards on 104 carries and a team-best five rushing TDs...Also caught six passes for 37 yards and returned 17 kickoffs for 303 yards (17.8 avg., long 29)...Got first NFL rushing TD and first career catch in OT loss to Buffalo (9/24)...ln 39-7 rout of Dolphins (10/1), led team with 97 yards on 17 carries with season-best 33-yard run...Scored winning TD on 12-yard run with 96 seconds left in game in 33-28 victory at Chicago (10/15)...In clutch 23-16 win in snowstorm in Pittsburgh (12/3), ran for Oiler season-high 115 yards (1st 100-yd. game by Oiler in 17 games) on 23 totes and scored winning TD on one-yard run with 21 seconds remaining in game...Ran seven times for 13 yards in playoff loss to Pittsburgh (12/31)... 1988: As a rookie, saw action in 11 regular season games and finished fourth on team with 115 yards on 31 carries (3.7 avg.) while also returning eight KOs for 196 yards (24.5 avg.) and a TD...With starter Mike Rozier out (ankle) and Allen Pinkett starting, got first NFL action in 38-35 win over Raiders (9/11) and rushed four times for 28 yards including season-best 16-yarder...In loss to Steelers (12/4), returned third quarter Gary Anderson kickoff 90 yards for touchdown...That marked first time an Oiler had returned KO for TD in five years (Steve Brown, 93 yds. vs. Browns 12/11/83)...Played in both playoff games and gained 30 yards on 12 attempts and caught one pass (1 yd.), all in wild card win at Cleveland (12/24)...Scored TD in that game on fourth quarter one-yard run that put Oilers ahead to stay, 21-16...In post-season play, also returned six kickoffs for 99 yards...Was selected by Oilers in first round (22nd overall) in 1988.

COLLEGE: Considered one of the best running backs in Big Ten history...Finished four-year Spartan career with 4513 yards rushing on a Big Ten record 991 carries (4.6 avg.) and 41 touchdowns...Yardage

total was second best in conference annals behind Ohio State's Archie Griffin and was 13th on all-time NCAA list...Reception totals showed 37 catches for 265 yards...Also added 91 rushes for 374 yards and two TDs in three bowl games...In career, had 22 100-yard games and 15 100-yard halves...As a senior, honors included First Team All-America from UPI, Football Coaches Association, Football Writers, Walter Camp Foundation, Football News, and Gannett...Also was First Team All-Big Ten, Big Ten Player of the Year, and was fourth in Heisman Trophy balloting...Earned invitations to Japan Bowl and East-West Shrine Game...As team co-captain in 1987, ran for 1459 yards on 322 attempts (4.5 avg.) and 14 TDs, an average of 132.6 vards per game (6 100-yd. games)...Also finished second on the team with 12 catches for 115 yards...Top senior game came versus Indiana with personal-best 292 yards and two scores on Big Ten single-game record of 56 carries...Ran for 113 yards and pair of touchdowns in Rose Bowl versus USC...Slowed by injuries as a junior, was named Second Team All-Conference with team-leading 633 yards on 164 carries and six scores...Best game of '86 came with 192 yards and three TDs on 26 rushes in win over Western Michigan... Enjoyed banner sophomore campaign, establishing Big Ten records for rushing yards (1908, 4th in NCAA annals) and attempts (386) to go with 17 TDs...Averaged 4.9 yards per carry and 173.5 per game while leading the nation in rushing (highest total ever for a sophomore)...Earned First Team All-America and First Team All-Big Ten accolades while finishing fourth in Heisman Trophy race...Had four 200-plus yard games in '85 including 286 yards and three scores in win over Indiana (left game with 14:29 left in 3rd gtr.)...Other 200-plus yard games came against Iowa (226), Purdue (244, 2 TDs), and Northwestern (223)...In 1984, set MSU freshman rushing record with 513 yards and four TDs, with 412 of those yards coming in last four games...Had Spartan freshman record 170 yards against Northwestern...Majored in communications.

PERSONAL: Single, splits off-season between Houston and Ft. Lauderdale, Florida...Has been active in Big Brothers/Big Sisters and "Say No to Drugs" programs...Hobby is listening to music...Lists favorite movie as "48 Hours," favorite TV show as "The Cosby Show," and favorite recording artist as Luther Vandross...Attended Dillard High School in Ft. Lauderdale, lettering in football, baseball, and track...Rushed for 3500 yards and 34 touchdowns in H.S. career, and was All-State selection and Florida Prep Player of the Year as a senior...Full name is Lorenzo Maurice White, born April 12, 1966 in Hollywood, Florida.

	NFL STATISTICS											
	RUSHING RECEIVING											
YEAR	TEAM	G-8	NO.	YDS.	AVG.	LG	TD	NO.	YDS.	AVG	. L <u>G</u>	TD
1988	Houston	11-0	31	115	3.7	16	0	0	0	0	0	0
1989	Houston	16-0	104	349	3.4	33	5	6	37	6.2	11	0
1990	Houston	16-16	168	702	4.2	22	8	39	368	9.4	29	4
1991	Houston	13-0	110	465	4.2	20	4	27	211	7.8	20	0
1992	Houston	16-16	265	1226	4.6	44	7	57	641	11.2	69t	1
1993	Houston	8-8	131	465	3.5	14	2	34	229	6.7	20	0
6-YR.	TOTALS	80-40	809	3322	4.1	44	26	163	1486	9.1	69t	5
PLAY	OFFS	7-4	76	264	3.5	14	1	12	83	6.9	17	0

ADDITIONAL STATS

Kickoff Returns: 8 for 196 yds., 24.5 avg., long 90t in 1988; 17 for 303 yds., 17.8 avg., long 29 in 1989 for total of 25 for 499 yds., 20.0 avg., long 90t

DAVID WILLIAMS

Tackle



73

in the de	ė
Height6-	2
Weight29	2
Born6/21/6	6
CollegeFlorid	a
How Acq D1, 198	9
NFL6th Yea	ır



1993: Oilers' starter at right tackle for 15 games...Performance continues to rise towards Pro Bowl level...Helped Oilers rank among league's top three offenses for fourth consecutive season...Also played significant role in Oilers' finishing fourth in both average gain per rush (4.4) and average gain per offensive play (5.3)...Missed 28-14 win at New England (10/17) which snapped streak of 45 consecutive starts (previous missed start: 10/14/90 vs. Bengals)...In 24-14 defeat of Seahawks (11/7), helped Oilers rack up 458 yards of offense, the club's highest output in two years...Part of O-Line that paved way for 240 rushing yards, most by Oilers in 13 years (257 vs. Packers 12/14/80) in 38-3 rout of Bengals (11/14)...Houston ran for 202 yards in following week's 27-20 win at Cleveland (11/21) thus marking first back-to-back 200+ rushing games in 13 seasons (257 vs. Packers 12/14/80, 219 vs. Vikings 12/21/80)...Started at RT in playoff loss to K.C. (1/16/94) but left game in first quarter due to dislocated shoulder (replaced by Kevin Donnalley).

PRO: Very strong, is exceptional run blocker who is also top pass protector...1992: For second consecutive season, started all 16 games at RT for Oilers...Helped offense tie for seventh in NFL in fewest sacks allowed per game (2.0) while ranking second in average gain per rush (4.6)...Also helped team complete third straight year with NFL's top passing attack while also rating among league's top three offenses for third consecutive season...Helped Oilers generate over 400 yards of total offense in five of season's first seven games while not permitting a sack in three of first five contests...In 17-14 come-from-behind win at Cleveland (12/20), had key block on Lorenzo White's 65-yard reception with 76 seconds remaining that set up winning TD...Started at RT in playoff loss at Buffalo (1/3/93) as Oilers' offense racked up 429 yards...1991: In first full season as starter, started all 16 regular season games including 15 at right tackle and one at left tackle...Member of offensive line that ranked second in NFL in percentage of sacks allowed (3.6) and was second in AFC (T-4th NFL) in total sacks allowed (24)... Also helped team complete second straight season with NFL's top passing offense while also finishing second in league in total offense and among top ten in average gain per rush...Was one of key blockers as Oilers piled up 486 yards (2nd best of season) in 35-3 besting of Bengals (10/27)...In 16-13 OT loss at Washington (11/3), moved to LT following injury to Don Maggs (elbow) with Dean Steinkuhler filling in at RT...In following week's 26-23 OT victory over Dallas (11/10), helped offense produce franchise-best 583 yards including four scoring drives of 70+ yards...Got only start of season at LT in 26-14 loss at Pittsburgh (11/24)...Started both playoff games at RT...1990: Played in 15 games with nine starts...Started season's final eight contests at RT due to elbow injury to Dean Steinkuhler...Early in season, saw some action at TE in short yardage situations...Got first NFL start in place of Steinkuhler in 24-21 loss to 49ers (10/7), then sat out only game of season due to knee injury in 48-17 win over Bengals (10/14)... Was inserted into starting lineup for remainder of season beginning in week #8 loss to Rams (11/4)...Helped offense generate club-record 58 points in win over Cleveland (12/9) and was key member of offense that racked up 563 yards in victory at K.C. (12/16)...Started at RT in post-season loss at Cincinnati (1/6/91)...**1989:** As a rookie, appeared in 14 games with no starts, seeing action on special teams and at tackle...Got playing time at tackle in season-opening loss at Minnesota (9/10) following injuries to Jay Pennison and Mike Munchak...Was on team's inactive list for successive games against Pittsburgh and Cleveland (10/22, 10/29)...Had most playing time of season at tackle in place of injured Bruce Davis (thigh) in loss at K.C. (11/26)...Was on two-man inactive list for playoff loss to Steelers (12/31)...Drafted by Oilers in first round (23rd overall) in 1989.

COLLEGE: Is one of finest linemen in Florida history...After redshirt season in 1984, won job as a freshman and started 46 straight games...As a senior, earned First Team All-Southeastern Conference honors and was also named on several All-America teams...Also played in East-West Shrine Game...UF's line permitted just 13 QB sacks in '88...Was key blocker for Heisman Trophy candidate Emmitt Smith (Cowboys)...Started 12 games at left tackle and was team captain as Gators defeated Illinois in All-American Bowl...In junior season, was AP Second Team All-SEC and also Football News Second Team All-America...Saw action in more plays than any other offensive player...Gator running attack averaged 176.7 yards per contest including 348 against Mississippi State that was Florida's highest total in ten years...Gators accounted for 573 yards of total offense in that game, the second highest total in SEC history...UF earned invitation to Hula Bowl, losing to UCLA...Sophomore campaign included Football News First Team All-America Sophomore honors...Started every game at left tackle and participated in more plays than any other offensive player... Was recipient of UF's Jimmy Kynes Award to player who best displays mental and physical toughness throughout the season...Was the only Gator freshman to start all 11 games in 1985...Showed durability by tying for team lead in plays participated in...Was named Football News Second Team Freshman All-America while helping Gators rank 19th in nation in total offense...Is one semester short of B.A. in recreation.

PERSONAL: Married to Debi (6/17/89), couple lives year-round in The Woodlands, Texas with son Scot (10/16/93)...Has been an active volunteer for Special Olympics and Kid Care...Hobbies include fishing, hunting, and playing golf...Lists favorite movie as "The Hunt for Red October," favorite TV show as "Seinfeld," and favorite book as Rush Limbaugh's "The Way Things Ought to Be"...Enjoys listening to The Outlaws...Attended Lakeland (Fla.) High School, lettering in football, basketball, and weightlifting...Set state H.S. record with bench press of 415 lbs...Was First Team Parade All-America and was top lineman in Florida...Full name is David Wayne Williams, born June 21, 1966 in Lakeland, Florida.

NFL STATISTICS

GAMES/STARTS: 1989: 14/0, 1990: 15/9, 1991: 16/16, 1992: 16/16, 1993: 15/15. **5-YEAR TOTALS:** 76/56 (P-5/5)

EE WILLIAM

Def. End/Tackle



Height	6-6
Weight	
Born	10/15/62
College	Bethune-
	Cookman
How Acq 7	rade, 1991
NFL	11th Year



1993: Slowed by knee injury, played in 14 games with five starts...Starts came in games #3-7 at RDT...Used as "swing man" by Oilers, rotating in at defensive end and tackle... Missed first two games after undergoing arthroscope on August 25...Eventually was replaced in starting lineup by Glenn Montgomery...Finished with 16 tackles (8, 8) and three sacks...Started at RDT against Buffalo (10/11), collecting four tackles (2, 2) and a sack for a three-yard loss... In 24-0 shutout of Jets in regular season finale (1/2), saw action at LDE and collected a pair of sacks for second multi-sack game as an Oiler.

PRO: Considered one of top pass rushers in AFC...Possesses outstanding speed, guickness, agility, and strength...Is two-time Pro Bowler...Played first seven seasons of career for San Diego...Finished Charger tenure second on team's all-time sack list with 66.5 (behind Gary Johnson's 67)... Entering '93 season, ranked fifth among active AFC sackers with 79.5...1992: Played all 16 games with five starts (2 at LE, 3 at RDT)...Starts came in games #1-2, 5-7...Primarily served as Oilers' defensive line "rover," filling in regularly at various spots on line...Had 35 tackles (24, 11) and finished second on team (10th AFC) in sacks with 11...Marked highest sack production since getting 14 for Chargers in 1989...In 23-20 OT win over Kansas City, suffered second quarter knee hyperextension and did not return...Replaced Doug Smith at RDT in 38-24 victory over Bengals (10/11), then started following two games in Smith's place...Got first multi-sack game as an Oiler with two while notching 100th career start and 75th career sack in 27-21 loss at Denver (10/18)...Registered 1.5 sacks in 24-7 Monday night besting of Bears (12/7)...In 17-14 win at Cleveland (12/20), recorded most important tackle of season with third down stop of Kevin Mack for no gain in game's final two minutes to give Oilers ball for winning TD drive...In 27-3 regular season-ending triumph over Bills (12/27), had three sacks for fourth time in career (for Chargers vs. Seahawks 10/6/85, vs. Broncos 10/2/88, vs. Rams 11/12/88)...Played but had no tackles in post-season loss at Buffalo (1/3/93)...1991: Acquired from the Chargers (8/22) in exchange for the Oilers' 1992 first round draft choice plus WR Shawn Jefferson... Ended up playing ten games with five starts for Houston. seeing action at both defensive end and defensive tackle...Statistically, contributed 17 total hits (11, 6), three QB sacks, and a fumble recovery...With Sean Jones a late signee, started season's first four games at right end...In season-opening 47-17 triumph over Raiders (9/1), started at RE but actually played all four defensive line positions...Got first sack of Oiler career in 30-7 win at Cincinnati (9/8), then registered another in loss at New England (9/22)...In that Patriot contest, suffered broken left forearm on final drive of game and underwent surgery two days later...Placed on injured reserve (9/27) and missed six games before activation (11/16)...That snapped streak of 96 consecutive non-strike starts...Replaced Ray Childress (ribs/back) at LDT in 17-14 trimming of Cleveland (12/15), then started regular season finale at LDT versus Giants (12/21) in place of Childress... Started both playoff games, at LDT in 17-10 win over Jets (12/29) and at RDT in place of Doug Smith (ribs) in 26-24 loss at Denver (1/4/92)... Totaled seven tackles and a sack (versus Jets) in post-season play...1990: Started all 16 games for San Diego at left end and accumulated 63 tackles (54, 9), 7.5 sacks, and five passes defensed... Was voted Chargers' Defensive Lineman of the Year...Had pair of QB drops in victory over Cleveland (9/23)...1989: Was a San Diego starter for all 16 games, notching linemen-leading 68 tackles (62, 6), an AFC-best 14 sacks, and five pass break-ups...Was voted AFC starter for Pro Bowl and also earned Sporting News First Team All-Pro...Additional honors included Second Team All-Pro recognition from AP and College and Pro Football Newsweekly, and First Team All-AFC notice from UPI and Pro Football Weekly...After playing end almost exclusively since 1985, primarily played defensive tackle which made sack total even more impressive...Among league's DTs, only Minnesota's Keith Millard had more sacks (18)...Had six multi-sack games including two against Raiders (9/10), Cardinals (10/1), Giants (10/22), Steelers (11/19), Jets (12/3), and Broncos (12/24)...1988: Again started all 16 games and led all linemen with 71 tackles (61, 10) to go with 11 sacks (T-2nd AFC), personal-best ten pass break-ups, and two forced fumbles...Earned first Pro Bowl appearance (starter) while also being named AP Honorable Mention All-Pro and UPI Second Team All-AFC...Had pair of three-sack games against Broncos (10/2) and Rams (11/12)...1987: Was Chargers' starter at LE in all 12 non-strike games and ended up with 39 total tackles (31, 8) plus team-best eight QB drops, five pass bat-downs, and two forced fumbles... Was Pro Bowl alternate... 1986: Started all 16 regular season games... Statistically, had career-best 73 tackles (57, 16) to go with personal-high 15 sacks (3rd best in team history), six passes defensed, and a fumble recovery...Finished second in AFC in sacks behind former Oiler teammate Sean Jones' 15.5... Honors included AP Honorable Mention All-Pro and UPI Second Team All-AFC...Produced sacks in 11 of 16 games with season-best 2.5 in game with Dallas (11/16)...Had careerbest nine tackles against Philadelphia (10/26)... 1985: In first full NFL season, started all 16 contests at left end, contributing 50 tackles (41, 9), nine sacks, six pass bat-downs, an interception, two fumble recoveries, and a forced fumble...Had seven sacks in Chargers' first seven games...Registered three sacks against Seattle (10/6), a feat that had not been accomplished by a Charger player in four years... 1984: Was acquired by Chargers in first round of USFL Supplemental Draft (6/5, 5th player overall), joining team on October 22...Played final eight games for San Diego, primarily in passing situations...Had six tackles (5, 1), one interception, and one sack...Had that sack and returned deflected pass 66 yards for touchdown versus Chicago (12/3)...Prior to joining Chargers, played 14 games for USFL's Los Angeles Express and managed 13 sacks... Express acquired rights from Tampa Bay Bandits (3/2)...Had been Bandits' territorial draft choice...Actually played back-to-back-to-back seasons, playing senior college season, immediately joining USFL, and then playing final half of NFL campaign.

COLLEGE: Was four-year starter at Bethune-Cookman and registered 27 sacks in final two seasons...As a **senior**, was First Team All-Mid-Eastern Athletic Conference selection...Majored in business administration.


PERSONAL: Married to Susie, couple lives in Plantation, Florida with daughter Brittani (5/22/87) and son Erik (8/28/91)...Hobbies include hunting and fishing...Owns a land acquisition and development company in Florida...Also designs and builds custom homes...List favorite movie as "Scarface" and favorite TV show as "Columbo"...Has cousin Andre Johnson who played for Dallas Cowboys...Attended Stranahan High School in Ft. Lauderdale, lettering in football, basketball, and track...Full name is Lee Eric Williams, born October 15, 1962 in Ft. Lauderdale, Florida.

NFL STATISTICS									
YEAR	TEAM	G-S	TACK.	ASST.	TOTAL.		FUM. FOR.		QB SACK
1984	San Diego	8-0	5	1	6	0	0	1	1
1985	San Diego	16-16	41	9	50	2	1	1	9
1986	San Diego	16-16	57	16	73	1	0	0	15
1987	San Diego	12-12	31	8	39	0	2	0	8
1988	San Diego	16-16	61	10	71	1	2	0	11
1989	San Diego	16-16	62	6	68	0	1	0	14
1990	San Diego	16-16	54	9	63	0	1	0	7.5
1991	Houston	10-5	11	6	17	1	0	0	3
1992	Houston	16-5	24	11	35	0	0	0	11
1993	Houston	14-5	8	8	16	0	0	0	3
10-YF	R. TOTALS	140-107	354	84	438	5	7	2	82.5
PLAY	OFFS	2-2	3	4	7	0	0	0	1

ADDITIONAL STATS

Passes Defensed: 6 in 1985, 6 in 1986, 5 in 1987, 10 in 1988, 5 in 1989, 5 in 1990, 1 in 1992 for total of 38

Touchdown: 66-yd. interception ret. vs. Chicago 12/3/84



1994 DRAFT CHOICES

RD.	NO.	PLAYER	POS.	HT.	WT.	BIRTH- DATE	COLLEGE
1	26	Henry Ford	DE	6-3	284	10/30/71	Arkansas
2	60	Jeremy Nunley	DE	6-5	278	9/19/71	Alabama
3	101	Malcolm Seabron	WR	6-0	194	12/29/72	Fresno State
4a	119	Mike Davis	CB	6-1	192	1/14/72	Cincinnati
4b	129	Sean Jackson	RB	6-1	222	2/6/71	Florida State
5a	157	Roderick Lewis	TE	6-5	254	6/9/71	Arizona
5b	161	Jim Reid	T	6-6	306	2/13/71	Virginia
6a	187	Lee Gissendaner	WR	5-9	175	10/25/71	Northwestern
6b	194	Barron Wortham	LB.	5-11	244	11/1/69	Texas-El Paso
7	220	Lemanski Hall	LB	6-0	229	11/24/70	Alabama

Cornerback 30 Height 192 Born 1/14/72 College Cincinnati Draft 191h

COLLEGE: Drafted with selection acquired from Vikings in Warren Moon trade...Very fast player for size who has good coverage ability...A hard-hitter who has experience playing bump-and-run...Played three seasons at Cincinnati and totaled 137 tackles (98, 39), one interception, 14 passes defensed, and two fumble recoveries...Also returned 11 kickoffs for 201 yards (18.3 avg.)... As a senior, earned First Team All-Independent honors with 62 tackles (51, 11), six passes defensed, and an interception...Had nine tackles against Austin Peay and lone pickoff was versus Bowling Green...Contributed seven tackles and pair of fumble recoveries in win over Houston...Matched season-high with nine hits against East Carolina... Junior numbers showed 47 tackles (29, 18) and four pass breakups...Credited with season-best nine tackles in game with Miami (Ohio)...Had seven stops against Tennessee and Louisville...Became starting CB in sixth game of sophomore season and had 28 tackles (18, 10) plus four pass bat-downs...Also returned nine KOs for 157 yards...In first college game (vs. Penn State), brought back six kickoffs for 105 yards...Had season-high four tackles against Bowling Green, Virginia, and Kentucky...Did not play as a freshman due to Prop 48...Majored in criminal justice.

PERSONAL: Single, spends off-season in Springfield, Ohio...Hobbies include watching movies and reading old poetry...Lists favorite movie as "Jo Jo Dancer," favorite TV show as "Little House on the Prairie," and favorite book as "Brown Bomber"...Enjoys listening to Michael Jackson...Attended North High School in Springfield, lettering in football, track, and basketball...Was all-state selection in track, specializing in 100 and 400-meter dashes...Full name is Michael Allen Davis, born January 14, 1972 in Springfield, Ohio.

HENRY FORD

Defensive End



92

Height	6-3
Weight	
Born	10/30/71
College	Arkansas
Draft	1, 26th



COLLEGE: Outstanding athlete with exceptional quickness for size...Is top-flight pass rusher and run stopper...In four-year Razorback career, statistics included 198 total tackles (116, 82), 25 sacks, six fumble recoveries, four forced fumbles, and three passes defensed...As a senior, was named to several All-America teams and was a consensus First Team All-SEC pick...Played in Senior Bowl...Was also voted Arkansas' Defensive MVP...At LDE, was second on team with career-best 68 tackles (42, 26) and established school record with an SEC-best 14 sacks...Had perhaps best game of career against Alabama with three sacks, a forced fumble, a fumble recovery, and a pass deflection...Contributed nine tackles and three sacks in win over Memphis State...Had two-sack performance versus SMU, South Carolina, and Tulane...Notched season-best ten tackle effort plus a sack in game with Ole Miss...Junior totals included 46 stops (31, 15) and three sacks while starting every game at LDE...Had season-best seven tackles versus Alabama and racked up sacks against South Carolina, Georgia, and Mississippi State...In sophomore season, started all 11 games and contributed 52 total hits (31, 21) plus eight sacks and pair of fumble recoveries... Chipped in with three QB drops plus a fumble recovery against Texas... Had career-best 11 tackles plus pair of sacks versus Texas A&M...Was a reserve as a freshman and had 32 tackles (12, 20)...Racked up season-best seven stops in game with Rice...Majored in criminal justice...Best 40-yard dash time is 4.81.

PERSONAL: Single, spends off-season in Fort Worth, Texas...Hobbies include playing basketball, listening to music, and playing video games...Lists favorite movie as "Cooley High" and favorite TV show as "Martin"...Enjoys listening to Maze...Attended Trimble Tech in Fort Worth, lettering in football, basketball, and track...Full name is Henry Ford, born October 30, 1971 in Forth Worth, Texas.

LEE GISSENDANER



85

Height	5-9
Weight	
Born	10/25/71
College	Northwestern
Draft	6a, 187th



COLLEGE: Elusive open-field runner who is outstanding return man as well as reliable receiver...Four-year statistics at Northwestern included 156 receptions for 1878 yards (12.0 avg.) and 13 touchdowns...Finished career at Nú's second all-time leading receiver behind Richard Buchanan (197/2474)...Also returned 41 punts for 606

yards (outstanding 14.8 avg.) and one TD, and 34 kickoffs for 750 yards (22.1 avg) and a score... Was named to several All-Big Ten teams as a senior...Caught 58 balls for 669 yards (11.5 avg.) and five touchdowns, returned 16 punts for 223 yards (13.9 avg.), and brought back 17 kickoffs for 369 yards (21.7 avg.)...Scored TDs on two of four catches in game against Boston College... Versus Wisconsin, snagged nine balls for 98 yards and scored twice...In game with Minnesota, had 13 catches for 144 yards...Was Second Team All-America and First Team All-Big Ten as a junior...Also was named Big Ten's MVP by Chicago Tribune...Wildcats' Player of the Year...Led Big Ten in both receptions (68) and receiving yards (846, 12.4 avg.) and six TDs...Led the nation with an incredible 21.8 yards per punt return (15/327) and also returned 17 KOs for 381 yards (22.4 avg., 5th in Big Ten)...Scored TDs receiving, rushing, on punt return, and on kickoff return...Set school record with three punt returns for 121 yards including 72-yard TD and 56-yarder against Stanford (also had 14yard rushing TD in that game)... Was Big Ten Player of the Week with 244 total yards against Purdue...In that contest, caught six balls for 114 yards and two TDs (21, 70 yds.), returned three punts for 83 yards (27.7 avg.), and brought back two kickoffs for 47 yards...In 27-26 win over Illinois, had two touchdown catches including game-winner with 13 seconds remaining... Against Ohio State, caught eight passes for 127 yards, then snagged nine balls for 107 yards and had a 90-yard kickoff return for a TD versus Michigan State... Notched eight receptions for career-best 163 yards plus a TD in 27-25 win over Wisconsin...Sophomore totals showed 19 catches for 234 yards (12.3 avg.) and pair of scores to go with ten PRs for 56 yards...Caught two touchdown passes in game with Michigan... Was a reserve WR as a freshman, finishing with 11 receptions for 129 yards (11.7 avg.)...Five of those catches came versus Michigan State...Majored in organizational studies.

PERSONAL: Single, spends off-season in Stowe, Ohio...Hobbies include drawing, watching music videos, and playing basketball...Spends time as a motivational speaker to students entering high school...Lists favorite movie as "Do the Right Thing," favorite TV show as "Fresh Prince of Bel-Air," and favorite book as "The Invisible Man"...Enjoys listening to Whitney Houston...Attended Stow High School, lettering in football and track...Full name is Lee Fred Gissendaner, born October 25, 1971 in Stow, Ohio.

LE	MANSKI	HALL
Linebacker		
	Height 6-0 Weight 229 Born 11/24/70 College Alabama Draft 7, 220th	

COLLEGE: Very aggressive player with good range and toughness...Also has fine coverage skills...Began Alabama career as a safety before shift to linebacker...Completed four-year career at 'Bama with 192 tackles (123, 69), eight sacks, two interceptions, five fumble recoveries, and two forced fumbles...As a **senior**, earned Honorable Mention All-America and was a consensus First Team All-SEC choice...Finished year with team-best 76 tackles (48, 28), two pickoffs, and two sacks...Had nine tackles and a sack in win over Ole Miss and ten stops versus Auburn...Was SEC Defensive Player of the Week in victory over Mississippi State with eight tackles, two interceptions, a


forced fumble, a fumble recovery, and a blocked FG that he returned 60 yards for a TD...Earned First Team All-SEC honors as a **junior** and led Crimson Tide with 70 total hits (44, 26) plus three fumble recoveries and personal-best five sacks...Started every game at ROLB...Racked up pair of sacks against South Carolina plus ten tackles and a fumble recovery in win over LSG...Against Mississippi State, had season-high 15 hits plus a sack...Helped 'Bama win national championship with win over Miami in Sugar Bowl...Played strong safety for first three games of **sophomore** season before being moved to LB...Stats showed 30 tackles (19, 11) and a sack...In victory over Memphis State, had three hits, a sack, and a fumble recovery...Notched five tackles and a sack in Blockbuster Bowl win over Colorado...Was a reserve safety as a **freshman** and ended up with 16 tackles (12, 4) including season-best five versus Vanderbilt...Red-shirted as 1989 incoming freshman...Majored in criminal justice.

PERSONAL: Single, spends off-season in Valley, Alabama...Hobbies include fishing, hunting, and listening to music...Has expressed an interest in working for FBI...Enjoys listening to Paula Abdul and soul music...Attended Valley High School lettering in football and basketball...Was a first team All-State selection at quarterback in high school and also played DB...Full name is Lemanski Hall, born November 24, 1970 in Valley, Alabama.



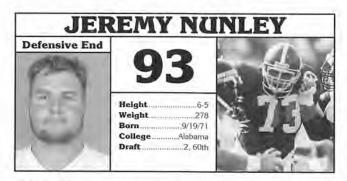
COLLEGE: Powerful runner with good blocking and pass-catching ability...Had successful four-year career at Florida State, finishing as fifth leading rusher in Seminole history...For career, carried 347 times for 2133 yards (6.1 avg.) and 13 touchdowns...Also caught 48 passes for 277 yards (5.8 avg.) and three scores, and completed three of five passes for 96 yards...Had seven career 100-yard games...Was consensus Second Team All-ACC selection as a senior with 134 rushes for career-best 825 yards (6.2 avg.)...Also had best season as receiver with 32 receptions for 184 yards and three scores...In rout of Duke, carried 13 times for 107 yards (54-yd. TD) and also caught three balls for 37 yards...In 28-10 victory over Miami, ran ten times for 98 yards including a 69-yard score...In 54-0 shutout of Wake Forest, ran for 116 yards on 16 totes...Gained over 90 yards against both Maryland (95 plus 1 TD rush., 1 TD rec.) and North Carolina State (90)... As a junior, gained 489 yards on 96 tries (5.1 avg.) with four touchdowns...Also grabbed six passes for 32 yards...Missed three games with knee strain...Picked up 101 yards on just 12 rushes in win over N.C. State... Had third longest TD run in Florida State history with 88varder against Wake Forest...In 27-14 Orange Bowl victory over Nebraska, had 101 yards rushing (1 TD) plus four catches for 61 yards...As a sophomore, carried 63 times for 392 yards (6.2 avg.) and three touchdowns...Contributed six catches for 50 yards...Ran for 96 yards on only nine attempts (1 TD) in triumph over Syracuse...Was MVP in 10-2 Cotton Bowl win over Texas A&M with 119 yards on 27 carries and three receptions for 20 yards...Saw extensive action as a freshman with 54 runs for 427 yards (7.9 avg.) and one TD...In just second college game, gained impressive 112 yards on just seven carries in victory over Georgia Southern...Rushed 12 times for 119 yards in win over South Carolina...Majored in criminology.

PERSONAL: Single, spends off-season in New Orleans...Attended St. Augustine High School in New Orleans, lettering in football...Received New Orleans all-Metro and Louisiana all-state honors as a senior, rushing for 1,071 yards and 16 touchdowns...Full name is Sean Jackson, born February 6, 1971 in New Orleans, Louisiana.



COLLEGE: Possesses outstanding speed for size... A devastating blocker who has athletic ability to also be top-notch receiver...Began career at Arizona as outside linebacker and thus totaled only eight catches for 94 yards and a TD...Had 12 tackles (9, 3) as LB...As a senior, played in every game and finished with six receptions for 74 yards (12.3 avg.)... Was credited with 36 knockdown blocks... Caught two balls for 41 yards in win over Arizona State...Totally dominated UCLA's Jamir Miller in game with Bruins... Played in all junior contests and had pair of catches for 20 yards with a touchdown...Got score on two-yard snag in victory over UCLA...Credited with several key blocks that led to big plays or touchdowns over course of season...Began sophomore season as outside LB before injuries forced shift to tight end for final two games...Finished with ten tackles (7, 3) including three against Cal-Long Beach... Was a backup LB as a freshman and had one solo (vs. Stanford)...Was redshirted as 1989 incoming freshman...Majored in mathematics.


PERSONAL: Single, spends off-season in Dallas, Texas...Spent summers working for United Way...Attended Bishop Dunne High School in Dallas, lettering in football, basketball, and track...Played tight end, defensive back, and punter while leading team to Texas state private school championship...Plays alto sax and violin...Full name Roderick Albert Lewis, born June 9, 1971 in Washington, D.C.



COLLEGE: Tremendous competitor with ability to play inside or outside...Enjoyed outstanding four-year career at Alabama, finishing with 139 tackles (77, 62), 19 sacks, and three pass breakups...Was a con-

sensus First Team All-SEC choice as a senior and was chosen to play in Senior Bowl...Started nine games at right end and two on the left side...Statistically, had career-bests in tackles (72), solos (41), assists (31), and sacks (10)...Had pair of sacks in games against Tennessee and Southern Mississippi...Recorded season-high ten tackles versus both Mississippi State and Auburn...Played both defensive end and nose tackle as a junior, finishing with 25 tackles (12, 13) and four sacks...In season-opening win over Vanderbilt, forced a fumble on the season's first play and also had a sack...Had season-high six tackles versus Florida in SEC title game... Notched pair of stops as Crimson Tide won national championship with win over Miami in Sugar Bowl...Played both left and right end as a sophomore and had 21 total hits (13, 8) plus a sack... Notched season-best six tackles against Georgia and contributed sack versus Temple... Was a Freshman All-America and All-SEC selection, ending up with 21 tackles (11, 10) and four sacks...Racked up five tackles in game with Vanderbilt and had pair of sacks in win over Cincinnati... Was redshirted as incoming freshman in 1989... Majored in sports management,

PERSONAL: Single, spends off-season in Tuscaloosa, Alabama...Hobbies include hunting, fishing, and golf...List favorite movie as "Platoon," favorite TV show as "Wings," and favorite book as "Lonesome Dove"...Enjoys listening to Stone Temple Pilots and Pantera...Attended Franklin County High School in Winchester, Tennessee, lettering in football, basketball, and baseball...Full name is Jeremy Jody Nunley, born September 19, 1971 in Winchester, Tennessee.



COLLEGE: Chosen with compensatory draft choice...Fierce competitor with exceptional size...A versatile player who has played both tackle and guard...As a **senior**, was consensus First Team All-ACC selection...Played left tackle for Cavaliers...Had four knockdowns as Virginia gained 466 yards in win over Ohio...Helped team rush for 241 yards in victory over Wake Forest...Started at LT as a **junior** as Virginia averaged impressive 235.4 rushing yards...Credited with six knockdowns as team romped for 557 yards in 53-0 shutout of Navy...Had key blocks to contribute to 315 yards rushing in triumph over Wake Forest...As a **sophomore**, started four games at RT and four games at RG...Also started Gator Bowl at right guard...Missed two games with knee injury...Helped Cavs rank second in ACC with average of 399.6 yards per game...Played in every game as **freshman** reserve at RT...Was redshirted in 1989 as an incoming freshman...Majored in literature.

PERSONAL: Single, spends off-season in Newport News, Virginia... Hobbies include weightlifting and reading... Lists favorite movie as "The Ten Commandments," favorite TV show as "Seinfeld," and favorite book as "Ender's Game" by Orson Scott Card... Enjoys listening to Willie Nelson and 10,000 Maniacs... Attended Hampton Road Academy, in Newport News, Virginia, lettering in football, basketball. and baseball... Full name is James Varrett Reid, born February 13, 1971 in Newport News, Virginia.

MALCOLM SEABRON



83



COLLEGE: Acquired with compensatory selection... Very dangerous after the catch, has outstanding speed, and will make tough catch over the middle...Timed by Oiler scouts at 4.39 in the 40-yard dash...Can also serve as return specialist...Was top target of Fresno State QB Trent Dilfer...Four-year Bulldog statistics included 86 receptions for 1802 yards, an outstanding 21.0-yard average, and 18 touchdowns...Other stats showed seven rushes for 34 yards, 57 punt returns for 451 yards (7.9 avg.) and three TDs, and three kickoff returns for 44 yards (14.7 avg.)...Despite injuries as a senior, was Honorable Mention All-WAC choice and earned trip to Senior Bowl...Missed four games including three due to dislocated elbow and one because of knee sprain...Totaled 16 catches for 262 yards (16.4 avg.) and had six scores...In win over Brigham Young, caught three balls for 83 yards including a 55-yard TD...Caught pair of touchdown passes against both Wyoming and UTEP...Ran 68 yards for a TD with a fumbled kickoff versus Colorado in Aloha Bowl...Earned Honorable Mention All-America and Second Team All-WAC accolades as a junior with career-bests in catches (41), yards (974), average per-catch (23.8), and TDs (9)...Also returned 13 punts for 142 yards (10.9 avg.)...Against Oregon State, snagged six balls for 160 yards and a TD...In win over Utah, caught three passes for 142 yards including career-best 92-yard TD that was longest reception ever on Fresno's home field...Grabbed six passes for 147 yards and a score in victory over San Diego State... Was Second Team All-Big West choice as a sophomore with 19 receptions for 365 yards (19.2 avg.) and two TDs...Also returned 41 punts for 294 yards (7.0 avg.) and a score...Started ten of 11 games at WR for Fresno State...In victory over Northern Illinois, had 74 receiving yards (55-yd. TD) and 45 yards on punt returns... Returned four punts for 107 yards including 64-yard TD in win over Pacific...Freshman numbers included ten catches for 201 yards and 20.1 average with a TD...Had 56-yard touchdown reception against Eastern Michigan... Majored in psychology.

PERSONAL: Single, spends off-season in Sacramento, California...Donates time to Sealley Circle Housing Project and the Oak Park Community...Hobbies include listening to music and playing basketball...Lists favorite movie as "Menace to Society," favorite TV show as "Tuesday or Thursday Night Fights on USA," and favorite book as George Orwell's "1984"...Enjoys listening to Ice Cube...Attended C.K. McClatchy High School in Sacramento, lettering in football and basketball...Went to same high school as former Oiler CB Steve Brown...Full name is Malcolm-Gregory Ali Seabron, born December 29, 1972 in San Francisco, California.

BARRON WORTHAM



52



COLLEGE: Drafted with Oilers' compensatory selection in sixth round...Powerful hitter who is known as big playmaker who always gives tremendous effort...Set school and conference tackling record during four-year career at UTEP...Ended up with 566 tackles (393, 173) to go with 12 sacks, six fumble recoveries, four forced fumbles, four interceptions, and 12 passes defensed... Named First Team All-WAC three successive years... Was a First Team All-America selection as a senior while also earning First Team All-WAC honors and being named that conference's Defensive Player of the Year... As team captain, started all 11 games at RILB...Contributed career-best 151 tackles (99, 52), three forced fumbles, and pair of interceptions... Was national player of the week with incredible game against UNLV that featured 26 tackles (16 solos), an interception, and a forced fumble...Credited with 13 tackles against New Mexico State, 15 versus Utah, 17 in contest with Air Force, and 14 against BYU...Against Colorado State, contributed 16 stops and a forced fumble...In junior campaign, earned First Team All-WAC accolades with 138 total hits (108, 30) and pair of sacks...Made 15 tackles and a fumble recovery against UNLV, adding 11 hits versus Colorado State...Notched 15 tackles, a sack, and a pass bat-down in game with Utah and racked up 19 tackles against Hawaii...Was named Sports Illustrated and WAC Player of the Week against Tulsa with 16 tackles and a blocked punt which he recovered in end zone for TD...Closed season with 22 tackles and a sack against Fresno State... Sophomore honors included First Team All-WAC and Honorable Mention All-America...Had 148 tackles (94, 54), four fumble recoveries, and four QB drops... Was in on 17 tackles versus New Mexico State and 13 against Hawaii...In season finale, had 15 stops, a sack, and a fumble recovery against Louisiana Tech...Was a Freshman All-America with 129 tackles (92, 37) plus career-high six sacks...Also named Second Team All-WAC and was conference's Newcomer of the Year...Contributed 14 total hits versus Sam Houston State, 12 plus a sack versus New Mexico, and 15 against Air Force...Redshirted as 1989 incoming freshman...Majored in graphic design.

PERSONAL: Single, spends off-season in Forth Worth, Texas...Donates time working with mentally handicapped children in Tarrant County, Texas...Hobbies include card collecting and drawing...Lists favorite movies as "The Crow" and "Blazing Saddles" and favorite TV shows as "Seinfeld," "Roseanne," and "Family Matters"...Enjoys listening to Toni Braxton...Attended Everman High in Everman, Texas, lettering in football and track...Full name is Barron Winfred Wortham, born November 1, 1969 in Forth Worth, Texas.

HOUSTON OILERS' 19

NO.	NAME	POS.	HT.	WT.	BIRTHDATE
36	Aldridge, Melvin	S	6-2	195	7/22/70
51	Barrow, Micheal	LB	6-1	236	4/19/70
23	Bishop, Blaine	S	5-9	197	7/24/70
59	Bowden, Joe	LB RB	5-11	230	2/25/70
33	Brown, Gary		5-11	233	7/1/69
17	Brown, Reggie	WR	6-1	195	5/5/70
22 16	Brown, Tony	CB P	5-9 5-11	183 202	5/15/70 11/29/59
14	Camarillo, Rich Carlson, Cody	QB	6-3	202	11/5/63
46	Carter, Pat	TE	6-4	258	8/1/66
79	Childress, Ray	DT	6-6	272	10/20/62
87	Coleman, Pat	WR	5-7	176	4/8/67
90	Davidson, Kenny	DE	6-5	288	8/17/67
66	Dawson, Doug	G	6-3	288	12/27/61
3	Del Greco, Al	PK	5-10	200	3/2/62
28	Dishman, Cris	CB	6-0	188	8/13/65
77	Donnalley, Kevin	T	6-5	305	6/10/68
38 80	Dumas, Mike Duncan, Curtis	S WR	6-0 5-11	188 184	3/18/69 1/26/65
96	Faryniarz, Brett	LB	6-3	230	7/23/65
55	Flannery, John	G/C	6-3	304	1/13/69
81	Givins, Ernest	WR	5-9	178	9/3/64
21	Hale, Chris	CB	5-8	179	1/4/66
82	Hannah, Travis	WR	5-7	161	1/31/70
72	Hopkins, Brad	T	6-3	306	9/5/70
24	Jackson, Steve	CB	5-8	182	4/8/69
84	Jeffires, Haywood	WR	6-2	201	12/12/64
56	Kozak, Scott	LB	6-3	222	11/28/65
57 29	Lathon, Lamar	LB CB	6-3 5-9	252 183	12/23/67 12/16/68
_	Lewis, Darryll				
20 47	Martin, Emanuel Maston, Le'Shai	CB RB	5-11 6-1	184 232	7/31/69 10/7/70
74	Matthews, Bruce	C	6-5	298	8/8/61
78	McCants, Keith	DE	6-3	265	4/19/68
25	McDowell, Bubba	S	6-1	198	11/4/66
48	Mills, John Henry	TE	6-0	222	10/31/69
94	Montgomery, Glenn	DT	6-0	282	3/31/67
63	Munchak, Mike	G	6-3	284	3/5/60
64	Norgard, Erik	G/C	6-1	282	11/4/65
26	Orlando, Bo	S	5-10	180	4/3/66
75 7	Peat, Todd	T/G	6-2	305	5/20/64
7 68	Richardson, Bucky	QB DT	6-1 6-6	228 318	2/7/69 4/14/69
31	Roberts, Tim Robertson, Marcus	S	5-11	197	10/2/69
50	Robinson, Eddie	LB	6-1	245	4/13/70
12	Salisbury, Sean	QB	6-5	217	3/9/63
89	Slaughter, Webster	WR	6-1	175	10/19/64
54	Smith, Al	LB	6-1	244	11/26/64
42	Stowers, Tommie	TE	6-3	240	11/18/66
71	Teeter, Mike	DE	6-3	272	10/4/67
70	Thomas, Stan	T	6-5	295	10/28/68
32 88	Tillman, Spencer Wellman, Gary	RB WR	5-11 5-9	206 173	4/21/64 8/9/67
44	White, Lorenzo	RB	5-9 5-11	222	4/12/66
73	Williams, David	T	6-5	292	6/21/66
97	Williams, Lee	DE/DT	6-6	275	10/15/62

94 VETERANS ROSTER

NFL EXP.	COLLEGE	HOMETOWN	HOW ACQUIRED
2	Murray State	Pittsburg, TX	FA 1993
2	Miami (Fla.)	Homestead, FL	D 2 1993
2	L. ill State	Indianapolis, IN	D 8 1993
3	Oklahoma	Mesquite, TX	D 5A 1992
4	Penn State	Williamsport, PA	D 8 1991
2	Alabama State	Miami, FL	FA 1993
3	Fresno State	Granada Hills, CA	D 5B 1992
14	Washington	Pico Rivera, CA	UFA 1994
8	Baylor	San Antonio, TX	D 3 1987
7	Florida State	Sarasota, FL	UFA 1994
10	Texas A&M	Richardson, TX	D 1A 1985
4	Mississippi	Cleveland, MS	D 9 1990, FA 1991
5	LSU	Shreveport, LA	UFA 1994
8	Texas	Houston, TX	FA 1990
11	Auburn	Coral Gables, FL	FA 1991
7	Purdue	Louisville, KY	D 5A 1988
4	North Carolina	Raleigh, NC	D 3B 1991
4	Indiana	Lowell, MI	D 2A 1991
8	Northwestern	Detroit, MI	D 10 1987
6	San Diego State	Rancho Cordiva, CA	FA 1994
4	Syracuse	Pottsville, PA	D 2C 1991
9	Louisville	St. Petersburg, FL	D 2 1986
6	USC	Monrovia, CA	FA 1994
2	USC	Hawthorne, CA	D 4 1993
2	Illinois	Moline, IL	D 1 1993
4	Purdue	Houston, TX	D 3A 1991
8	North Carolina State	Greensboro, NC	D 1B 1987
6	Oregon	Colton, OR	D 2 1989
5	Houston	Wharton, TX	D 1 1990
4	Arizona	La Puente, CA	D 2B 1991
2	Alabama State	Miami, FL	FA 1994
2	Baylor	Dallas, TX	FA 1993
12	USC	Arcadia, CA	D 1 1983
5	Alabama	Mobile, AL	FA 1993
6	Miami (Fla.)	Merntt Island, FL	D 3 1989
2	Wake Forest	Tallahassee, FL	D 5 1993
6	Houston	Gretna, LA	D 5 1989
13	Penn State	Scranton, PA	D 1 1982
5	Colorado	Arlington, WA	FA 1990
5	West Virginia	Berwick, PA	D 6 1989, FA 1990
7	Northern Illinois	Champaign, IL	UFA 1994
3	Texas A&M	Baton Rouge, LA	D 8 1992
3	Southern Mississippi	Atlanta, GA	D 5C 1992
4	Iowa State	Pasadena, CA	D 4B 1991
3	Alabama State	New Orleans, LA	D 2 1992
6	USC	Escondido, CA	UFA 1994
9	San Diego State	Stockton, CA	FA 1992
8	Utah State	Los Angeles, CA	D 6A 1987
3	Missouri	Kansas City, MO	FA 1994
3	Michigan	Fruitport, MI	FA 1993
4	Texas	San Diego, CA	FA 1993
8	Oklahoma	Tulsa, OK	D 5 '87, PB (S.F.) '92
3	USC	Westlake Hills, CA	D 5 1991
7	Michigan State	Ft. Lauderdale, FL	D 1 1988
6	Florida	Lakeland, FL	D 1 1989
11	Bethune-Cookman	Ft. Lauderdale, FL	T (S.D.) 1991


HOUSTON OILERS' 199

NO.	NAME	POS.	HT.	WT.	BIRTHDATE
86	Bailey, Mario	WR	5-9	162	11/30/70
30	Davis, Mike	CB	6-1	192	1/14/72
92	Ford, Henry	DE	6-3	284	10/30/71
85	Gissendaner, Lee	WR	5-9	175	10/25/71
61	Golden, Jimmy	G	6-4	290	9/20/70
53	Hall, Lemanski	LB	6-0	229	11/24/70
68 (B)	Harper, Shawn	T	6-4	292	7/9/68
41	Jackson, Sean	RB	6-1	222	2/6/71
98	Jennings, Willie	DT	6-3	285	10/29/71
49	Lewis, Roderick	TE	6-5	254	6/9/71
40	Luper, Curtis	RB	6-0	215	1/12/66
60	Neal, Jeff	G/T	6-1	289	4/10/68
93	Nunley, Jeremy	DE	6-5	278	9/19/71
67	Reid, Jim	T	6-6	306	2/13/71
83	Seabron, Malcolm	WR	6-0	194	12/29/72
27	Smith, Tracy	CB	5-9	190	8/5/69
75 (W)	Truitt, Leroy	DT	6-3	310	5/23/69
45	Turner, Darius	RB	5-11	235	1/3/70
62	Watson, Jim	G	6-2	294	8/17/71
69	Wesley, Dexter	G/T	6-3	289	10/14/70
39	Williams, James	CB	5-11	190	10/8/70
10	Williamson, Lee	QB	6-4	206	8/10/68
91	Witherspoon, Jimmy	LB	6-2	235	3/14/70
52	Wortham, Barron	LB	5-11	244	11/1/69



4 FIRST-YEAR ROSTER

NFL EXP.	COLLEGE	HOMETOWN	HOW ACQUIRED
1 R R	Washington Cincinnati Arkansas	Seattle, WA Springfield, OH Ft. Worth, TX	D 6 1992, FA 1994 D 4A 1994 D 1 1994
R R	Northwestern Rice	Stow, OH Alvin, TX	D 1 1994 D 6A 1994 FA 1994
R 1 R R	Alabama Indiana Florida State Savannah State Arizona	Valley, AL Columbus, OH New Orleans, LA College Park, GA Dallas, TX	D 7 1994 FA 1994 D 4B 1994 FA 1994 D 5A 1994
R 1 R R	Stephen F. Austin Howard Payne Alabama Virginia Fresno State	Charlotte, TX Houston, TX Winchester, TN Newport News, VA Sacramento, CA	FA 1994 FA 1994 D 2 1994 D 5B 1994 D 3 1994
1 1 1 R R	Tennessee Houston Washington Florida Texas A&M	Jonesboro, GA LaMarque, TX Downey, CA New Port Richey, FL Rockdale, TX	FA 1994 FA 1994 FA 1994 FA 1994 FA 1994
1 1 R R	Texas Southern Presbyterian (S.C.) Ouachita Baptist (A.R.) Texas-El Paso	Baton Rouge, LA Marietta, GA Hope, AR Everman, TX	FA 1994 FA 1994 FA 1994 D 6B 1994



1994 NUMERICAL ROSTER

3	Al Del GrecoPK	57	Lamar Lathon	LB
7	Bucky RichardsonQB	59	Joe Bowden	LB
10	Lee WilliamsonQB	60	Jeff Neal	G/T
12	Sean SalisburyQB	61	Jimmy Golden	G
14	Cody CarlsonQB	62	Jim Watson	G
16	Rich CamarilloP	63	Mike Munchak	G
17	Reggie BrownWR	64	Erik Norgard	G/C
20	Emanuel MartinCB	66	Doug Dawson	G/C
21	Chris HaleCB	67	Jim Reid	T
22	Tony BrownCB	68 (B) Shawn Harper	Т
23	Blaine BishopS	68 (W	/)Tim Roberts	DT
24	Steve JacksonCB	69	Dexter Wesley	G/T
25	Bubba McDowellS	70	Stan Thomas	
26	Bo OrlandoS	7 1	Mike Teeter	DE
27	Tracy SmithCB	72	Brad Hopkins	Т
28	Cris DishmanCB	73	David Williams	Т
29	Darryll LewisCB	74	Bruce Matthews	C
30	Mike DavisCB	75 (V	/)Leroy Truitt	DT
31	Marcus RobertsonS	75 (B) Todd Peat	T/G
32	Spencer TillmanRB	77	Kevin Donnalley	
33	Gary BrownRB	78	Keith McCants	
36	Melvin AldridgeS	79	Ray Childress	
38	Mike DumasS	80	Curtis Duncan	
39	James WilliamsCB	81	Ernest Givins	
40	Curtis LuperRB	82	Travis Hannah	
41	Sean JacksonRB	83	Malcolm Seabron	
42	Tommie StowersTE	84	Haywood Jeffires	WR
44	Lorenzo WhiteRB	85	Lee Gissendaner	WR
45	Darius TurnerRB	86	Mario Bailey	
46	Pat CarterTE	87	Pat Coleman	
47	Le'Shai MastonRB	88	Gary Wellman	WR
48	John Henry MillsTE	89	Webster Slaughter	WR
49	Roderick LewisTE	90	Kenny Davidson	
50	Eddie RobinsonLB	91	Jimmy Witherspoon	
51	Micheal BarrowLB	92	Henry Ford	
52	Barron WorthamLB	93	Jeremy Nunley	
53	Lemanski HallLB	94	Glenn Montgomery.	DT
54	Al SmithLB	96	Brett Faryniarz	
55	John FlanneryG/C	97	Lee Williams	
56	Scott KozakLB	98	Willie Jennings	DT

OILERS IN "PLAN B"

(1989 - 1992)

1989

Signed: FB Carl Byrum (Bills), DE Mark Garalczyk (Jets), **WR Kenny Jackson** (Eagles), TE Calvin Magee (Buccaneers), LB Matt Monger (Jets), DE/TE Colin Scotts (Cardinals), **C/G George Yarno** (Falcons).

Lost: DE Robert Banks (Browns), S Keith Bostic (Colts), LB Toby Caston (Lions), LB Kurt Crain (Packers), T John Davis (Bills), WR Willie Drewrey (Buccaneers), LB Mark Dusbabek (Vikings), QB Brent Pease (Dolphins), RB Spencer Tillman (49ers), T David Viaene (Patriots), FB Ray Wallace (Steelers), T Doug Williams (Seahawks), TE Jamie Williams (49ers).

1990

Signed: S David Arnold (Steelers), **WR Bernard Ford** (Cowboys), WR Carl Harry (Redskins), **DE Ezra Johnson** (Colts), **S Terry Kinard** (Giants) S Leander Knight (Jets), **WR/KR Gerald McNeil** (Browns), G Tommy Robison (Falcons).

Lost: S Jeff Donaldson (Chiefs), S Tracey Eaton (Cardinals), FB Tracy Johnson (Falcons), TE Bob Mrosko (Giants), DE Anthony Spears (Cowboys), TE Chris Verhulst (Broncos), C/G George Yarno (Packers).

1991

Signed: DE Robert Banks (Browns), S Eric Bergeson (Falcons), **LB Rick Graf** (Dolphins), S John Hagy (Bills), WR Richard Johnson (Lions), WR Cedric Jones (Patriots), RB Kerry Porter (Broncos).

Lost: CB Steve Brown (49ers), RB Victor Jones (Patriots), S Brett Tucker (Bills), PK Tony Zendejas (Rams).

1992

Signed: **CB Jerry Gray** (Rams), WR Jeff Query (Packers), **RB Spencer Tillman** (49ers).

Lost: LB Eric Fairs (Bills), WR Drew Hill (Falcons), WR Alex Johnson (Patriots), WR Tony Jones (Falcons).

Bold indicates players who made Oilers' final roster.



LOOKING FOR IN 1994...

Gary Brown...To become first Oiler since Earl Campbell to have consecutive 1000-yard rushing seasons. To move into tenth place on Oilers' all-time rushing list by passing Larry Moriarty's 1624...he has 1174. To move from seventh (tied with Billy Cannon) to third on the Oiler list for most 100-yard rushing games by passing Lorenzo White's six, Ronnie Coleman's six, Charlie Tolar's six, and Mike Rozier's eight...he has five.

Cody Carlson...To move from sixth to fourth place on the Oilers' all-time passing yardage list by passing Pete Beathard's 5128 and Ken Stabler's 5190...he has 3742. To move into fourth place on the Oiler's all-time passing attempts list by passing Stabler's 739 and Beathard's 824...he has 527. To move into fourth place on the Oiler's all-time passing completions list by passing Beathard's 379 and Stabler's 458...he has 311.

Pat Carter...To play in 100th career NFL game...he has 90.

Ray Childress... To lead Oiler defensive linemen in tackles for tenth consecutive season. To move into fourth place on the Oiler's career games played list by passing Robert Brazile's 147...he has 138.

Doug Dawson...To play in 100th career NFL game...he has 94.

Al Del Greco...To move from ninth (tied with Ernest Givins) to fifth place on Oilers' all-time scoring list by passing Drew Hill's 282, Ken Burrough's 288, Charlie Hennigan's 306, and Skip Butler's 330...he has 276 points. To move from second to first on the Oiler list for consecutive games scoring points by passing Blanda's 40...he has 39. To move from fifth to third place on the Oilers' all-time field goal list by passing Butler's 70 and Toni Fritsch's 81...he has 60.

Cris Dishman...To move into third place on Oilers' all-time interceptions list by passing Zeke Moore's 24, Ken Houston's 25, Mike Reinfeldt's 26, W.K. Hicks' 27, and Tony Banfield's 27...he has 23. To play in 100th career NFL game...he has 93.

Curtis Duncan...To reach 4000 career receiving yards...he has 3935.

Ernest Givins...To move from second to first place on Oilers' all-time receiving yards list by passing Drew Hill's 7477...he has 7414. To move from fourth to first place on the Oilers' all-time receiving TDs list by passing Hill's 47, Ken Burrough's 47, and Charlie Hennigan's 51...he has 45. To move from fifth to second on the team's all-time TD list by passing Hill's 47, Burrough's 48, and Hennigan's 51...he has 46. To move from ninth to sixth place on Oilers' all-time scoring list by passing Hill's 282, Burrough's 288, and Hennigan's 306...he has 276 points. To extend clubrecord streak of eight straight seasons with 50 or more receptions. To extend streak of 68 straight starts, third best in NFL among active receivers.

Haywood Jeffires...To record 400th career reception...he has 386. To reach 5000 career receiving yards...he has 4652. To score 40th career TD...he has 33. To move from fifth to third place on Oilers' all-time receptions list by passing Ken Burrough's 408 and Charlie Hennigan's 410...he has 386. To extend streak of 64 consecutive starts, fourth best in NFL among active receivers. To play in 100th career NFL game...he has 91.

Bruce Matthews...To earn seventh consecutive Pro Bowl berth. To extend team-best active streak of playing in 104 straight games and starting 101 straight games. To move from third to second place on the Oilers' career games played list passing Gregg Bingham's 173...he has 168.

Mike Munchak...To extend club-record streak of eight consecutive Pro Bowl berths. To move from fourth to third place on Oilers' career games played list by passing Gregg Bingham's 173...he has 159.

Webster Slaughter...To move into tenth place on Oilers' all-time receiving list by passing Charles Frazier's 177...he has 116 catches as an Oiler. To score 40th career TD...he has 36. To reach 20th career 100-yard game...he has 17. To reach 7000 career receiving yards...he has 6224.

Al Smith...To record 800th career tackle...he has 741. To lead team in tackles for fifth consecutive season.

Spencer Tillman...To play in 100th career NFL game...he has 99. **Lorenzo White...**To move from fourth to second place on Oilers' all-time rushing yardage list by passing Mike Rozier's 3426 and Hoyle Granger's 3514...he has 3322. To move from fourth to second place on Oilers' all-time rushing attempts list by passing Charlie Tolar's 908 and Rozier's 910...he has 809. To move from third to second place on Oilers' all-time rushing touchdowns list by passing Rozier's 27...he has 26. To move into first place on the Oilers' all-time receptions list by a running back and into ninth place on the Oilers' all-time receptions list for all players by passing Fred Willis' 179...he has 163.

Lee Williams...To record 90th career sack...he has 82.5.

ALL-TIME ROSTER

COACHES

(1960-1994)

BOLD indicates active with Oilers

A	M E II 4D III :
Armstrong, Neill1962-63	McFadin, "Bud" Lewis1966-70
Baggett, Charlie1993-94	Miller, Burnie
Baugh, Sammy1964-65	Nolan, Dick1981
Beatty, Bruce1973	Novak, Frank1989-94
Bettis, Tom1986-87, 1993-94	Padilla, Bob1984-85
Biles, Ed1974-80, 81-83	Palmer, Chris1990-92
Boghosian, Sam1974-75	Pardee, Jack1990-94
Bourgeois, Andy1973-83	Peccatiello, Larry1972-75
Breaux, Don1972	Peterson, Bill1972-73
Bugel, Joe1977-80	Petitbon, Richie1974-77
Bush, Frank1992-94	Phillips, O.A. "Bum"1974-80
Callahan, Ray1981-82	Phillips, Wade1976-80
Campbell, Hugh1984-85	Pitts, Elijah1981-82
Carpenter, Lew1973-74	Polsfoot, Fran1968-71, 75-76
Childress, Joe1966-70	Rapp, Vic1983
Conkright, W.F. "Red"1963-64	Reese, Floyd1986-89
Coury, Dick1994	Rice, George1975-76
Dalton, O. Kay1983-84	Roberts, Al1984-85
Devlin, John	Robinson, Wayne1966-67
Devore, Hugh1966-70	Ryan, Buddy1993
Dickson, George1971	Rymkus, Lou1960-61, 65
Dry, F.A1966-70	Saban, Nick1988-89
Durden, Earnel1903	Schlinkman, Walt1960-63, 65-71, 76
Eddy, Jim1990-92	Selcer, Dick1980-03, 65-71, 76
Ettinger, John1990-92	
	Sherman, Ray
Faragalli, Joe1985	Shipp, Ken1977-78
Fisher, Jeff1994	Shively, Doug
Gaines, Gene	Shofner, Jim1981-82
Galat, Joe1981	Simpson, Jackie1972
Gambold, Bob1978-82	Smith, Jerry1972
Gilbride, Kevin1989-94	Smith, Richard1988-92
Gillman, Sid1973-74	Speedie, Mac1960-61
Glanville, Jerry1984-89	Spencer, Joe1961-65
Helton, Kim1987-89	Stanley, Jim1990-94
Henning, Dan1972	Staub, Ralph1982-83
Hill, King1971-80	Steber, John1964
Houston, Ken1982-85	Studley, Chuck1983
Huff, Gary1986	Taylor, Hugh "Bones"1964-65
Hughes, Ed1971	Thomas, Pat1990-92
lvy, Frank "Pop"1962-63	Wallner, Fred1960-61
Jackson, Milt1986-88	Walsh, Bill1983-86
Jamieson, Dick1986-87	Watterson, Steve1988-94
Jones, June1987-88	Williams, Gregg1993-94
Jones, Ronnie1993	Woolley, Joe1973-75
Lemm, Wally1960-61, 66-70	Young, Bob1990-94
Lemmerman, Bruce1984-85	Young, John Paul1978-80
Madro, Joe1972-74	Yowarsky, Walt1971
McCalmon, Miller1986-87	Zwahlen, Ernie
McCullough, Ken1976	

PLAYERS

(1960-1993)

BOLD indicates active with Oilers

*Played in 1987 replacement games only

A	Anderson, Herbie [CB], Texas A&I91
Abraham, Robert [LB],	Anderson, Warren [WR], W. Virginia78
No. Carolina St82-87	Appleton, Scott [DT], Texas-Austin64-66
Akiu, Mike [WR], Hawaii85-86	Armstrong, Adger [RB], Texas A&M 80-82
Aldridge, Allen [DE], Prairie View71-72	Arnold, Walt [TE], New Mexico82-83
Aldridge, Melvin [S], Murray St93	Atchason, Jack [TE], W. Illinois60
Alexander, Willie [CB], Alcorn A&M71-79	Atkins, Bob [S], Grambling70-75
Allen, Dalva [DE], Houston60-61	Autry, Hank [C], So. Mississippi69-70
Allen, Gary [RB], Hawaii82	Avery, Steve [FB], No. Michigan89
Allen Geo. [DT], W. Texas State66-67	В
Allen, Patrick [CB], Utah State85-90	Babb, Gene [LB], Austin College62-63
Alm, Jeff [DT], Notre Dame90-93	Bailey, Harold [WR], Oklahoma St81-83
Alston, Mack [TE], Maryland State73-76	Bailey, Mario [WR], Washington92
Amundson, Geo. [RB], Iowa State73-74	Baker, Ed [QB], Lafayette72
Anderson, Billy [WB], Tulsa67	Baker, Jesse IDEI, Jacksonville St.(AL)79-87

Baker, Johnny [LB], Miss. State63-66	Cline, Doug [LB], Clemson60-66
Baker, Melvin [WR], Texas Southern72	Clinton, Charles [CB],
Banfield, Tony [CB], Okla. State60-65	San Jose State*87
Banks, Chuck [FB], W. Virginia Tech86	Cobble, Eric [RB], S.W. Texas St*87
Banks, Robert [DE], Notre Dame88	Cochrane, Kelly [QB], Miami (FL)72
Barber, Mike [TE], La. Tech76-81	Cole, Linzy [WR], Texas Christian71
Barnes, Pete [LB], Southern67-68	Coleman, Pat [WR],
Barrow, Micheal [LB], Miami (FL)93	Mississippi90-93
Bass, Glen [WR], E. Carolina67-68	Coleman, Ronnie [RB],
Baumgartner, S. [DE], Purdue77-79	Alabama A&M74-81
Beathard, Pete [QB], So. Calif67-69	Compton, Dick [WR], McMurray65
Bearns, Byron [DT], Notre Dame61	Cooks, Rayford [DE], No. Texas St.* 87
Beck, Braden [K], Stanford71	Cooper, Joe [K], Cal-Berkeley84
Beime, Jim [WR], Purdue68-73, 75-76 Bell, Billy ICBI, Lamar89	Corker, John [LB], Oklahoma St80-82 Cotney, Mark [S], Cameron St75
Belotti, George [C], So. Calif60-61	Cowlings, Al [LB], So. Calif73-74
Benson, Duane [LB], Hamline74-76	Craft, Donnie [RB], Louisville82-83
Bergey, Bruce [DT], UCLA71	Craig, Dobie [WR], Howard Payne64
Bethea, Eivin [DE],	Croyle, Phil [LB], Calif. Berk71-73
North Carolina A&T68-83	Culp, Curley [DT], Arizona St74-80
Beverly, David [P], Auburn74	Culpepper, Ed [DT], Alabama62-63
Billingsley, Ron [DT], Wyoming71-72	Cunningham, Dick [LB], Arkansas73
Bingham, Gregg [LB], Purdue73-84	Currier, Bill [DB], S. Carolina77-79
Birdsong, Craig [S], N. Texas State87	Curry, Bill [C], Georgia Tech73
Bishop, Blaine [8], Ball State93	Cutsinger, Gary [DE], Oklahoma St62-68
Bishop, Sonny [G], Fresno State64-69	D
Blahak, Joe [S], Nebraska73	Darby, Al [WR], Florida
Blanda, George [QB], Kentucky60-66	Darrington, Chris [WR], Weber St87
Blanks, Sid [RB], Texas A&I	Daum, Mitch [TE], Wyoming87 Davidson, Greg [C], No. Texas80-82
Bostic, Keith [5], Michigan	Davidson, Greg [C], No. Texas60-82 Davidson, Pete [WR], Citadel60
Boucher, Scott [G], N. E Louisiana*87	Davis, Bob [QB], Virginia67-69
Bowden, Joe [LB], Oklahoma 92-93	Davis, Bruce [T], UCLA
Boyette, Garland [LB], Grambling66-72	Davis, Donnie [TE], Southern70
Brabham, Danny [LB], Arkansas63-67	Davis, John [G/C], Georgia Tech87-88
Bradshaw, Craig [QB], Utah State 80	Davis, Marvin [LB], Southern74
Brantley, John [LB], Georgia89	Dawkins, Joe [RB], Wisconsin70-76
Brazile, Robert [LB], Jackson St75-84	Dawson, Doug [G], Texas90-93
Brezina, Bobby [RB], Houston63	Dawson, Rhett [WR], Florida St72
Briehl, Tom [LB], Stanford85-87	Dean, Jimmy [DE], Texas A&M78
Broadnax, Jerry [TE], Southern74	Del Greco, Al [K], Auburn91-93
Brooks, Billy [WR], Oklahoma81	Dempsey, Tom [K], Palomar, J.C77
Brooks, Leo [DT], Texas-Austin70-72	Dewveall, Willard [TE], SMU
Brown, Don [RB], Houston	Dickenson, Bo [RB], Miss. Southern63 Dickey, Lynn [QB], Kansas State71-75
	Dickey, Lynn [GD], Nansas State
	Dietrich John IKI Ball State* 87
Brown, Reggie [WR], Alabama St93	Dietrich, John [K], Ball State*87 Dirden, Johnnie IWRI, Sam Houston78
Brown, Reggie [WR], Alabama St93 Brown, Sonny [S], Oklahoma87	Dirden, Johnnie [WR], Sam Houston78
Brown, Reggie [WR], Alabama St93 Brown, Sonny [S], Oklahoma87 Brown, Steve [CB], Oregon83-90	Dirden, Johnnie [WR], Sam Houston78 Dishman, Cris [CB], Purdue88-93
Brown, Reggie [WR], Alabama St93 Brown, Sonny [S], Oklahoma	Dirden, Johnnie [WR], Sam Houston78
Brown, Reggie [WR], Alabama St93 Brown, Sonny [S], Oklahoma87 Brown, Steve [CB], Oregon83-90	Dirden, Johnnie [WR], Sam Houston78 Dishman, Cris [CB], Purdue88-93 Dixon, Joe [DT], Tulsa87 Dodge, Kirk [LB], Nev-Las Vegas86 Donaldson, Jeff [S], Colorado84-89
Brown, Reggle [WR], Alabama St93 Brown, Sonny [S], Oklahoma	Dirden, Johnnie [WR], Sam Houston78 Dishman, Cris [CB], Purdue88-93 Dixon, Joe [DI], Tulsa
Brown, Reggle [WR], Alabama St93 Brown, Sonny [S], Oklahoma	Dirden, Johnnie [WR], Sam Houston78 Dishman, Cris [CB], Purdue88-93 Dixon, Joe [DT], Tulsa
Brown, Reggle [WR], Alabama St93 Brown, Sonny [S], Oklahoma	Dirden, Johnnie [WR], Sam Houston78 Dishman, Cris [CB], Purdue88-93 Dixon, Joe [DT], Tulsa
Brown, Reggle [WR], Alabama St93 Brown, Sonny [S], Oklahoma	Dirden, Johnnie [WR], Sam Houston
Brown, Reggle [WR], Alabama St93 Brown, Sonny [S], Oklahoma	Dirden, Johnnie [WR], Sam Houston78 Dishman, Cris [CB], Purdue88-93 Dixon, Joe [DT], Tulsa
Brown, Reggle [WR], Alabama St93 Brown, Sonny [S], Oklahoma	Dirden, Johnnie [WR], Sam Houston
Brown, Reggle [WR], Alabama St93 Brown, Sonny [S], Oklahoma	Dirden, Johnnie [WR], Sam Houston
Brown, Reggle [WR], Alabama St93 Brown, Sonny [S], Oklahoma	Dirden, Johnnie [WR], Sam Houston
Brown, Reggle [WR], Alabama St93 Brown, Sonny [S], Oklahoma	Dirden, Johnnie [WR], Sam Houston
Brown, Reggle [WR], Alabama St93 Brown, Sonny [S], Oklahoma	Dirden, Johnnie [WR], Sam Houston
Brown, Reggle [WR], Alabama St93 Brown, Sonny [S], Oklahoma	Dirden, Johnnie [WR], Sam Houston
Brown, Reggle [WR], Alabama St93 Brown, Sonny [S], Oklahoma	Dirden, Johnnie [WR], Sam Houston
Brown, Reggle [WR], Alabama St93 Brown, Sonny [S], Oklahoma	Dirden, Johnnie [WR], Sam Houston
Brown, Reggle [WR], Alabama St93 Brown, Sonny [S], Oklahoma	Dirden, Johnnie [WR], Sam Houston
Brown, Reggle [WR], Alabama St93 Brown, Sonny [S], Oklahoma	Dirden, Johnnie [WR], Sam Houston78 Dishman, Cris [CB], Purdue88-93 Dixon, Joe [DT], Tulsa
Brown, Reggle [WR], Alabama St93 Brown, Sonny [S], Oklahoma	Dirden, Johnnie [WR], Sam Houston
Brown, Reggle [WR], Alabama St93 Brown, Sonny [S], Oklahoma	Dirden, Johnnie [WR], Sam Houston
Brown, Reggle [WR], Alabama St93 Brown, Sonny [S], Oklahoma	Dirden, Johnnie [WR], Sam Houston
Brown, Reggle [WR], Alabama St93	Dirden, Johnnie [WR], Sam Houston
Brown, Reggle [WR], Alabama St93 Brown, Sonny [S], Oklahoma	Dirden, Johnnie [WR], Sam Houston
Brown, Reggle [WR], Alabama St93 Brown, Sonny [S], Oklahoma	Dirden, Johnnie [WR], Sam Houston
Brown, Reggle [WR], Alabama St93 Brown, Sonny [S], Oklahoma	Dirden, Johnnie [WR], Sam Houston
Brown, Reggle [WR], Alabama St93 Brown, Sonny [S], Oklahoma	Dirden, Johnnie [WR], Sam Houston
Brown, Reggle [WR], Alabama St93 Brown, Sonny [S], Oklahoma	Dirden, Johnnie [WR], Sam Houston
Brown, Reggle [WR], Alabama St93 Brown, Sonny [S], Oklahoma	Dirden, Johnnie [WR], Sam Houston
Brown, Reggle [WR], Alabama St93 Brown, Sonny [S], Oklahoma	Dirden, Johnnie [WR], Sam Houston
Brown, Reggle [WR], Alabama St93 Brown, Sonny [S], Oklahoma	Dirden, Johnnie [WR], Sam Houston
Brown, Reggle [WR], Alabama St93 Brown, Sonny [S], Oklahoma	Dirden, Johnnie [WR], Sam Houston
Brown, Reggle [WR], Alabama St93 Brown, Sonny [S], Oklahoma	Dirden, Johnnie [WR], Sam Houston
Brown, Reggle [WR], Alabama St93 Brown, Sonny [S], Oklahoma	Dirden, Johnnie [WR], Sam Houston
Brown, Reggle [WR], Alabama St93 Brown, Sonny [S], Oklahoma	Dirden, Johnnie [WR], Sam Houston
Brown, Reggle [WR], Alabama St93 Brown, Sonny [S], Oklahoma	Dirden, Johnnie [WR], Sam Houston
Brown, Reggle [WR], Alabama St93 Brown, Sonny [S], Oklahoma	Dirden, Johnnie [WR], Sam Houston

Fisher, Ed [G], Arizona State74-82	Hoffman, Dalton [RB], Baylor64
Flannery, John [G/C],	Holigan, Henry [RB], Bishop College63
Syracuse91-93 Floyd, Don [DE], Texas Christian60-68	Holmes, Pat [DE], Texas Tech66-72 Holmes, Robert [RB], Southern71-75
Foote, James [QB], Delaware Valley74-76	Holston, Mike [WR], Morgan St81-84
Ford, Bernard [WR], Central Florida90	Hopkins, Andy [RB], S.F. Austin71
Foster, Eddie [WR], Houston77-78	Hopkins, Brad [T], Illinois93
Foster, Jerome [DE], Ohio State83-84	Hopkins, Roy [RB], Texas Southern67-71
Fowler, Jerry [G], N.W. Louisiana64	Houston, Ken [S], Prairie View67-72
Fox, Scott [LB], Austin Peay*	Howell, Pat [G], USC
France, Doug [T], Ohio State83-84 Franklin, Jerrell [G], Southern*87	Howfield, Ian [K], Tennessee
Frazier, Charles [WR], Texas Sou62-68	Humphrey, Buddy [QB], Baylor66 Hunt, Calvin [C], Baylor72-73
Frazier, Wayne [C], Auburn65	Hunt, Daryl [LB], Oklahoma79-84
Frazier, Willie [TE],	Hunt, Kevin [T], Doane (Neb)73-77
Arkansas A&M64-65, 71-75	Hunter, Herman [RB], Tennessee St*87
Freelon, Solomon [G], Grambling72-74	Husmann, Ed [DT], Nebraska61-65
Frey, Dick [G], Texas A&M	J
Fritsch, Toni [K], None	Jackson, Andrew [RB], Iowa State87
Fuller, William [DE], North Carolina86-93	Jackson, Bob [RB], New Mexico State64 Jackson, Kenny [WR], Penn State89
Funchess, Tom [T], Jackson State71-73	Jackson, Steve [CB], Purdue .91-93
G	Jacobs, Ray [DT], Howard Payne63
Garcia, Teddy [K], N.E. Louisiana90	James, Arrike [TE], Delta State87
Garrison, Gary [WR], San Diego St,77	James, John [P], Florida82-84
Gehring, Mark [TE], E. Washington*87	Jamison, Al [T], Colgate
Gerela, Roy [K], New Mexico St69-70 Germany, Willie [S], Morgan State75	Jancik, Bobby [S], Larnar Tech62-67
Giles, Jimmie [TE], Alcorn U77	Jaquess, Pete [CB], New Mexico64-65 Jefferson, Charles [DB], McNeese St79-80
Givins, Ernest [WR],	Jefferson, Thad [LB], Hawaii*87
Louisville86-93	Jeffires, Haywood [WR],
Glick, Freddy [S], Colorado St61-66	North Carolina State87-93
Golic, Mike [DT], Notre Dame85-87	Jenkins, Al [G], Morris Brown73
Goode, Tom [C], Miss. State62-65 Goodman, Brian [G], UCLA73-74	Johns, Pete [S], Tulane
Gordon, Bobby [S], Tennessee	Johnson, Al [S], Cincinnati72-78 Johnson, Alex [WR], Miami (FL)91
Gossett, Jeff [P], E. Illinois87	Johnson, Benny [CB], J.C. Smith70-73
Graf, Rick [LB], Wisconsin91-92	Johnson, Billy [WR], Widener74-80
Granger, Hoyle [RB], Miss. St66-70,72	Johnson, Byron [LB], Baylor*87
Grant, Ken [G], Howard Payne70	Johnson, Charley [QB], New Mex. St70-71
Gray, Jerry [CB], Texas92	Johnson, Ezra [DE], Morris Brown90-91
Gray, Leon [OT], Jackson St79-81 Greaves, Gary [DE], Miami (FL)60	Johnson, John H. [RB], Arizona St66
Green, Dave [P], Ohio73	Johnson, Kenny [S], Miss. State86-89 Johnson, Lee [P], Brigham Young85-87
Gresham, Bob [RB], W. Virginia73-74	Johnson, Mike [DE], Illinois84-85
Griffin, Larry [DB], No. Carolina86	Johnson, Rich [RB], Illinois69
Grimsley, John [LB], Kentucky84-90	Johnson, Richard [CB], Wisconsin85-92
Groman, Bill [WR], Heidelberg60-62,66	Johnson, Tracy [FB], Clemson89
Groth, Jeff [WR], Bowling Green79-80 Gruneisen, Sam [C], Villanova73	Johnson, Walter [LB],
Guy, Buzz [G], Duke	Louisiana Tech87-88 Johnston, Mark [CB], Northwestern60-63
Guidry, Paul [LB], McNeese St73	Joiner, Charlie [WR], Grambling69-72
Guzik, John [LB], Pittsburgh61	Joiner, Tim [LB], LSU83-84
н	Jolley, Lewis [RB], North Carolina72-73
Hadl, John [QB], Kansas76-77	Jones, Gene [CB], Rice61
Hagwood, Rickey [DE],	Jones, Harris [G], J.C. Smith73-74
South Carolina*	Jones, Quintin [S], Pittsburgh89-90 Jones, Sean [DE], Northeastern88-93
Hall, Ken [RB], Texas A&M60-61	Jones, Spike [P], Georgia70
Hamm, Bob [DE], Nevada Reno83-84	Jones, Tony [WR], Texas90-91, 93
Hannah, Travis [WR], USC93	Jones, Victor [RB], LSU90-91
Hardeman, Don [RB], Texas A&I75-77	Jones, Willie [DE], Kansas State67
Harris, Corey [WR], Vanderbilt	Joyner, Larry [S], Minnesota*87
Harris, Larry [G], Oklahoma State78 Harris, Leonard [WR], Texas Tech87-93	Joyner, Willie [RB], Maryland84
Hartwig, Carter [DB], USC79-84	Kafentzis, Kurt [S], Hawaii*87
Harvey, Claude [LB], Prairie View70-71	Kay, Bill [CB], Purdue81-83
Harvey, Jirn [G], Mississippi72	Kellemeyer, Doug [G], BYU*87
Hatchett, Derrick [CB], Texas83	Kelley, Mike [C/G], Notre Dame85-87
Havig, Dennis [G], Colorado	Kelly, Bob [DT], New Mexico St61-63
Hawkins, Nat [WR], Nevada-Las Vegas75 Hayes, Jim [DT], Jackson State65-66	Kempf, Florian [K], Pennsylvania82-84 Kendall, Chuck [S], UCLA60
Hayman, Conway [G], Delaware75-80	Kennard, Ken [DE], Angelo State77-83
Haymond, Alvin [S], Southern73	Kennedy, Mike [DB], Toledo84
Helluin, Jerry[DT], Tulane60	Kerbow, Randy [WR], Rice63-64
Henderson, Thomas [LB], Langston80	Kidd, Billy [C], Houston87
Hennigan, Charles [WR], N.W. La60-66	Kinard, Terry [S], Clemson90
Herchman, Bill [DT], Texas Tech62	Kinderman, Keith [RB], Florida St63, 65
Hicks, W.K. [CB], Texas Southern64-69 Highsmith, Alonzo [FB], Miarni (FL)87-89	Kiner, Steve [LB], Tennessee74-78 King, Claude [RB], Houston61
Highsmith, Walter [T], Florida A&M72	King, Kenny [RB], Oklahoma79
Hill, Drew [WR], Georgia Tech85-91	Kinney, George [DE], Wylie
Hill , Greg [CB], Oklahoma St83	Talliey, George [DL], Wylle
Hill, Kent [G], Georgia Tech86-87	Kirk, Ernest [DE], Howard Payne77
	Kirk, Ernest [DE], Howard Payne77 Klotz, Jack [T], Penn State64
Hines, Glen Ray [T], Arkansas66-70	Kirk, Ernest [DE], Howard Payne77 Klotz, Jack [T], Penn State64 Knight, Leander [S], Montclair State90
Hines, Glen Ray [T], Arkansas66-70 Hinton, Eddie [WR], Oklahoma73	Kirk, Ernest [DE], Howard Payne
Hines, Glen Ray [T], Arkansas66-70	Kirk, Ernest [DE], Howard Payne77 Klotz, Jack [T], Penn State64 Knight, Leander [S], Montclair State90

Kush, Rod [S], Nebraska-Omaha85-86	Morrison, Ron [T], New Mexico60
L CC	Moseley, Mark [K], S.F. Austin71-72
Ladd, Ernie [DT], Grambling66	Mrosko, Bob [TE], Penn State89
Lanphear, Dan [DE], Wisconsin60-62	Mullins, Eric [WR], Stanford84-85
Laraway, Jack [LB], Purdue	Munchak, Mike [G], Penn State82-93
Lathon, Lamar [LB], Houston90-93	Murdock, Guy [C], Michigan72
Lee, Jackey [QB], Cincinnati60-63, 66-67	Murphy, Mike [LB], SW Mo. State79
Ledbetter, Monte [WR],	Musgrove, Spain [T], Utah State70
N.W. Louisiana67	N
LeMoine, Jim [G], Utah State68-69	Naponic, Bob [QB], Illinois70
LeVias, Jerry [WR], So. Methodist69-70	Neil, Kenny [DE], Iowa State*87
Lewis, Darryll [CB], Arizona91-93	Nelson, Benny [S], Alabama64
Lewis, Jess [LB], Oregon State70	Nery, Ron [DE], Kansas State63
Lewis, Richard [LB], Portland St72	Newsome, Tony [CB], S.F. Austin87
Little, John [DT], Oklahoma St75-76	Nicholson, Oliver [LB], Texas So
Lou, Ron [C], Arizona State72-73, 76	Nielsen, Gifford [QB], BYU78-83 Nix, Kent [QB], Texas Christian72
Loveall, Calvin [CB], Idaho88 Luck, Oliver [QB], W. Virginia82-86	Norgard, Erik [C], Colorado90-93
Lumpkin, Ron [CB], Arizona State75	Norton, Jim [S], Idaho60-68
Lyday, Allen [S], Nebraska84-87	0
Lyles, Robert [LB], TCU84-90	Odom, Sammy [LB], N.W. Louisiana71
M	Olerich, Dave [LB], San Francisco71
Madsen, Lynn [DE], Washington86	Oliver, Hubert [FB], Arizona86
Maggs, Don [T/G], Tulane86-92	Onesti, Larry [LB], Northwestern62-65
Majors, Joe [DB], Florida State60	Orlando, Bo [S],
Manning, Archie [QB], Mississippi82-83	West Virginia90-93
Maples, Bobby [C], Baylor65-70	Otto, Bob [DE], Idaho State*87
Marcol, Chester [K], Hillsdale80	Owens, Joe [DE], Alcorn State76
Marcontell, Ed [G], Lamar Tech67 Marshall, Rich [DT], S.F. Austin67-68	Parker, Willie [DT], Arkansas AM&N67-70
Marshall, Wilber [LB], Florida93	Parks, Billy [WR],
Martin, Charles [DT], Livingston87	Cal St. Long Beach73-75
Martin, Emanuel [CB],	Parks, Dave [WR], Texas Tech73
Alabama St93	Parks, Jeff [TE], Aubum86-87
Maston, Le'Shai [RB], Baylor93	Parrish, Bemie [CB], Florida66
Matthews, Bruce [G/C], USC83-93	Parsley, Cliff [P], Oklahoma State77-82
Matusak, John [DT], Tampa73	Pastorini, Dan [QB], Santa Clara71-79
Mauck, Carl [C], Southern Illinois75-81	Peacock, Johnny [S], Houston69-70
Maxwell, Tommy [S], Texas A&M74	Pease, Brent [QB], Montana87-88 Peguese, Willis [DE], Miami (FL)90-92
Mayes, Ben [DT], Drake69 Mayo, Ron [TE], Morgan State73	Pennison, Jay [C], Nicholls St86-90
Mays, Damon [WR], Missouri92-93	Perkins, Willis [G], Texas Sou61-63
McCanless, Jim [G], Clemson60	Perry, Vernon [S], Jackson St79-82
McCants, Keith [DE], Alabama93	Perlo, Phil [G], Maryland60
McCloskey, Mike [TE], Penn State83-85	Petersmark, Brett [C], E. Michigan*87
McCollum, Bubba [DT], Kentucky74	Pettyjohn, Barry [T], Pittsburgh87
McConnell, Brian [LB], Michigan73	Phillips, Wes [T], Lenoir Rhyne79
McDaniel, Wahoo [LB], Oklahoma60	Pinkett, Allen [RB], Notre Dame86-91
McDole, Ron [DE], Nebraska62	Pitts, Hugh [C], Texas Christian60 Poole, Bob [TE], Clemson66-67
McDonald, Keith [WR], San Jose St.*87 McDowell, Bubba [S],	Poole, Larry [RB], Kent State78
Miami (FL)89-93	Post, Dickie [RB], Houston71
McFadin, Bud [DT], Texas Austin64-65	Pritchard, Ron [LB], Arizona State69-72
McLeod, Bob [TE],	´ `
Abilene Christian61-65	Queen, Jeff [TE], Morgan State74
McMillian, Audrey [CB], Houston85-87	Quinn, Steve [C], Notre Dame68
McNeil, Gerald [WR], Baylor90	R
McNeil, Clifton [WR], Grambling73	Randall, Tom [G], Iowa State79
McPherson, Don [QB], Syracuse90	Randle, Tate [DB], Texas Tech82 Ransom, Brain [QB], Tenn. St83-84
Meadows, Darryl [DB], Toledo83-84 Meads, Johnny [LB], Nicholis State84-92	Reaves, John [QB], Florida81
Meredith, Dudley [DT], Lamar Tech63-68	Reed, Alvin [TE], Prairie View67-72
Merkens, Guido [DB/WR],	Reed, Leo [G], Colorado St61
Sam Houston78-80	Regner, Tom [G], Notre Dame67-72
Meyer, John [LB], Notre Dame66-67	Reihner, Geo. [G], Penn State77-80, 82
Meyer, John [LB], Notre Dame	Reinfeldt, Mike [S],
Meyer, John [LB], Notre Dame66-67 Michael, Rich [T], Ohio State60-66 Mikołas, Doug [NT], Portland State88	Reinfeldt, Mike [S], Wisconsin-Milwaukee76-83
Meyer, John [LB], Notre Dame	Reinfeldt, Mike [S], Wisconsin-Milwaukee76-83 Renfro, Mike [WR], TCU78-83
Meyer, John [LB], Notre Dame 66-67 Michael, Rich [T], Ohio State 60-66 Mikolas, Doug [NT], Portland State 88 Miller, Bill [DT], N. Mexico Highlands 62 Miller, Clay [T], Michigan* 87	Reinfeldt, Mike [S], 76-83 Wisconsin-Milwaukee 76-83 Renfro, Mike [WR], TCU 78-83 Rhome, Jerry [QB], Tulsa 70
Meyer, John [LB], Notre Dame	Reinfeldt, Mike [S], "76-83 Wisconsin-Milwaukee 76-83 Renfro, Mike [WR], TCU 78-83 Rhome, Jerry [QB], Tulsa 70 Rice, Andy [DT], Texas Southern 67
Meyer, John [LB], Notre Dame 66-67 Michael, Rich [T], Ohio State 60-66 Mikolas, Doug [NT], Portland State 88 Miller, Bill [DT], N. Mexico Highlands 62 Miller, Clay [T], Michigan* 87 Miller, Ralph [G], Alabama State 72-73 Mills, John Henry [TE],	Reinfeldt, Mike [S]. 76-83 Wisconsin-Milwaukee 76-83 Renfro, Mike [WR], TCU 78-83 Rhome, Jerry [QB], Tulsa 70 Rice, Andy [DT], Texas Southern 67 Rice, Floyd [LB], Alcorn A&M 71-73
Meyer, John [LB], Notre Dame 66-67 Michael, Rich [TJ, Ohio State 60-66 Mikolas, Doug [NT], Portland State 68 Miller, Bill [DT], N. Mexico Highlands 62 Miller, Clay [T], Michigan* 87 Miller, Ralph [G], Alabarna State 72-73 Mills, John Henry [TE], Wake Forest	Reinfeldt, Mike [S], "76-83 Wisconsin-Milwaukee 76-83 Renfro, Mike [WR], TCU 78-83 Rhome, Jerry [QB], Tulsa 70 Rice, Andy [DT], Texas Southern 67 Rice, Floyd [LB], Alcorn A&M 71-73 Rice, George [DT], Louisiana St. 66-70
Meyer, John [LB], Notre Dame 66-67 Michael, Rich [T], Ohio State 60-66 Mikolas, Doug [NT], Portland State 88 Miller, Bill [DT], N. Mexico Highlands 62 Miller, Clay [T], Michigan* 87 Miller, Ralph [G], Alabama State 72-73 Mills, John Henry [TE],	Reinfeldt, Mike [S]. 76-83 Wisconsin-Milwaukee 76-83 Renfro, Mike [WR], TCU 78-83 Rhome, Jerry [QB], Tulsa 70 Rice, Andy [DT], Texas Southern 67 Rice, Floyd [LB], Alcorn A&M 71-73
Meyer, John [LB], Notre Dame	Reinfeldt, Mike [S], Wisconsin-Milwaukee 76-83 Renfro, Mike [WR], TCU 78-83 Rhome, Jerry [QB], Tulsa 70 Rice, Andy [DT], Texas Southern 67 Rice, Floyd [LB], Alcorn A&M 71-73 Rice, George [DT], Louisiana St. 66-70 Richardson, Bucky [QB], 92-93 Richardson, Mike [RB], SMU 69-71
Meyer, John [LB], Notre Dame	Reinfeldt, Mike [S], Wisconsin-Milwaukee
Meyer, John [LB], Notre Dame	Reinfeldt, Mike [S]. Wisconsin-Milwaukee 76-83 Renfro, Mike [WR], TCU 78-83 Rhome, Jerry [QB], Tulsa 70 Rice, Ardy [DT], Texas Southern 67 Rice, Floyd [LB], Alcorn A6M 71-73 Rice, George [DT], Louisiana St 66-70 Richardson, Bucky [QB], 92-93 Richardson, Mike [RB], SMU 69-71 Rieves, Charles [LB], Houston 64 Riley, Avon [LB], UCLA 81-86
Meyer, John [LB], Notre Dame	Reinfeldt, Mike [S], 76-83 Wisconsin-Milwaukee 76-83 Renfro, Mike [WR], TCU 78-83 Rhome, Jerry [QB], Tulsa 70 Rice, Andy [DT], Texas Southern 67 Rice, Floyd [LB], Alcorn A6M 71-73 Rice, George [DT], Louisiana St. 66-70 Richardson, Bucky [QB], 92-93 Richardson, Mike [RB], SMU 69-71 Rieves, Charles [LB], Houston 64 Riley, Avon [LB], UCLA 81-86 Roaches, Carl [KR], Texas A6M 80-84
Meyer, John [LB], Notre Dame	Reinfeldt, Mike [S], Wisconsin-Milwaukee
Meyer, John [LB], Notre Dame	Reinfeldt, Mike [S]. 76-83 Wisconsin-Milwaukee 76-83 Renfro, Mike [WR], TCU 78-83 Rhome, Jerry [QB], Tulsa 70 Rice, Ardy [DT], Texas Southern 67 Rice, George [DT], Louisiana St. 66-70 Richardson, Bucky [QB], 92-93 Richardson, Mike [RB], SMU 69-71 Rieves, Charles [LB], Houston 64 Riley, Avon [LB], UCLA 81-86 Roaches, Carl [KR], Texas A&M 80-84 Roberts, Guy [LB], Maryland 72-75 Roberts, Tim [DT], 72-75
Meyer, John [LB], Notre Dame	Reinfeldt, Mike [S], Wisconsin-Milwaukee
Meyer, John [LB], Notre Dame	Reinfeldt, Mike [S]. Wisconsin-Milwaukee 76-83 Renfro, Mike [WR], TCU 78-83 Rhome, Jerry [QB], Tulsa 70 Rice, Ardy [DT], Texas Southern 67 Rice, George [DT], Louisiana St. 66-70 Richardson, Bucky [QB], 92-93 Richardson, Mike [RB], SMU 69-71 Rieves, Charles [LB], Houston 64 Riley, Avon [LB], UCLA 81-86 Roaches, Carl [KR], Texas A&M 80-84 Roberts, Guy [LB], Maryland 72-75 Roberts, Tim [DT], 50. Mississippi 92-93 Robertson, Marcus [S], 68
Meyer, John [LB], Notre Dame	Reinfeldt, Mike [S], Wisconsin-Milwaukee 76-83 Renfro, Mike [WR], TCU 78-83 Rhome, Jerry [QB], Tulsa 70 Rice, Andy [DT], Texas Southern 67 Rice, George [DT], Louisiana St 66-70 Richardson, Bucky [QB], 92-93 Richardson, Mike [RB], SMU 69-71 Rieves, Charles [LB], Houston 64 Riley, Avon [LB], UCLA 81-86 Roberts, Carl [KR], Texas A&M 80-84 Roberts, Guy [LB], Manyland 72-75 Roberts, Tim [DT], 92-93 Robertson, Bob [T], Illinois 68 Robertson, Marcus [S], 10wa State 91-93
Meyer, John [LB], Notre Dame	Reinfeldt, Mike [S], Wisconsin-Milwaukee
Meyer, John [LB], Notre Dame	Reinfeldt, Mike [S], Wisconsin-Milwaukee 76-83 Renfro, Mike [WR], TCU 78-83 Rhome, Jerry [QB], Tulsa 70 Rice, Andy [DT], Texas Southern 67 Rice, George [DT], Louisiana St 66-70 Richardson, Bucky [QB], 92-93 Richardson, Mike [RB], SMU 69-71 Rieves, Charles [LB], Houston 64 Riley, Avon [LB], UCLA 81-86 Roberts, Carl [KR], Texas A&M 80-84 Roberts, Guy [LB], Manyland 72-75 Roberts, Tim [DT], 92-93 Robertson, Bob [T], Illinois 68 Robertson, Marcus [S], 10wa State 91-93

Rodgers, Willie [RB], Kentucky State .72-75	Tolbert, Jim [CB], Lincoln72
Romano, Jim [C], Penn State84-86	Towns, Morris [T], Missouri77-83
Rossovich, Tim [LB], So. California76	Trammell, Allen [S], Florida66
Rozier, Mike [RB], Nebraska85-90	
	Trask, Orville [DT], Rice60-61
Rucker, Conrad [TE], Southern78-79	Trull, Don [QB], Baylor64-69
Rudolph, Council [DE], Kentucky State72	Tullis, Willie [DB], Troy State81-84
Rushing, Marion [LB], Southern Illinois68	Tumer, Dwain [DT], Rice*87
8	` a
Salem, Harvey [T], Cal-Berkeley83-86	Underwood, Olen [LB], Texas66-70
Sampson, Greg [T], Stanford72-78	, , , , , ,
Saul, Ron [G], Michigan State70-75	Valentine, Ira [RB], Texas A&M87
Sawyer, John [TE], So. Mississippi75-76	Vanoy, Vemon [DT], Kansas73
Schmidt, Bob [C], Minnesota61-63	Veasey, Craig [DT], Houston92-93
Schuhmacher, John [G], USC78-85	Verhulst, Chris [TE], Chico State88-89
Seale, Eugene [LB], Lamar87-92	Viltz, Theo [CB], So. California66
Severson, Jeff [S],	Vogel, Paul [LB], South Carolina*87
Cal. State Long Beach73-74	Voight, Mike [RB], N. Carolina77
Shirkey, George [DT], S.F. Austin60-61	w
Simerson, John [G], Purdue60	Wainscott, Lloyd [LB], Texas69-70
Simonsen, Todd [T], So. Dakota State76	Walker, Wayne [K], N.W. Louisiana68
Skaugstad, Daryle [DT],	Wallace, Ray [FB], Purdue86-87
Cal-Berkely81-82	Wallner, Fred [G], Notre Dame60
Slack, Reggie [QB], Auburn90-91	Walls, Herkie [WR], Texas83-84
Slaughter, Webster [WR],	Walsh, Ward [RB], Colorado71-72
San Diego St92-93	Walters, Joey [WR], Clemson87
Sledge, Leroy [RB], Bakersfield J.C71	Walton, Sam [T], East Texas State71
Small, Donovan [S], Minnesota*87	Washington, Ted [LB], Miss. Valley73-82
Smiley, Tom [RB], Lamar Tech70	Washington, Vic [RB], Wyoming74
Smith, Al [LB], Utah State87-93	Watson, Ed [LB], Grambling
Smith, Bob [S], Miami (OH)68	Webster, George [LB], Michigan St 67-72
Smith, Bubba [DE], Michigan State75-76	Wegener, Bucky [DT], Missouri62-63
Smith, Dave [RB], Ripon60-64	Weger, Mike [S], Bowling Green76-77
Smith, Dave [WR], Indiana-Pa72	Weir, Sammy [WR], Arkansas State65
Smith, Doug [DT], Auburn85-92	Wellman, Gary [WR], USC91-93
Smith, Larry [LB], Kentucky*87	Wells, Robert [T], J.C. Smith72
Smith, Sid [C], So. California74	Wells, Terence [RB], So. Mississippi74
Smith, Tim [WR], Nebraska80-86	Wharton, Hogan [G], Houston60-63
Smith, Tody [DE], So. California73-76	White, Bob [RB], Ohio State60
Sochia, Brian [DT], N.W. Oklahoma83-85	White, Jim [DE], Colorado State74-75
Sowells, Rich [DB], Alcorn State77	White, John [TE], Texas Southern60-61
Spears, Anthony [DE], Portland State89	White, Lorenzo [RB],
Spence, Julian [S], Huston-Tilotson60-61	Michigan State88-93
Spikes, Jack [RB], Texas Christian65	White, Robert, [CB], Lamar*87
Stabler, Ken [QB], Alabama80-81	Whitley, Wilson [DT], Houston83
Steinfeld, Al [G/T], C.W. Post83	Whittington, C.L. [FS], Prairie View74-78
Steinkuhler, Dean [G/T], Nebraska84-91	Wilkerson, Doug [G], N. Carolina Cent70
Steinkuhler, Dean [G/T], Nebraska84-91 Stemrick, Greg [CB], Colorado St75-82	Wilkerson, Doug [G], N. Carolina Cent70 Williams, David [T], Florida89-93
Steinkuhler, Dean [G/T], Nebraska84-91 Stemrick, Greg [CB], Colorado St75-82 Stensrud, Mike [DT], Iowa State79-85	Wilkerson, Doug [G], N. Carolina Cent70 Williams, David [T], Florida89-93 Williams, Doug [T/G], Texas A&M86-88
Steinkuhler, Dean [G/T], Nebraska84-91 Sternrick, Greg [CB], Colorado St75-82 Stensrud, Mike [DT], Iowa State79-85 Stith, Carel [DT], Nebraska67-69	Wilkerson, Doug [G], N. Carolina Cent70 Williams, David [T], Florida89-93 Williams, Doug [T/G], Texas A&M86-88 Williams, Jamie [TE], Nebraska84-88
Steinkuhler, Dean [G/T], Nebraska84-91 Sternrick, Greg [CB], Colorado St75-82 Stensrud, Mike [DT], Iowa State79-85 Stith, Carel [DT], Nebraska	Wilkerson, Doug [G], N. Carolina Cent70 Williams, David [T], Florida89-93 Williams, Doug [T/G], Texas A&M86-88 Williams, Jamie [TE], Nebraska84-88 Williams, Lee [DE],
Steinkuhler, Dean [G/T], Nebraska	Wilkerson, Doug [G], N. Carolina Cent70 Williams, David [T], Florida89-93 Williams, Doug [I/G], Texas A&M86-88 Williams, Jamie [TE], Nebraska84-88 Williams, Lee [DE], Bethune-Cookman91-93
Steinkuhler, Dean [G/T], Nebraska	Wilkerson, Doug [G], N. Carolina Cent70 Williams, David [T], Florida89-93 Williams, Doug [T/G], Texas A&M86-88 Williams, Jamie [TE], Nebraska84-88 Williams, Lee [DE], Bethune-Cookman91-93 Williams, Maxie [G], S.E. Louisiana65
Steinkuhler, Dean [G/T], Nebraska	Wilkerson, Doug [G], N. Carolina Cent70 Williams, David [T], Florida89-93 Williams, Doug [I/G], Texas A&M86-88 Williams, Jamie [TE], Nebraska84-88 Williams, Lee [DE], Bethune-Cookman91-93
Steinkuhler, Dean [G/T], Nebraska	Wilkerson, Doug [G], N. Carolina Cent70 Williams, David [T], Florida89-93 Williams, Doug [T/G], Texas A&M86-88 Williams, Jamie [TE], Nebraska84-88 Williams, Lee [DE], Bethune-Cookman91-93 Williams, Maxie [G], S.E. Louisiana
Steinkuhler, Dean [G/T], Nebraska84-91 Stemrick, Greg [CB], Colorado St75-82 Stensrud, Mike [DT], Iowa State79-85 Stith, Carel [DT], Nebraska67-69 Stoepel, Terry [T], Tulsa70 Stone, Donnie [RB], Arkansas	Wilkerson, Doug [G], N. Carolina Cent70 Williams, David [T], Florida89-93 Williams, Doug [I7G], Texas A&M86-88 Williams, Jamie [TE], Nebraska84-88 Williams, Lee [DE], Bethune-Cookman
Steinkuhler, Dean [G/T], Nebraska	Wilkerson, Doug [G], N. Carolina Cent70 Williams, David [T], Florida89-93 Williams, Doug [T/G], Texas &&M84-88 Williams, Jamie [TE], Nebraska84-88 Williams, Lee [DE], Bethune-Cookman91-93 Williams, Maxie [G], S.E. Louisiana65 Williams, Oliver [WR], Illinois*87 Williams, Richard [RB], Memphis State82 Williams, Richard [RB], Memphis State84
Steinkuhler, Dean [G/T], Nebraska	Wilkerson, Doug [G], N. Carolina Cent70 Williams, David [T], Florida89-93 Williams, Doug [T/G], Texas A&M86-88 Williams, Doug [T/G], Texas A&M84-88 Williams, Jee [DE], Bethune-Cookman91-93 Williams, Maxie [G], S.E. Louisiana
Steinkuhler, Dean [G/T], Nebraska	Wilkerson, Doug [G], N. Carolina Cent70 Williams, David [T], Florida89-93 Williams, Doug [I7G], Texas A&M86-88 Williams, Jamie [TE], Nebraska84-88 Williams, Lee [DE], Bethune-Cookman
Steinkuhler, Dean [G/T], Nebraska	Wilkerson, Doug [G], N. Carolina Cent70 Williams, David [T], Florida89-93 Williams, Doug [I7G], Texas &&M86-88 Williams, Jamie [TE], Nebraska84-88 Williams, Lee [DE], Bethune-Cookman91-93 Williams, Maxie [G], S.E. Louisiana65 Williams, Oliver [WR], Illinois*87 Williams, Ralph [G], Southern82 Williams, Richard [RB], Memphis State84 Williams, Sam [CB], New Mexico Highlands76 Willis, Fred [RB], Boston College72-77
Steinkuhler, Dean [G/T], Nebraska	Wilkerson, Doug [G], N. Carolina Cent70 Williams, David [T], Florida89-93 Williams, Doug [T/G], Texas &EM86-88 Williams, Jamie [TE], Nebraska84-88 Williams, Lee [DE], Bethune-Cookman91-93 Williams, Maxie [G], S.E. Louisiana65 Williams, Oliver [WR], Illinois*87 Williams, Richard [RB], Memphis State84 Williams, Sam [CB], New Mexico Highlands76 Willis, Fred [RB], Boston College72-77 Wilson, J.C. [DB], Pittsburgh78-83
Steinkuhler, Dean [G/T], Nebraska	Wilkerson, Doug [G], N. Carolina Cent70 Williams, David [T], Florida89-93 Williams, Doug [I7G], Texas &&M86-88 Williams, Jamie [TE], Nebraska84-88 Williams, Lee [DE], Bethune-Cookman
Steinkuhler, Dean [G/T], Nebraska 84-91 Stemrick, Greg [CB], Colorado St. 75-82 Stensrud, Mike [DT], Iowa State. 79-85 Stith, Carel [DT], Nebraska 67-69 Stoepel, Terry [T], Tulsa 70 Stone, Donnie [RB], Arkansas 66 Stotter, Rich [LB], Houston 68 Strahan, Arthur [DE], Texas Southern 65 Stringer, Art [LB], Ball State 77-81 Stroth, Vince [G], BYU 87-88 Studway, Mark [DE], Tennessee 84 Studdard, Les [C], Texas 83 Sturm, Jerry [C], Illinois 71 Sucj, Bob [S], Michigan State 62 Sullivan, Kent [P], Cal Lutheran 91, 93	Wilkerson, Doug [G], N. Carolina Cent70 Williams, David [T], Florida89-93 Williams, Doug [I7G], Texas &&M86-88 Williams, Jamie [TE], Nebraska84-88 Williams, Jee [DE], Bethune-Cookman91-93 Williams, Maxie [G], S.E. Louisiana65 Williams, Oliver [WR], Illinois*82 Williams, Ralph [G], Southern82 Williams, Richard [RB], Memphis State84 Williams, Sam [CB], New Mexico Highlands76 Willis, Fred [RB], Boston College72-77 Wilson, J.C. [DB], Pittsburgh78-83 Wilson, Tim [RB/TE], Maryland77-82 Wisener, Gary [CB], Baylor
Steinkuhler, Dean [G/T], Nebraska	Wilkerson, Doug [G], N. Carolina Cent70 Williams, David [T], Florida89-93 Williams, Doug [I7G], Texas &&M86-88 Williams, Jamie [TE], Nebraska84-88 Williams, Lee [DE], Bethune-Cookman
Steinkuhler, Dean [G/T], Nebraska 84-91 Stemrick, Greg [CB], Colorado St. 75-82 Stensrud, Mike [DT], Iowa State. 79-85 Stith, Carel [DT], Nebraska 67-69 Stoepel, Terry [T], Tulsa 70 Stone, Donnie [RB], Arkansas 66 Stotter, Rich [LB], Houston 68 Strahan, Arthur [DE], Texas Southern 65 Stringer, Art [LB], Ball State 77-81 Stroth, Vince [G], BYU 87-88 Studway, Mark [DE], Tennessee 84 Studdard, Les [C], Texas 83 Sturm, Jerry [C], Illinois 71 Sucj, Bob [S], Michigan State 62 Sullivan, Kent [P], Cal Lutheran 91, 93	Wilkerson, Doug [G], N. Carolina Cent70 Williams, David [T], Florida89-93 Williams, Doug [I7G], Texas &&M86-88 Williams, Jamie [TE], Nebraska84-88 Williams, Jee [DE], Bethune-Cookman91-93 Williams, Maxie [G], S.E. Louisiana65 Williams, Oliver [WR], Illinois*82 Williams, Ralph [G], Southern82 Williams, Richard [RB], Memphis State84 Williams, Sam [CB], New Mexico Highlands76 Willis, Fred [RB], Boston College72-77 Wilson, J.C. [DB], Pittsburgh78-83 Wilson, Tim [RB/TE], Maryland77-82 Wisener, Gary [CB], Baylor
Steinkuhler, Dean [G/T], Nebraska	Wilkerson, Doug [G], N. Carolina Cent70 Williams, David [T], Florida89-93 Williams, Doug [I7G], Texas &&M86-88 Williams, Jamie [TE], Nebraska84-88 Williams, Lee [DE], Bethune-Cookman
Steinkuhler, Dean [G/T], Nebraska 84-91 Stemrick, Greg [CB], Colorado St. 75-82 Stensrud, Mike [DT], Iowa State 79-85 Stith, Carel [DT], Nebraska 67-69 Stoepel, Terry [T], Tulsa 70 Stone, Donnie [RB], Arkansas 66 Stotter, Rich [LB], Houston 68 Strahan, Arthur [DE], Texas Southern 65 Stringer, Art [LB], Ball State 77-81 Stroth, Vince [G], BYU 87-88 Studaway, Mark [DE], Tennessee 84 Studdard, Les [C], Texas 83 Sturm, Jerry [C], Illinois 71 Suci, Bob [S], Michigan State 62 Suggs, Walt [T], Miss. State 62 Sullivan, Kent [P], Cal Lutheran 91, 93 Superick, Steve [P], West Virginia* 87	Wilkerson, Doug [G], N. Carolina Cent70 Williams, David [T], Florida89-93 Williams, Doug [I7G], Texas &&M86-88 Williams, Jamie [TE], Nebraska84-88 Williams, Jee [DE], Bethune-Cookman
Steinkuhler, Dean [G/T], Nebraska	Wilkerson, Doug [G], N. Carolina Cent70 Williams, David [T], Florida89-93 Williams, Doug [T/G], Feas A&M86-88 Williams, Doug [T/G], Feas A&M86-88 Williams, Jamie [TE], Nebraska84-88 Williams, Lee [DE], Bethune-Cookman91-93 Williams, Maxie [G], S.E. Louisiana65 Williams, Richard [W], Illinois*87 Williams, Richard [RB], Memphis State84 Williams, Sam [CB], New Mexico Highlands76 Willis, Fred [RB], Boston College
Steinkuhler, Dean [G/T], Nebraska	Wilkerson, Doug [G], N. Carolina Cent 70 Williams, David [T], Florida 89-93 Williams, Doug [I7G], Texas &&M 86-88 Williams, Jamie [TE], Nebraska 84-88 Williams, Lee [DE], Bethune-Cookman 91-93 Williams, Maxie [G], S.E. Louisiana 65 Williams, Raiph [G], Southern 82 Williams, Richard [RB], Memphis State 84 Williams, Raiph [G], Southern 82 Williams, Sam [CB], New Mexico Highlands 76 Willis, Fred [RB], Boston College 72-77 Wilson, J.C. [DB], Pittsburgh 78-83 Wilson, J.C. [DB], Pittsburgh 78-83 Wilson, J.C. [DB], Pittsburgh 78-83 Wilson, J.C. [DB], Pittsburgh 76 Wilton, John [GB], Columbia 86-87 Wittenborn, John [G], S.E. Missouri 64-68 Woods, Glenn [DT] Prairie View 69 Woods, Robert [WR], Grambling 78
Steinkuhler, Dean [G/T], Nebraska	Wilkerson, Doug [G], N. Carolina Cent70 Williams, David [T], Florida89-93 Williams, Doug [I7G], Texas &&M86-88 Williams, Jamie [TE], Nebraska84-88 Williams, Jee [DE], Bethune-Cookman
Steinkuhler, Dean [G/T], Nebraska	Wilkerson, Doug [G], N. Carolina Cent70 Williams, David [T], Florida89-93 Williams, Doug [I7G], Texas A&M86-88 Williams, Doug [I7G], Texas A&M86-88 Williams, Lee [DE], Bethune-Cookman
Steinkuhler, Dean [G/T], Nebraska	Wilkerson, Doug [G], N. Carolina Cent70 Williams, David [T], Florida89-93 Williams, Doug [I7G], Texas &&M86-88 Williams, Jamie [TE], Nebraska84-88 Williams, Jee [DE], Bethune-Cookman
Steinkuhler, Dean [G/T], Nebraska	Wilkerson, Doug [G], N. Carolina Cent70 Williams, David [T], Florida89-93 Williams, Doug [I7G], Texas A&M86-88 Williams, Doug [I7G], Texas A&M86-88 Williams, Lee [DE], Bethune-Cookman
Steinkuhler, Dean [G/T], Nebraska	Wilkerson, Doug [G], N. Carolina Cent 70 Williams, David [T], Florida89-93 Williams, Doug [I7G], Texas &&M86-88 Williams, Jamie [TE], Nebraska84-88 Williams, Jee [DE], Bethune-Cookman
Steinkuhler, Dean [G/T], Nebraska	Wilkerson, Doug [G], N. Carolina Cent70 Williams, David [T], Florida89-93 Williams, Doug [I7G], Texas &&M86-88 Williams, Doug [I7G], Texas &&M86-88 Williams, Jamie [TE], Nebraska84-88 Williams, Lee [DE], Bethune-Cookman91-93 Williams, Maxie [G], S.E. Louisiana
Steinkuhler, Dean [G/T], Nebraska	Wilkerson, Doug [G], N. Carolina Cent 70 Williams, David [T], Florida89-93 Williams, Doug [I7G], Texas &&M86-88 Williams, Jamie [TE], Nebraska84-88 Williams, Lee [DE], Bethune-Cookman
Steinkuhler, Dean [G/T], Nebraska	Wilkerson, Doug [G], N. Carolina Cent70 Williams, David [T], Florida89-93 Williams, Doug [T/G], Texas &&M86-88 Williams, Jamie [TE], Nebraska84-88 Williams, Jee [DE], Bethune-Cookman
Steinkuhler, Dean [G/T], Nebraska	Wilkerson, Doug [G], N. Carolina Cent70 Williams, David [T], Florida89-93 Williams, Doug [I7G], Texas &&M86.88 Williams, Jamie [TE], Nebraska84-88 Williams, Jee [DE], Bethune-Cookman
Steinkuhler, Dean [G/T], Nebraska	Wilkerson, Doug [G], N. Carolina Cent 70 Williams, David [T], Florida 89-93 Williams, Doug [I7G], Texas &&M 86-88 Williams, Jamie [TE], Nebraska 84-88 Williams, Lee [DE], Bethune-Cookman 91-93 Williams, Cloiver [WR], Illinois* 87 Williams, Raiph [G], Se. Louisiana 65 Williams, Raiph [G], Southern 82 Williams, Raiph [G], Southern 82 Williams, Raiph [G], Southern 84 Williams, Sam [CB], Memphis State 84 Williams, Sam [CB], Pittsburgh 78-83 Williams, Sam [CB], Pittsburgh 78-83 Wilson, J.C. [DB], Pittsburgh 86-87 Wittenborn, John [G], S.E. Missouri 54-68 Woods, Glenn [DT] Prairie View 69 Woods, Robert [WR], Grambling 78 Woolfolk, Butch [RB], Michigan 85-86 Wright, Elmo [WR], Houston 73 Yarno, George [CG], Washington State 89 Yeats, James [TE], Florida 60 Young, Almon [G], Bethune-Cookman* 87 Young, Bob [G], Howard Payne 71-80 Young James [DE], Texas Sou 77-79
Steinkuhler, Dean [G/T], Nebraska	Wilkerson, Doug [G], N. Carolina Cent70 Williams, David [T], Florida89-93 Williams, Doug [T/G], Texas &&M86-88 Williams, Jamie [TE], Nebraska84-88 Williams, Lee [DE], Bethune-Cookman
Steinkuhler, Dean [G/T], Nebraska	Wilkerson, Doug [G], N. Carolina Cent 70 Williams, David [T], Florida 89-93 Williams, Doug [I7G], Texas &&M 86-88 Williams, Jamie [TE], Nebraska 84-88 Williams, Lee [DE], Bethune-Cookman 91-93 Williams, Cloiver [WR], Illinois* 87 Williams, Raiph [G], Se. Louisiana 65 Williams, Raiph [G], Southern 82 Williams, Raiph [G], Southern 82 Williams, Raiph [G], Southern 84 Williams, Sam [CB], Memphis State 84 Williams, Sam [CB], Pittsburgh 78-83 Williams, Sam [CB], Pittsburgh 78-83 Wilson, J.C. [DB], Pittsburgh 86-87 Wittenborn, John [G], S.E. Missouri 54-68 Woods, Glenn [DT] Prairie View 69 Woods, Robert [WR], Grambling 78 Woolfolk, Butch [RB], Michigan 85-86 Wright, Elmo [WR], Houston 73 Yarno, George [CG], Washington State 89 Yeats, James [TE], Florida 60 Young, Almon [G], Bethune-Cookman* 87 Young, Bob [G], Howard Payne 71-80 Young James [DE], Texas Sou 77-79
Steinkuhler, Dean [G/T], Nebraska	Wilkerson, Doug [G], N. Carolina Cent70 Williams, David [T], Florida89-93 Williams, Doug [T/G], Texas &&M86-88 Williams, Jamie [TE], Nebraska84-88 Williams, Lee [DE], Bethune-Cookman
Steinkuhler, Dean [G/T], Nebraska	Wilkerson, Doug [G], N. Carolina Cent70 Williams, David [T], Florida89-93 Williams, Doug [I7G], Texas &&M86-88 Williams, Jamie [TE], Nebraska84-88 Williams, Lee [DE], Bethune-Cookman
Steinkuhler, Dean [G/T], Nebraska	Wilkerson, Doug [G], N. Carolina Cent70 Williams, David [T], Florida89-93 Williams, Doug [I7G], Texas &&M86-88 Williams, Jamie [TE], Nebraska84-88 Williams, Lee [DE], Bethune-Cookman
Steinkuhler, Dean [G/T], Nebraska	Wilkerson, Doug [G], N. Carolina Cent70 Williams, David [T], Florida89-93 Williams, Doug [I7G], Texas &&M86-88 Williams, Jamie [TE], Nebraska84-88 Williams, Lee [DE], Bethune-Cookman
Steinkuhler, Dean [G/T], Nebraska	Wilkerson, Doug [G], N. Carolina Cent70 Williams, David [T], Florida89-93 Williams, Doug [I7G], Texas &&M86-88 Williams, Jamie [TE], Nebraska84-88 Williams, Lee [DE], Bethune-Cookman
Steinkuhler, Dean [G/T], Nebraska	Wilkerson, Doug [G], N. Carolina Cent70 Williams, David [T], Florida89-93 Williams, Doug [I7G], Texas &&M86-88 Williams, Jamie [TE], Nebraska84-88 Williams, Lee [DE], Bethune-Cookman
Steinkuhler, Dean [G/T], Nebraska	Wilkerson, Doug [G], N. Carolina Cent70 Williams, David [T], Florida89-93 Williams, Doug [I7G], Texas &&M86-88 Williams, Jamie [TE], Nebraska84-88 Williams, Lee [DE], Bethune-Cookman
Steinkuhler, Dean [G/T], Nebraska	Wilkerson, Doug [G], N. Carolina Cent70 Williams, David [T], Florida89-93 Williams, Doug [I7G], Texas &&M86-88 Williams, Jamie [TE], Nebraska84-88 Williams, Lee [DE], Bethune-Cookman
Steinkuhler, Dean [G/T], Nebraska	Wilkerson, Doug [G], N. Carolina Cent70 Williams, David [T], Florida89-93 Williams, Doug [I7G], Texas &&M86-88 Williams, Jamie [TE], Nebraska84-88 Williams, Lee [DE], Bethune-Cookman
Steinkuhler, Dean [G/T], Nebraska	Wilkerson, Doug [G], N. Carolina Cent70 Williams, David [T], Florida89-93 Williams, Doug [I7G], Texas &&M86-88 Williams, Jamie [TE], Nebraska84-88 Williams, Lee [DE], Bethune-Cookman
Steinkuhler, Dean [G/T], Nebraska	Wilkerson, Doug [G], N. Carolina Cent70 Williams, David [T], Florida89-93 Williams, Doug [I7G], Texas &&M86-88 Williams, Jamie [TE], Nebraska84-88 Williams, Lee [DE], Bethune-Cookman
Steinkuhler, Dean [G/T], Nebraska	Wilkerson, Doug [G], N. Carolina Cent70 Williams, David [T], Florida89-93 Williams, Doug [I7G], Texas &&M86-88 Williams, Jamie [TE], Nebraska84-88 Williams, Lee [DE], Bethune-Cookman
Steinkuhler, Dean [G/T], Nebraska	Wilkerson, Doug [G], N. Carolina Cent70 Williams, David [T], Florida89-93 Williams, Doug [I7G], Texas &&M86-88 Williams, Jamie [TE], Nebraska84-88 Williams, Lee [DE], Bethune-Cookman

HALL OF FAME OILERS

GEORGE BLANDA



KEN HOUSTON



EARL CAMPBELL



Three former Oilers have achieved the ultimate honor in their sport—induction into the Pro Football Hall of Fame in Canton, Ohio. The distinguished trio includes George Blanda (inducted in 1981), Ken Houston (inducted in 1986), and Earl Campbell (inducted in 1991).

Blanda played quarterback and was the placekicker for the Oilers from 1960-66 during an NFL-record 26-year career (Bears 1949, Colts 1950, Bears 1950-58, Raiders 1967-75). His NFL career records include most games (340), most points (2002), most PATs (943), and second in most field goals (335). As an Oiler, Blanda led the team to back-to-back AFL championships in 1960 and '61. He was the team's leading passer and scorer in each of his seven Oiler seasons. Blanda's 36 touchdown passes in 1961 stood as an NFL record for 23 years. Included among his Oiler records are most points (596), most field goals (91), and most PATs (299).

Houston is considered one of the finest safeties in NFL history. Originally a ninth round draft choice from Prairie View (three-time national champions), he played 14 season, including 1967-72 for the Oilers and 1973-80 for the Redskins. He finished his career with 49 interceptions before retiring to pursue a coaching career. In 14 seasons, Houston achieved Pro Bowl status an amazing 12 consecutive

times (1968-69 AFL, 1970-79 NFL), including five selections as an Oiler and seven as a Redskin. At one point in his career, Houston played in 183 consecutive games. He still holds NFL records for most interceptions returned for a touchdown in a career (9), in a season (4, 1971), and in a game (tied-2, vs. San Diego 12/19/71).

Campbell's career achievements are profiled in the "Retired Jer-

seys" section of this media guide.



Earl Campbell salutes his appreciative fans on the night his jersey was retired, August 13, 1987.



RETIRED JERSEYS

JIM NORTON #43



ELVIN BETHEA #65



EARL CAMPBELL #34



In the 34-year history of the Houston Oilers, only three players have had the distinction of having their jersey number retired. That honor belongs only to #43, Jim Norton; #65, Elvin Bethea; and #34, Earl Campbell.

Norton played nine seasons for the Oilers (1960-68) as a safety and as a punter, establishing team records at both positions. As a rookie from the University of Idaho, Norton was a member of the Oilers' 1960 AFL Championship team. A four-time league all-star, he holds the Oiler record for most interceptions in a career with 45. Also an accomplished punter, Norton is tops in club history with 519 career punts for a 42.3-yard career average and a long kick of 79 yards (11/22/64 vs. Kansas City).

Bethea joined the Oilers in 1968 after an outstanding career at North Carolina A&T. He started at defensive end in the opener in '68 and didn't miss a game until breaking his arm in November, 1977. That streak of 135 consecutive games played still stands as a club standard. An eight-time Pro Bowler (1970, 1972-76, 1978-80), Bethea also holds the Oiler records for most games played (210) and most seasons played (16, 1968-83). Bethea led the team in quarterback sacks six times, including a career-best mark of 14 in 1976. The Oilers honored him with an "Elvin Bethea Appreciation Night" on August 4, 1983.

Campbell's jersey is the most recent to be retired, being honored at a ceremony on August 13, 1987. He came to Houston as the first player selected in the 1978 NFL draft after having won the 1977 Heisman Trophy at the University of Texas (he was later selected as the Southwest Conference's Offensive Player of the Decade for the 1970's). Campbell played eight NFL seasons (6 1/2 for Houston, 1 1/2 for New Orleans) from 1978-85 and ranked as the seventh leading rusher in league history with 9407 yards. In addition, he was eighth alltime in NFL annals in both rushing touchdowns (74) and attempts (2187). Known as "The Tyler Rose," he led the league in rushing in each of his first three seasons, winning the NFL's Most Valuable Player award in each of those years. Campbell's string of four consecutive 1000-yard seasons beginning with his rookie year was interrupted by the strike-shortened nine-game season in 1982. However, he posted his fifth 1000-yard effort the following season. During his career, Campbell was selected to five Pro Bowls (1978-81, 1983). Campbell holds virtually every Oiler rushing record including most yards in a career (8574) and in a season (1934 in 1980). His 19 rushing touchdowns in 1979 was the third highest single-season total in NFL history while that 1934 yards in '80 was also the third best in the league record book. One of Campbell's highest honors occurred when he was officially designated as a Texas Legend by the State Legislature. Davy Crockett, Sam Houston, and Stephen F. Austin are the only others to achieve that high-ranking honor, and Campbell is the only designee in this century.

Norton, Bethea, and Campbell's jerseys are permanently displayed at the Oilers' training facility and serve as a constant reminder of their tremendous contributions to the City of Houston and to the Oilers.



HISTORICAL HIGHLIGHTS

1959

August 3-K.S. "Bud" Adams, Jr. announces Houston's entry into the American Football League.

August 15—AFL formally organized with six cities—Los Angeles, New York, Denver, Dallas, Houston and Minneapolis-St Paul.

October 18—John W. Breen hired as Oiler Player Personnel Director.

October 31-Adams names the team "Oilers"-"for sentimental and social reasons.

November 22—AFL conducts first player draft. Oilers select Heisman Trophy winner Billy Cannon of LSU.

December 8—Oilers sign first players, Don Hitt and Tony Banfield, both of Oklahoma State.

1960

January 1—Oilers sign their first draft choice in LSU's Billy Cannon.

January 3-Oilers name former Cleveland great Lou Rymkus as first head

January 24-Walt Schlinkman named to Oiler coaching staff as offensive backfield coach.

February 20—Oilers sign veteran pro quarterback George Blanda.

March 8—Houston School Board approves lease of Jeppesen Stadium to K.S. "Bud" Adams, Jr., and gives permission to increase seating capacity from 22,000 to 36,000.

June 21—Court rules that Billy Cannon will play with the Houston Oilers.

July 15—Houston opens first training camp at the University of Houston with daily practices to be held at Busch Field during season.

August 6-Oilers lose 27-10 to Dallas Texans in first pre-season game at Tul-

August 20-Oilers defeat Denver 42-3 before 18,500 in home debut at

September 11—Oilers win first regular season contest 37-22, over Oakland at San Francisco. Charles Hennigan scores first Oiler TD on a 43-yard pass from George Blanda. Dave Smith scores first Oiler rushing TD on 8-yard run.

December 11-Oilers clinch AFL Eastern Division title with 31-23 win over Buffalo at Houston.

December 29—Lou Rymkus named AFL's first Coach of the Year.

1961

January 1—Oilers win first AFL Championship by defeating Los Angeles Chargers 24-16 before 32,000 fans at Jeppesen Stadium. Billy Cannon is named game's MVP; Blanda completes 16 of 32 passes for 301 yards and three TDs. Winning players share: \$1,016.42.

September 9-Oilers open regular season with a 55-0 rout of Oakland at Jeppesen despite threats from Hurricane Carla.

October 16-Wally Lemm replaces Lou Rymkus as head coach after Oilers open with 1-3-1 record.

October 22—Oilers defeat Dallas Texans 38-7 in first outing under Wally Lemm. George Blanda comes off the bench to throw three TD passes, kick 53yard field goal, and three PAT's.

October 29—George Blanda sets AFL passing record with 464 yards on 18 of 32 for four TDs as Oilers win 28-16 at Buffalo.

November 19—George Blanda throws seven touchdown passes against New York in 49-13 win to set AFL-record and the all-time pro record.

December 3—Oilers defeat previously unbeaten San Diego 33-13 before Houston's largest crowd, 37,845. Charles Hennigan catches 10 passes for 214 yards and three TD's. George Blanda hits on 20 of 34 attempts for 351 yards and four TD's and kicks AFL-record 55-yard field goal.

December 10—Billy Cannon scores five TD's (3 rushing, 2 receiving), carries 25 times for 216 yards, and has five catches for 115 yards to account for 330 total yards of offense (of team's 473) as Oilers defeat New York 48-21 at Polo

December 17—Oilers win second straight Eastern Division crown by beating Oakland 47-16 in Oakland. Oilers become first pro team in history to score over 500 points in one season with 513 points in 14 games.

December 20—Wally Lemm is named AFL Coach of the Year.

December 23—George Blanda is named AFL Player of the Year. **December 24**—Oilers win second straight AFL title, defeating Chargers 10-3 at San Diego. Billy Cannon wins MVP award for second straight year. Winning players share: \$1,724.00.

1962

February 23—Wally Lemm resigns to become head coach of St. Louis

March 5—Oilers name Frank "Pop" Ivy as head coach.

September 9—Oilers open regular season play with 28-23 win at Buffalo. **September 16**—Oilers lose to Boston 34-21 in first pro game in historic Harvard Stadium.

October 14-Oilers set AFL scoring record with 56-17 win over New York as George Blanda throws six TD passes.

December 15—Oilers win third consecutive Eastern Division title with 44-10 victory over New York. Charlie Tolar gets 107 yards on 18 carries to become the first Oiler back to gain over 1,000 yards in a season. Oilers compile best regular season record in club's history with 11-3 mark.

December 23—Oilers lose AFL title to Dallas Texans 20-17 in historic sixquarter game.

1963

December 15—Oilers lose 52-49 at Boston in "Pop" lvy's final game as head coach.

1964

March 1—Oilers announce building of a new training site at Fannin and Braeswood.

June 2—Frank "Pop" Ivy relieved of head coach-general manager duties. "Bud" Adams names Sammy Baugh as head coach and Carroll Martin as gener-

July 15-Oilers open training camp at new site—Fannin and Braeswood.

August 14-Oilers loan Jacky Lee to Denver for two years; receive defensive lineman Bud McFadin and No. 1 draft choice.

September 8-Oilers trade Billy Cannon to Oakland for Bob Jackson, Sonny Bishop, and Dobie Craig.

September 13—Rookie Sid Blanks sets AFL record with 91-yard TD run against New York at Houston.

December 18—Sammy Baugh resigns as Oiler head coach. **December 20**—Oilers play final game in Jeppesen Stadium, defeating Denver 34-15 to end season with 4-10 record. Charles Hennigan catches 101st pass of season to set new all-time pro record.

December 22—Hugh "Bones" Taylor named Oiler head coach as Sammy Baugh stays on staff as assistant.

1965

June 5—Oilers announce they will not play in Harris County Dome Stadium because of "unrealistic lease agreement." Sign five-year lease with Rice University for use of Rice Stadium.

1966

January 13-K.S. "Bud" Adams, Jr. names Don Klosterman as Oilers' Executive Vice-President and General Manager.

January 29—Wally Lemm is named Oiler Head Coach by Dan Klosterman.

June 8-Oilers sign Ernie Ladd; Commissioner awards Willie Frazier and Pete Jaquess to San Diego in compensation.

June 9-The AFL and NFL announce plans to merge into one league by 1970. Common draft and championship game are scheduled immediately. September 3—Oilers open regular season play with 45-7 home victory over

the Denver Broncos. Denver was held to no first downs, an AFL record.

November 17-Oilers relinquish rights to Ralph Neely to Dallas. Oilers receive in return Dallas' first draft choice and two others. Teams (Dallas-Houston) announce three pre-season games with first set for Houston in 1967.

1967

March 14-First common draft between AFL and NFL; Oilers take Michigan State All-America George Webster as their No. 1 choice.

April 2—Oilers announce they will hold 1967 training camp at Schreiner Institute in Kerrville, Texas. Only third time in history Oilers will have trained outside Houston.

April 15 Oilers sign their No. 1 draft choice in Michigan State's two-time All-America LB George Webster.

December 17—Oilers clinch Eastern Division title with 24-17 win over San Diego at Rice Stadium and become first team to go from cellar to division title in one season, a feat accomplished with 15 rookies on the squad.

December 20—Four Oilers are named to All-AFL team. DE Pat Holmes, CB Miller Farr, G Bob Talamini, and rookie LB George Webster named to AFL elite

December 23—Oiler LB George Webster is unanimous choice as AFL's Defensive Rookie of the Year.

December 23—Oilers complete regular season with 41-10 romp over Miami Dolphins in Orange Bowl and wrap up Eastern Division Championship.

1968

January 1—Oakland Raiders break open close game in second quarter and wallop Oilers 40-7 in AFL Championship Game. Only Oiler TD comes in fourth quarter on pass from Pete Beathard to Charles Frazier.

February 10—Oiler owner K.S. "Bud" Adams, Jr. announces that Oilers will move to the Harris County Dome Stadium for the 1968 season. Contract with Rice will be settled.

June 27—NFL players vote to strike as negotiations between owners and players falter and threaten the start of '68 training camps. Conflict arose over wages and pension plan.

July 6—NFL owners postpone the start of all training camps until settlement of wage-pension dispute with NFL Players Association.

1969

January 25—Oiler LB George Webster is one of four AFL players named to Pro Football Writers Association's first combined All-Pro team.

April 15—Jim Norton, last of the original Houston Oilers, announces his retirement after nine years and Oiler owner K.S. "Bud" Adams, Jr. retires his number 43 jersey.

May 10—Historic merger of AFL-NFL sees Cleveland, Pittsburgh, and Baltimore switch to AFL to form two 13-team divisions to be known as the American and National Football Conference of the National Football League.

August 28—Oilers lose heartbreaking 14-11 decision to Dallas Cowboys in Astrodome before standing room-only crowd.

December 14—Oilers need victory over Boston in Astrodome to assure playoff spot as runner-up team in Eastern Division despite 5-6-2 record. Oilers come from behind to take 27-23 triumph.

December 21—Oilers lose bid for championship in 56-7 loss to Oakland in playoff game. Daryle Lamonica hurls six TD passes for Raiders.

December 23—LB George Webster named All-Pro for third consecutive year.

1970

January 15—Oiler LB George Webster named to Pro Football Hall of Fame's All-Time AFL defensive unit. The three-year Oiler veteran was youngest player named to the team.

January 21—Oilers trade QB Pete Beathard and CB Miller Farr to St. Louis Cardinals for QB Charley Johnson and CB Bob Atkins.

June 30—Oiler veterans join NFL Players Association strike. Owners bar veterans from training camps. Dispute revolved around pension plan.

July 14—Oilers open training camp at Schreiner Institute in Kerrville, Texas with only rookies reporting.

August 3—Veterans report to training camp after settlement of NFL-NFLPA pension dispute.

August 29—Oilers defeat Dallas Cowboys 37-21 in Astrodome as Jerry LeVias scores three touchdowns in game.

November 1—Oiler Head Coach Wally Lemm, who led Oilers to AFL title in 1961 and to Eastern Division title in 1967, announces he will retire at the end of 1970 season.

1971

January 21—Oiler owner K.S. "Bud" Adams, Jr. names Ed Hughes to be the sixth head coach in Oiler history.

January 26—Oilers trade RB Hoyle Granger, T Terry Stoepel, and DE Charles Blossom to New Orleans for DT Dave Rowe and WR Ken Burrough.

January 28—The Oilers, who pick third behind Boston and New Orleans in the college draft, select QB Dan Pastorini of Santa Clara in the first round and grab QB Lynn Dickey of Kansas State in the third round.

May 5—Oilers name John W. Breen as general manager, replacing Bob Brodhead. Breen was the first employee hired by Oiler owner K.S. "Bud" Adams, Jr. in 1959 when the American Football League was formed.

July 24—Oilers' number one draft choice, Dan Pastonni of Santa Clara, signs contract.

July 31—Oilers battle Los Angeles Rams in Hall of Fame game in Canton, Ohio with Rams winning 17-6.

December 12—S Ken Houston ties all-time pro record for touchdowns on interceptions with theft against Buffalo in Oilers' 20-14 victory. Houston tied record of seven set by Erich Barnes and Herb Adderley.

December 19—Oflers close out season with third straight victory by blasting San Diego 49-33 for highest point production since 1963. S Ken Houston establishes all-time pro record with two touchdowns on interceptions. The five-year veteran intercepted successive John Hadl passes in the third quarter and returned them for touchdowns of 35 and 29 yards to run his career total to 9. His four returns of interceptions for TDs in one year is also an NFL record.

٤

December 24—Oiler DE Elvin Bethea and S Ken Houston are named to AFC Pro Bowl squad. It is second straight selection for Houston.

December 30—Oilers name former Florida State and Rice University coach Bill Peterson as their new head coach.

1972

February 1—Greg Sampson, a 6-6, 265 lb. DT from Stanford, is Houston's

No. 1 draft choice.

March 21—K.S. "Bud" Adams, Jr. spearheads a drive which lands the 1974 Super Bowl game for Houston. The game will be played in Rice Stadium on January 13, 1974.

April 9—Walt Schlinkman is named by Oilers as Director of Player Personnel. June 8—Ken Houston named best strong safety in pro football by Pro Football

July 8-Oilers sign No. 1 draft choice Greg Sampson from Stanford to multivear contract.

October 1—Oilers stun Joe Namath and New York Jets 26-20 in the Astrodome for only victory of 1972 season.

October 23—C Guy Murdoch is named to UPI's All-Rookie team.

1973

March 2-Veteran coach and front office executive Sid Gillman accepts position of Executive Vice-President and General Manager of Houston Oilers, replacing John Breen who retired.

October 16—Bill Peterson is fired as head coach of Oilers after 48-20 loss to Denver, making Peterson's regular season record in 1 1/2 years 1-18. Sid Gillman assumes dual role of General Manager/Head Coach for the rest of year.

November 5—Oilers win only game of 1973 season, 31-27, over Baltimore Colts as QB Lynn Dickey completes 22 of 32 passes for 340 yards and three touchdowns.

December 19-Oiler DE Elvin Bethea named to Pro Bowl team for third straight year.

1974

January 18-Sid Gillman announces decision to remain as General Manager/Head Coach for at least one more season, ending speculation that a new head coach would be named.

February 8-Former New Orleans and New York Jets coach Ed Biles joins Oilers as defensive assistant.

March 7—O.A. "Bum" Phillips, a veteran Texas high school and college coach who was with Sid Gillman at San Diego, is hired by Oilers as defensive coordinator.

April 20-NFL owners, meeting in New York, vote in sweeping offensive rule changes designed to open up the game.

July 6—Oiler rookies report to training camp amid pickets carried by veterans who are members of the National Football League Players' Association. The NFLPA went on strike against the owners on July 1.

August 11-NFLPA strike ends for 14-day "cooling-off" period and Oiler veterans report to camp.

August 28-Oiler T John Matuszak tries to jump his contract and sign with World Football League Houston Texans. Oilers obtain temporary restraining order and present it to Matuszak at Texans' game with New York Stars. Matuszak is put on inactive list until trial.

September 5—Oilers and WFL Texans meet in court over John Matuszak dispute.

September 9-State District Judge Arthur Lesher grants temporary injunction against John Matuszak playing for any other team than Oilers until further court hearings. Matuszak remains on inactive list.

September 15—Oilers open regular season with 21-14 win over San Diego, Houston's first regular season home victory since October 1, 1972.

October 22—Oilers trade John Matuszak and No. 3 draft choice to Kansas City for Curley Culp and draft choice, ending court battle.

December 15-Oilers defeat Cleveland for first time in history, 28-24, and complete a 7-7 season, the best in Houston since 1968.

1975

January 2—Assistant General Manager Dan Downs resigns, citing differences with Head Coach/General Manager Sid Gillman.

>

January 25-O.A. "Burn" Phillips named Oiler head coach by Sid Gillman who says he will remain in single role as general manager.

January 28—Oilers pick Jackson State LB Robert Brazile sixth in the first round of the NFL draft. Houston also takes Texas A&I RB Don Hardeman with a later first round selection, and chooses Kansas WR Emmett Edwards in the second round.

February 14-Sid Gillman leaves Oilers as general manager by mutual consent with owner "Bud" Adams. Bum Phillips adds title of general manager to head coaching duties.

August 2—Rookies Emmett Edwards of Kansas, Robert Brazile of Jackson State, and Don Hardeman of Texas A&I are Oiler rookies participating in College All-Star game against world champion Pittsburgh Steelers in Chicago.

September 21—Oilers open 1975 NFL season with 7-0 win over New England Patriots. Only TD was fumble return for score by Oilers' Willie Germany in first quarter.

October 12—Houston scores its first win in history at Cleveland with 40-10 triumph.

October 19-Oilers come from behind to defeat Washington 13-10 in Astrodome for first win ever over NFC team.

November 16—Oilers get 20-19 win over Miami as Billy Johnson ties all-time

pro record for return TDs in one season (4). December 21—Oilers close out finest season since 1962 with 21-10 win over Cleveland, giving Burn Phillips a 10-4-0 record in his first year as a head coach. Oilers set a new home attendance record, averaging 48,000 in seven home games.

December 31—U.S. District Judge Earl F. Larson declares the Pete Rozelle Rule illegal, thus taking the option-compensation clause out for NFL teams.

1976

January 27—NFC All-Stars come from behind to nip AFC All-Stars in annual Pro Bowl game in New Orleans Superdome, but Oilers' Billy Johnson named MVP of game. He set new records including 90-yard TD gallop on punt return. Oilers had five players—Curley Culp, Elvin Bethea, Ken Burrough, Dan Pastorini, and Billy Johnson play.

February 10-Wade Phillips, son of Head Coach Bum Phillips, named to Oiler coaching staff as LB coach. Phillips had been an assistant at University of Kansas.

March 1--Ladd K. Herzeg appointed Financial Vice-President of the Houston Oilers and elected to the Board of Directors.

April 1—Oilers lose Fred Hoaglin, Mark Cotney, and Jesse O'Neal in NFL expansion draft.

April 2—Oilers trade QB Lynn Dickey to Green Bay for QB John Hadl, CB Ken Ellis, draft choices, and cash.

September 4—Jim McLemore, Oiler public relations director, is stricken with a fatal heart attack just before the Houston-Dallas pre-season game at Texas Stadium.

1977

January 14—Head Coach and General Manager Burn Phillips announces the appointment of Ken Shipp as offensive coordinator with King Hill becoming receiver coach, and the appointment of Joe Bugel as offensive line coach.

February 2—Pat Peppler is named assistant general manager.

October 9—Oilers march into first place in the AFC Central Division after whipping Pittsburgh 27-10 at the Astrodome, but lose Dan Pastorini to an ankle and back injury.

November 6—With a healthy Dan Pastorini back in the lineup, Oilers defeat Chicago 47-0.

November 13—Oakland holds off Oilers 34-29 as Houston DE Elvin Bethea suffers a broken arm after playing in 135 consecutive games, a team record.

1978

January 7-Owner K.S. "Bud" Adams, Jr. announces the appointment of Ladd K. Herzeg as Senior Vice-President and Chief Administrative Officer of the Houston Oilers.

January 24—Curley Culp, Ken Burrough, Billy Johnson, and Robert Brazile play for AFC on Pro Bowl team.

February 1—Billy Johnson selected as winner of the 1978 "Johnny Unitas Award" by the New England Quarterback Club.

April 15—Oilers announce a long-term contract with Texas State Network to air Oiler games.

April 24—Oilers trade three draft picks and TE Jimmie Giles to Tampa Bay for rights to 1978 number one draft selection in order to choose Texas All-America and Heisman Trophy winner Earl Campbell.

July 9—Rookies report to Oiler training camp at Angelo State University in San Angelo, Texas.

October 23—Houston ends Pittsburgh's seven-game win streak with Monday night victory over the Steelers, 21-17. It marks Houston's first win ever on Monday night football.

November 12—Houston comes from 23-0 deficit to capture 26-23 win over New England Patriots.

November 20-Earl Campbell rushes for 4 touchdowns against Miami Dolphins in Oilers' 35-30 victory. Campbell's two Monday night appearances net him 7 of his 13 season TD's.

November 26—Earl Campbell gains 100 yards rushing vs. Cincinnati before home crowd to tie NFL record for most 100-yard games by a rookie—7 (ties Franco Harris and Don Woods). Also breaks Oiler single season records for most yards rushing (Hoyle Granger—1,194 yards in 1967) and most rushing attempts (Charlie Tolar—224 yards in 1962).

December 10—Houston captures 17-12 decision over New Orleans Saints to clinch berth in AFC Wild Card game versus Miami.

December 24—Houston wins first playoff game since 1961 by defeating Miami 17-9 in the Orange Bowl.

December 31—Oilers continue playoff march with 31-14 win against New England before 61,297 chilled fans in Foxboro, Mass.

1979

January 7—Houston playoff dreams end as Pittsburgh takes 34-5 victory in AFC Championship Game. Oilers welcomed by 50,000 loyal fans in the Astrodome as radio station KILT sponsors homecoming.

January 30—Earl Campbell, Elvin Bethea, Robert Brazile, and Curley Culp represent Houston in the Pro Bowl in Los Angeles.

August 3—Oiler T Greg Sampson undergoes brain surgery which signals the end to a promising career.

September 2—Oilers defeat Redskins 29-27 in opening game as Earl Campbell gains 166 yards on club-record 32 carries.

September 16—Before a reunion of the Houston Oilers' 1960 American Football League championship team, Oilers win 20-6 over Kansas City Chiefs.

November 22—Before national television audience on Thanksgiving Day, Houston defeats cross-state rival Dallas 30-24 for fifth consecutive win.

December 10—Again with the entire nation looking on, Houston defeats division nemesis Pittsburgh 20-17, giving Oilers spot in 1979 playoffs.

December 17—Several Oilers lock up individual titles: Earl Campbell is NFL rushing champion for the second consecutive year; Mike Reinfeldt captures the crown for most interceptions in NFL with 12; Toni Fritsch is the most accurate field goal kicker, connecting on 21-25 attempts; and Jesse Baker leads the AFC in QB sacks with 15 1/2.

December 23—In first playoff game played in Houston since 1962, Oilers defeat Denver Broncos 13-7. Key offensive players Earl Campbell, Dan Pastorini, and Ken Burrough are all injured and their status for the following game versus San Diego is questionable.

December 29—Backup QB Gifford Nielsen plays conservative offense as Rob Carpenter, who was injured earlier in the week and was on crutches the night before the game, gains 67 yards rushing in his best effort of the season. The big star of the game is S Vernon Perry as he intercepts an NFL-record four passes in a playoff game. Oilers defeat San Diego 17-14 without injured Earl Campbell, Dan Pastorini, and Ken Burrough.

1980

January 6—In a rematch of the 1978 AFC Championship Game, the Steelers win 27-13 in a game that saw a controversial call keep Mike Renfro from scoring what would have been tying score late in third quarter.

January 7—In the wee hours of the morning, the Oilers return from Pittsburgh to an excited throng of 70,000 people at the Astrodome.

January 28—Six Oilers represent Houston in the Pro Bowl: RB Earl Campbell, T Leon Gray, PK Toni Fritsch, LB Robert Brazile, S Mike Reinfeldt, and DE Elvin Bethea.

September 15—Before the largest stadium crowd to ever witness an Oilers' game (80,243), Houston defeats the Browns in Cleveland Stadium 16-7. The game was also televised before a national audience on Monday Night Football.

October 14—Oilers acquire All-Pro TE Dave Casper from Oakland for undisclosed draft picks.

October 19—Earl Campbell becomes only the second RB in the history of the Oiler franchise to rush for over 200 yards in a single game when he leads the Oilers to a 21-14 triumph over Tampa Bay with 206 yards. Club rushing record for single game is 216 yards by Billy Cannon (Dec. 10, 1961 vs. New York Titans).

October 26—Earl Campbell ties NFL record for most consecutive 200-yard games rushing (two) with 202 yards vs. Cincinnati in the Astrodome. Campbell now shares record with O.J. Simpson (Buffalo, 1973, 1976). Oilers defeat Bengals 23-3.

December 4—Houston's defense shuts out the Pittsburgh Steelers 6-0. Toni Fritsch provides all the points the Oilers need with two field goals. This marked the third evening prime time win of the season for the Oilers as the game was played in the Astrodome before a sell-out crowd and a national television audience. It marked the first shutout registered by the Oilers since a 47-0 win over the Chicago Bears. (November 6, 1977).

December 21—Oilers clinch third playoff spot in as many years with 20-16 victory over the Minnesota Vikings in the Astrodome. Earl Campbell sets NFL

record by rushing for over 200 yards in single game four times in one season. He finishes season with 1,934 yards, second highest total in NFL history behind O.J. Simpson's 2,003 yards in 1973. The Oilers must wait until the final game of the season to see who their playoff opponent will be, as their 11-5 record equals that of division foe Cleveland but Oilers become Wild Card participant due to tiebreaker procedures.

December 28—Oilers season comes to an end with disappointing AFC Wild Card loss at the hands of the eventual Super Bowl champion Oakland Raiders. The loss marks the third consecutive year that the Oilers have been eliminated from the playoff picture by the eventual Super Bowl champions (Pittsburgh Steelers in both 1978 and 1979).

December 31-K.S. "Bud" Adams Jr. relieves Burn Phillips of his duties as Head Coach and General Manager. Ladd K. Herzeg is promoted from post of Senior Vice-President/Chief Administrative Officer to the position of Executive Vice-President and General Manager of the Oilers.

1981

January 3-Oilers announce the selection of Ed Biles as their new head coach. Biles had been Oilers' defensive coordinator since 1975.

February 8-Dick Nolan, former Head Coach for the New Orleans Saints and the San Francisco 49ers, is named defensive coordinator.

February 15-Mike Holovak is named as Assistant General Manager by the Oilers.

September 6—Oilers defeat Rams at season opener at Los Angeles 27-20 as rookie Willie Tullis returns kickoff 95 yards for score in final minute of game. Win gives Ed Biles his first as head coach of NFL club.

October 4—Oilers run record to 3-2 with 17-0 victory over eventual AFC champion Cincinnati in Astrodome as Earl Campbell runs for 182 yards. Carl Roaches returns kickoff 96 yards for TD as team ties club record for most return TDs in single season (2).

November 8—Oilers defeat last year's Super Bowl champion Oakland Raiders 17-16 in the Astrodome.

December 20—Oilers finish season with win over division rival Pittsburgh 21-20 in Astrodome, QB Gifford Nielsen completes 24 of 37 passes for 376 yards and 3 TDs, all to TE Dave Casper.

1982

January 19-Former All-Pro S Ken Houston returns to Oilers as defensive assistant assigned to work with the DBs. Houston had been All-Pro performer before being traded to Redskins where he retired following 1980 season.

January 31—Oilers open 2.5 million dollar training facility less than two miles from Astrodome. Owner-President K.S. "Bud" Adams, Jr. provides funds for what must be considered one of top facilities in the NFL.

February 3—Oilers announce new three-year contract with Mutual Broadcasting System for radio rights to Houston's games. KTRH-AM in Houston will serve as flagship station.

March 18-Oilers announce that head coach Ed Biles has been given a contract extension. Terms of the contract were not released.

April 28—Oilers select Penn State G Mike Munchak in first round of NFL draft. It is the first number one choice in the draft that Oilers have had since Earl Campbell was selected in first round in 1978.

May 3-Computer added to Oilers lineup to assist club with player personnel, college scouting, ticket and business operations as well as many other functions within the organization.

September 17—Oilers acquire QB Archie Manning from New Orleans Saints in one-for-one swap for T Leon Gray.

4

September 20—NFL Players Association strike announced. **November 16**—Settlement of 57-day player strike announced by NFL Management Council and NFL Players Association.

1983

January 2—Oilers fall to Cincinnati Bengals 35-27 to conclude 1982 regular season play. This game was re-scheduled from November 14 (canceled due to players' strike).

January 25-Chuck Studley joins Oilers as defensive coordinator after successful stints with San Francisco 49ers (Super Bowl champs following '81 season) and Cincinnati Bengals.

February 1—Oilers perennial Ali-Pro DE Eivin Bethea decides not to retire following 1982 season and will return for his 16th year in the NFL, all with the Oilers.

February 2—Oilers announce promotion of Mike Holovak from Assistant General Manager to VP/Player Personnel. Holovak's contract with the club is extended through the 1986 season.

April 6—Jerry Trupiano, Wally Lemm (former Oilers Head Coach), and John O'Reilly named to Oilers radio broadcast team. KTRH in Houston will again serve as the flagship station for the Oilers/Mutual Radio Network.

April 23—The Oilers announce trade of their second pick in first round to Los Angeles Rams for the third pick overall in draft. Oilers receive Rams' fourth round choice in 1983 and fourth round choice in 1984 for moving down one notch in first round.

April 24—The Oilers announce their second trade in as many days involving Oilers' first round draft pick. Oilers trade third choice overall in first round to Seattle for ninth choice overall in first round plus Seahawks' second and third round picks in 1983 (combining trades of April 24-25, Oilers moved from second position in first round to ninth and acquired Seahawks' second and third round choice in 1983 and Rams' fourth round choice in 1983 and 1984, a total of four additional picks).

April 26—Oilers select T Bruce Matthews from USC in round one of NFL draft with the ninth choice in the round. Also, for first time since 1969, the Oilers had each of their choices through the first nine rounds.

August 4—In pre-season opener, ceremonies honoring Elvin Bethea's sixteen years with the club occur at halftime. Bethea's jersey, number 65, will be retired at the conclusion of the season.

October 10—Head Coach Ed Biles resigns after 2 1/2 years as head coach.
October 11—The Oilers appoint Defensive Coordinator Chuck Studley as in-

terim head coach.

October 20—Oilers trade QB Archie Manning and TE Dave Casper to Minnesota for second and fourth round picks in 1984 draft.

November 13—Houston defeats Detroit 27-17 for first win of season with QB Oliver Luck in his first NFL start.

December 18—Oilers close season with 20-10 loss at Baltimore (Colts' final game played in Baltimore before moving to Indianapolis).

December 28—W.O. "Soapy" Johnson, Oilers' official statistician for 24 years, passes away after long bout with cancer.

1984

January 3—The Oilers name Hugh Campbell as new head coach of club.

January 30—Announcement is made that Kay Dalton will remain as offensive coordinator and also that Jerry Glanville will become new defensive coordinator. February 3—The Oilers announce that they win the "recruiting war" for free

agent QB Warren Moon.

February 10-Entire organization loses tremendous friend with the passing of radio talk-show host John Breen. Breen was first employee hired by the Oilers in 1959 and served in numerous front office capacities, including General Manager and Director of Player Personnel.

April 13-Six-year veteran WR Mike Renfro is traded to Dallas for WR Butch Johnson as teams reverse order of selections in the second round of the 1984 draft. Cowboys also receive undisclosed 1985 pick.

April 26—Oilers announce tentative agreement with Nebraska All-America T Dean Steinkuhler as team allowed to sign player prior to NFL draft.

May 1-Oilers officially select Dean Steinkuhler and also draft a total of 14 players during the one-day marathon. Of the 14 selected, 10 were defensive players.

May 14-Six-year QB Gifford Nielsen announces retirement to become sportscaster for local television station.

September 2—Oilers open their Silver Anniversary Season versus Los Angeles Raiders. Houston defeated by the Raiders 24-14 in battle of former AFL rivals as each team celebrates 25 years of play.

September 6—Oilers and City of Houston celebrate 25th season of professional football at "Silver Salute," which is held on the floor of the Astrodome. The black-tie gala consists of dinner, dancing and an auction with all proceeds benefiting the Ronald McDonald House. This date is also proclaimed "Houston Oilers Day" by Mayor Kathryn J. Whitmire.

September 9—Newly-acquired QB Warren Moon throws for season high 365 yards (23 of 43 attempts) versus Indianapolis Colts but Oilers lose 35-21 in the Astrodome.

October 9—Oilers trade RB Earl Campbell to New Orleans Saints for first round choice in 1985 draft. The Oilers also obtain C Jim Romano from Raiders for Houston's third and sixth round picks in 1985.

October 26-Oilers announce that KODA-FM will be new flagship station for Oilers' radio broadcasts beginning in 1985. The Oilers and KODA-FM sign a multi-year contract.

November 11—Oilers defeat Chiefs 17-16 in Kansas City after losing opening ten games of the season as Hugh Campbell gets first win as NFL head coach. Warren Moon completes 73% of his passes (19 of 26) and Larry Moriarty rushes for 117 yards to pace the Oilers.

November 18—Houston wins second consecutive game as Jets fall by a 31-20 margin in the Astrodome. Warren Moon again hits for over 70% of his attempts (20 of 28 for 71%) and throws for three TDs. Larry Monarty rushes for 138 yards for second consecutive 100-plus yard game.

December 2—Houston defeats Steelers in overtime thriller 23-20 for third win in four weeks before home crowd. Joe Cooper kicks winning field goal with 5:53 elapsed in extra period. It is the first overtime loss in Steeler history.

December 12—G Mike Munchak is selected to play in the AFC-NFC Pro Bowl game in Honolulu.

December 16—Curtain closes on anniversary season as Oilers lose to Browns 27-20. WR Tim Smith has season's personal best with 167 yards on seven catches, marking his sixth 100-plus yard game of season. Warren Moon also throws for over 300 yards for the fourth time, tying a club record.

December 17—Warren Moon completes his first NFL season with 3,338 yards passing, breaking the team record set by George Blanda in 1961 (3,330). Tim Smith's 1,141 yards receiving enabled him to become third player in Oilers' history to post consecutive 1,000 yard receiving seasons after gaining 1,176 in 1983. Bill Groman (1960-61) and Charlie Hennigan (1963-64) were the others.

1985

July 1—The Oilers sign 1983 Heisman Trophy winner Mike Rozier. Rozier was selected by the Oilers in the first round of the 1984 Supplemental Draft of USFL players.

July 2—WR Drew Hill is acquired by the Oilers in a trade with the Los Angeles Rams.

August 3—The Oilers battle the New York Giants in the annual NFL Hall of Fame Game in Canton Ohio with the Giants winning 21-20. The game also makes radio history as the first stereo broadcast of an NFL game on KODA-FM September 8—The Oilers open the season with a 26-23 win over the defending AFC Champion Miami Dolphins. RB Butch Woolfolk catches three passes

for 120 yards (including an 80-yard TD) to key the Astrodome victory. **December 9**—Hugh Campbell is relieved of his duties as head coach. The club names Defensive Coordinator Jerry Glanville as interim head coach for the season's remaining two games.

December 22—Despite losing the season finale at Indianapolis 34-16, two Oilers turn in season-high performances. QB Warren Moon completes 22 of 40 passes for 364 yards and two TDs while WR Drew Hill catches nine balls for 210 yards and two scores.

1986

January 2.—The Oilers release seven assistant coaches from their employment contracts. The seven coaches are John Devlin, Joe Faragalli, Gene Gaines, Ken Houston, Bruce Lemmerman, Bob Padilla, and Al Roberts.

January 20—Jerry Glanville signs a five-year contract as Head Coach of the Oilers. Glanville served the final two 1985 games as interim head coach in addition to serving as defensive coordinator since 1984.

February 2—G Mike Munchak starts for the AFC in the annual Pro Bowl in Honolulu, Hawaii.

February 6—Floyd Reese is named as the Oilers' LB coach.

April 29—The Oilers select Purdue QB Jim Everett with their first selection in the 1986 NFL Draft. The team follows by selecting Louisville WR Ernest Givins in the second round and RB Allen Pinkett of Notre Dame in the third round.

August 30—The Oilers defeat the Dallas Cowboys 17-14 to finish the pre-season with a 4-0 record. It marks the first time since 1965 that the Oilers have completed their pre-season schedule undefeated.

September 7—The Oilers use a balanced offensive attack and a stingy defense to propel them to a 31-3 opening day victory over the Packers in Green Bay. The triumph marks Houston Head Coach Jerry Glanville's first NFL regular season win.

September 18—The Oilers trade QB Jim Everett, the third player selected in the 1986 draft, to the Los Angeles Rams in exchange for G Kent Hill, DE William Fuller, the Rams' number one draft choices in 1987 and '88, and L.A.'s fifth rounder in 1987.

December 21—Houston concludes the 1986 season on a positive note, defeating the Buffalo Bills 16-7. WR Drew Hill catches five passes for 114 yards giving him 1,112 yards for the season as he joins rookie Ernest Givins (1,062 yards) to form the 19th tandem in NFL history to each surpass the 1,000-yard receiving mark. In addition, QB Warren Moon throws for 208 yards to finish the year with 3,489 yards and break his own single season club record. PK Tony Zendejas connects on all three of his field goal attempts, and his 22 three-pointers establishes a new Oiler high.

1987

June 22.—The Oilers announce the retirement of scout Bill Bell. Former Houston LB Frank Bush is named to replace Bell as the Oilers' scout for the western states.

July 1—The Oilers announce plans to retire the #34 jersey of former RB Earl Campbell, the leading rusher in club history. The ceremony is scheduled for August 13.

July 13—QB Oliver Luck announces his retirement in order to pursue a legal internship in West Germany.

July 22-The Oilers announce the signing of North Carolina State WR Haywood Jeffires, one of their two first round draftees in '87.

September 13—The Oilers rally from a 16-3 deficit to defeat the Rams 20-16 on opening day as QB Warren Moon throws for 310 yards and two TDs.

October 4—The Oilers win their first "replacement" game in Denver 40-10 as QB Brent Pease throws for 260 yards and a TD, and LB Eugene Seale returns an interception 73 yards for a touchdown.

October 25-With the players' strike over, the Oiler "regulars" return to action with a 37-33 win over the Falcons as RB Mike Rozier rushes for 144 yards while rookie WR Curtis Duncan catches two TD passes including the game-winner.

October 28-First round draftee FB Alonzo Highsmith ends his holdout by agreeing to a multi-year contract.

November 1-The Oilers stage their most remarkable comeback of the season, rallying from a 29-14 deficit with six minutes to play to defeat the Bengals in Cincinnati, 31-29.

November 3—The Oilers acquire veteran T Bruce Davis from the Raiders for what later becomes a 1988 second round draft choice.

November 4-T/G Bruce Matthews ends his holdout by agreeing to terms with the Oilers.

November 15-The Oilers earn their first victory in Three Rivers Stadium since 1978, beating the Steelers 23-3 as QB Warren Moon completes 16 of 22 passes for 239 yards and two TDs.

December 15—Along with several prominent Houston business leaders, K.S. "Bud" Adams, Jr. holds a press conference to announce that the goal of marketing 75% of the new Columbia Suites by December 15 has been met.

December 23—The Oilers place three players on the AFC Pro Bowl roster, their largest contingent since 1981. Chosen to play in the Honolulu all-star game are S Keith Bostic, G Mike Munchak, and RB Mike Rozier.

December 27-The Oilers clinch their first playoff berth since 1980 as they defeat the Bengals 21-17 before an SRO crowd at the Astrodome. Rookie FB Alonzo Highsmith scores two TDs and QB Warren Moon throws his 21st scoring pass of the season. That marks the most TD passes by an Oiler since George Blanda tossed 24 in 1963.

1988

January 3-In an AFC Wild Card Playoff, the Oilers defeat the Seahawks 23-20 in overtime on Tony Zendejas' 42-yard field goal.

ç

January 10-The Oilers' season ends as the Broncos defeat them 34-10 in an AFC Divisional Playoff before 75,968 fans in Mile High Stadium.

March 16-The Oilers complete their coaching staff by naming Richard Smith as Special Teams coach.

April 21—The Oilers acquire DE Sean Jones from the Raiders along with L.A.'s second round draft choice. Houston gives up one of its first round draft picks, a fourth rounder, and changes places with the Raiders in the third round.

April 24—The Oilers select Michigan State All-America RB Lorenzo White with their first round draft choice.

May 6-The Oilers announce that they will hold training camp at Southwest Texas State University in San Marcos. SWTSU thus becomes the Oilers' eighth training camp site since the team's inception in 1960.

May 17—Oilers reassign Mike Holovak to Assistant to the General Manager.

July 11—The Oilers name Dick Corrick as Director of College Scouting. Corrick joins the Oilers after working for the Green Bay Packers since 1971.

August 29-The Oilers complete the third undefeated pre-season in their history (1965, 1986) beating the Dallas Cowboys 54-10.

September 4—The Oilers open the regular season by winning at Indianapolis 17-14 in overtime. However the club loses QB Warren Moon in the first quarter with a fractured shoulder blade.

October 16-QB Warren Moon returns after a five-week absence and leads the Oilers to a 34-14 victory at Pittsburgh.

October 30—The Oilers defeat the defending Super Bowl champion Washington Redskins 41-17 as WR Drew Hill catches nine passes for 148 yards and three touchdowns.

November 7—The Oilers appear on Monday Night Football for the first time since 1982 and defeat the Cleveland Browns 24-17.

December 11—The Oilers rout the eventual AFC Champion Cincinnati Bengals 41-6 as RB Mike Rozier runs for 126 yards and three touchdowns.

December 14—The rosters for the AFC-NFC Pro Bowl are released and feature eight Oilers including DE Ray Childress, WR Drew Hill, G Bruce Matthews, QB Warren Moon, G Mike Munchak, and RB Mike Rozier.

December 24-The Oilers beat the Cleveland Browns 24-23 in an AFC Wild Card Playoff Game as RB Allen Pinkett scores two touchdowns.

1989

January 1—in an AFC Divisional Playoff Game, the Oilers drop a 17-10 decision to the Bills before 79,532 fans at Rich Stadium in Buffalo.

January 12-LB John Grimsley is added to the AFC's roster as a "need" player for the Pro Bowl by Head Coach Mary Levy.

February 1—Executive Vice-President/General Manager Ladd K. Herzeg announces his resignation.

February 2—The Oilers announce the promotion of Mike Holovak to General Manager, replacing Ladd Herzeg. Also, under the NFL's new "Plan B" free agency, 21 Oilers are left unprotected while 37 are protected.

February 22—The Oilers name Kevin Gilbride to the post of Quarterbacks Coach. He joins the club after serving as Offensive Coordinator at East Carolina. February 23-The Oilers complete their coaching staff by adding Frank Novak as Running Backs Coach.

April 1—The Oilers end up losing 15 players and signing seven under the NFL's first "Plan B" free agency system. **April 7**—The Oilers sign QB Warren Moon to a new long-term contract.

September 24—Despite a sellout crowd in the first game in the newly-expanded Astrodome, the Oilers lose to the Buffalo Bills, 47-41 in overtime. The 88 combined points are the most in a Houston game in 26 years, while the Oilers set team records for first downs (33) and combined first downs (56).

October 1—The Oilers defeat the Miami Dolphins 39-7 as QB Warren Moon completes a career-best 82.6% of his passes (19/23). In addition, Houston's defense holds Dolphin QB Dan Marino to his worst game as a starter (11/29, 103 yds.).

October 22-The Oilers record the ninth shutout in club history and their first in nine years (spanning 132 games) with a 27-0 whitewash of the Pittsburgh Steelers. Pittsburgh manages just 132 total yards, the fewest yards allowed by Houston in 12 seasons.

November 13—The largest crowd ever to watch a football game in the Astrodome (60,694) sees the Oilers defeat the Cincinnati Bengals 26-24 on PK Tony Zendejas' 28-yard field goal with two seconds left in a Monday night game. December 3—The Oilers win at Pittsburgh 23-16 despite a blizzard and windchill temperatures of -20 degrees. RB Lorenzo White's one-yard run with 21 seconds remaining wins it as the Oilers claim sole possession of first place after the season's 13th game for the first time since 1967.

December 10—The Oilers honor their 30th Anniversary "Dream Team" while defeating the Tampa Bay Buccaneers 20-17.

December 20-G Bruce Matthews, QB Warren Moon, and G Mike Munchak are named starters for the February 4 Pro Bowl.

December 23—In a regular season finale battle for the AFC Central Division title, the Oilers lose to the Cleveland Browns 24-20 on RB Kevin Mack's TD with 39 seconds left. The Oilers fall short after battling back from a 17-0 deficit as QB Warren Moon establishes personal bests for attempts (51), completions (32), and yards (414, most since George Blanda's 418 in 1961). Oilers set alltime single season attendance record with 451,027 fans, eclipsing 411, 652 in

December 31—In an AFC Wild Card playoff game, the Oilers lose a 26-23 OT decision to the Pittsburgh Steelers as PK Gary Anderson kicks a 50-yard field goal. Houston WR Ernest Givins catches 11 passes for 136 yards and two

1990

January 6-Jerry Glanville leaves his position as Oilers' head coach by "mutual agreement.'

January 9-Jack Pardee signs a five-year contract to become the 14th head coach in Houston Oiler history. Pardee joins the Oilers after enjoying a successful three seasons as the head coach at the University of Houston.

January 12—Head Coach Jack Pardee announces the hiring of three of his University of Houston assistant coaches to Oiler posts. Named to Pardee's Oiler staff are Defensive Coordinator Jim Eddy, Offensive Line Coach Bob Young, and Defensive Backs Coach Pat Thomas.

January 22—The Oilers name Jim Stanley as their Defensive Line Coach. Stanley had served in a similar capacity for half of the 1989 season during Doug Shively's illness.

January 30-The Oilers extend the contract of Executive Vice President/General Manager Mike Holovak. In addition the team names former LBs Coach Floyd Reese to the newly-created position of Assistant General Manager, and promotes Quarterbacks Coach Kevin Gilbride to Offensive Coordinator. Also, the team announces the signing of a multi-year contract that allows KTRH-AM/KLOL-FM to broadcast all Oiler football games beginning in 1990.

4

January 31—The Oilers announce that Boston University Head Coach Chris Palmer will become Houston's Receivers Coach.

March 15—The Oilers announce that Raycom Sports Network has agreed to a multi-year contract to televise Oiler pre-season games plus a weekly wrap-up show.

September 23—The Oilers win their 1990 home opener 24-10 over the Indianapolis Colts as QB Warren Moon becomes the all-time leading passer in club history. Moon throws for 308 yards (plus 3 TDs) to surpass George Blanda's team record of 19,149 yards...the record fell on a third quarter seven-yard pass to WR Haywood Jeffires. WR Drew Hill catches ten passes for 123 yards to help key the victory.

September 30—The Oilers capture their first road win of the season, defeating the Chargers 17-7 as QB Warren Moon throws for 355 yards and WR Drew Hill records his 50th career touchdown. Moon's 27 completions allows him to pass Dan Pastorini's club record of 1.426.

October 14—QB Warren Moon passes for 369 yards and a career-best five TDs as the Oilers hammer the Cincinnati Bengals 48-17. Moon thus becomes the first player in pro football history to throw for over 20,000 yards in two different leagues (21,228 in Canadian Football League).

November 18—QB Warren Moon celebrates his 34th birthday by throwing for 322 yards and five scores as the Oilers win 35-23 at Cleveland.

December 2—Despite losing 13-10 in overtime at Seattle, QB Warren Moon's 232 passing yards allow him to break his own single-season club passing record of 3,631 yards (set in 1989).

December 9—The Oilers shatter several team records while drubbing Cleveland 58-14. Included among the records set are most points in a game, in a quarter (31), and in a half (45). RB Lorenzo White ties a club mark with four rushing touchdowns, the first time that's been accomplished in the NFL in two years.

December 16—The Oilers win a key road game, beating Kansas City 27-10 at Arrowhead Stadium. QB Warren Moon again supplies the big news, completing 27 of 45 passes for 527 yards. That represents the second best single game passing performance in NFL history. The record belongs to the Rams' Norm Van Brocklin, who threw for 554 yards against the New York Yanks on September 28, 1951. Moon had an opportunity to break the record but declined to do so based on the Oilers' comfortable lead. Almost overshadowed by Moon's effort was WR Haywood Jeffires catching nine balls for 245 yards (including 87-yard TD) which marked the second best receiving day in Oiler history. Charles Hennigan had 272 receiving yards versus the Patriots on October 13, 1961.

December 19—Six Öilers are named to the AFC squad for the February 3 Pro Bowl. The six include starters G Bruce Matthews, QB Warren Moon, and G Mike Munchak, plus reserves DT Ray Childress, WR Ernest Givins, and WR Drew Hill. **December 23**—The Oilers lose an opportunity to cement their grasp on first place in the AFC Central Division by losing at Cincinnati 40-20. Additionally, QB Warren Moon is lost for the remainder of the season after suffering an open dislocation of his throwing thumb.

December 29—Oiler Owner/President K.S. "Bud" Adams and San Antonio Mayor Lila Cockrell jointly announce a tentative agreement for the Oilers to hold their annual summer training camp in San Antonio. Also it is announced that the Oilers will serve as the host team for pre-season games in San Antonio's AlamoDome when that facility is completed in 1993.

December 30—Led by back-up QB Cody Carlson, the Oilers earn a wild card playoff berth by defeating the Pittsburgh Steelers 34-14 in the Astrodome. Carlson completes 22 of 29 passes for 247 yards and three TDs. With the victory, the Oilers end up in a three-way tie for first place with Cincinnati and Pittsburgh in the AFC Central.

1991

January 6—The Oilers' 1990 season comes to a close as they are eliminated from the playoffs by the Cincinnati Bengals. Houston loses at Riverfront Stadium 41-14 in an AFC Wild Card game.

January 26—It is announced that Earl Campbell has been voted into the Pro Football Hall of Fame. The announcement is made in Tampa, Florida. Campbell is to be enshrined on July 27.

May 17—The Oilers and the City of San Antonio formally sign six-year contract which will allow the Oilers to hold training camp there. Trinity University is chosen as the host school.

September 16—In a pre-game ceremony, Earl Campbell receives his Hall of Fame ring from Hall Executive Director Pete Elliott. In the game that follows, the Oilers defeat Kansas City 17-7 to signal the first 3-0 start in franchise history.

October 13—In a 23-20 victory over the Jets at Giants Stadium, WR Haywood Jeffires ties Charlie Hennigan's 30-year-old team record for receptions in a game with 13 (186 yards). QB Warren Moon completes 35 of 50 passes for 423 yards which is the fifth best total in team annals. Also, WR Drew Hill surpasses Hennigan's 410 catches to become the all-time leading receiver in Oiler history.

Ļ

November 3—Despite a 16-13 OT loss at Washington, WR Drew Hill moves past WR Ken Burrough's 6,907 receiving yards to become the Oilers' all-time leader in that category.

November 10—QB Warren Moon establishes career highs for completions (41) and attempts (56) as he throws for 432 yards, which is fourth best in team

history, in Oilers' 26-23 OT victory over Dallas. Moon also passes Fran Tarkenton's 47,003 yards and moves into second place behind Ron Lancaster on all-time professional passing yards chart. The game is watched by 63,001 fans (actual attendance) which represents a franchise high for the Oilers.

December 8—The Oilers defeat the Steelers 31-6 in the Astrodome as Houston captures its first-ever undisputed AFC Central Division championship. QB Warren Moon throws for 254 yards and becomes just the third QB in NFL history (Miami's Dan Marino, San Diego's Dan Fouts) to have back-to-back 4,000-yard seasons.

December 15—QB Warren Moon surpasses Dan Marino's NFL record (378 in 1986) for completions in a season as the Oilers beat the Browns 17-14.

December 18—Eight Oilers (tied NFL-best), including a league-high six starters are named to the AFC team for the February 2 Pro Bowl. The six starters include CB Cris Dishman, DE William Fuller, WR Haywood Jeffires, C Bruce Matthews, G Mike Munchak, and LB Al Smith. DT Ray Childress and QB Warren Moon are also named to the squad although Childress was eventually unable to play because of a back/rib injury.

December 21—WR Haywood Jeffires becomes just the fifth player in NFL history to record 100 receptions in a single season despite the Oilers' 24-20 road loss to the Giants. Coupled with Drew Hill's 90 catches, that pair's 190 represents the most receptions by two teammates in one season in league annals. In addition, QB Warren Moon eclipses Dan Marino's NFL record (623 in 1986) for attempts in a season. DE William Fuller registers his 15th sack of the season and thus becomes the first Oiler ever to lead the conference in that category.

December 29—The Oilers defeat the New York Jets 17-10 in an AFC Wild Card playoff game before 61,485 fans in the Astrodome. S Bubba McDowell intercepts two key passes inside the Oiler five-yard line to preserve the win.

1992

January 4—After leading for most of the game, the Oilers end up losing a heartbreaking 26-24 decision to the Denver Broncos in an AFC Divisional Playoff game in front of 75,301 fans at Mile High Stadium. PK David Treadwell's 28-yard field goal with 16 seconds left in the game proves to be the deciding points. The loss mars a great performance by Oiler QB Warren Moon who completes 75% of his passes (27 of 36) for 325 yards and three touchdowns.

March 6—The Oilers name Steve Underwood as General Counsel. Underwood joins the Oilers from the Houston firm of Caldwell and Hurst where he has handled most of the team's legal work since 1977.

May 15—The Oilers name former player and scout Frank Bush as linebackers coach.

August 1—The Oilers defeat the Dallas Cowboys 34-23 in the American Bowl in Tokyo, Japan which marks Houston's first game outside of the United States. **August 31**—The Oilers and QB Warren Moon reach agreement on a new multi-year contract that includes a settlement of a controversial escalator clause. **September 29**—The Oilers sign free agent WR Webster Slaughter to a two-year contract. Slaughter had been one of four players who were declared free agents by a Minneapolis judge on September 24.

October 11—In a 38-24 win at Cincinnati, QB Warren Moon ties a personal best with five TD passes to eclipse George Blanda's team record for career touchdown passes (165, Moon now has 169). Also WR Haywood Jeffires catches three TD passes to tie the franchise record and RB Lorenzo White rushes for a career-best 149 yards.

October 18—QB Warren Moon becomes the leading passer in professional football history by surpassing Ron Lancaster's 50,535 yards (in 19 years). After the Oilers' heartbreaking 27-21 loss at Denver, Moon now has 50,589 yards. Moon's total, accumulated in less than 15 seasons, includes 21,228 yards in the CFL and 29,361 yards in the NFL.

November 15—In Houston's 17-13 win at Minnesota, QB Warren Moon suffers a fractured upper left arm on a fourth quarter hit by Viking S Vencie Glenn and misses the next five games. Despite the injury, Moon becomes just the 14th NFL QB to surpass 30,000 passing yards as he accomplishes that faster (125 games) than any player in league history except for Miami's Dan Marino (114 games).

November 26—Subbing for the injured Warren Moon, QB Cody Carlson throws for a career-high 338 yards as the Oilers defeat the Lions 24-21 on Thanksgiving Day in Detroit.

December 11—After being diagnosed with kidney cancer, Offensive Coordinator Kevin Gilbride undergoes surgery for the removal of his cancerous kidney. He misses two games as Receivers Coach Chris Palmer and injured QB Warren Moon help to handle Gilbride's game day responsibilities.

December 23—An NFL-best nine Oilers earn Pro Bowl honors with four players designated as starters for the February 7 game. The starters include WR Haywood Jeffires, C Bruce Matthews, G Mike Munchak, and LB Al Smith. The Houston reserves feature DT Ray Childress, WR Curtis Duncan, WR Ernest Givins, QB Warren Moon, and RB Lorenzo White. The inclusion of Jeffires,

Givins, and Duncan represents the first time ever that three receivers from the same team have been designated as Pro Bowlers.

December 20—Shortly after their exciting, come-from-behind 17-14 win at Cleveland, the Oilers learn that they have clinched a playoff berth for the sixth straight season. That represents the longest current post-season streak in the NFL.

December 27—As Houston routs Buffalo 27-3 in the regular season finale, WR Haywood Jeffires catches six passes to finish with 90 receptions. He thus leads the AFC in that category for the third straight season, becoming only the second player since the 1970 AFL-NFL merger to accomplish that feat.

1993

January 3—The Oilers blow a 32-point third-quarter lead and lose a 41-38 OT decision at Buffalo in an AFC wild card playoff game. QB Warren Moon completes 36 of 50 passes for 371 yards and four first half touchdowns.

January 4—The Oilers announce that they will not offer new contracts to Defensive Coordinator Jim Eddy and Defensive Backs Coach Pat Thomas.

January 29—The Oilers name Buddy Ryan as the team's defensive coordinator.

July 2.—NFL Commissioner Paul Tagliabue rules in a dispute between the Oilers and Redskins. Tagliabue completes a trade which sends Washington LB Wilber Marshall to Houston in exchange for the Oilers' third round draft choice in 1994 and their fifth rounder in 1995.

November 14—WR Haywood Jeffires ties a team record with three touch-down receptions and QB Warren Moon throws four TD passes in just over two quarters of playing time as the Oilers rout the Bengals 38-3 at Riverfront Stadium. RB Gary Brown earns AFC Offensive Player of the Week honors by rushing for 166 yards in his first NFL start which marks the most yards by an Oiler back in 12 years.

;

ķ.

١,

2

November 21—RB Gary Brown explodes for 194 rushing yards to lead Houston to its fifth straight win, a 27-20 victory at Cleveland. Brown's rushing total is the highest by any AFC back in three years and the most by an Oiler in 13 years. His back-to-back running sum of 360 yards is also the team's best in 13 seasons. Brown becomes the first NFL back in ten years to gain over 100 yards in his first two career starts. Also, S Marcus Robertson ties a team record by becoming the first Oiler in 22 years to get three interceptions in a game.

November 28—In the Oilers' 23-3 Astrodome victory over the Steelers, WR Ernest Givins passes Drew Hill's 480 catches to become Houston's all-time leading receiver.

December 5—As Houston captures its seventh straight win with a 33-17 home decision over Atlanta, the Oilers' defense forces seven turnovers (including a team record-tying six interceptions) for its highest such total in 16 years.

December 14—Oiler DT Jeff Alm commits suicide following the death of his best friend in a traffic accident. The Oilers hold a memorial service for their teammate the following day.

December 19—The Oilers clinch their second outright AFC Central Division championship with a 26-17 win over the Steelers at Three Rivers Stadium. Houston thus cements a playoff berth for the seventh consecutive season, the longest current streak in the NFL. The Oilers also become just the second team since the 1970 AFL-NFL merger to go undefeated within the AFC's Central Division (also 1975 Steelers). Against Pittsburgh, PK AI Del Greco surpasses the team record of 115 points in a single season.

December 28—G Mike Munchak establishes an Oiler record by being named to the Pro Bowl for the ninth time (Elvin Bethea had eight appearances).

1994

January 2—The Oilers close the regular season with their club record 11th consecutive win, a 24-0 shutout of the Jets in the Astrodome. The winning streak is the longest in the NFL in nine years as the Oilers become just the fifth team in league history to close a season with 11 straight victories. The Oilers also set a franchise record with 12 wins for the season and go undefeated in both November and December for just the third time ever. Amazingly, RB Gary Brown finished with 1002 yards in just eight starts.

January 27—The Oilers promote Assistant General Manager Floyd Reese to the position of Executive Vice-President/General Manager. Reese succeeds Mike Holovak who assumes the title of Vice-President/Player Personnel and Scouting. **February 8**—The Oilers promote Kevin Gilbride to Assistant Head Coach/Offense and name Dick Coury as the team's Offensive Coordinator.

February 9—Houston names Jeff Fisher as its new Defensive Coordinator replacing Buddy Ryan who left the Oilers to become the Head Coach of the Arizona Cardinals.

April 13—The Minnesota Vikings announce that they have reached an agreement to acquire QB Warren Moon from the Oilers in exchange for draft choices.

ALL-TIME DRAFT

1960

Peter Arena (G), Northwestern. Dick Bass (HB), College of Pacific. William Bohler (T), St. Ambrose. Larry Cadwell (T), Louisville. Billy Cannon (HB), Louisiana State. Doug Cline (LB), Clemson. DeJustice Coleman (HB), Illinois. Bob Crandall (HB), New Mexico. Cleatus Drinnon (C), Hardin-Simmons. John Gremer (G), Illinois. George Herring (T), North Texas State. Don Hitt (C), Oklahoma State. Steve Johnson (QB), Pepperdine. John Lands (E), Montana. Jacky Lee (QB), Cincinnati. Bruce Maher (HB), Detroit. Don Mattson (T), Southern California, Mike McGee (G), Duke. Hugh McInnis (E), Mississippi State. Max Messner (T), Cincinnati. George Mulholland (E), New Mexico State. Cary O'Steen (HB), Alabama. Gene Prebola (E), Boston University (E), New Mexico State. Palmer Pyle (T), Michigan State. William Roach (T), Texas Schristian. Robert Simms (E), Rutgers. Phillip Snowden (GB), Missouni. Don Underwood (T), McNeese State. Duane Whetstone (FB), George Washington. Bob White (FB), Ohio State. Maury Youmans (T), Syracuse.

Clair Branch (RB), Texas-Austin. Dave Chamberlain (HB), Miami (Ohio). Stan Fanning (DE), Idaho. Don Cochran (T), Alabama. Jim Glasgow (T), Jackson State. Dave Graham (E), Virginia. Bob Haas (HB), Missouri. Lowell Hughes (QB), Kent State. Dale Johannson (T), Augustana. Jim Marshall (DT), Ohio State. Ron Morrison (T), New Mexico. Jerry Muennink (C), Texas-Austin. Paul Oglesby (T), UCLA. John Peppercorn (E), Kansas. Bob Peterson (C), Oregon. Bob Talamini (G), Kentucky. Bob Towns (E), Georgia. Bob Wasden (E), Auburn. Jim Welch (HB), Southern Methodist. Jim Wolff (HB), Panhandle A&M.

1961

1. Mike Ditka (E), Pittsburgh. 2. Tom Goode (C), Mississippi State. 3. Walter Suggs (T), Mississippi State. 4. Bobby Walden (HB), Georgia. 5. Monte Lee (LB), Texas-Austin. 6. Jake Gibbs (QB), Mississippi. 7. Dick Reynolds (T), North Carolina State. 8. Houston Antwine (Q), Southern Illinois. 9. Ralph White (T), Bowling Green. 10. Charles Lee (C), Iowa. 11. Robert Bird (G), Bowling Green. 12. Bob McLeod (E), Abilene Christian. 13. Gerald Hinton (G), Louisiana Tech. 14. Jimmy King (T), Clemson. 15. Dennis Ferriter (C), Marquette. 16. Larry Wood (HB), Northwestern. 17. Sam Fewell (T), South Carolina. 18. Mike Grimsley (HB), Michigan State. 19. Myron Pearson (HB), Colorado. 20. Lewis Johnson (HB), Florida A&M. 21. Ron Miller (QB), Wisconsin. 22. Bob Kelly (E), New Mexico State. 23. James Anderson (FB), Mississippi 24. Ken Gregory (E), Whittier. 25. Jack Kreider (HB), Tulsa. 26. Don Fuell (QB), Mississippi Southem. 27. Boyd King (C), Rice. 28. John Frongillo (C), Baylor. 29a. Tom Lewis (E), Lake Forest. 29b. Errol Linden (DE), Houston. 30. Jim Stroud (T), Rice.

1962

ć

1. Ray Jacobs (DT), Howard Payne. 2. Earl Gros (FB), Louisiana State. 3. Pete Case (T), Georgia. 4a. Gary Cutsinger (DE), Oldahorna State. 4b. (choice to San Diego) 5. Bill Rice (E), Alabarna. 6. Ray Pinion (G), Texas Christian. 7. Gus Gonzales (G), Tulane. 8. Clyde Brock (DT), Utah State. 9. Larry Onesti (LB), Northwestern. 10. Bob Moses (E), Texas-Austin. 11. John Thomas (G), McMurry. 12. Jack Collins (HB), Texas-Austin. 13. Royce Cassell (E), New Mexico State. 14. Glynn Griffing (QB), Mississippi. 15. Ken Shaffer (T), Marquette. 16. Bill Ray Adams (FB), Mississippi. 17. Bill Miller (DT), New Mexico Highlands. 18. Art Perkins (HB), North Texas State. 19. Bobby Jancik (DB), Lamar Tech. 20. Joe Bob Isbell (G), Houston. 21. Roland Jackson (FB), Rice. 22. Ken Bolin (HB), Houston. 23. Bill Van Buren (C), Lowa 24. Boyd Melvin (T), Northwestern. 25. Bob Johnson (T), Rice. 26. Harold Hays (G), Mississippi Southern. 27. Roger McFarland (HB), Kansas. 28. Gary Henson (E), Colorado.

1963

1. Danny Brabham (LB), Arkansas. 2. Don Estes (T), Louisiana State. 3. Jerry Cook (HB), Texas-Austin. 4a. Lee Roy Caffey (LB), Texas A&M. 4b. Jerry Hopkins (C), Texas A&M. 5a. Homer Jones (RB), Texas Southern. 5b. Don Chuy (T), Clemson. 6. Lionel Aldridge (DE), Utah State. 7. Johnny Baker (LB), Mississippi State. 8. Jim Burson (HB), Auburn. 9. Ed Burke (T), Notre Dame. 10. (choice to Denver). 11a. Tom Brown (G), Pittsburgh. 11b. (choice to Boston). 12. (choice to Oakland). 13a. (choice to Oakland). 13b. Dennis Ward (G), Oklahoma. 14. Don Trull (QB), Baylor. 15. No choice. 16. Rex Benson (T), Miami. 17. Jerry Griffin (E), Louisiana Tech. 18. Paul Lee (HB), Oklahoma. 19. Bob Hoover (HB), Florida. 20. Wayne Lee (C), Oklahoma. 21. Staley Faulkner (T), Texas-Austin. 22. Sam Byer (LB), Texas A&M. 23. Gene Raesz (E), Rice. 24. Bob Burton (T), Grambling. 25. Gary Kaltenbach (T), Pittsburgh. 26. Dave Thiesen (HB), Nebraska. 27. Al Hildebrand (T), Stanford. 28. Tim Stein (C), Miami (Ohio). 29. Oliver Ross (T), West Texas State.

1964

1. Scott Appleton (DT), Texas-Austin. 2a. Charley Taylor (HB), Arizona State. 2b. Billy Truax (E), Louisiana State. 3. Bobby Crenshaw (G), Baylor. 4. Ode Burrell (HB), Mississippi State. 5a. John Varnell (DT), West Texas State. 5b. Sid Blanks (HB), Texas A&I. 6. Dave Wilcock (DE), Oregon. 7. (choice to Denver). 8. Ezell Seals (HB), Trairie View. 9. Jerry Burton (HB), Northwest Louisiana. 10. Sammy Odeom (LB), Northwest Louisiana 11. Owen Dejanovich (G), Arizona State. 12. Benny Nelson (DB), Alabama. 13. (choice to Kansas City). 14. Ken Henson (C), Texas Christian. 15. Pat Crain (FB), Clemson. 16. Bill Munson (QB), Utah State. 17. Dick Leeuwenburg (T), Stanford. 18. Bob Nichols (T), Stanford. 19. Carl Robinson (T), Prairie View. 20. Pete Jaquess (DB), East New Mexico. 21. Jerry Cole (E), Southwest Texas. 22. Ed Kessler (FB), North Carolina. 23. Jim Whitehead (T), Georgia. 24. John Garrett (LB), Oklahoma. 25. Dick Bowe (T), Rice. 26. Alex Zenko (T), Kent State.

1965

1. Lawrence Elkins (E), Baylor. 2a. Malcolm Walker (C), Rice. 2b. Ralph Neely (T), Oklahoma. 3. Ernie Koy (HB), Texas-Austin. 4. Bobby Maples (LB), Baylor. 5. Frank Molden (T), Jackson State. 6. Dennis Murphy (T), Florida State. 7. No choice. 8a. Ray Ogden (HB), Alabama. 8b. Roy Hilton (LB), Jackson State. 9. George Kinney (DT), Wiley. 10. Maxie Williams (G), S.E. Louisiana. 11. Trade to Oakland. 12. Bob Reed (G), Tennessee State. 13. Bob Felts (HB). Florida A&M. 14. Norman Evans (T), Texas Christian. 15. Tony Guillory (LB), Lamar Tech. 16. Junior Coffey (RB), Washington. 17. Jim Grisham (FB), Oklahoma. 18a. Russ Mundy (FB), West Texas State. 18b. Russell Wayt (LB), Rice. 19. Frank Fox (T), Sam Houston State. 20. Gus Brezina (G), Houston.

1965 Redshirt Draft

1. Donny Anderson (HB), Texas Tech. 2. Glen Ray Hines (T), Arkansas. 3. Mike Shinn (E), Kansas. 4. Ollie Cordill (QB), Memphis State. 5. Jerry Crumpler (T), Missouri. 6. Traded to Oakland. 7. Leo Lowery (FB), Texas Tech. 8. Len Sears (T), South Carolina. 9. Tom Bleick (HB), Georgia Tech. 10. George Hafner (QB), McNeese State. 11. Bill Anderson (QB), Tulsa. 12. Harlan Lane (E), Baylor.

1966

1. Tormy Nobis (LB), Texas-Austin. 2. Stan Hindman (G), Mississippi. 3. George Rice (DT), Louisiana State. 4. George Allen (T), West Texas State. 5. Hoyle Granger (FB), Mississippi State. 6. Dave Long (E), Lowa. 7. Hartwell Menefee (DB), New Mexico State. 8. Dan Bland (DB), Mississippi State. 9. Dick Suffel (DB), Southwest Texas. 10. Wilbur Aylor (G), Southwest Texas. 11. Monty Ledbetter (E), N.W. Louisiana. 12. Harry Day (E), Memphis State. 13. Fred Zimmerman (LB), Toledo. 14. Butch Lince (T), North Dakota. 15. Tormy Dillard (T), Austin Peay. 16. Steve Smith (E), Michigan. 17. Lyle Loebach (T), Simpson. 18. Ed Buzzell (QB), Ottawa. 19. Frank Fuller (T), Drake. 20. Dave Odegaard (T), Bernidji State.

1966 Redshirt Draft

1. Tom Fisher (LB), Tennessee. 2. Tim Van Galder (QB), Iowa State. 3. Ralph Dunlop (T), Baylor. 4. Bill Davis (QB), Lamar Tech. 5. Richard Gover (T), Virginia State. 6. John Gary (T), Crambling. 7. Clyde Pettaway (T), No. Carolina A&T. 8. Roger Marshall (QB), Baylor. 9. Lee Garner (LB), Mississippi. 10. Dan Goich (T), California. 11. Charles Arkwright (T), Georgia.

1967

1a. George Webster (LB), Michigan State. 1b. Tom Regner (G), Notre Dame. 2a. Bob Davis (QB), Virginia. 2b. Roy Hopkins (RB), Texas Southern. 3. Larry Carwell (CB), Iowa State. 4. Carel Stith (DT), Nebraska. 5a. Pete Johns (S), Tulane. 5b. Willie Parker (DT), Arkansas AMEN. 5b. Zeke Moore (CB), Lincoln. 6. Pete Barnes (LB), Southern. 7. Ed Carrington (TE), Virginia (signed late). 8a. Johnny Brunson (RB), Benedict (injured). 8b. Sharon Washington (WR), Northeast Missouri. 9. Ken Houston (S), Prairie View. 10a. Woody Campbell (RB), Northwestern. 30b. Tim Sheehan (C), Stanford. 11. Harold Decker (DE), Kalamazoo. 12. Traded to Buffalo. 13. Traded to Buffalo. 14. Henry Hailstock (G), Lincoln. 15. Marvin McQueen (LB), Mississippi (Army). 16. Rex Keeling (K), Samford. 17. Larry Lee (WR), Texas A&M.

1968

1. Traded to Kansas City. 2. Mac Haik (WR), Mississippi, 3. Elvin Bethea (DE), N. Carolina A&T. 4. Jim Beime (WR), Purdue. 5. Bob Longo (TE), Pittsburgh. 6. Traded to Cincinnati. 7. Paul Toscano (DB), Wyoming. 8. Traded to New York. 9a. Bob Robertson (T), Illinois. 91. Traded to Miami. 10a. Joe Peace (LB), Louisiana Tech. 10b. Tom Domres (DT), Wisconsin. 11. Bill Halley (TE), La Verne (injured). 12. Barry Lischner (RB), Missouri. 13, Jim Dousay (RB), Louisiana State (injured). 14. Rich Stotter (LB), Houston. 15. Traded to San Diego. 16. Bob Smith (S), Miami (Ohio). 17. Billy Alsbrook (DB), North Carolina College.

1969

1. Ron Pritchard (LB), Arizona State. 2. Jerry LeVias (WR), S. Methodist. 3a. Elbert Drungo (T), Tennessee State. 3b. Rich Johnson (RB), Illinois. 4a. Charlie Joiner (WR), Grambling. 4b. Roy Gerela (K), N. Mexico State. 5. Johnny Peacock (S), Houston. 6. Willie Grate (WR), South Carolina State. 7. Mike Richardson (RB), S. Methodist. 8. Glenn Woods (DT), Prairie View. 9. Ed Watson (LB), Grambling. 10a. Joe Pryor (TE), Boston College. 10b. Bob Naponic (QB), Illinois. 11. Terry May (DE), Southern Methodist. 12. George Resley (DT), Texas AGM. 13. Richard Pickens (RB), Tennessee. 14. Roy Don Reeves (DB), South Carolina. 15. John Tyszkiewicz (G), Chattanooga. 16. Loyd Wainscott (LB), Texas-Austin. 17. Hank Autry (C), S. Mississippi.

1970

1. Doug Wilkerson (G), No. Carolina Central. 2a. Leo Brooks (DT), Texas-Austin. 2b. Bill Dusenbery (RB), J.C. Smith. 3. Traded to Cleveland. 4. Spike Jones (P), Georgia. 5a. Ron Saul (G), Michigan State. 5b. Ed Duley (DT), Northern Arizona. 6. Benny Johnson (CB), J.C. Smith. 7. Charles Olson (S), Concordia (Minn.). 8. Mike McClish (T), Wisconsin (CB), J.C. Smith. 7. Evas Southern. 10. Joe Dawkins (RB), Wisconsin. 11. Robert Morris (C), Duke. 12. Richard Dawkins (TE), J.C. Smith. 13. Jess Lewis (LB), Oregon State. 14. Claire Rasmussen (T), Wisconsin St. (Osh.). 15. Dave Sharp (T), Stanford. 16. No choice. 17. Julian Fagan (P), Mississippi.

1971

1. Dan Pastorini (QB), Santa Clara. 2. Traded to New Orleans. 3. Lynn Dickey (QB), Kansas State. 4. Larron Jackson (T), Missouri. 5. Willie Armstrong (RB), Grambling. 6. Willie Alexander (CB), Alcorn A&M. 7a. Phil Croyle (LB), California (Berk). 7b. Larry Watson (T), Morgan State. 8. Traded to Denver. 9. Floyd Rice (LB), Alcorn A&M. 10. Russell Price (DE), N. Carolina Central. 11. Macon Hughes (WR), Rice. 12. John Thompson (G), Minnesota. 13. Joe Hoing (G), Arkansas Tech. 14. Dick Adams (DB), Miami (Dhio). 15. Andy Hopkins (RB), S.F. Austin. 16. Moses Denson (RB), Maryland State. 17. Calvin Fox (LB), Michigan State.

1972

1. Greg Sampson (DT), Stanford. 2. Traded to New Orleans for Mike Tilleman. 3a. Lewis Jolley (RB), N. Carolina. 3b. Solomon Freelon (G), Grambling (from Kansas City). 4. Traded to St. Louis for Dave Olerich. 5. Traded to Denver for Cleo Johnson. 6a. Joe Bullard (DB), Tuland (bb. Elmer Allen (G), Mississippi. 7. Eric Hutchinson (DB), Northwestern. 8. Guy Roberts (LB), Maryland. 9. Willie Postler (T), Montana. 10a. Rhett Dawson (WR), Florida State. 10b. Jim Buller (TE), Tulsa. 11. Ron Evans (T), Baylor. 12. Willie Rodgers (RB), Jackson State. 13. Willie Roberts (DB), Houston. 14. Gary Crockett (C) Lamar (Iniversity. 15. Traded to Pittsburgh for Worthy McClure. 16. Guy Murdock (C), Michigan. 17. Kelly Cochrane (QB), Miami (Fla.).

1973

 John Matuszak (DT), Tampa.
 George Amundson (RB), lowa State (from Atlanta for Mike Tillemal).
 Traded to New Orleans for Mike Tilleman.
 Traded to Baltimore for Bill Curry.
 Gregg Bingham (LB), Purdue.
 Edesel Garrison (WR), Southern California.
 Ron Mayo (TE), Morgan State. 7. Shelby Jordan (T), Washington (St.L.). 8. Joe Blahak (DB), Nebraska. 9. Mark Williams (K), Rice. 10. Darrell Vaughan (DT), Northern Colorado. 11. Larry Eaglin (CB), S.F. Austin. 12. Brad Lyman (WR), UCLA. 13. Willie Martin (G), Northeastern Oklahoma. 14. Ron Lou (CQ, Arizona State. 15. Roger Goree (LB), Baylor. 16. Tim Dameron (WR), East Carolina. 17. Randy Braband (LB), Texas-Austin.

1974

1. Traded to Dallas for Tody Smith and Billy Parks. 2. Traded to Buffalo for Al Cowlings. 3. Traded to Dallas for Tody Smith and Billy Parks. 4. Steve Manstedt (LB), Nebraska. 5. Traded to Washington for Alvin Haymond. 6a. Traded to New Orleans for James Ford. 6b. Booker Brown (G), (JSC (from Los Angeles for Bob Crum). 7. Leonard Fairley (DB), Alcom A&M. 8. Mike McCoy (DB), Western Kentucky. 9. Traded to New England for Steve Kiner. 10. Traded to New Orleans for James Ford. 11. Steve Taylor (C), Aubum. 12. Rickey Brown (LB), Florida to New Orleans for James Ford. 11. Steve Taylor (C), Aubum. 12. Rickey Brown (LB), Florida (T). 3. Dan Dixon (G), Boise State. 14. Traded to Buffalo for Levert Carr. 15. Billy Johnson (SP), Widener. 16. Matthew Williams (RB), N.E. Louisiana. 17. Bill Hedge (T), N.W. Missouri State.

1975

1a. Robert Brazile (LB), Jackson State. 1b. Don Hardeman (RB), Texas A&I. 2. Emmett Edwards (WR), Kansas. 3. Traded to Atlanta for Duane Benson. 4. Traded to Dallas for Mike Montgomery. 5. Traded to Oakland for Tommy Maxwell. 6. Jesse O'Neal (DE), Grambling 7a. Mike Biehl (OT), Miami (Ohio), 7b. Mark Cotney (DB), Cameron State. 8. Jerry Lawrence (DT), South Dakota State. 9. Bob Bruer (TE), Mankato State. 10. Alan Pringle (K), Rice. 11. John Sawyer (TE), S. Mississippi. 12. Willie Miller (WR), Colorado State. 13. Rickey Scales (WR), Virginia Tech. 14. Jody Medford (OG), Rice. 15. Jack Holmes (RB), Texas Southern. 16. Ken Lambert (DB), Virginia Tech. 17. Rickey Seeker (C), Texas A&M.

1976

1. Traded to San Francisco for Vic Washington. 2. Mike Barber (TE), Louisiana Tech. 3. Traded to Kansas City (part of Curley Culp trade). 4a. Traded to Oakland to complete Tommy Maxwell trade. 4b. Steve Largent (WR), Tulsa. 5. Traded to Kansas City in Elmo Wright deal. 6. Todd Simonsen (T), South Dakota State. 7. Traded to New England in Bob Adams trade. 8a. Larry Harris (T), Oklahoma State. 8b. Bobby Simon (T), Grambling. 9. Art Stringer (LB) Ball State. 10. Steve Kincannon (QB), Humboldt State. 11. Skip Walker (RB), Texas A&M. 12. Larry Bell (DT), E. Texas State. 13. Danny O'Rourke (WR), Colorado State. 14. John Reimer (T), Wisconsin. 15. Bobby Byars (DT), Cheney State. 16. Claude Johnson (LB), Florida &&M. 17. Allen Misher (WR), LSCI.

¢

9

1977

1. Morris Towns (T), Missouri. 2. George Reihner (G), Penn State. 3a. Traded to San Francisco completing Vic Washington trade. 3b. Tim Wilson (RB), Maryland (choice from Green Bay in Lynn Dickey trade). 3c. Jimmy Giles (TE), Alcom State (choice from Miami in Ken Ellis trade; traded to Tampa Bay), 3d. Rob Carpenter (RB), Miami (Ohio) (choice from Oakland via Buffalo in Emmett Edwards trade). 4a. Traded to Kansas City for Elmo Wright. 4b. Warren Anderson (WR), West Virginia State (choice from San Diego via Miami in Ken Ellis trade). 5 Choice forfeited. 6a. Gary Woolford (DB), Florida State. 6b. David Carter (C), Western Kentucky (choice from New England for past considerations). 7. Traded to New York Giants for Joe Dawkins. 8a. Steven Davis (WR), Georgia (choice from Seattle in Steve Largent trade). 8b. Eddie Foster (WR), Houston. 9. Bill Currier (DB), South Carolina. 10. Harvey Hull (LB), Mississippi State. 11. Al Romano (LB), Pittsburgh. 12. Ove Johansson (K), Abilene Christian.

1978

1. Earl Campbell (RB), U. of Texas (choice from Tampa Bay). 2. Traded to Tampa Bay (part of Earl Campbell trade). 3. Gifford Nielsen (QB), Brigham Young U. 4. Mike Renfro (WR), Texas Christian U. 5. Traded to Kansas City (part of Otis Taylor trade). 6. Conrad Rucker (TB), Southern University. 7. Traded to Buffalo (part of Jimmy Dean trade). 8. J.C. Wilson (DB), U. of Pittsburgh. 9. Jim Mol (DE), Morningside Col. (lowa). 10. Stephen Young (TE), Wake Forest U. 11. Willia Thicklen (WR), Alabama State U. 12. John Schuhmacher (OG), U. of Southern California

1979

1. Traded to Kansas City for second round in '79 & '80. 2. Mike Stensrud (DE), lowa State. 2b. Jesse Baker (DE), Jacksonville State. 3a. To Tampa Bay (Earl Cambell). 3b. Kenny King (RB), Oklahoma (choice from Washington, Ron Saul trade). 4. Traded to San Diego. 5. Trade dt O Tampa Bay. 6a. Daryl Hunt (LB), Oklahoma Liniv, (choice from Buffalo, Elbert Drungo trade). 6b. Mike Murphy (LB), Southwest Missoun. 7. Tim Ries (DB), Southwest Missouri. 8. Carter Hartwig (DB), Southwent California. 9. Richard Ellender (WR), McNeese State (Iniv. 10. Choice forfeited (supplemental selection for Johnnie Dirden). 11. Mike Taylor (OT), Georgia Tech. 12. Wayne Wilson (RB), Shepherd College.

1980

1. To New England, for Leon Gray, 2a. (from Kansas City) Angelo Fields (OT), Michigan State. 2b. Daryle Skaugstad (MG), California-Berkeley. 3.Tim Smith (WR), Nebraska. 4. Chris Combs (TE), New Mexico. 5. John Corker (LB), Oklahoma State. 6. To New England, for Leon Gray (completes trade). 7. Craig Bradshaw (QB), Utah State (from Oakland, Tatum trade; Oilers owe to N.Y. Jets for Rich Caster). 8. Harold Balley (QB/TE), Oklahoma State. 9. Ed Harris (RB), Bishop College. 10. To Seattle, for Sammy Green. 11. Ed Preston (WR), Western Kentucky. 12. Wiley Pitts (WR), Temple.

1981

1. To Oakland, for Dave Casper. 2. To Oakland, for Dave Casper. 3. Michael Holston (WR), Morgan State. 4. Nick Eyre (OT), BYU. 5. Delberty Fowler (LB), West Virginia. 6. To Seattle, for Sammy Green. 7b. Don Washington (DB), Texas AEI (choice from Oakland, completer Statum-King trade). 8. Willie Tullis (WR), Troy State. 9. Avon Riley (LB), UCLA. 10. Larry Jones (RB), Colorado State. 11. Claude Matthews (OT), Aubum. 12. Bill Capece (K), Florida State.

1982

1. Mike Munchak (OL), Penn State. 2a. To Oakland (completes Dave Casper acquisition). 2b. Oliver Luck (QB), West Virginia (from Los Angeles through Tampa Bay through Miami; Mike Barber trade). 3b. Stalley Edwards (FB), Michigan (from New York Giants; Rob Carpenter trade). 3c. Robert Abraham (LB), North Carolina State (from Los Angeles through Denver, Mike Barber trade). 4. Steve Bryant (WR), Purdue. 5. Malcolm Taylor (DT), Tennessee State. 6. Gary Allen (RB), Hawaii. 7. To Detroit (Luther Bradley trade). 8. To Los Angeles for Lewis Gilbert. 9. Matt Bradley (DS), Penn State. 10. Ron Reeves (CB), Texas Tech. 11. Jim Campbell (TE), University of Kentucky. 12. Donnie Craft (RB), University of Louisville.

1983

1. Bruce Matthews (OT), USC. 2a. Harvey Salem (OT), Cal-Berkeley. 2b. (choice from Seattle) Keith Bostic (DB), Michigan. 3a. Tim Joiner (LB), LS(J. 3b. (choice from Seattle) Chris Dressel (TE), Stanford. 3c. (choice from Green Bay) Steve Brown (CB), Oregon. 4a. Greg Hill (CB), Oklahoma State. 4b. (choice from LA. Rams) Mike McCloskey (TE), Penn State. 5a. Larry Moriarty (RB), Notre Dame. 5b. (choice from Miami) Jerome Foster (MG), Ohio State. 6. Steve Haworth (S), Oklahoma. 7. Herkie Walls (WR/KR), Texas. 8. Robert Thompson (LB), Michigan. 9. Kevin Potter (S), Missouri. 10. To Green Bay (for Mark Koncar). 11 To New York Giants (for future choice). NOTE: 11th and 12th round pick in 1983 traded to New York Giants for 9th round pick in 1984.

1984

1. Dean Steinkuhler (OT), Nebraska. 2a. Doug Smith (DE), Auburn. 2b. Bo Eason (FS), Cal-Davis. 3. Johnny Meads (LB), Nicholls State. 4a. Mark Studaway (DE), Tennessee. 4b. Patrick Allen (CB), Utah State. 4c. To Washington. 5. Robert Lyles (LB), Texas Christian. 6a. John Grimsley (LB), Kentucky, 6b. Eric Mullins (WR), Stanford. 7. Willie Joyner (RB), Maryland. 8. Kevin Baugh (WR/KR), Penn State. 9a. Jeff Donaldson (DB), Colorado. 9b. Mike Johnson (DE), Illinois. 9c. Mike Russell (LB), Toledo. 10. To L.A. Rams. 11. To L.A. Raiders. 12. To L.A. Rams.

1985

1a. To Minnesota. 1b. (choice from Minnesota) Ray Childress (DE), Texas A&M. 1c. (choice from New Orleans for Earl Campbell) Richard Johnson (CB), Wisconsin. 2a. To Denver. 2b. (choice from Denver) Richard Byrd (DE), S. Mississippi. 3a. To N.Y. Giants for Butch Wooflolk. 3b. To L.A. Raiders for Jim Romano. 3c. (choice from Denver) Mike Kelley (C/OG), Notre Dame. 4. Tom Briehl (LB), Stanford. 5a. To Dallas for Butch Johnson. 5b. (choice from Kansas City for Bob Hamm) Frank Bush (LB), N.C. State. 5c. (choice from Denver) Lee Johnson. (P/K), BYU. 6a. To L.A. Raiders for Jim Romano. 6b. (choice from Kansas City for Bob Hamm) Joe Krakoski (LB), Washington. 7. Mike Akiu (WR), Hawaii. 8. Chuck Thomas (C), Oklahoma. 9. Steve Tasker (PR/KR), Northwestern. 10. Mike Golic (C), Notre Dame. 11. Willie Drewrey (WR/RS), West Virginia. 12. Mark Vonderhaar (OT), Minnesota.

1986

1. Jim Everett (QB), Purdue. 2. Ernest Givins (WR/KR), Louisville. 3. Allen Pinkett (RB), Notre Dame. 4. To Kansas City. 5. Jeff Parks (TE), Auburn. 6. Ray Wallace (RB), Purdue. 7. To L.A. Rams for Drew Hill. 8. Larry Griffin (CB), North Carolina. 9. Bob Sebring (LB), Illinois. 10. Don Sommer (C/G), Texas-El Paso. 11. Mark Cochran (T), Baylor. 12. Chuck Banks (RB), West Virginia Tech.

1987

Ia. Alonzo Highsmith (FB), Miami (Fla.). Ib. (choice from L.A. Rams for Jim Everett) Haywood Jeffires (WR), North Carolina State. 2a. To Kansas City. 2b. (choice from Kansas City) Walter Johnson (LB), Louisiana Tech. 3. Cody Carlson (QB), Baylor. 4a. To L.A. Rams for Drew Hill. 4b. (choice from Kansas City) Mark Dusbabek (LB), Minnesota. 5a. To Washington for Tony Zendejas. 5b. (choice from L.A. Rams for Jim Everett) Spencer Tillman (RB), Oklahoma. 6a. 41 Smith (LB), Utah) State. 6b. (choice from Kansas City for Larry Moriarty) Toby Caston (LB), Louisiana State. 7. Robert Banks (DE/LB), Notre Dame. 8. Michel James (WR), Washington State. 9. Wes Neighbors (C), Alabama. 10, Curtis Duncan (WR), Northwestern. 11. John Davis (T/C), Georgia Tech. 12. Ira Valentine (RB), Texas A&M.

1988

1a. (choice from L.A. Rams for Jim Everett) To L.A. Raiders for Sean Jones. 1b. Lorenzo White (RB), Michigan State. 2. (reacquired from L.A. Raiders with Sean Jones) Quintin Jones (CB), Pittsburgh. 3a. To San Diego. 3b. (choice from San Diego) Greg Montgomery (P), Michigan State. 3c. To L.A. Raiders for Sean Jones. 4a. To L.A. Raiders for Sean Jones. 5a. (choice from San Diego) Cris Dishman (CB), Purdue. 5b. Chris Verhulst (TE), Chico State. 6. Kurt Crain (LB), Auburn. 7. Tracey Eaton (S), Portland State. 8. David Viaene (C), Minnesota-Duluth. 9. David Spradlin (LB), Texas Christian. 10. Marco Johnson (WR/KR), Hawaii. 11. Jethro Franklin (DE), Fresno State. 12. John Brantley (LB), Georgia.

1989

1. David Williams (T), Florida. 2. Scott Kozak (LB), Oregon. 3. Bubba McDowell (S), Miami (Fla.). 4. Rod Harris (WR/KR), Texas A&M. 5. Glenn Montgomery (NT), Houston. 6. Bo Orlando (CB), West Virginia. 7. Tracy Rogers (LB), Fresno State. 8. Alvoid Mays (CB), West Virginia. 9. Bob Mrosko (TE), Penn State. 10. Tracy Johnson (FB), Clemson. 11. Brian Smider (T), West Virginia. 12. Chuck Hartlieb (QB), Iowa.

1990

1. Lamar Lathon (LB), Houston. 2. Jeff Alm (DT), Notre Dame. 3. Willis Peguese (DE), Miami (Fla.). 4. Eric Still (G/T), Tennessee. 5. Richard Newbill (LB), Miami (Fla.). 6. Tony Jones (WR), Texas. 7. Andy Murray (FB), Kentucky. 8. Brett Tucker (DB), Northern Illinois. 9. Pat Coleman (WR), Mississippi. 10. Dee Thomas (DB), Nicholls State. 11. Joey Banes (T), Houston. 12. Reggie Slack (QB), Auburn.

1991

1. To New England. 2a. (choice from New England) Mike Durnas (S). Indiana. 2b. (choice from Minnesota through Dallas) Darryll Lewis (CB), Arizona. 2c. John Flannery (C), Syracuse. 3a. Steve Jackson (CB), Purdue. 3b. (choice from Miami) Kevin Donnalley (T), North Carolla. 4a. (choice from New England) David Rocker (DT), Auburn. 4b. Marcus Robertson (CB), Iowa State. 5. Gary Wellman (WR), USC. 6. To Philadelphia. 7. Kyle Freeman (LB), Angelo State. 8. Gary Brown (RB), Penn State. 9. Shawn Jefferson (WR), Central Florida. 10. Curtis Moore (LB), Kansas. 11. James Smith (S), Richmond. 12. Alex Johnson (WR), Miami (Fla.).

1992

1. To San Diego. 2, Eddie Robinson (LB), Alabama St. 3, Corey Harris (WR), Vanderbilt. 4, Mike Mooney (T), Georgia Tech. 5a. Joe Bowden (LB), Oklahoma. 5b. (from New Orleans) Tony Brown (CB), Fresno State. 5c. Tim Roberts (DT), Southern Miss. 6, Mario Bailey (WR), Washington. 7. Elbert Turner (WR), Illinois. 8. Bucky Richardson (QB), Texas A&M. 9. Bernard Dafney (T), Tennessee, 10. Dion Johnson (WR), East Carolina. 11. Anthony Davis (LB), (Ltah. 12. Joe Wood (PK), Air Force.

1993

1. Brad Hopkins (T), Illinois. 2. Micheal Barrow (LB), Miami. 3. To Philadelphia. 4. Travis Hannah (WR), USC. 5. John Henry Mills (TE), Wake Forest. 6. Chuck Bradley (T), Kentucky. 7. Patrick Robinson (WR), Tennessee State. 8. Blaine Bishop (CB), Ball State.

1994

1. Henry Ford (DE), Arkansas. 2. Jeremy Nunley (DE), Alabama. 3. (compensatory selection) Malcolm Seabron (WR), Fresno State. 4a. (choice from Minnesota for Warren Moon) Milk Davis (CB), Cincinnati. 4b. Sean Jackson (RB), Florida State. 5a. Roderick Lewis (TE), Artzona. 5b. (compensatory selection) Jim Reid (T), Virginia. 6a. Lee Gissendaner (WR), Northwestern. 6b. (compensatory selection) Barron Wortham (LB), Texas-El Paso. 7. Lemanski Hall (LB), Alabama.

DRAFT BY POSITION

Position	No.	
Offensive Line	165	
Running Back	94	
Linebacker	72	
Wide Receiver	69	
Defensive Back	60	
Defensive Line	50	
Tight End	34	
Quarterback	31	
Kicker	6	
Punter	4	



PRODUCING THE OILERS

Colleges and universities which have produced Oiler players, 1960-1993

Abilene Christian 1, Alabama 5, Alabama A&M 1, Alabama State 3, Alcorn A&M 3, Alcorn State 3, Angelo State 1, Arizona 3, Arizona State 8, Arkansas 5, Arkansas A&M 1, Arkansas AM&N 1, Arkansas State 1, Auburn 8, Austin College 1, Austin Peay 1, Bakersfield J.C. 1, Ball State 3, Baylor 13, Bethune-Cookman 4, Bishop College 1, Boston College 2, Bowling Green 2, Brigham Young 5, C.W. Post 1, Cal-Berkeley 4, Cal-Davis 2, Cal-Lutheran 1, Cal State-Long Beach 2, Cameron State 1, Central Florida 1, Chico State 1, Cincinnati 2, Citadel 1, Clemson 7, Colgate 1, Colorado 5, Colorado State 4, Columbía 1, Delaware 1, Delaware Valley 1, Delta State 1, Doane (Neb.) 1, Drake 1, Duke 1, East Carolina 1, Eastern Michigan 1, East Texas State 1, Eastern Illinois 1, Eastern New Mexico 1, Eastern Washington 1, Florida 8, Florida A&M 1, Florida State 3, Fresno State 2, Georgia 4, Georgia Tech 4, Grambling 8, Grand Valley State 1, Hamline 1, Hawaii 4, Heidelberg 1, Hillsdale 1, Houston 19, Howard Payne 5, Huston-Tillotson 1, Idaho 3, Idaho State 1, Illinois 7, Indiana 1, Indiana (Pa.) 1, lowa State 7, J.C. Smith 3, Jackson State 7, Jacksonville State 1, Kansas 4, Kansas State 4, Kent State 1, Kentucky 5, Kentucky State 2, Lafayette 1, Lamar 3, Lamar Tech 4, Langston 1, Lenoir-Rhyne 1, Lincoln 2, Livingston 1, Louisiana State 5, Louisiana Tech 2, Louisville 2, Maryland 4, Maryland State 1, McMurray 1, McNeese State 3, Memphis State 2, Miami 8, Miami-Ohio 2, Michigan 7, Michigan State 7, Minnesota 3, Mississippi 4, Mississippi Southern 1, Mississippi State 6, Mississippi Valley 1, Missouri 4, Montana 2, Montclair State 1, Morgan State 4, Morris Brown 2, Murray State 1, Nebraska 9, Nebraska-Omaha 1, Nevada-Las Vegas 2, Nevada-Reno 2, New Mexico 3, New Mexico Highlands 3. New Mexico State 5, Nicholls State 3, Norfolk State 1, North Carolina 5, North Carolina A&T 1, North Carolina Central 1, North Carolina State 3, North Central State 1, North Park 1, North Texas State 3, Northeastern 1, Northeast Louisiana 2; Northern Michigan 1, Northwest Louisiana 6, Northwest Oklahoma 1, Northwestern 5, Notre Dame 14, Occidental 1, Ohio 1, Ohio State 5, Oklahoma 9, Oklahoma State 8, Oregon 2, Oregon State 1, Palomar J.C. 1, Pennsylvania 1, Penn State 8, Pittsburgh 6, Portland State 4, Prairie View 5, Purdue 11, Rice 4, Ripon 1, Sam Houston State 3, San Diego State 2, San Francisco 1, San Jose State 2, Santa Clara 1, Southern 10, Southern Methodist 5, South Carolina 3, South Dakota State 1, Southern Illinois 2, Southern Mississippi 5, Southeastern Louisiana 1, Southeast Missouri 1, Southwest Missouri State 1, Southwest Texas State 1, Stanford 5, Stephen F. Austin 6, Syracuse 2, Tampa 1, Tennessee 4, Tennessee State 4, Texas 14, Texas A&I 4, Texas A&I 13, Texas-Arlington 1, Texas Christian 8, Texas Southern 14, Texas Tech 7, Toledo 2, Troy State 1, Tulane 3, Tulsa 5, UCLA 6, USC 13, Utah State 6, Vanderbilt 1, Villanova 1, Virginia 2, Wake Forest 2, Washington 4, Washington State 1, Weber State 1, West Texas State 1, West Virginia 6, West Virginia Tech 1, West Virginia Wesleyan 1, Western Illinois 1, Western Kentucky 1, Wichita State 1, Widener 1, Wisconsin 5, Wisconsin-Milwaukee 1, Wylie 1, Wyoming 3

No College I (Toni Fritsch)

The Top Ten - Houston 19, Notre Dame 14, Texas 14, Texas Southern 14, Baylor 13, Texas A&M 13, USC 13, Purdue 11, Southern 10, Nebraska 9, Oklahoma 9



The Houston Ollers' 30th Anniversary "Dream Team" (selected in 1989): Standing L to R—Robert Brazile, Ray Childress Sr. (Ray Childress Jr.), Fred Glick, Charles Tolar, Bobby Maples, Bob Talamini, Jim Norton, Felicia Moon (Warren Moon), Wille Frazier, Kr. Bud" Adams, Jr., Ken Burrough, Greg Sampson, Marci Munchak, Mike Munchak), Ken Houston, Charles Hennigan, George Webster, Curley Culp, Billy Johnson, Al Jamison, Zeke Moore, Kneeling L to R—Trey Brazile (Robert Brazile), Bret Floyd (Don Floyd), Hans Fritsch (Tony Fritsch), Miller Farr, Joshua Moon (Warren Moon), Elvin Bethea, Gregg Bingham. Not Pictured—Earl Campbell.

1993 SUPERLATIVES

OILERS

LONGEST RUN FROM SCRIMMAGE: LONGEST PASS COMPLETION:

LONGEST PUNT RETURN:

LONGEST KICKOFF RETURN: LONGEST INTERCEPTION RETURN:

LONGEST PUNT:

LONGEST FIELD GOAL:

MOST RUSHING ATTEMPTS:

MOST YARDS RUSHING:

MOST PASSES ATTEMPTED:

MOST PASSES COMPLETED:

MOST YARDS PASSING:

MOST PASSES CAUGHT:

MOST YARDS ON RECEPTIONS:

MOST TOUCHDOWN PASSES: MOST INTERCEPTIONS THROWN: MOST RUSHING TOUCHDOWNS:

MOST TOUCHDOWN RECEPTIONS:

35 yards by Warren Moon at Buffalo yards from Warren Moon to Ernest

Givins vs. L.A. Rams

18 yards by Willie Drewrey vs. Pittsburgh

yards by John Henry Mills vs. Atlanta yards by Marcus Robertson at 37

69 Cleveland

yards by Greg Montgomery at San Diego

52 yards by Al Del Greco vs. L.A. Rams, vs. Atlanta

34 by Gary Brown at Cleveland (194 yards) 194 by Gary Brown at Cleveland

(34 attempts) 55 by Warren Moon vs. Seattle

(36 completions) 36 by Warren Moon vs. Seattle (55 attempts)

369 by Warren Moon vs. Seattle (36 of 55)

9 by Webster Slaughter at New England (57 yards), vs. Seattle (135 yards)

139 by Haywood Jeffires vs. Pittsburgh (7 catches)

4 by Warren Moon at Cincinnati by Warren Moon at San Diego

1 by Cody Carlson at N.O., at N.E.; Lorenzo White vs. K.C., vs. Cinci.; Gary Brown vs. Cinci., at Cinci., at Clev., vs. Pitt., vs. Atl., vs. Jets;

Warren Moon at Clev. 3 by Haywood Jeffires at Cincinnati

OPPONENTS

LONGEST RUN FROM SCRIMMAGE:

LONGEST PASS COMPLETION:

LONGEST PUNT RETURN:

LONGEST KICKOFF RETURN: LONGEST INTERCEPTION RETURN: LONGEST PUNT:

LONGEST FIELD GOAL:

MOST RUSHING ATTEMPTS:

MOST YARDS RUSHING:

MOST PASSES ATTEMPTED:

MOST PASSES COMPLETED:

MOST YARDS PASSING:

MOST PASSES CAUGHT:

MOST YARDS ON RECEPTIONS:

MOST TOUCHDOWN PASSES:

MOST INTERCEPTIONS THROWN: MOST RUSHING TOUCHDOWNS:

29 yards by Lorenzo Neal, at

New Orleans; Eric Metcalf, Cleveland 53t yards from Rick Mirer to Kelvin Martin, Seattle

30 yards by Ray Crittenden, at New England

36 yards by Patrick Robinson, Cincinnati

42 yards by Junior Seau, at San Diego 71 yards by Louie Aguiar, New York Jets yards by Doug Pelfrey, Cincinnati; 53

Matt Stover, Cleveland 24 by Thurman Thomas, at Buffalo (92 yards)

by Thurman Thomas, at Buffalo (24 attempts)

52 by Bobby Hebert, Atlanta (30 completions)

30 by Bobby Hebert, Atlanta (52 attempts)

319 by Vinny Testaverde, Cleveland (19 of 37)

10 by Jerry Rice, at San Francisco (83 yards)

192 by Jeff Graham, at Pittsburgh (7 catches)

by Jim Everett, L.A. Rams; Jim Kelly, Buffalo

6 by Bobby Hebert, Atlanta 1 by Derek Brown, at N.O.; Dalton Hilliard, at N.O.; Jerome Bettis, Rams; Thurman Thomas, at Buff.; Kenneth Davis, at Buff.; Leonard Russell, at N.E.; Chris Warren, Sea.; Mernl Hoge, at Pitt.; Amp Lee,

at S.F.

2 by Andre Reed, at Buffalo

MOST TOUCHDOWN RECEPTIONS:

TEAM OFFENSIVE HIGHS AND LOWS

FIRST DOWNS: 32 at Cincinnati
RUSHING YARDS: 240 at Cincinnati
PASSING YARDS: 347 vs. Seattle 129 vs. Cleveland
TOTAL OFFENSE: 462 at Cincinnati 246 at New England
TOTAL PLAYS: 84 vs. Seattle 55 at San Francisco
RUSHING ATTEMPTS: 39 at Cleveland 17 at S.D., at Buffalo
PASSING ATTEMPTS: 55 vs. Seattle 28 vs. Cleveland
PASSES COMPLETED: 36 vs. Seattle 13 vs. Cleveland
PASSES HAD INTERCEPTED: 0 at N.E., vs. Atl., at Pittsburgh
FUMBLES LOST: 0 vs. L.A. Rams, at N.E., vs. Seat., at N.E., vs. Seat., vs. Pitt., vs. Clev.,

at San Francisco YARDS PENALIZED: 30 at Cincinnati 134 vs. Pittsburgh TIME OF POSSESSION: 40:29 vs. Seattle 24:53 vs. Cleveland

TEAM DEFENSIVE HIGHS AND LOWS

FIRST DOWNS:

FIRST DOWNS:

9 at Cincinnati, vs. N.Y. Jets
RUSHING YARDS:
37 vs. Atlanta
142 at New Orleans
PASSING YARDS:
164 vs. N.Y. Jets
TOTAL OFFENSE:
164 vs. N.Y. Jets
410 vs. Cleveland
170 vs. Cleveland
181 at Pittsburgh
181 at Pittsburgh
182 vs. Atlanta
183 vs. Atlanta
184 at Pittsburgh
185 vs. Atlanta
184 at Pittsburgh
185 vs. Atlanta
186 at Buffalo
186 at Buffalo
187 vs. Atlanta
188 vs. Atlanta
188 vs. Atlanta
189 vs. Atlanta
180 vs. Atlanta
181 vs. Atlanta
180 vs. Atlanta
181 vs. Atlanta
181 vs. Atlanta
182 vs. Atlanta
183 vs. Atlanta
184 vs. Atlanta
184 vs. Atlanta
184 vs. Atlanta
185 vs. Atlanta
184 vs. Atlanta
184 vs. Cleveland
185 vs. Atlanta
184 vs. Atlanta
184 vs. Cleveland
185 vs. Atlanta
185 vs. Atlanta
184 vs. Cleveland
185 vs. Atlanta
184 vs. Atlanta
185 vs. Atlant

BEST

WORST

9 at Cincinnati, 25 vs. Atlanta

vs. L.A. Rams.

at Buffalo,

vs. Cinc., at Cinci.
3 vs. Kansas City
0 at San Diego, vs. L.A. Rams, at N.E., vs. Seattle

FUMBLES LOST:

YARDS PENALIZED: 100 vs. Cleveland TIME OF POSSESSION: 19:31 vs. Seattle YARDS PENALIZED:

100 vs. Cleveland 5 at San Francisco 19:31 vs. Seattle 35:07 vs. Cleveland



1993 GAMES PLAYED

Legend: Position Abbreviation Indicates Start

 $\begin{array}{lll} P &= Played & IL &= Inactive List \\ X &= Did Not Play & N &= Not on Roster \\ I &= Injured Reserve & PS &= Practice Squad \end{array}$

GAMES PLAYED/ NAME 9 10 11 12 13 14 15 6 7 8 16 P1 STARTED M. Aldridge PS P 11 1/0(0/0) 16/0(1/0) М. Вагтом P P P P P P P P P P P P P P G. Benton Ν PS PS PS N N Ν Ν N Ν N Ν 0/0 (0/0) B. Bishop P P D P Р P Р Р Р Р SS Р SS 16/2(1/0) LB LB PIB J. Bowden P Р 1B LB LB P P P P P P 16/6 (1/0) Brown P P P P P P G P Ρ RB RB RB RB RB RB RB RB RB 16/8(1/1) Brown IL 4/0 (0/0) IL IL 11 11 11 Ħ IL IL D Brown D D D D P D D P Þ P P P P P 16/0(1/0) Carlson P QB P X x P OR x 8/2 (0/0) R. Childress LT L.T LT LT LT LT LT LT LT LT 16/16(1/1) P. Coleman P Ħ Ħ F P P P X D D P WR Ρ Х 13/1 (0/0) RG Dawson RG 16/16(1/1) Del Greco P P P P Р P Р P Р P P P Ρ P P 16/0(1/0) Dishman CB 16/16(1/1) K. Donnalley LT LT LT LT RT Р Ρ P Р Р Р P Þ P P 16/6 (1/0) P W. Drewrey P P P P Р P P P 16/0(1/0) M. Dumas 1 1 1 1 Ī 1 0/0 (0/0) C. Duncan WR WR WR IL WR WR WR WR WR WR WR WR WR 12/12(1/1) II 11 J. Flannery 1 0/0 (0/0) W. Fuller LE LE LE LE 1 F LE LE LE LE LE LE LΕ LE Œ LE LE 16/16(1/1) Givins 11 II П P Hannah II P P P Р Р Р Þ P 12/0(1/0) Harris D PWRWR 11 Ν 11 Ν И N N Ν Ν N N 4/2 (0/0) T. Hoage Ν N Ν Ν Ν Ν Ν N N Ν N Р P P 3/0(1/0) B. Hopkins P P P P D LT 16/11(1/1) CB CB CB CB CB CB CB CB 16/12(1/1) Jackson CB CB CB CB H **Jeffires** S. Jones RE RE RE RE RE RE RE RF RE RE ŔF RF RF RE RE RE 16/16(1/1) T. Jones Ν N N Ν N IL N N P 1 11 P 2/0 (0/0) S. Kozak P P P P P P P Р P P P P P 16/0(1/0) Lathon P P P P LB P D 13/1 (1/0) CB CB CB CB D. Lewis IL IL П Į 4/4 (0/0) W. Marshall IL ΙL LB LB LB 1L JΙ ΪL īī LB LB LB LB IB IR 1 R IR 10/10(1/1) N E. Martin N Ν N 11 х PS D PS PS PS PS PS PS PS PS 1/0 (0/0) Maston PS P ΙL p IL 1L 11 P P P P P P P P P 10/0 (1/0) 16/16(1/1) Matthews C C C D. Mays P Ħ X 11 Ш 11 I II Ħ II II Ħ Ш 11 H 11 11 1/0 (0/0) K. McCants IL P P P P ĬΙ ΪL P P P P F P 13/0 (0/0) B. McDowell SS 14/14(1/1) J. H. Mills P P P P P P P P P Þ P 16/0 (1/0) Gl. Montgomery RT RT P Р P P Р RT RT RT RT RT RT RI RT 16/11(1/1) RT RT Gr. Montgomery P P P P P P P 11 D D P P D D P P 15/0(1/0) QB 15/14(1/1) W. Moon QB QB QB QB QB P QB QB QB QB QB QB QB QB ΙL La La M. Munchak х X LG LG LG LG LG LG LG LG LG Х P LG 13/12(1/1) Neal PS PS PS PS PS PS PS PS PS PS. PS. PS. PS 0/0 (0/0) Nee Ν Ν N N Ν N И Z Z 0/0 (0/0) N LG E Norgard I G P P Þ P D P D LG LG D 16/4 (1/0) B. Orlando P P P P P P Þ P P P FS 16/3(1/1) Р Р Р FS FS FS Þ B. Richardson IL IL IL 11 х П 11 11 11 IL IL 11 ſL P IL 2/0 (0/0) Roberts P IL II ΙL 6/0 (0/0) I 11 11 n H M. Robertson FS Ì IL 13/13 (0/0) E. Robinson LB LB LB LB В LB LB LB LB P LB LB LB 16/15(1/1) LB LB LB W. Slaughter WR Ц 1 I 14/14 (0/0) ĽВ Smith lΒ ΙB LВ ΙB LB LB LB LB LB LB LB LB 16/16(1/1) 1B I B ΙB Sullivan Ν N N N Ν Ν N Ν Р Ν 1/0 (0/0) N N N M. Teeter P P Р P ΙĪ Þ Þ P н P D D P 14/0(1/0) Thomas X D х P P P P P P 14/0 (1/0) P P P P P P P Tillman ΙĹ P P P P P P P P P P Þ P 15/0(1/0) Truitt N P.S 0/0 (0/0) PS PS PS PS PS Veasey P IL Ν N Ν Ν Ν Ν N N Ν N Ν Ν N N N 1/0 (0/0) Wellman IL IL 11 P WR WR P P P Þ WR WR 11/3(1/1) White RB RR RR RB RB RB RB RB IL 11 IL IL IL 11 11 IL I 8/8 (0/0) Williams RI RI RT Ш RT RT RT 15/15 (1/1) RT RT RT RT RT RT RT Williams Ν Ν N И PS PS PS N N 1 N N 0/0 (0/0) Williams RT Ħ RT RT RT RT p P P P P P P P Р 14/5 (0/0) Williamson PS PS Ν PS 0/0(0/0)

1993 REGULAR SEASON STATISTICS

WON 12, LOST 4

	N 12, LUS							
RES	SULTS	Date	Oppo	nents			At	tendance
(L)	21-33	9/05		v Orleans	i			69,029
(W)	30-0	9/12	Kansa					59,780
(L)	17-18	9/19		Diego				58,519
(L)	13-28	9/26	L.A. R	ams				53,072
(L)	7-35	10/11	at Buf	falo				79,613
(w)	28-14	10/17	at Nev	y England	d			51,037
(W)	28-12	10/24	Cincin					50,039
(W)	24-14	1 1/07	Seattle					50,447
(W)	38-3	11/14	at Cine	cinnati				42,347
(W)	27-20	11/21	at Clev					71,668
(W)	23-3	11/28	Pittsbu					61,238
(W)	33-17	12/05	Atlanta					58,186
(W)	19-17	12/12	Clevel					58,720
(W)	26-17	12/19		sburah				57,592
(W)	10-7	12/25		Francis	0			61,744
(W)	24-0	1/02		ork Jets				61,040
TEA	M STATIS	TICS				Oilers	(Opponent
		OWNS				330		289
						101		73
						208		184
						21		32
		de/Att				94/211		64/208
						44.5		30.8
		de/Att				3/12		12/24
						25.0		50.0
		/G				31:48		28:12
		DS				5658		4874
		e				353.6		304.6
						1066		1003
						5.3		4.9
		HING				1792		1273
		e				112.0		79.6
						409		369
		SING				3866		3601
		e				241.6		225.1
								52/313
		Lost				43/279 4145		
								3914
		ons				614/357		582/302
		ct				58.1 25		51.9 26
		ed						
		E				56/45.3		79/43.7
NET	PUNTING A	.vg				56/45.3 56/38.7		79/43.7 79/36.9
NET PEN	PUNTING A	VG DS			•••••••	56/45.3 56/38.7 132/1005		79/43.7 79/36.9 103/791
NET PEN FUM	PÜNTING A IALTIES/YAR MBLES/BALL	VG DS LOST				56/45.3 56/38.7 132/1005 37/20		79/43.7 79/36.9 103/791 32/17
PEN FUM TOU	PUNTING A KALTIES/YAR MBLES/BALL JCHDOWNS	VG DS LOST				56/45.3 56/38.7 132/1005 37/20 40		79/43.7 79/36.9 103/791 32/17 26
PEN FUM TOU	PUNTING A IALTIES/YAR MBLES/BALL JCHDOWNS Rushing	VG DS LOST				56/45.3 56/38.7 132/1005 37/20 40 11		79/43.7 79/36.9 103/791 32/17 26 9
NET PEN FUM TOU R	PÜNTING A KALTIES/YAR MBLES/BALL JCHDOWNS Rushing Passing	VGDSLOST				56/45.3 56/38.7 132/1005 37/20 40 11 23		79/43.7 79/36.9 103/791 32/17 26 9
NET PEN FUM TOU R	PÜNTING A KALTIES/YAR MBLES/BALL JCHDOWNS Rushing Passing	VG DS LOST				56/45.3 56/38.7 132/1005 37/20 40 11		79/43.7 79/36.9 103/791 32/17 26 9
NET PEN FUM TOU R P R	PUNTING A IALTIES/YAR ABLES/BALL ICHDOWNS Rushing Passing Returns	VGDSLOST	1	2	3	56/45.3 56/38.7 132/1005 37/20 40 11 23 6	<u>от</u>	79/43.7 79/36.9 103/791 32/17 26 9 16 1
NET PEN FUM TOU R P R	PUNTING A IALTIES/YAR MBLES/BALL ICHDOWNS Rushing Passing Returns ORE BY PE ERS TOTAL	VGDS LOST	1 68	2	3 75	56/45.3 56/38.7 132/1005 37/20 40 11 23 6	0	79/43.7 79/36.9 103/791 32/17 26 9 16 1
NET PEN FUM TOU R P R SCI OILI	PUNTING A IALTIES/YAR IBLES/BALL ICHDOWNS Rushing Passing Returns ORE BY PF ERS TOTAL D. Total	VGDSLOST	1 68 40	2 131 73	3 75 50	56/45.3 56/38.7 132/1005 37/20 40 11 23 6 4 94 75	0	79/43.7 79/36.9 103/791 32/17 26 9 16 1 TP
NET PEN FUM TOUR REPORT	PUNTING A IALTIES/YAR ABLES/BALL IALTIES/BALL IALTIES/BAL	VG. DS. LOST. ERIODS	1 68 40	2 131 73 TDP	3 75 50 TDRt	56/45.3 56/38.7 132/1005 37/20 40 111 23 6 4 94 75	0 0 FG	79/43.7 79/36.9 103/791 32/17 26 9 16 1 TP 368 238
NET PEN FUM TOUR REPORT	PUNTING A AULTIES/YAR MBLES/BALL JCHDOWNS Aushing Australia Authorization Cesturns ORE BY PI ERS TOTAL D. Total ORING Greco	VG. DS. LOST. ERIODS	1 68 40 TDR	2 131 73 TDP 0	3 75 50 TDRt 0	56/45.3 56/38.7 132/1005 37/20 40 11 23 6 4 94 75 PAT 39/40	0 0 FG 29/34	79/43.7 79/36.9 103/791 32/17 26 9 16 1 TP 368 238 S TP 0 126
NET PEN FUM TOO R R R R R R R R R R R R R R R R R R	PUNTING A ALTHESYMAR MBLES/BALL MCHDOWNS Rushing Passing Peturns ORE BY PF ERS TOTAL DORING ORING Greco	VG. DS. LOST. ERIODS	1 68 40 TDR . 0	2 131 73 TDP 0 2	3 75 50 TDRt 0 0	56/45.3 56/38.7 132/1005 37/20 40 111 23 6 4 94 75 PAT 39/40 0/0	0 0 FG 29/34 0/ 0	79/43.7 79/36.9 103/791 32/17 26 9 16 1 TP 368 238 S TP 0 126 0 48
NET PEN FUM TOC R P R SCI OILL Opp SCI G. B Jeffi	PUNTING A HALTIESYAR MBLES/BALL JCHDOWNS Rushing Passing Passing Returns ORE BY PI ERS TOTAL D. Total ORING Greco Greco	VG. DS. LOST. ERIODS	1 68 40 TDR . 0 . 6	2 131 73 TDP 0 2 6	3 75 50 TDRt 0 0	56/45.3 56/38.7 132/1005 37/20 40 11 23 6 4 94 75 PAT 39/40 0/0 0/0	0 0 FG 29/34 0/ 0 0/ 0	79/43.7 79/36.9 103/791 32/17 26 9 16 1 TP 368 238 S TP 0 126 0 48 0 36
NET PEN FUM TOO R P R R SCO OILL Opp SCO Del G. B. Jeffi Slau	PUNTING A IALTIESYMAR MBLES/BALL ICHDOWNS Rushing Passing Returns ORE BY PF ERS TOTAL D. Total ORING Greco Brown Grey Greco Grey Grey Grey Grey Grey Grey Grey Grey	VG. DS. LOST. ERIODS	1 68 40 TDR . 0 . 6 . 0	2 131 73 TDP 0 2 6 5	3 75 50 TDRt 0 0 0	56/45.3 56/38.7 132/1005 37/20 40 111 23 6 4 94 75 PAT 39/40 0/0 0/0 0/0	0 0 FG 29/34 0/ 0 0/ 0 0/ 0	79/43.7 79/36.9 103/791 32/17 26 9 16 1 1 TP 368 238 S TP 0 126 0 48 0 36 0 36 0 30
NET PEN FUM TOO REPORT	PUNTING A IALTIESYMAR IBLES/BALL ICHDOWNS Reshing Passing Returns ORE BY PF ERS TOTAL ORING Greco Brown Greco Grec	VG. DS. LOST. ERIODS	1 68 40 TDR . 0 . 6 . 0 . 0	2 131 73 TDP 0 2 6 5 4	3 75 50 TDRt 0 0 0	56/45.3 56/38.7 132/1005 37/20 40 111 233 6 4 94 75 PAT 39/40 0/0 0/0 0/0 0/0	0 0 FG 29/34 0/ 0 0/ 0 0/ 0	79/43.7 79/36.9 103/791 32/17 26 9 9 16 1 1 TP 368 238 S TP 0 126 0 126 0 48 0 36 0 30 0 20
NET PEN FUM TOO REPORT	PUNTING A IALTIESYMAR IBLES/BALL ICHDOWNS Reshing Passing Returns ORE BY PF ERS TOTAL ORING Greco Brown Greco Grec	VG. DS. LOST. ERIODS	1 68 40 TDR . 0 . 6 . 0 . 0 . 0	2 131 73 TDP 0 2 6 5 4 3	3 75 50 TDRt 0 0 0 0	56/45.3 56/38.7 132/1005 37/20 40 111 23 6 4 94 75 PAT 39/40 0/0 0/0 0/0 0/0 0/0	0 0 0 FG 29/34 0/ 0 0/ 0 0/ 0 0/ 0	79/43.7 79/36.9 103/791 32/17 26 9 16 1 TPP 368 238 S TP 0 126 0 36 0 36 0 36 0 30 0 24 0 18
NETT PENN TOOL R P P R R SCC OILL Opp SCC G. B Jeffi Slau Givin Dun Carl	PUNTING A IALTIESYMAR MBLES/BALL ICHDOWNS Rushing Passing Returns ORE BY PF ERS TOTAL D. Total ORING Greco Brown Greco Brown Greco Brown Greso Brown B	VG. DS. LOST. ERIODS	1 68 40 TDR . 0 . 6 . 0 . 0 . 0	131 73 TDP 0 2 6 5 4 3 0	3 75 50 TDRt 0 0 0 0	56/45.3 56/38.7 132/1005 37/20 40 111 23 6 4 94 75 PAT 39/40 0/0 0/0 0/0 0/0 0/0 0/0	0 0 0 FG 29/34 0/ 0 0/ 0 0/ 0 0/ 0 0/ 0	79/43.7 79/36.9 103/71 32/17 26 9 16 1 1 TP 368 238 S TP 0 126 0 48 0 36 0 30 0 24 0 18
NETT PENN FUN TOUR R P P R R SCC OILL Opp Del d G. B Jeffi Slau Givin Cark White White P P P P P P P P P P P P P P P P P P P	PUNTING A IALTIESYMAR MBLES/BALL	VG. DS. LOST. ZRIODS	1 68 40 TDR . 0 . 6 . 0 . 0 . 0	2 131 73 TDP 0 2 6 5 4 3 0 0	3 75 55 TDRt 0 0 0 0 0 0	56/45.3 56/38.7 132/1005 37/20 40 111 23 6 4 94 75 PAT 39/40 0/ 0 0/ 0 0/ 0 0/ 0 0/ 0 0/ 0 0/ 0	0 0 0 FG 29/34 0/ 0 0/ 0 0/ 0 0/ 0 0/ 0 0/ 0	79/43.7 79/36.9 103/791 32/17 26 9 16 1 TP 368 238 S TP 0 126 0 48 0 36 0 126 0 48 0 36 0 106 0 12 0 18
NETPENN FUNCTION REPORT	PUNTING A AALTIESYMAR RBLES/BALL ICHDOWNS RUSHING Assing Assing ORE BY PI ERS TOTAL	VG. DS. LOST. ERIODS	1 68 40 TDR . 6 . 0 . 0 . 0 . 0 . 0	2 131 73 TDP 0 2 6 5 4 3 0 0 0	3 75 50 TDRt 0 0 0 0 0 0 0	56/45.3 56/38.7 132/1005 37/20 40 111 23 6 4 94 75 PAT 39/40 0/0 0/0 0/0 0/0 0/0 0/0 0/0 0/0	0 0 0 FG 29/34 0/ 0 0/ 0 0/ 0 0/ 0 0/ 0 0/ 0	79/43.7 79/36.9 103/791 32/17 26 9 16 1 TPP 368 238 S TP 0 126 0 36 0 36 0 48 0 48 0 12 0 12 0 12 0 12
NETT PENN FUNCTION R R R R SCI OILE G. B Jeffi Slaua Givin Dun Carlk White Child Dish	PUNTING A IALTIESYMAR MBLES/BALL MBLES/BALL MBLES/BALL MICHDOWNS Ushing Massing Massin	VG. DS. LOST. ERIODS	1 68 40 TDR . 0 . 6 . 0 . 0 . 0 . 0 . 0 . 0	2 131 73 TDP 0 2 6 5 4 4 3 0 0 0	3 75 50 TDRt 0 0 0 0 0 0 0	56/45.3 56/38.7 132/1005 37/20 40 111 23 6 44 94 75 PAT 39/40 0/ 0 0/ 0 0/ 0 0/ 0 0/ 0 0/ 0 0/ 0 0	0 0 0 FG 29/34 0/ 0 0/ 0 0/ 0 0/ 0 0/ 0 0/ 0 0/ 0	79/43.7 79/36.9 103/791 32/17 26 9 16 1 1 TP 368 238 S TP 0 126 0 48 0 30 0 24 0 18 0 12 0 12 0 16 0 6 0 6
NETPENNTOCO REPORT REPO	PUNTING A IALTIESYMAR MBLES/BALL	VG. DS. LOST. ERIODS	1 68 40 TDR . 0 . 6 . 0 . 0 . 0 . 2 . 2 . 2 . 0 . 0 . 0 . 0	2 131 73 TDP 0 2 6 5 4 3 0 0 0 0	3 75 55 TDRt 0 0 0 0 0 0 0 0	56/45.3 56/38.7 132/1005 37/20 40 111 23 6 4 94 75 PAT 39/40 0/ 0 0/ 0 0/ 0 0/ 0 0/ 0 0/ 0 0/ 0 0	0 0 0 FG 29/34 0/0 0/0 0/0 0/0 0/0 0/0 0/0 0/0	79/43.7 79/36.9 103/791 32/17 26 9 16 1 TP 368 238 S TP 0 166 0 48 0 36 0 30 0 24 0 18 0 12 0 12 0 6 0 6 0 6 0 6
NETPENNTOCO RECO RECO RECO RECO RECO RECO RECO R	PUNTING A AALTIESYMAR RBLES/BALL ICHDOWNS RUshing Assing Assing ORE BY PI ERS TOTAL	VG. DS. LOST. ERIODS	1 68 40 TDR . 0 0 . 0 0 . 0 0 . 0 2 2 . 2 . 0 0 0 . 0	2 131 73 TDP 0 2 6 5 4 3 0 0 0 0 0	3 75 50 TDRt 0 0 0 0 0 0 0 0 0 1 1 1	56/45.3 56/38.7 132/1005 37/20 40 111 23 6 44 94 75 PAT 39/40 0/0 0/0 0/0 0/0 0/0 0/0 0/0 0/0 0/0	0 0 0 FG 29/34 0/ 0 0/ 0 0/ 0 0/ 0 0/ 0 0/ 0 0/ 0 0/	79/43.7 79/36.9 103/791 32/17 26 9 16 1 TPP 368 238 S TP 0 126 0 36 0 36 0 24 0 18 0 12 0 12 0 6 0 6 0 6 0 6 0 6
NETPEN PEN PEN PEN PEN PEN PEN PEN PEN PEN	PUNTING A IALTIESYMAR IALTIESYMAR IALTIESYMAR IABLES/BALL ICHDOWNS Vashing Passing Pas	VG. DS. LOST. ERIODS	1 68 40 TTDR . 0 . 0 . 0 . 0 . 0 . 0 . 0 . 0 . 0 . 0	131 73 TDP 0 2 6 5 4 4 3 0 0 0 0 0	3 75 50 TDRt 0 0 0 0 0 0 0 0 0 1 1 1	56/45.3 56/38.7 132/1005 37/20 40 111 23 6 44 94 75 PAT 39/40 0/0 0/0 0/0 0/0 0/0 0/0 0/0 0/0 0/0	FG 29/34 0/ 0 0/ 0 0/ 0 0/ 0 0/ 0 0/ 0 0/ 0 0	79/43.7 79/36.9 103/791 32/17 26 9 16 1 1 TP 368 238 S TP 0 126 0 36 0 30 0 24 0 12 0 12 0 6 0 6 0 6 0 6 0 6 0 6 0 6
NETT PENN TOUR R P P R R SCC OILL Oppp SCC Del G. B Jeffi Slauu Carl White Dish Harr Jack Lew Moo Moo Moo Moo Moo Moo Moo Moo Moo Mo	PUNTING A IALTIESYMAR MBLES/BALL	VG. DS. LOST. ERIODS	1 68 40 TDR . 0 6 . 0 . 0 . 0 . 0 . 2 . 2 . 0 . 0 . 0 . 0 . 0	2 131 73 TDP 0 2 6 5 4 3 3 0 0 0 0 0	3 75 55 TDRt 0 0 0 0 0 0 0 0 1 1 1 1 0	56/45.3 56/38.7 132/1005 37/20 40 111 23 6 94 94 75 PAT 39/40 0/ 0 0/ 0 0/ 0 0/ 0 0/ 0 0/ 0 0/ 0 0	0 0 0 FG 29/34 0/0 0/0 0/0 0/0 0/0 0/0 0/0 0/0 0/0 0/	79/43.7 79/36.9 103/791 32/17 26 9 16 1 TP 368 238 S TP 0 12 0 12 0 12 0 12 0 6 0 6 0 6 0 6 0 6 0 6 0 6 0 6
NETT PENN TOUR R P P R R SCC OILL Oppp SCC Del G. B Jeffi Slauu Carl White Dish Harr Jack Lew Moo Moo Moo Moo Moo Moo Moo Moo Moo Mo	PUNTING A IALTIESYMAR MBLES/BALL	VG. DS. LOST. ERIODS	1 68 40 TTDR . 0 6 6 . 0 0 . 0 . 0 . 0 . 0 . 0 . 0 .	2 131 73 TDP 0 2 6 5 4 4 3 0 0 0 0 0 0	3 75 50 TDRt 0 0 0 0 0 0 0 0 0 1 1 1 1 0 1	56/45.3 56/38.7 132/1005 37/20 40 111 23 6 94 75 PAT 39/40 0/0 0/0 0/0 0/0 0/0 0/0 0/0 0/0 0/0	FG 29/34 0/0 0/0 0/0 0/0 0/0 0/0 0/0 0/0 0/0 0/	79/43.7 79/36.9 103/791 32/17 26 9 16 1 TPP 368 238 S TP 0 126 0 36 0 36 0 24 0 18 0 12 0 6 0 6 0 6 0 6 0 6 0 6 0 6 0 6 0 6
NETPENNTOLOGICAL PENNTOLOGICAL PENNTOLOGICA PENNTOLOGICAL PENNTOLOGICAL PENNTOLOGICAL PENNTOLOGICAL PENNTOLOGICAL PENNTOLOGICAL PENNTOLOGICAL PENNTOLOGICAL PENNTOLOGICA PENNTOLOGICAL PENNTOLOGICA PENNTO	PUNTING A AALTIESYMAR RBLES/BALL ICHDOWNS RUSHING Assing Assing ORE BY PI ERS TOTAL	VG. DS. LOST. ERIODS	1 688 440 TTDR	2 131 73 TDP 0 2 6 5 4 4 3 0 0 0 0 0 0 0 0	3 75 50 TDRt 0 0 0 0 0 0 0 0 1 1 1 0 1	56/45.3 56/38.7 132/1005 37/20 40 111 213 6 44 94 75 PAT 39/40 0/0 0/0 0/0 0/0 0/0 0/0 0/0 0/0 0/0	0 0 0 FG 29/34 0/0 0/0 0/0 0/0 0/0 0/0 0/0 0/0 0/0 0/	79/43.7 79/36.9 103/791 32/17 26 9 16 1 1 TP 368 238 S TP 0 126 0 36 0 36 0 18 0 12 0 16 0 6 0 6 0 6 0 6 0 6 0 6 0 6 0 6 0 6 0
NETT PENN TOUR REPORT R	PUNTING A IALTIESYMAR IALTIESYMAR IALTIESYMAR IABLES/BALL ICHDOWNS Ushing Passing Pass	VG. DS. LOST. ERIODS	1 68 40 TTDR 0 6 0 0 0 0 0 0 0 0 0 0 0 0 0 0 0 0 0 0	2 131 73 TDP 0 2 6 5 4 4 3 0 0 0 0 0 0	3 75 50 TDRt 0 0 0 0 0 0 0 0 0 1 1 1 1 0 1	56/45.3 56/38.7 132/1005 37/20 40 111 23 6 94 94 75 PAT 39/40 0/ 0 0/ 0 0/ 0 0/ 0 0/ 0 0/ 0 0/ 0 0	FG 29/34 0/0 0/0 0/0 0/0 0/0 0/0 0/0 0/0 0/0 0/	79/43.7 79/36.9 103/791 32/17 26 9 16 1 TPP 368 238 S TP 0 126 0 36 0 36 0 24 0 18 0 12 0 6 0 6 0 6 0 6 0 6 0 6 0 6 0 6 0 6
NETT PENNT TO COLL ROBOTEL ROB	PUNTING A AALTIESYMAR RBLES/BALL ICHDOWNS RUshing Passing Returns ORE BY PI ERS TOTAL D. Total ORING Greco Brown	VG. DS. LOST. ERIODS	1 68 40 TTDR . 0 6 6 0 0 0 0 0 0 0 0 0 0 0 0 0 0 0 0	131 73 TDP 0 2 6 5 4 4 3 0 0 0 0 0 0 0 0 0 0	3 75 50 TDRt 0 0 0 0 0 0 0 0 1 1 1 0 1	56/45.3 56/38.7 132/1005 37/20 40 111 23 6 94 75 PAT 39/40 0/0 0/0 0/0 0/0 0/0 0/0 0/0 0/0 0/0	FG 29/34 0/0 0 0/0 0/0 0/0 0/0 0/0 0/0 0/0 0/0	79/43.7 79/36.9 103/391 32/17 26 9 9 16 1 TPP 368 0 126 0 36 0 36 0 66 0 66 0 66 0 66 0 66 0 6
NET PENN TO COLL OF CO	PUNTING A IALTIESYMAR IALTIESYMAR IALTIESYMAR IABLES/BALL ICHDOWNS Vashing Passing Pas	VG. DS. LOST. ERIODS	1 68 40 TDR	2 131 73 TDP 0 2 6 5 4 3 0 0 0 0 0 0 0 0 1 0 0 0 1 1 0 0 0 0 0	3 75 55 0 0 0 0 0 0 0 0 0 1 1 1 0 1 1 1 0 0 1	56/45.3 56/38.7 132/1005 37/20 40 111 23 6 4 94 75 PAT 39/40 0/0 0/0 0/0 0/0 0/0 0/0 0/0 0/0 0/0	0 0 0 FG 29/34 0/0 0/0 0/0 0/0 0/0 0/0 0/0 0/0 0/0 0/	79/43.7 79/36.9 103/791 32/17 26 9 16 1 TP 368 238 S TP 0 126 0 48 0 36 0 36 0 42 0 12 0 6 0 6 0 6 0 6 0 6 0 6 0 6 0 6 0 6
NET PENN TO COLL OF CO	PUNTING A IALTIESYMAR IALTIESYMAR IALTIESYMAR IABLES/BALL ICHDOWNS Vashing Passing Pas	VG. DS. LOST. ERIODS	1 68 40 TDR	131 73 TDP 0 2 6 5 4 4 3 0 0 0 0 0 0 0 0 0 0	3 75 50 TDRt 0 0 0 0 0 0 0 0 1 1 1 1 0 1 1	56/45.3 56/38.7 132/1005 37/20 40 111 23 6 94 75 PAT 39/40 0/0 0/0 0/0 0/0 0/0 0/0 0/0 0/0 0/0	FG 29/34 0/0 0 0/0 0/0 0/0 0/0 0/0 0/0 0/0 0/0	79/43.7 79/36.9 103/791 32/17 26 9 16 1 TP 368 238 S TP 0 488 0 36 0 36 0 48 0 12 0 12 0 6 0 6 0 6 0 6 0 6 0 6 0 6 0 6 0 6 0 6

RUSHING G. Brown	No. 195			Avg. 5.1		L G 26	TD 6
White	131	46		3.5		14	2
Moon	48		15	3.0		35	1
Tillman	9		94	10.4		34	Ō
Carlson	14	4	11	2.9	1	l Ot	2
Givins	6		19	3.2		16	0
Maston	1		10	10.0		10	0
Richardson	2		9	4.5		11	0
Wellman	2		6	3.0		4	0
Coleman	409	170	1	1.0		1	0
OILERS TOTAL	369	179 127		4.4 3.4		35 29	11 9
RECEIVING	No.	Yd	s.	Avg.	1	.G	TD
Slaughter	77	90)4	11.7		41	5
Givins	68		37	13.0	8	30t	4
Jeffires	66			11.4		56t	6
Duncan	41	45		11.1		47	3
White Wellman	34 31	22		6.7		20	0
G. Brown	21	43 24		13.9 11.4		44 38t	1 2
Coleman	9			14.3		25	0
Harris	4		53	13.3		17t	1
R. Brown	2	_	30	15.0		26	ô
Maston	1		14	14.0		14	ő
Norgard	1		13	13.0		13	ŏ
Tillman	1	•	4	4.0		4t	1
Drewrey	1		3	3.0		3	0
OILERS TOTAL	357	414		11.6	8	30t	23
Opp. Total	302	391	14	13.0	5	53t	16
INTERCEPTIONS Robertson	No. 7	Yd 13		Avg. 19.6		. G 69	TD 0
Dishman	6		74	12.3		30	ŏ
Jackson	5	5	54	10.8	2	22t	1
Orlando	3	6	58	22.7	3	88t	1
McDowell	3	3	31	10.3		13	0
Lewis	1	2	17	47.0	4	17t	1
Bishop	1		1	1.0		1	0
OILERS TOTAL	26 25	41		15.8		69	3
орр. тош	25	30	19	12.4		42	0
PCINTING No. Yd	s.	Avg.	Net	ТВ	In 20	LG	Blk.
PUNTING No. Yd Gr. Montgomery 54 240	l s. 62	Avg. 45.6	Net 39.1	TB 5	In 20 13	LG 77	Blk. 0
PUNTING No. Yd Gr. Montgomery	l s. 62 73	Avg. 45.6 36.5	Net 39.1 26.5	TB 5	In 20 13	LG 77 37	Blk. 0 0
PUNTING No. Yd Gr. Montgomery 54 24 Sullivan (TM) 2 OILERS TOTAL 56 25	l s. 62 73	Avg. 45.6	Net 39.1	TB 5	In 20 13	LG 77	Blk. 0
PUNTING No. Yd Gr. Montgomery 54 24 Sullivan 2 2 OILERS TOTAL 56 25 Opp. Total 79 34	l s. 62 73	Avg. 45.6 36.5 45.3	Net 39.1 26.5 38.7	TB 5 1 6 13	In 20 13 1	LG 77 37	Blk. 0 0 0
PUNTING No. Yd Gr. Montgomery 54 24 Sullivan (TM) 2 OILERS TOTAL 56 25 Opp. Total 79 34 PUNT RETURNS	l s. 62 73 35 54	Avg. 45.6 36.5 45.3 43.7	Net 39.1 26.5 38.7 36.9	TB 5 1 6 13	13 1 1 14 15	LG 77 37 77 71	0 0 0 1
PUNTING No. Yd Gr. Montgomery 54 24 Sullivan (TM) 2 OILERS TOTAL 56 25 Opp. Total 79 34 PUNT RETURNS	ls. 62 73 35 54 No.	Avg. 45.6 36.5 45.3 43.7	Net 39.1 26.5 38.7 36.9	TB 5 1 6 13	In 20 13 1 14 15	LG 77 37 77 71 LG	0 0 0 1 TD
PUNTING No. Yd Gr. Montgomery 54 24 Sullivan (TM) 2 OILERS TOTAL 56 25 Opp. Total 79 34 PUNT RETURNS Drewrey OILERS TOTAL OILERS TOTAL	8. 62 73 35 54 No. 41	Avg. 45.6 36.5 45.3 43.7 FC	Net 39.1 26.5 38.7 36.9 Yds. 275	TB 5 1 6 13 A	In 20 13 1 14 15	LG 77 37 77 71 LG 18	Blk. 0 0 0 1 TD 0
PUNTING No. Yd Gr. Montgomery 54 24 Sullivan (TM) 2 OILERS TOTAL 56 25 Opp. Total 79 34 PUNT RETURNS Drewrey OILERS TOTAL Opp. Total KICKOFF RETURNS	No. 41 28 No.	Avg. 45.6 36.5 45.3 43.7 FC 19 19 5	Net 39.1 26.5 38.7 36.9 Yds. 275 275 249	TB 5 1 6 13 A.	In 20 13 1 14 15 vg. 6.7 6.7 8.9	LG 77 37 77 71 LG 18 18 30	Blk. 0 0 0 1 1 TD 0 0 0 TD
PUNTING No. Yd Gr. Montgomery 54 24 Sullivan (TM) 2 OILERS TOTAL 56 25 Opp. Total 79 34 PUNT RETURNS Prewrey 00 OILERS TOTAL Opp. Total 0 KICKOFF RETURNS Drewrey 0	No. 41 28 No. 15	Avg. 45.6 36.5 45.3 43.7 FC 19 5 5 Yes	Net 39.1 26.5 38.7 36.9 Yds. 275 275 249 ds. 93	TB 5 1 6 13 A. A. Avg. 19.5	In 20 13 1 14 15 vg. 6.7 6.7 8.9	LG 77 37 77 71 LG 18 18 30	Blk. 0 0 0 1 1 TD 0 0 0 TD 0 0
PUNTING No. Yd Gr. Montgomery 54 24 Sullivan (TM) 2 OILERS TOTAL 56 25 Opp. Total 79 34 PUNT RETURNS Drewrey OILERS TOTAL Opp. Total Opp. Total KICKOFF RETURNS Drewrey Mills Mills	No. 15 11	Avg. 45.6 36.5 45.3 43.7 FC 19 5 Y 2 2 2	Net 39.1 26.5 38.7 36.9 Yds. 275 249 ds. 93 30	TB 5 1 6 13 A. A. A. 19.5 20.9	In 20 13 1 14 15 vg. 6.7 6.7 8.9	LG 77 37 77 71 LG 18 30	Blk. 0 0 0 1 TD 0 0 0 TD 0 0 0
PUNTING	No. 15 11 3	Avg. 45.6 45.6 36.5 45.3 43.7 FC 19 5 5 Y. 2 2	Net 39.1 26.5 38.7 36.9 Yds. 275 275 249 ds. 93 30 37	TB 5 1 6 13 Avg. 19.5 20.9 12.3	In 20 13 1 14 15 vg. 6.7 6.7 8.9	LG 77 37 77 71 LG 18 18 30 G 4 7	Blk. 0 0 0 1 1 TD 0 0 0 0 0 0 0 0 0 0 0 0 0 0 0 0 0 0
PUNTING	No. 15 11 3 2	Avg. 45.6 36.5 45.3 43.7 FC 19 5 Y. 2 2	Net 39.1 26.5 38.7 36.9 Yds. 275 275 249 ds. 37 29	TB 5 1 6 13 Avg. 19.5 20.9 12.3 14.5	In 20 13 1 14 15 vg. 6.7 6.7 8.9	LG 77 37 77 71 LG 18 30 G 44 7 6 6	Blk. 0 0 0 1 TD 0 0 0 0 0 0 0 0 0 0
PUNTING No. Yd	No. 15 11 3	Avg. 45.6 36.5 45.3 43.7 FC 19 19 5	Net 39.1 26.5 38.7 36.9 Yds. 275 275 249 ds. 93 30 37	TB 5 1 6 13 Avg. 19.5 20.9 12.3	In 20 13 1 14 15 vg. 6.7 6.7 8.9	LG 77 37 77 71 LG 18 30 G 4 4 7 6 6	Blk. 0 0 0 1 1 TD 0 0 0 0 0 0 0 0 0 0 0 0 0 0 0 0 0 0
PUNTING	85. 622 73 35 54 No. 41 28 No. 15 11 3 2 31 60 1-19	Avg. 45.6 36.5 45.3 43.7 FC 19 5 5 10 20-29	Net 39.1 26.5 38.7 36.9 Yds. 275 275 249 ds. 93 30 30 37 29 89 62	TB 5 1 6 13 Avg. 19.5 20.9 12.3 14.5 19.0 17.7 40-	In 20 13 1 14 15 Vg. 6.7 6.7 8.9 LG 3 3 1 1 3 3 49 5	LG 77 37 77 71 LG 18 18 30 G 44 7 66 66 7	Blk. 0 0 0 1 1 TD 0 0 0 0 0 0 0 0 Total
PUNTING	8. 62 62 73 35 54 No. 41 41 28 No. 15 11 3 2 31 60	Avg. 45.6 36.5 45.3 43.7 FC 19 5 5 10 20-29 13/13	Net 39.1 26.5 38.7 36.9 Yds. 275 275 249 ds. 93 30 37 29 89 62	TB 5 1 6 13 Avg. 19.5 20.9 12.3 14.5 19.0 17.7	In 20 13 1 14 15 vg. 6.7 6.7 8.9 Lu 11 3 3 3 49 5 4/5	LG 77 37 77 71 LG 18 18 30 G 4 4 7 7 6 6 6 6 7 6	Blk. 0 0 0 1 1 TD 0 0 0 0 TD 0 0 0 TD 0 0 0 Total 29/34
PUNTING No. Yd Gr. Montgomery 54 24 Sullivan (TM) 2 OILERS TOTAL 56 25 Opp. Total 79 34! PUNT RETURNS Drewrey OILERS TOTAL Opp. Total KICKOFF RETURNS Drewrey Mills Coleman G. Brown OILERS TOTAL Opp. Total	85. 62 62 62 73 35 54 No. 41 41 28 No. 15 11 3 2 31 60 0/0 0/0	Avg. 45.6 36.5 45.3 43.7 FC 19 19 5 5 7.2 2 2 2 2 2 2 13/13 13/13	Net 39.1 26.5 38.7 36.9 Yds. 275 249 ds. 93 30 37 29 89 62 30-39 8/9	Avg 19.5 20.9 12.3 14.5 19.0 17.7	In 20 13 1 14 15 vg. 6.7 6.7 8.9 Lu 13 11 13 33 349 54/5	LG 77 37 77 71 LG 18 18 30 G 4 4 7 6 6 6 7 6	Bik. 0 0 0 1 TD 0 0 0 TD 0 0 0 TD 1 29/34 29/34
PUNTING No. Yd Gr. Montgomery 54 244 Sullivan (TM) 2 OILERS TOTAL 56 25. Opp. Total 79 34! PUNT RETURNS Drewrey OILERS TOTAL Opp. Total KICKOFF RETURNS Drewrey. Mills Coleman G. Brown OILERS TOTAL Opp. Total FIELD GOALS Del Greco OILERS TOTAL ODD ODD OILERS TOTAL	8. 62 62 73 35 54 No. 41 41 28 No. 15 11 3 2 31 60	Avg. 45.6 36.5 45.3 43.7 FC 19 5 5 10 20-29 13/13	Net 39.1 26.5 38.7 36.9 Yds. 275 275 249 ds. 93 30 37 29 89 62	Avg 19.5 20.9 12.3 14.5 19.0 17.7	In 20 13 1 14 15 vg. 6.7 6.7 8.9 Lu 13 11 13 33 349 54/5	LG 77 37 77 71 LG 18 18 30 G 4 4 7 7 6 6 6 6 7 6	Blk. 0 0 0 1 1 TD 0 0 0 0 TD 0 0 0 TD 0 0 0 Total 29/34
PUNTING	\$\frac{\mathbf{s}}{62}\$ \$73\\ 35\\ 54\\ \$\mathbf{No.}\\ 41\\ 28\\ \$\mathbf{No.}\\ 15\\ 11\\ 3\\ 2\\ 31\\ 60\\ \$\mathbf{l-19}\\ 0/0\\ 0/0\\ 1/1	Avg. 45.6 36.5 45.3 43.7 FC 19 19 5 5 7.2 2 2 2 2 2 2 13/13 13/13	Net 39.1 26.5 38.7 36.9 Yds. 275 249 ds. 93 30 37 29 89 62 30-39 8/9 5/6	TB 5 1 6 13 AV 5 19.5 20.9 12.3 14.5 19.0 17.7 40-4 40-4 40-4 40-4 40-4 40-4 40-4 40-	In 20 13 1 14 15 vg. 6.7 6.7 8.9 Lu 13 11 13 33 349 54/5	LG 777 37 777 711 LG 18 30 G 4 4 7 7 6 6 6 6 7 6 6 6 7 7 6 7 7 7 7 7	Bik. 0 0 0 1 TD 0 0 0 TD 0 0 0 TD 1 29/34 29/34
PUNTING	\$\frac{\mathbf{s}}{62}\$ \$73\\ 35\\ 54\\ \$\mathbf{No.}\\ 41\\ 28\\ \$\mathbf{No.}\\ 15\\ 11\\ 3\\ 2\\ 31\\ 60\\ \$\mathbf{l-19}\\ 0/0\\ 0/0\\ 1/1	Avg. 45.6 36.5 45.3 43.7 FC 19 19 5 5 10 20-29 13/13 13/13 6/7 Yds. 3485	Net 39.1 26.5 38.7 36.9 Yds. 275 249 ds. 93 30 37 29 89 62 30-39 8/9 5/6	Avg. 19.5 20.9 12.3 14.5 19.0 17.7 40-44.3 3	In 20 13 1 14 15 6.7 6.7 8.9 Lu 33 1 1 33 34 49 54/5 4/5 4/5 Avg Att 6.700	LG 77 37 77 11 LG 18 18 30 G 4 4 77 6 6 6 6 6 6 6 6 6 6 6 6 6 6 6 6	Blk. 0 0 0 0 0 1 TD 0 0 0 0 0 0 0 0 0 0 0 0 0 0 0 0 0 0
PUNTING	\$\frac{\sqrt{8}}{62}\$ \$73 \$\frac{35}{54}\$ No. \$\frac{41}{28}\$ No. \$\frac{15}{11}\$ \$\frac{3}{31}\$ \$\frac{60}{60}\$ 1-19 \$\frac{0}{0}\$ \$\frac{0}{11}\$	Avg. 45.6 36.5 45.3 43.7 FC 19 19 5 5 7.2 2 2 2 13/13 13/13 6/ 7 Yds. 3485 605	Net 39.1 26.5 38.7 36.9 Yds. 275 249 ds. 93 30 37 29 89 62 30-39 8/9 5/6	TB 5 1 6 13 Avg. 19.5 20.9 14.5 19.0 17.7 40-45.3 3.3 3.7	In 20 13 1 14 15 15 16.7 6.7 8.9 Lu 3 3 3 1 1 1 3 3 3 49 5 4/5 4/9 Att 6.70 6.72	LG 777 37 771 1 LG 18 18 30	Blk. 0 0 0 0 1 TD 0 0 0 0 0 0 TD 0 0 0 0 Total 29/34 19/28 TD 2 1 2
PUNTING	\$\frac{\sqrt{8}}{62}\$ \$73 \$\frac{35}{54}\$ No. \$\frac{41}{28}\$ No. \$\frac{15}{11}\$ \$\frac{3}{31}\$ \$\frac{60}{60}\$ 1-19 \$\frac{0}{0}\$ \$\frac{0}{11}\$	Avg. 45.6 36.5 45.3 43.7 FC 19 19 5 5 40.29 13/13 13/13 6/7 Yds. 3485 605 55	Net 39.1 26.5 38.7 36.9 Yds. 275 249 ds. 93 30 37 29 89 62 30-39 8/9 5/6	Avg. 19.5 20.9 17.7 40-4.3 .7 .0	In 20 13 1 14 15 16.7 6.7 8.9 Lu 3 3 3 1 1 3 3 49 5 4/5 4/9 Avg Att 6.70 6.72 13.75	LG 77 37 77 71 18 18 30 66 6 6 77 6 6 6 6 77 6 10 + 4/7 4/7 3/5	Blk. 0 0 0 0 1 1 TD 0 0 0 0 0 0 0 0 0 0 0 0 0 0 0 0 0 0
PUNTING	\$\frac{\sqrt{8}}{62}\$ \$73 \$\frac{35}{54}\$ No. \$\frac{41}{28}\$ No. \$\frac{15}{11}\$ \$\frac{3}{31}\$ \$\frac{60}{60}\$ 1-19 \$\frac{0}{0}\$ \$\frac{0}{11}\$	Avg. 45.6 36.5 45.3 43.7 FC 19 19 5 5 7.2 2 2 2 13/13 13/13 6/ 7 Yds. 3485 605	Net 39.1 26.5 38.7 36.9 Yds. 275 249 ds. 93 30 37 29 89 62 30-39 8/9 5/6	Avg. 19.5 19.5 19.5 19.5 19.5 19.5 19.5 19.	In 20 13 1 14 15 6.7 6.7 8.9 Lu 33 1 1 1 3 3 49 5 4/5 4/5 4/9 Avg Att 6.70 6.72 13.75 6.75	1.G 77 37 77 71 1.G 1.8 30 G 4 4 7 7 6 6 6 6 6 7 7 7 7 7 7 7 7 7 7 7	Blk. 0 0 0 0 0 0 0 0 0 0 0 0 0 0 0 0 0 0 0
PUNTING	\$\frac{\sqrt{8}}{62}\$ \$73 \$\frac{35}{54}\$ No. \$\frac{41}{28}\$ No. \$\frac{15}{11}\$ \$\frac{3}{31}\$ \$\frac{60}{60}\$ 1-19 \$\frac{0}{0}\$ \$\frac{0}{11}\$	Avg. 45.6 36.5 45.3 43.7 FC 19 19 5 5 10 20-29 13/13 1	Net 39.1 26.5 38.7 36.9 Yds. 275 249 ds. 93 30 37 29 89 62 30-39 8/9 5/6	Avg. 19.5 19.5 19.5 19.5 19.5 19.5 19.5 19.	In 20 13 1 14 15 15 16.7 6.7 8.9 11 13 3 3 11 11 3 3 49 5 4/5 4/5 6.76 6.76 6.76 6.76 6.76 6.76 6.76 6.7	1.G 77 37 77 71 1.G 1.8 30 G 4 4 7 7 6 6 6 6 6 7 7 7 7 7 7 7 7 7 7 7	Blk. 0 0 0 0 1 1 TD 0 0 0 0 0 0 0 0 0 0 0 0 0 0 0 0 0 0
PUNTING	\$\frac{\sqrt{8}}{62}\$ \$73 \$\frac{35}{54}\$ No. \$\frac{41}{28}\$ No. \$\frac{15}{11}\$ \$\frac{3}{31}\$ \$\frac{60}{60}\$ 1-19 \$\frac{0}{0}\$ \$\frac{0}{11}\$	Avg. 45.6 36.5 45.3 43.7 FC 19 19 5 5 10 20-29 13/13 13/13 6/ 7 Yds. 3485 605 55 4145 3914 Pct./	Net 39.1 26.5 38.7 36.9 Yds. 275 275 249 ds. 93 30 37 29 89 62 30-39 8/9 5/6 Pc 58 56 75 58	Avg. 19.5 19.5 19.5 19.5 19.5 19.5 19.5 19.	In 20 13 1 14 15 6.7 6.7 8.9 Lu 33 1 1 1 33 49 5 4/5 4/5 4/5 6.73 Sacks/	18 18 30 G 4 4 7 7 7 6 6 6 6 6 7 7 7 6 6 6 6 6 6 7	Blk. 0 0 0 0 0 0 0 0 0 0 0 0 0 0 0 0 0 0 0
PUNTING	\$\frac{\sqrt{8}}{62}\$ \$73 \$\frac{35}{54}\$ No. \$\frac{41}{28}\$ No. \$\frac{15}{11}\$ \$\frac{3}{31}\$ \$\frac{60}{60}\$ 1-19 \$\frac{0}{0}\$ \$\frac{0}{11}\$	Avg. 45.6 36.5 45.3 43.7 FC 19 19 5 5 10 20-29 13/13 13/13 6/ 7 Yds. 3485 605 55 4145 3914 Pct./ Int.	Net 39.1 26.5 38.7 36.9 Yds. 275 249 ds. 93 30 37 29 89 89 62 30-39 8/9 5/6 Pc 58 56 75 58	TB 5 1 6 13 Avg. 19.5 20.9 14.5 19.0 17.7 40-45. 3 .7 .0 .1 .9 9	In 20 13 1 14 15 15 16.7 6.7 8.9 L0 33 31 11 33 34 49 54/5 4/5 4/5 6.70 6.72 13.75 6.73 Sacks/ Lost	1.G 77 37 77 71 1.G 18 18 30 44 7 7 6 6 6 6 7 7 6 6 6 8 9 9 9 9 9 9 9 9 9 9 9 9 9 9 9 9	Blk. 0 0 0 0 0 1 TD 0 0 0 0 0 0 0 T Total 29/34 19/28 TD 2 1 1 2 2 0 2 3 1 1 6
PUNTING	\$\frac{\sqrt{8}}{62}\$ \$73 \$\frac{35}{54}\$ No. \$\frac{41}{28}\$ No. \$\frac{15}{11}\$ \$\frac{3}{31}\$ \$\frac{60}{60}\$ 1-19 \$\frac{0}{0}\$ \$\frac{0}{11}\$	Avg. 45.6 36.5 45.3 43.7 FC 19 19 5 5 10 20-29 13/13 6/ 7 Yds. 3485 605 55 4145 3914 4.0	Net 39.1 26.5 38.7 36.9 Yds. 275 249 ds. 93 30 37 29 89 62 30-39 8/9 5/6 Fe 58 56 75 58	TB 5 1 6 13 Avg. 19.5 20.9 12.3 14.5 19.0 17.7 40.3 77.00 .1 99	In 20 13 1 14 15 15 16.7 6.7 8.9 11 13 3 3 11 13 3 3 49 5 4/5 4/5 6.70 6.72 13.75 6.75 6.73 Sacks/ Lost 3/2/218	LG 77 37 77 71 18 18 30 47 76 66 66 77 66 60 + 447 447 447 447 87 87 87 87 87 87 87 87 87 87 87 87 87	Blk. 0 0 0 0 0 0 0 0 0 0 0 0 0 0 0 0 0 0 0
PUNTING	\$\frac{\sqrt{8}}{62}\$ \$73 \$\frac{35}{54}\$ No. \$\frac{41}{28}\$ No. \$\frac{15}{11}\$ \$\frac{3}{31}\$ \$\frac{60}{60}\$ 1-19 \$\frac{0}{0}\$ \$\frac{0}{11}\$	Avg. 45.6 36.5 45.3 43.7 FC 19 19 5 5 10 20-29 13/13 13/13 6/ 7 Yds. 3485 605 55 4145 3914 Pct./ Int.	Net 39.1 26.5 38.7 36.9 Yds. 275 275 249 ds. 93 30 37 29 89 62 30-39 8/9 5/6 Pc 58 56 75 88	TB 5 1 6 13 Avg. 19.5 20.9 14.5 19.0 17.7 40-45. 3 .7 .0 .1 .9 9	In 20 13 1 14 15 6.7 6.7 8.9 Lu 33 3 1 1 1 33 49 5 4/5 4/5 4/9 Avg Att 6.70 6.72 13.75 6.73 Sacks/ Lost 34/218 8/53	1. LG 77 77 77 18 18 30 18 30 4 4 7 7 6 6 6 6 7 7 6 6 6 8 9 19 19 19 19 19 19 19 19 19 19 19 19 1	Blk. 0 0 0 0 1 1 TD 0 0 0 0 0 0 0 TD 1 29/34 19/28 TD 21 2 2 0 0 23 16 ating 75.2 66.2
PUNTING	\$\frac{\sqrt{8}}{62}\$ \$73 \$\frac{35}{54}\$ No. \$\frac{41}{28}\$ No. \$\frac{15}{11}\$ \$\frac{3}{31}\$ \$\frac{60}{60}\$ 1-19 \$\frac{0}{0}\$ \$\frac{0}{11}\$	Avg. 45.6 36.5 45.3 43.7 FC 19 19 5 5 10 20-29 13/13 13/13 6/ 7 Yds. 3485 605 55 4145 3914 Pct./ Int. 4.0 4.4	Net 39.1 26.5 38.7 36.9 Yds. 275 249 ds. 93 30 37 29 89 89 62 30-39 8/9 5/6 Fe 56 75 58 51 L 88	TB 5 1 6 13 Avg. 19.5 19.5 19.5 19.5 19.5 19.5 19.0 17.7 40.3 7.0 1.1 19.9	In 20 13 1 14 15 6.7 6.7 8.9 Lu 33 3 1 1 1 33 49 5 4/5 4/5 4/9 Avg Att 6.70 6.72 13.75 6.73 Sacks/ Lost 34/218 8/53	1.G 77 37 77 71 1.G 18 18 30 44 7 66 66 7 7 6 6 6 6 7 7 7 7 7 7 7 7	Blk. 0 0 0 0 0 0 0 0 0 0 0 0 0 0 0 0 0 0 0
PUNTING	\$\frac{\sqrt{8}}{62}\$ \$73 \$\frac{35}{54}\$ No. \$\frac{41}{28}\$ No. \$\frac{15}{11}\$ \$\frac{3}{31}\$ \$\frac{60}{60}\$ 1-19 \$\frac{0}{0}\$ \$\frac{0}{11}\$	Avg. 45.6 36.5 45.3 43.7 FC 19 19 5 5 10 20-29 13/13 13/13 6/ 7 Yds. 3485 605 55 4145 3914 Pct./ Int. 4.0 4.0 0.0	Net 39.1 26.5 38.7 36.9 Yds. 275 249 ds. 93 30 37 29 89 89 89 8/9 5/6 Pc 58 56 75 58 51 L 8 8	TB 5 1 6 13 Avg. 19.5 20.9 314.5 19.0 17.7 40-4 40-6 44 44	In 20 13 1 14 15 16,7 6.7 6.7 8.9 Lu 3 3 3 1 1 3 3 3 49 5 4/5 4/5 4/5 6.70 6.72 13.75 6.73 Sacks/ Lost 34/218 8/53 1/ 88	LG 77 37 77 71 18 18 30 47 76 66 67 76 66 67 77 18 18 18 30 18 18 30 18 18 18 18 18 18 18 18 18 18 18 18 18	Blk. 0 0 0 0 1 TD 0 0 0 0 0 TD 0 0 0 0 Total 29/34 19/28 TD 2 0 3 16 66.2 116.7

ŝ

DEFENSIVE STATISTICS

COMPILED FROM PRESS BOX STATS
(Figures in parenthesis indicate additional special teams, interception, and fumble return tackles)

	TACK	LES	ASSIS	STS	TOTAL TACKLES
Smith -	67		28		95
Robertson	62	(1)	20	(0)	82 (1)
Dishman	68	` '	10	. ,	78
McDowell	56	(1)	19	(0)	75 (1)
Childress	45	. ,	13	. ,	58
Robinson	42	(4)	15	(3)	57 (7)
Jackson	45	(2)	10	(0)	55 (2)
S. Jones	42		12		54
Gl. Montgomery	35		10		45
Lathon	29		10		39
Fuller	29		8		37
Marshall	28		9		37
Bowden	19	(6)	9	(1)	28 (7)
Bishop	24	$(\dot{1}\dot{1})$	3	(1)	27 (12)
Barrow	21	(14)	5	(0)	26 (14)
Orlando	16	(4)	2	(3)	18 (7)
L. Williams	8	` ,	8	` ,	16
Lewis	13		1		14
T. Brown	4	(4)	0	(2)	4 (6)
McCants	4	(1)	0	(0)	4 (1)
Teeter	3	(3)	2	(0)	5 (3)
Hoage	3	(2)	0	(0)	3 (2)
Kozak		(9)		(2)	(11)
Mills		(9)		(1)	(10)
G. Brown		(7)		(0)	(7)
Hannah		(4)		(2)	(6)
Givins		(4)		(0)	(4)
Matthews		(3)		(1)	(4)
Dawson		(3)		(0)	(3)
Hopkins		(3)		(0)	(3)
Tillman		(1)		(2)	(3)
Donnalley		(2)		(0)	(2)
Jeffires		(2)		(0)	(2)
Maston		(2)		(0)	(2)
Wellman		(2)		(0)	(2)
D. Williams		(2)		(0)	(2)
Carlson		(1)		(0)	(1)
Coleman		(1)		(0)	(1)
Del Greco		(1)		(0)	(1)
Drewrey		(1)		(0)	(1)
Duncan		(1)		(0)	(1)
Harris		(1)		(0)	(1)
Gr. Montgomery		(1)		(0)	(1)
Norgard		(1)		(0)	(1)
White		(1)		(0)	(1)

QUARTERBACK SACKS

Jones 13, Fuiler 10, Childress 9, Gl. Montgomery 6, L. Williams 3, Lathon 2, Marshall 2, Barrow 1, Bishop 1, Bowden 1, McDowell 1, Robinson 1, Teeter 1, Team 1

FUMBLES RECOVERED

Childress 3, Gl. Montgomery 3, Robertson 3, Dishman 2, Jones 2, Bishop 1, Bowden 1, Lathon 1, Marshall $1\,$

,

FUMBLES FORCED

Dishman 4, Bishop 2, Fuller 2, McDowell 2, Robertson 2, Barrow 1, Childress 1, Jackson 1, Jones 1, Lathon 1, Gl. Montgomery 1, Teeter 1

PASSES DEFENSED

Dishman 26, Jackson 18, Robertson 12, Fuller 8, Lathon 8, Barrow 7, McDowell 7, Orlando 5, Lewis 3, Robinson 3, Bishop 2, Marshall 2, Bowden 1, T. Brown 1, A. Smith 1, Teeter 1

1993 PLAYOFF STATISTICS

WON 0, LOST 1

RESULTS (L) 20-28	Date 1/16		onents as City			A	Atten	64,011
TEAM STATIS					Oilers		Орр	onent
TOTAL FIRST D					19			18
	·····							3
								14
	ade/Att				1 7/15			6/12
	t				46.7			50.0
	ade/Att				0/1			0/1
	t				0.0			0.0
POSSESSION A					35:42			24:18
TOTAL NET YA					277			354
	ne							354.0
	•••••••				66			58
					4.2			6.1
NET YARDS RUS	3HIIYU ne				39			71
	·····				39.0 14			71.0
NET YARDS PAS					238			18 283
	ne				238.0			283.0
	Lost				9/68			2/16
					306			299
	ons				43/32			38/22
Completion P	?ct	•••••		•••••	74.4			57.9
	ted				1			2
PUNTS/AVERAG					5/48.6			5/45.0
NET PUNTING A					5/35.8			5/30.6
PENALTIES/YAR FUMBLES/BALL					3/63			7/51
TOUCHDOWNS					7/2			0/0 4
					2 1			1
					1			3
	•••••				ó			0
				***************************************	v			U
SCORE BY P		1	2	3	4_	01		TP
OILERS TOTAL.			0	0	10	0)	20
)	
OILERS TOTAL. Opp. Total		. 0 TDR	0 0 TDP	0 7 TDRt	10 21 PAT	0 0 FG)) S	20 28 TP
OILERS TOTAL. Opp. Total SCORING Del Greco		. 0 TDR 0	0 0 0 TDP 0	0 7 TDRt 0	10 21 PAT 2/2	0 0 FG 2/2	S 0	20 28 TP 8
OILERS TOTAL. Opp. Total SCORING Del Greco G. Brown		. 0 TDR 0 1	0 0 TDP 0	0 7 TDRt 0 0	10 21 PAT 2/2 0/0	0 0 FG 2/2 0/0	S 0 0	20 28 TP 8 6
OILERS TOTAL. Opp. Total SCORING Del Greco Givins		. 0 TDR 0 1	0 0 0 TDP 0 0	0 7 TDRt 0 0	10 21 PAT 2/2	0 0 FG 2/2 0/0 0/0	S 0 0 0	20 28 TP 8 6 6
OILERS TOTAL. Opp. Total SCORING Del Greco G. Brown		. 0 TDR 0 1 0	0 0 TDP 0	0 7 TDRt 0 0	10 21 PAT 2/2 0/0	0 0 FG 2/2 0/0	S 0 0	20 28 TP 8 6
OILERS TOTAL. Opp. Total SCORING Del Greco G. Brown OILERS TOTAL		. 0 TDR 0 1 0 1 1	0 0 0 TDP 0 0	0 7 TDRt 0 0 0	10 21 PAT 2/2 0/0 0/0 2/2 4/4	0 0 FG 2/2 0/0 0/0	S 0 0 0 0 0 0	20 28 TP 8 6 6
OILERS TOTAL Opp. Total SCORING Del Greco G. Brown Givins OILERS TOTAL Opp. Total		. 0 TDR 0 1 0 1 1	0 0 0 TDP 0 0 1 1 3	7 TDRt 0 0 0 0 0 0	10 21 PAT 2/2 0/0 0/0 2/2	0 0 FG 2/2 0/0 0/0 2/2 0/0	S 0 0 0 0 0 0	20 28 TP 8 6 6 6 20 28
OILERS TOTAL Opp. Total SCORING Del Greco G. Brown OILERS TOTAL Opp. Total RUSHING MOON G. Brown		. 0 TDR 0 1 1 1	0 0 0 1 1 3 No.	0 7 TDRt 0 0 0 0 0 Yds.	10 21 PAT 2/2 0/0 0/0 2/2 4/4 Avg.	0 0 FG 2/2 0/0 0/0 2/2 0/0	0 0 0 0 0 0	20 28 TP 8 6 6 20 28
OILERS TOTAL Opp. Total SCORING Del Greco G. Brown OILERS TOTAL Opp. Total Moon G. Brown G. Brown OILERS TOTAL OILERS TOTAL OILERS TOTAL OILERS TOTAL OILERS TOTAL		. 0 TDR 0 1 0 1 1	0 0 0 TDP 0 0 1 1 3 Yo. 3 11	0 7 TDRt 0 0 0 0 0 0 0 0 0 0 7 4s. 22 17 39	10 21 PAT 2/2 0/0 0/0 2/2 4/4 Avg. 7.3 1.5 2.8	0 0 0 FG 2/2 0/0 0/0 2/2 0/0	8 0 0 0 0 0 0 0 0 0 0 0 0 0 0 0 0 0 0 0	20 28 TP 8 6 6 20 28 TD 0 1
OILERS TOTAL Opp. Total SCORING Del Greco G. Brown OILERS TOTAL Opp. Total RUSHING MOON G. Brown		. 0 TDR 0 1 0 1 1	0 0 0 1 1 3 No.	0 7 TDRt 0 0 0 0 0 Yds. 22 17	10 21 PAT 2/2 0/0 0/0 2/2 4/4 Avg. 7.3 1.5	0 0 FG 2/2 0/0 0/0 2/2 0/0	8 0 0 0 0 0 0 0 0 0 0 0 0 0 0 0 0 0 0 0	20 28 TP 8 6 6 6 20 28 TD 0 1
OILERS TOTAL Opp. Total SCORING Del Greco. G. Brown. OILERS TOTAL Opp. Total MOON. OILERS TOTAL Opp. Total OILERS TOTAL Opp. Total		. 0 TDR 0 1 0 1 1	0 0 1 1 0 0 0 1 1 3 3 10. 3 11 14 18	7 TDRt 0 0 0 0 0 Vds. 22 17 39 71 Yds.	10 21 PAT 2/2 0/0 0/0 2/2 4/4 Avg. 7.3 1.5 2.8	0 0 0 FG 2/2 0/0 0/0 2/2 0/0	S 0 0 0 0 0 0 0 0 0 0 0 0 0 0 0 0 0 0 0	20 28 TP 8 6 6 20 28 TD 0 1
OILERS TOTAL Opp. Total SCORING Del Greco G. Brown OILERS TOTAL Opp. Total Moon G. Brown OILERS TOTAL Opp. Total OPp. Total PRISHING OILERS TOTAL Opp. Total Opp. Total Opp. Total Opp. Total		. 0 TDR 0 1 0 1 1	0 0 0 1 0 0 1 1 3 3 11 14 18	7 TDRt 0 0 0 0 0 Yds. 22 17 39 71 Yds. 88	10 21 PAT 2/2 0/0 0/0 2/2 4/4 Avg. 7.3 1.5 2.8 3.9	0 0 FG 2/2 0/0 0/0 2/2 0/0 L. 1	S 0 0 0 0 0 0 0 0 0 0 0 0 0 0 0 0 0 0 0	20 28 TP 8 6 6 6 20 28 TD 0 1 1
OILERS TOTAL Opp. Total SCORING Del Greco Givins OILERS TOTAL Opp. Total RUSHING MOON G. Brown OILERS TOTAL Opp. Total RUSHING MOON G. Brown OILERS TOTAL Opp. Total PECEIVING Jeffires Givins		. 0 TDR 0 1 1	0 0 0 1 0 0 0 1 1 3 3 10 14 18	0 7 7 TDRt 0 0 0 0 0 0 0 0 0 0 0 0 0 0 0 0 0 0 0	10 21 PAT 2/2 0/0 0/0 2/2 4/4 Avg. 7.3 1.5 2.8 3.9 9.8	0 0 0 FG 2/2 0/0 0/0 2/2 0/0 Li 1 1 2 Li 2 1	S 0 0 0 0 0 0 0 0 0 0 0 0 0 0 0 0 0 0 0	20 28 TP 8 6 6 20 28 TD 0 1 1 1
OILERS TOTAL Opp. Total SCORING Del Greco G. Brown OILERS TOTAL Opp. Total MOON OILERS TOTAL Opp. Total PRISHING Moon OILERS TOTAL Opp. Total Opp. Total RECEIVING Jeffries Givins Wellman		. 0 TDR 0 1 1	0 0 0 1DP 0 0 1 1 3 No. 3 11 14 18 No. 9 7	0 7 7 TDRt 0 0 0 0 0 0 0 0 0 0 0 0 0 0 0 0 0 0 0	10 21 PAT 2/2 0/0 0/0 2/2 4/4 Avg. 7.3 1.5 2.8 3.9 Avg. 9.8 9.0 0 13.3	0 0 0 FG 2/2 0/0 0/0 2/2 0/0 L1 1 2 L2 1 3	8 0 0 0 0 0 0 0 0 0 0 0 0 0 0 0 0 0 0 0	20 28 TP 8 6 20 28 TD 0 1 1 1
OILERS TOTAL Opp. Total SCORING Del Greco. G. Brown. Givins. OILERS TOTAL Opp. Total RGSHING Moon. G. Brown. OILERS TOTAL Opp. Total RECEIVING Jeffires. Givins. Wellman. Duncan.		. 0 TDR 0 1 1 1	0 0 0 1 0 0 0 1 3 11 14 18 18 10. 9 7 6 6	0 7 7 TDRt 0 0 0 0 0 0 0 0 0 0 0 0 0 0 0 0 0 0 0	10 21 PAT 2/2 0/0 0/0 2/2 4/4 Avg. 7.3 1.5 2.8 3.9 Avg. 9.8 9.0 13.3 8.2	0 0 0 2/2 0/0 0/0 2/2 0/0 L.1 1 2 L.1 2 1 3	8 0 0 0 0 0 0 0 0 0 0 0 0 0 0 0 0 0 0 0	20 28 TP 8 6 6 20 28 TD 0 1 1 1 1 0 0 0
OILERS TOTAL Opp. Total SCORING Del Greco. G. Brown. Givins. OILERS TOTAL Opp. Total RGSHING Moon. G. Brown. OILERS TOTAL Opp. Total RECEIVING Jeffires. Givins. Wellman. Duncan.		. 0 TDR 0 1 1 1	0 0 0 1 1 3 3 10. 3 11 14 18	0 7 7 TDRt 0 0 0 0 0 0 0 0 0 0 0 0 0 0 0 0 0 0 0	10 21 PAT 2/2 0/0 0/0 2/2 4/4 Avg. 7.3 1.5 2.8 3.9 Avg. 9.8 9.0 0 13.3 8.2 6.5	0 0 0 FG 2/2 0/0 0/0 2/2 0/0 L . 1 1 2 L . 2 1 3 3 1	S 0 0 0 0 0 0 0 0 0 0 0 0 0 0 0 0 0 0 0	20 28 TP 8 6 6 20 28 TD 0 1 1 1 1
OILERS TOTAL Opp. Total SCORING Del Greco G. Brown OILERS TOTAL Opp. Total RUSHING Moon OILERS TOTAL Opp. Total Opp. Total PRECEIVING Jeffires Givins Wellman		. 0 TDR 0 1 0 1	0 0 0 1 0 0 0 1 3 11 14 18 18 10. 9 7 6 6	0 7 7 TDRt 0 0 0 0 0 0 0 0 0 0 0 0 0 0 0 0 0 0 0	10 21 PAT 2/2 0/0 0/0 2/2 4/4 Avg. 7.3 1.5 2.8 3.9 Avg. 9.8 9.0 13.3 8.2	10 0 0 0 0 0 0 0 0 0 0 0 0 0 0 0 0 0 0	8 0 0 0 0 0 0 0 0 0 0 0 0 0 0 0 0 0 0 0	20 28 TP 8 6 6 20 28 TD 0 1 1 1 1 0 0 0
OILERS TOTAL Opp. Total SCORING Del Greco	DNS	. 0 TDR 0 1 1 1	0 0 0 1 1 3 3 11 14 18 18 10. 9 7 6 6 6 4 32 22	0 7 7 TDRt 0 0 0 0 0 0 0 0 0 0 0 0 0 0 0 0 0 0 0	10 21 PAT 2/2 0/0 0/0 2/2 4/4 Avs. 7.3 3.9 2.8 3.9 9.8 9.0 13.3 8.2 6.5 9.6 13.6 Avs.	10 0 0 0 0 0 0 0 0 0 0 0 0 0 0 0 0 0 0	S 0 0 0 0 0 0 0 0 0 0 0 0 0 0 0 0 0 0 0	20 28 TP 8 6 6 20 28 TD 0 1 1 1 1 0 0 0 0 1 3
OILERS TOTAL Opp. Total SCORING Del Greco. G. Brown. Givins. OILERS TOTAL Opp. Total RAGSHING Moon. G. Brown OILERS TOTAL Opp. Total Proving Moon. G. Brown OILERS TOTAL Opp. Total OPP. Total OPP. Total RECEIVING Jeffires Givins. Wellman. Duncan. G. Brown OILERS TOTAL Opp. Total INTERCEPTIC Jackson	DNS	. 0 TDR 0 1 1 1	0 0 0 1 1 3 3 10 1 14 18 18 10 9 7 6 6 6 4 32 22	0 7 7 TDRt 0 0 0 0 0 0 0 0 0 0 0 0 0 0 0 0 0 0 0	10 21 PAT 2/2 0/0 0/0 2/2 4/4 Avg. 7.3 1.55 2.8 3.9 9.8 9.8 9.0 13.3 8.2 6.5 9.6 13.6	1 1 2 2 1 1 3 3 4 1 1 1 1 1 2 1 1 1 1 1 1 1 1 1 1 1 1 1	S 0 0 0 0 0 0 0 0 0 0 0 0 0 0 0 0 0 0 0	20 28 TP 8 6 6 20 28 TD 0 1 1 1 1 0 0 0 0 0 0 0 0 0 0 0 0 0 0
OILERS TOTAL Opp. Total SCORING Del Greco. G. Brown. Givins. OILERS TOTAL Opp. Total RUSHING MOON. G. Brown. OILERS TOTAL Opp. Total Opp. Total Opp. Total Uncan. OILERS TOTAL Opp. Total Opp. Total Opp. Total INTERCEPTIC Jackson.	DNS	. 0 TDR 10010 111	0 0 0 1 1 3 3 11 14 18 40. 9 7 6 6 4 4 32 22 22	0 7 7 TDRt 0 0 0 0 0 0 0 0 0 0 0 0 0 0 0 0 0 0 0	10 21 PAT 2/2 0/0 0/0 2/2 4/4 Avg. 7.3 1.5 2.8 3.9 Avg. 9.0 13.3 8.2 6.5 9.6 13.6 Avg. 14.0	1 1 2 1 2 1 1 3 3 4 4 1 1 1 1 1 1 2 1 1 1 1 1 1 1 1 1 1 1	S S 0 0 0 0 0 0 0 0 0 0 0 0 0 0 0 0 0 0	20 28 TP 8 6 6 6 20 28 TD 0 1 1 1 1 0 0 0 0 1 3 3 7 7 8 8 7 8 9 9 9 9 9 9 9 9 9 9 9 9 9 9
OILERS TOTAL Opp. Total SCORING Del Greco. G. Brown. Givins. OILERS TOTAL Opp. Total RAGSHING Moon. G. Brown OILERS TOTAL Opp. Total Proving Moon. G. Brown OILERS TOTAL Opp. Total OPP. Total OPP. Total RECEIVING Jeffires Givins. Wellman. Duncan. G. Brown OILERS TOTAL Opp. Total INTERCEPTIC Jackson	ONS	. 0 TDR 0 1 1 1	0 0 0 1 1 3 3 10 1 14 18 18 10 9 7 6 6 6 4 32 22	0 7 7 TDRt 0 0 0 0 0 0 0 0 0 0 0 0 0 0 0 0 0 0 0	10 21 PAT 2/2 0/0 0/0 2/2 4/4 Avg. 7.3 1.55 2.8 3.9 9.8 9.8 9.0 13.3 8.2 6.5 9.6 13.6	1 1 2 1 1 3 3 4 1 1 1 1 1 1 1 1 1 1 1 1 1 1 1	S 0 0 0 0 0 0 0 0 0 0 0 0 0 0 0 0 0 0 0	20 28 TP 8 6 6 20 28 TD 0 1 1 1 1 0 0 0 0 0 0 0 0 0 0 0 0 0 0
OILERS TOTAL Opp. Total SCORING Del Greco	DNS No.	TDR 0 TDR 1 1 1 1 1 1 1 1 1 1 1 1 1 1	0 0 0 1 1 3 11 14 18 18 10. 9 7 6 6 4 32 22 1 1 2	0 7 7 TDRt 0 0 0 0 0 0 0 0 0 0 0 0 0 0 0 0 0 0 0	10 21 PAT 2/2 0/0 0/0 2/2 4/4 Avg. 7.3 1.5 2.8 3.9 Avg. 9.0 13.3 8.2 6.5 9.6 13.6 Avg. 14.0 0.0 0.0 0.0 0.0 0.0 0.0 0.0 0.0 0.0	1 1 2 1 1 3 3 4 1 1 1 1 1 1 1 1 1 1 1 1 1 1 1	S S 0 0 0 0 0 0 0 0 0 0 0 0 0 0 0 0 0 0	20 28 TP 8 6 6 20 28 TD 0 1 1 1 1 0 0 0 0 1 3 7
OILERS TOTAL Opp. Total SCORING Del Greco. G. Brown. Givins. OILERS TOTAL Opp. Total OPp. Total OPp. Total OPp. Total OPp. Total OILERS TOTAL Opp. Total OILERS TOTAL OPP. Total	No. 5	TDR 0 TDR 1 1 0 1 1 1 1 1 1 1 1 1 1 1 1 1 1 1 1 1	0 0 0 1 10 0 0 0 1 1 1 3 1 1 1 1 1 1 1 1	0 7 TDRt 0 0 0 0 0 0 0 0 0 0 0 0 0 0 0 0 0 0 0	10 21 PAT 2/2 0/0 0/0 2/2 4/4 Avg. 7.33 1.5 2.8 3.9 Avg. 9.8 9.0 13.3 8.2 6.5 13.6 Avg. 14.0 0.0 7.0 12.0	PG 2/2 0/0 2/2 0/0 2/2 0/0 1 1 2 1 1 1 1 1 1 1	S 0 0 0 0 0 0 0 0 0 0 0 0 0 0 0 0 0 0 0	20 28 TP 8 6 6 20 28 TD 0 1 1 1 1 0 0 0 0 0 0 0 0 0 0 0 0 0 0
OILERS TOTAL Opp. Total SCORING Del Greco	No. 5	TDR 0 TDR 1 1 1 1 1 1 1 1 1 1 1 1 1 1	0 0 0 1 1 3 11 14 18 18 10. 9 7 6 6 4 32 22 1 1 2	0 7 7 TDRt 0 0 0 0 0 0 0 0 0 0 0 0 0 0 0 0 0 0 0	10 21 PAT 2/2 0/0 0/0 2/2 4/4 Avg. 7.3 3.9 2.8 3.9 9.0 13.3 8.2 6.5 9.6 13.6 Avg. 14.0 0.0 7.0 12.0	FG 2/2 0/0 0/0 2/2 0/0 L4 1 1 2 2 1 3 3 4 4 L4 1 1 1 1 1 1 1 1 1 1 1 1 1 1 1 1	S 0 0 0 0 0 0 0 0 0 0 0 0 0 0 0 0 0 0 0	20 28 TP 8 6 6 6 20 28 TD 0 1 1 1 1 0 0 0 0 1 3 TD 0 0 0 0 0 0 0 0 0 0 0 0 0 0 0 0 0 0

Drewrey		l	1	12	12.0	12	0
OILERS TOTAL			1	12	12.0	12	0
Opp. Total		4	0	44	11.0	35	0
VIOVAET BETH	NIC	No.	Yd				TD
KICKOFF RETUR					Avg.	LG	
Drewrey		2	2	39	19.5	21	0
Hannah		1		11	<u>1</u> 1.0	11	0
OILERS TOTAL				50	16.7	21	0
Opp. Total		2	3	38	19.0	20	0
FIELD GOALS		1-19	20-29	30-39	40-49	50+	Total
Del Greco			0/0	0/0	2/2	0/0	2/2
OILERS TOTAL		0/0	0/0	0/0	2/2	0/0	2/2
Opp. Total		0/0	0/0	0/0	0/0	0/0	0/0
						Avg/	
	Att. (Comp.	Yds.	Pct	.	Att.	TD
PASSING	ALL	up					
Moon	43	32	306	74.	4	7.12	1
			306 306	74 74		7.12 7.12	1

FC

TD

LG

No.

PUNT RETURNS

	Pct.		Pct./		Sacks/	
PASSING	TD	Int.	Int.	LG	Lost	Rating
Moon	2.3	1	2.3	30	9/68	91.8
OILERS TOTAL	2.3	1	2.3	30	9/68	91.8
Opp. Total	7.9	2	5.3	41	2/16	87.5

DEFENSIVE STATISTICS

COMPILED FROM PRESS BOX STATS (Figures in parenthesis indicate additional special teams, interception, and fumble return tackles)

	TACK	LES	ASSI	STS	TOTAL TACKLES				
Orlando	8		2		10				
Dishman	4		3		7				
A. Smith	3		4		7				
Robinson	3		2		5				
Marshall	1		3		4				
Bishop	3		0		3				
Jackson	3		0		3				
Barrow	2	(0)	0	(1)	2	(1)			
Childress	2		0		2				
S. Jones	2		0		2				
McDowell	1		1		2				
Gl. Montgomery	1		1		2				
Fuller	1		0		1				
Lathon	1		0		1				
Hoage	0	(1)	1	(0)	1	(1)			
Kozak		(2)		(0)		(2)			
Bowden		(1)		(0)		(1)			
Givins		(1)		(0)		(1)			
Hannah		(1)		(0)		(1)			
Mills		(1)		(0)		(1)			

QUARTERBACK SACKS

Fuller 1, Lathon 1

FUMBLES RECOVERED

None

FUMBLES FORCED

None

PASSES DEFENSED

Jackson 7, Dishman 2, Hoage 1, S. Jones 1, McDowell 1, Orlando 1

1993 GAME-BY-GAME OFFENSIVE STATISTICS

140																	
1018 180 180 181 181 181 181 181 181 181																	
14/4/4																	
	29:56	35:13	29:51	29:32	27:52	32:12	32:20	40:29	36:35	33:14	32:10	28:30	24:53	30:50	26:52	38:48	35:42
	1 2	3	1 2	2 2	0	0	0	3 4	1	3	3 3	9	4 2	5 3	- 2	_	2
	0	3	-	5	0	0	0	3	-	~	3	4	4	4	-	┢	2
	-	-	-	0	0	-	0	0	0	-	0	-	0	=	0	0	0
10 18 18 18 18 18 18 18 18 18 18 18 18 18	-	Ε	_	Ξ	-	2	2	2	4	-	-	-	-	=	-	7	-
	ı	ı	0	0	0	1	7	0	ı	2	Į.	l	0	0	0	-	Ξ
1 18 181	51	30	11	13	7	82	82	24	38	27	23	33	19	56	2	24	8
النفيا فيرا	5	7	9	7	7	0	2	2	4	4	-	3	-	7	٣	7	m
1 1.81 18.1	2-37.0	3-48.0	5-57.6	2-35.0	3-49.3	6-51.0	4-46.0	3-35.3	2-36.5	4-32.5	5-46.6	1-45.0	4-47.0	4-45.8	4-44.3	4-46.5	5-48.6
	4-4	1-1	1:1	1-0	4-3	0-0	1.2	2-0	3-2	4.2	2-0	5-3	3-0	2-2	0.0	3.1	7:2
	28	32	25	20	59	19	40	25	30	75	134	11	62	29	34	26	8
	13	9	7	8	12	9	4	7	4	6	12	10	10	9	9	13	۳
	-	-	4	2	4	0	-	2	2	7	-	0	-	0	3	-	-
Park State S	0.09	65.9	53.5	45.2	62.5	73.3	9.02	65.5	62.2	47.5	61.8	57.1	46.4	50.0	48.3	61.9	74.4
	27	22	23	61	25	22	24	36	23	61	21	24	13	61	14	56	32
1 / 1/2 6/2	45	35	43	42	40	30	34	55	37	40	34	42	28	38	59	42	43
	369	204	242	310	272	148	253	369	522	187	562	342	155	568	204	302	306
137 187 181	34	14	18	22	22	9	6	22	3	5	53	9	56	2	6	47	89
18 1843 1845	4	2	3	4	4	1	1	3	ı	ı	3	2	4	1	3	9	6
	335	061	224	288	245	142	244	347	222	182	566	336	129	266	195	255	238
18 (18 18 18 18 18 18 18 18 18 18 18 18 18 1	3.9	2.0	4.2	4.1	4,9	4.2	5.0	4.3	6.5	5.2	4.2	2.4	4.6	4.7	5.0	3.7	2.8
15 2 18 18 18 18 18 18 18 18 18 18 18 18 18	81	28	11	02	41	52	52	26	37	39	30	22	28	25	23	59	14
18/10/18/10/19/19/19/19/19/19/19/19/19/19/19/19/19/	0/	25	1.2	28	84	104	125	111	240	202	125	52	128	117	116	801	39
	6.0	3.8	4.7	5.6	5.4	4.4	6.2	5.5	6.2	4.8	5.8	5.9	4.3	6.0	5.7	4.7	4.2
Aging the last to	29	99	63	99	19	99	09	8	75	80	29	99	9	2	55	77	99
क विविधित किंतु कि	405	247	295	370	329	246	369	458	462	384	391	389	257	383	311	363	277
	2	0	0	2	3	0	0	0	-	0	-	1	1	0	0	1	-
1 40 180 18	0	0	0	0	1	0	0	0	-	0	0	0	0	0	0	1	٥
1 2 80 86	11	14	13	91	11	14	6	16	=	15	12	16	13	12	=	18	15
	5	7	4	6	5	8	4	8	5	8	3	7	3	2	4	12	7
	2	ı	0	0	2	0	0	-	3	0	3	-	5	2	0	1	
	15	10	12	٤1	13	6	17	19	13	13	=	16	6	13	10	15	4
84 16 17 18 18 18 18 18 18 18 18 18 18 18 18 18	4	9	5	5	3	9	7	9	16	12	6	1	4	5	6	9	4
	1s 21	11	17	18	18	Jd 15	24	56	32	52	20	8	8	20	9	25	61
	@ New Orleans	Kansas City	@ San Diego	L.A. Rams	(ii Buffalo	(e) New England	Cincinnati	Seattle	(e Cincinnati	(i) Cleveland	Pittsburgh	Atlanta	Cleveland	@ Pittsburgh	@ San Francisco	N.Y. Jets	Kansas City
	9/2	9/12	61/6	97/6	10/11	10/17	10/24	11/7	11/14	11/21	11/28	12/5	12/12	12/19	12/25	1/2	91/1
'	S	S.	5	5		-	_		-		-		لــــا	لت	-	-	ت

1993 GAME-BY-GAME DEFENSIVE STATISTICS

100 8 18 10 10 10 10 10 10 10 10 10 10 10 10 10																	
1 184 186 1841	30:34	24:47	30:06	30:28	32:08	27:48	27:40	19:31	23:25	26:46	27:50	8	35:07	2	33:08	:15	œ.
	П	24:	_	30.	\vdash	27:	-	-	ä	_	27:	31:30	-	29:	-	21:	24:
. S E E .	4	- 0	9 9	1 0	0	0 1	2 2	0 0	1	2 2	Η	_	1 3	_	0 2	1 0	0
	-	0	0	0	0	0	0	0	0	0	0	0	0	0	0	0	0
	0	0	0	3	3	-	-	-	0	2	0	2	2	-	0	0	m
19 18 18 18 18 18 18 18 18 18 18 18 18 18	2	0	0	-	2	ш	0	-	0	0	0	0	0	1	ı	0	
	33	0	18	28	35	14	12	14	3	70	3	17	17	17	۷	0	28
1 / 18/18/18	_	5	-	0	_	3	2	_	2	5	4	_	3	3	3	2	~
	2-46.0	6-48.2	6-38.8	5-36.0	6-35.5	3-44.7	4-55.0	5-51.4	6-46.7	6-39.2	6-45.0	3-51.7	3-42.3	7-39.9	4-40.0	7-47.1	5-45.0
	1-1	3-3 (0-1	0-0	4-1	2-0	2-5	0-0	2-5	1-1	2-5	3-1	2-1	3-1	7 1-2	4-1	9
	19	9 :	50	25 (35 '	48	64	43 (99	32	. 88	88	00	35	2	, 21	15
		11	3 2	4 2	3	5 4	۷ و	9 4	8	4 3	12 8	8	11	5 3	-	1	-
	0	2 1	H	0	0	3	0	_	0	4	2 1	9	2 1	2	2	_	2
	64.0	53.3	36.6	6:	0.09	2	96.8	6.09	9	46.8	53.8	_	20.0	-	6:	43.3	57.9
1,0 1/2 1,05 /	8		\vdash	29	-	25	99		28.	т	П	57.		42.	19	_	Н
	16	91	15	19	15	23	12	14	8	22	12	30	19	24	92	13	22
	25	30	41	28	25	40	37	23	28	47	39	52	38	25	42	30	8
1945 J. 196 196 196 196 196 196 196 196 196 196	206	177	183	316	247	280	276	182	80	316	214	317	319	400	257	144	233
	2	17	10	0	9	19	35	14	41	91	45	12	14	53	01	34	9
	4 2	60 4	73 1	0 9	1 2	1 5	1 4	168 2	63 5	0 2	9 691	6 3	5 2	9 4	2 2	9 011	3
	204	Ľ	Ц	31	24	56	241		Ш	300		596	305	347	247		283
	4.7	5.6	3.8	1.8	3.1	2.8	4.4	4.0	4.6	3.1	3.8	3.1	3.9	2.1	3.9	3.2	3.9
	30	18	59	32	46	19	22	21	22	16	17	12	27	18	23	17	2
	142	46	111	58	141	¥	97	28	102	49	99	37	105	38	90	54	17
	1.9	0.4	4.0	6.2	5.2	4.9	5.4	5.5	3.0	5.4	3.8	5.0	6.1	4.8	5.0	3.1	6.1
	22	25	11	09	73	8	83	46	22	99	29	29	29	18	29	53	28
	346	506	284	374	382	315	338	252	91	349	234	333	410	385	337	164	ž.
2400 400 40 200 400 400 400 100 400 400 400 100 400 400	-			0	0	4	2	2	2	-	2	3	3	. 5	0	Η	H
. 18.18.16.	Ļ	0	-	0	0	7	-	-	0	0	0	2	2	4	٥	0	
	6	5	4	4	13	14	21	6	15	13	13	0	13	20	13	13	2
1 / [4] [4]	_	2	2	<u>.</u>	2	2	۳	2	2	3	3	2 1	3	9	9	3 1	9
1 1 1818	Ļ	0	3	2	3	3	Ŀ		0	3	3	3	2	3	2	2	H
		6	01	. 21	01	12	4	8	<u>س</u>	14	12	61	15	16	13	2 '	4
\\\\\\\\\\\\\\\\\\\\\\\\\\\\\\\\\\\\\\	٥	-	9	<u>-</u>	٠ 0	4	5	2	9	3 1	3	3	5	2	1 2	2	<u>-</u>
/R	- -	0	61	23	23	61	R	14	6	20	8	ย	61	12	50	6	œ
·	leans	ģ	òğ	٤	Γ	gland	iati		iati	밀	fg	Γ	ā	fg	ıncisco	ts	Ď
	@ New Orleans	Kansas City	@ San Diego	L.A. Rams	@ Buffalo	@ New England	Cincinnati	Seattle	@ Cincinnati	@ Cleveland	Pittsburgh	Atlanta	Cleveland	@ Pittsburgh	@ San Francisco	N.Y. Jets	Kansas City
	9/5	9/12	9/16	97/6	10/11	9 21/01	10/24	711	1/14	17/1	11/28	12/5	12/12	91/21	12/25	2/1	1/16
	6	l g	g.	g	Ľ	LĒ	تــــــــــــــــــــــــــــــــــــــ	_	느	<u> </u>	L=		تــا	12		-	لت

1993 RUSHING STATISTICS

Coleman	0-0-0-0	0-0-0-0	0-0-0-0			0-0-0-0	0-0-0-0	0-0-0-0	1-1-1-0	0-0-0-0		0-0-0-0	0-0-0-0	0-0-0-0	0-0-0-0	0-0-0	
Wellman					1-2-2-0	0-0-0-0	1-4-4-0	0-0-0-0	0-0-0-0	0-0-0-0		0-0-0-0	0-0-0-0	0-0-0-0	0-0-0-0	0-0-0-0	0-0-0-0
Richardson Wellman	0-0-0-0															2-9-11-0	
Maston		0-0-0-0		0-0-0					1-10-10-0	0-0-0-0	0-0-0-0	0-0-0-0	0-0-0-0	0-0-0-0	0-0-0-0	0-0-0-0	0-0-0-0
Givins	1-2-2-0	2-(-4)-6-0	1-16-16-0	0-0-0-0	0-0-0-0	0-0-0-0	0-0-0-0	0-0-0-0	0-0-0-0	1-2-2-0	0-0-0-0	1-3-3-0	0-0-0-0	0-0-0-0	0-0-0-0	0-0-0-0	0-0-0-0
Carlson	2-9-8-1	0-0-0-0	0-0-0-0		1-7-7-0	2-11-10t-1			2-6-6-0						3-(-3)-(-1)-0	4-11-6-0	
Tillman	0-0-0-0	0-0-0-0	0-0-0-0		0-0-0-0	0-0-0-0	0-0-0-0	0-0-0-0	7-57-11-0	0-0-0-0	1-34-34-0	0-0-0-0	0-0-0-0	0-0-0-0	0-0-0-0	1-3-3-0	0-0-0-0
Moon	0-0-0-0	2-13-10-0	3-8-6-0	1-8-8-0	3-37-35-0	3-(-1)-2-0	3-8-7-0	3-9-11-0	0-0-0-0	4-6-4t-1	10-12-16-0	5-4-4-0	5-19-14-0	5-17-6-0	1-5-5-0		3-22-17-0
White	15-59-12-0	24-48-6-1	13-47-8-0	19-74-9-0	12-38-14-0	20-94-14-0	17-63-12-1	11-42-8-0									
G. Brown	0-0-0-0	0-0-0-0	0-0-0-0	0-0-0-0	0-0-0-0	0-0-0-0	4-50-25t-1	12-60-12-0	26-166-17-1	34-194-15-1	19-79-11-1	16-45-8-1	23-109-13-0	20-100-26-0	19-114-18-0	22-85-16t-1	11-17-6-1
Opponent	@ New Orleans	Kansas City	@ San Diego	L.A. Rams	@ Buffalo	@ New England	Cincinnati	Seattle	@ Cincinnati	@ Cleveland	Pittsburgh	Atlanta	Cleveland	@ Pittsburgh	@ San Francisco	N.Y. Jets	Kansas City
Date	6/2	9/12	6/16	9/56	10/11	10/17	3 10/24	11/7	11/14	11/21	11/28	12/5	12/12	12/19	12/25	1/2	1/16

1993 RECEIVING STATISTICS

	ļ			1					1		
Date	Opponent	Slaughter	Givins	Jeffires	Duncan	White	Wellman	G. Brown Coleman	Coleman	Harris	R. Bro
3/2	@ New Orleans	4-85-41-0	0-82-84-2	7-85-20-1	4-90-47-0	5-31-8-0		0-0-0-0	0-0-0-0		0-0-0-0
3/12	Kansas City	6-74-31-0	4-50-19-0	4-41-20-0	4-29-10-1	4-10-8-0		0-0-0-0	0-0-0-0	0-0-0-0	
9/19	@ San Diego	7-60-17-1	4-34-17-0	3-34-15-0	3-54-25-0	4-31-9-0		0-0-0-0	0-0-0-0	2-29-16-0	
9/56	L.A. Rams	6-83-19-0	3-107-80t-1	3-34-15-0		4-43-20-0		0-0-0-0		0-0-0-0	1-26-26
10/11	@ Buffalo	5-45-19-0	2-31-22-0	5-60-26-0		8-65-14-0	2-34-22-0	0-0-0-0		2-24-17t-1	
10/17	@ New England	9-57-17-2	4-26-8-0	0-0-0-0		6-41-12-0	1-6-6-0	0-0-0-0	1-14-14-0		1-4-4-0
10/24	Cincinnati	4-34-12-0	4-38-13-0	7-68-14-1		1-11-11-0	3-38-18-1	1-7-7-0	4-57-21-0		0-0-0-0
11/7	Seattle	9-135-36-1	8-78-20-1	7-47-9-0	5-49-16-0	2-(-3)-(-1)-0	3-33-16-0	0-0-0-0	2-30-25-0		
1/14	@ Cincinnati	8-77-20-0	5-47-14-0	7-81-21t-3	1-3-3t-1		1-8-8-0	1-9-9-0	0-0-0-0		
11/21	@ Cleveland	5-40-14-0	0-0-0-0	5-52-17-0	1-62-29-1		0-0-0-0	2-28-18-0	0-0-0-0		
11/28	Pittsburgh	3-38-20-0	5-86-25-0	7-139-66t-1	4-22-9-0			2-10-8-0			
12/5	Atlanta	8-108-41-1	5-89-42-0	2-23-12-0	3-28-14-0		4-53-21-0	2-41-25-0	0-0-0-0		
12/12	Cleveland	2-47-27-0	5-54-15-0	3-37-20-0	0-0-0-0		1-11-11-0	1-2-2-0	0-0-0-0		
12/19	@ Pittsburgh	1-21-21-0	5-71-19-0	2-10-5-0	3-27-14-0		4-59-28-0	4-80-38t-1	0-0-0-0		
12/25	@ San Francisco		4-35-12-1	3-30-11-0	2-37-33-0		4-82-44-0	1-20-20-0	0-0-0-0		
[/2	N.Y. Jets		3-63-34-1	1-12-12-0	5-50-19-0		8-106-24-0	7-43-10-1	2-28-14-0		
1/16	Kansas City		7-63-15-1	9-88-58-0	6-49-14-0		0-08-90-0	4-26-12-0			

1993 INDIVIDUAL RECEIVING STATISTICS (NUMBER-YARDS-LONGEST-TOUCHDOWNS)

1993 PASSING STATISTICS

(ATTEMPTS-COMPLETIONS-YARDS GAINED-PERCENTAGE-TOUCHDOWNS-INTERCEPTIONS-LONGEST-SACKS-YARDS LOST) 1993 INDIVIDUAL PASSING STATISTICS

Date	Opponent	Moon	Carlson
9/2	@ New Orleans	32-21-241-65.6-1-1-41-3-28	13-6-128-46.2-0-0-47-1-6
9/12	Kansas City	35-22-204-62.9-1-1-31-2-14	0-0-0-0-0-0-0-0-0
9/19	@ San Diego	37-19-199-51.4-1-4-25-3-18	6-4-43-66.7-0-0-17-0-0
9/56	L.A. Rams	42-19-310-45.2-1-2-80t-4-22	
10/11	@ Buffalo	25-16-177-64.0-1-3-26-3-21	15-9-95-60.0-0-1-19-1-6
10/17	@ New England	21-16-102-76.2-2-0-17-1-6	9-6-46-66.7-0-0-12-0-0
10/24	Cincinnati	34-24-253-70.6-2-1-21-1-9	
11/7	Seattle	55-36-369-65.5-2-2-36-3-22	
11/14	@ Cincinnati	31-23-225-74.2-4-0-21t-1-3	6-0-0-0-0-0-5-0-0
11/21	@ Cleveland	40-19-187-47.5-1-2-29-1-5	
11/28	Pittsburgh	34-21-295-61.8-1-1-66t-3-29	
12/5	Atlanta	42-24-342-57.1-1-0-42-2-6	
12/12	Cleveland	28-13-155-46.4-1-1-27-4-26	
12/19	@ Pittsburgh	38-19-268-50.0-1-0-38t-1-2	
12/25	@ San Francisco	26-11-158-42.3-1-3-44-2-7	3-3-46-100.0-0-0-24-1-2
1/2	N.Y. Jets		38-23-247-60.5-2-1-24-5-39
1/16	Kansas City	43-32-306-74.4-1-1-30-9-68	

1993 TACKLES STATISTICS

(Top 14 Only)

1993 INDIVIDUAL TACKLE STATISTICS (SOLOS-ASSISTS-TOTAL)

Bishop	1-1-5	0-0-0	0-0-0	0-0-0	1-0-1	0-0-0	0-0-0	0-0-0	3-0-3	0-0-0	1-1-2	2-0-2	2-0-2	3-0-3	<i>L</i> -1-9	9-0-9	3-0-3
Bowden	4-0-4	2-2-4	2-1-3	1-2-3	0-0-0	2-2-4	3-0-3	2-2-4	2-0-2	0-0-0	1-0-1	0-0-0	0-0-0	0-0-0	0-0-0	0-0-0	0-0-0
Marshall			5-1-6	2-2-4	0-1-1					5-1-6	3-2-5	2-0-2	2-1-3	3-0-3	6-1-7	0-0-0	1-3-4
Fuller	1-1-2	4-1-5	2-1-3	2-1-3	5-1-6	1-0-1	0-0-0	4-0-4	1-0-1	0-0-0	2-0-2	1-0-1	0-2-5	1-0-1	2-1-3	0-0-0	1-0-1
Lathon				0-0-0	1-0-1	2-1-3	2-0-2	4-2-6	2-0-2	2-1-3	0-1-1	5-1-6	8-0-8	4-2-6	2-0-2	5-2-4	1-0-1
Montgomery	1-2-3	3-0-3	1-0-1	9-0-9	2-2-4	0-1-1	3-0-3	3-0-3	1-0-1	3-0-3	0-1-1	2-1-3	2-0-2	2-1-3	1-0-1	2-2-4	1-1-2
Jones	3-0-3	3-1-4	4-0-4	2-2-4	6-2-8	3-0-3	0-2-5	2-1-3	2-0-5	2-1-3	4-0-4	2-1-3	1-0-1	4-1-5	1-1-0	1-0-1	2-0-2
Jackson	1-0-1	0-0-0	0-0-0	2-2-4	4-0-4	2-0-2	7-2-9	4-0-4	0-0-0	5-1-6	5-1-6	5-1-6	2-0-2	1-0-1	4-2-6	0-1-1	3-0-3
Childress Robinson	7-1-8	4-1-5	2-0-2	1-2-3	5-2-7	3-2-5	4-1-5	0-3-3	2-0-2	2-0-2	4-0-4	0-1-1	2-1-3	1-0-1	2-0-2	0-1-1	3-2-5
Childress	2-1-3	2-1-3	2-0-2	3-2-5	4-2-6	3-1-4	6-1-7	2-0-2	0-0-0	1-1-2	3-0-3	3-1-4	2-0-2	4-0-4	3-0-3	5-3-8	2-0-2
	4-2-6	1-1-2	7-0-7	9-9-0	4-1-5	2-5-7	4-1-5	2-1-3	3-0-3	3-3-6	9-0-9	2-0-2	11-2-13	4-0-4			1-1-2
Dishman McDowell	9-0-9	9-0-9	1-1-2	2-0-2	4-1-5	7-1-8	3-1-4	4-1-5	2-0-2	2-0-2	4-0-4	2-2-4	0-3-3	3-0-3	5-0-5	6-0-6	4-3-7
ith Robertson	8-2-10	4-1-5	7-1-8	3-4-7	6-2-8	6-2-8	4-2-6	3-2-5	3-0-3	5-1-6	3-2-5	5-1-6	2-0-2				
A. Smith	1-1-2	3-2-5	5-1-6	8-2-10	7-2-9	4-5-9	8-1-9	3-0-3	4-1-5	2-1-3	1-4-5	6-1-7	5-4-9	6-1-7	3-1-4	1-1-2	3-4-7
Opponent	@ New Orleans	Kansas City	@ San Diego	L.A. Rams	@ Buffalo	@ New England	Cincinnati	Seattle	@ Cincinnati	@ Cleveland	Pittsburgh	Atlanta	Cleveland	@ Pittsburgh	@ San Francisco	N.Y. Jets	Kansas City
Date	9/2	9/12	61/6	9/56	10/11	10/17	10/24	11/7	11/14	11/21	11/28	12/5	12/12	12/19	12/25	1/2	1/16

1993 MISCELLANEOUS STATS

DRIV	E ENG	INE	ER	ING									
	Drives	Driv	es Er	ided by				_			Points	Points	Drive
QB	Started	TD	FG	FGA	PNT	DWN	TRN	SAF	GM	HLF	Yielded	Drive	Efficiency
Moon	163	29	26	5	48	5	37	0	7	6	280*	1.7	33.7%

MOON	COI	29	20	9	40	9	21	Ų	ı	O	200*	1.7	33.1%
Hou.	192	34	29	5	56	8	44	0	10	6	324*	1.7	32.8%
Орр.	197	25	19	9@	79#	12	42	1	4	6	231*	1.2	22.3%

YARDS	GAINED	RA DOM	N.
1.4	Down	2nd Doug	3-4

	1st L)OWD-		2nd	Down-		310	Down-		4th	Down	_	Seaso	n	
Team	Att.	Yds.	Avg.	Att.	Yds.	Avg.	Att	Yds.	Avg.	Att.	Yds.	Avg.	Att	Yds.	Avg.
Hou.	479	2398	5.0	366	2054	5.6	209	1209	5.8	12	-3	-0.3	1066	5658	5.3
Орр.	447	2276	5.1	323	1378	4.3	209	1082	5.2	24	138	5.8	1003	4874	4.9

FIRST DOWN TENDENCIES

	Rushi	ng-		Passir	ng		Overa	l		Time	s Gain	ed	
Team	Plays	Yds.	Avg.	Plays	Yds.	Avg.	Plays	Yds.	Avg.	10+	5+	0	Neg.
Hou.	223	966	4.3	256	1432	5.6	479	2398	5.0	87	122	118	48
Орр.	199	734	3.7	248	1542	6.2	447	2276	5.1	90	87	127	34

THIRD DOWN EFFICIENCY

	3rd Do	own Situ	ation-									
Team	1	2	3	4	5	6	7	8	9	10+	Total	Pct.
Hou.	15/20	16/21	6/17	10/21	9/19	9/20	6/16	4/7	7/10	12/60	94/211	44.5%
Орр.	7/14	7/11	7/17	5/13	10/22	5/14	2/11	5/9	3/11	13/86	64/208	30.8%

INSIDE THE 20-YARD LINE

	NO	TD	FG	FGA	INT	FMBL	DWN	GAME	HLF	PTS
Hou.	61	28	22	1	4	3	1	2	0	261*
Opp.	40	16	12	2@	5	2	2	0	1	147*

GOAL-TO-GO SITUATIONS

	NO	TD	FG	FGA	INT	FMBL	DWN	GAME	HLF	PTS
Hou.	30	18	7	0	3	1	0	1	0	147
Opp.	18	11	4	0	2	1	0	0	0	88*

GIVEAWAYS-TAKEAWAYS

	NO	Result	TD	FG	FGA	SAF	INT	FMB	PNT	DWN	GΜ	HLF	PTS
Giveaways	45		8	8	4@	1	4	5	10	2	3	0	79*

	NO	Result_	TD	FG	FGA	SAF	INT	_FMB	PNT	DWN	GΜ	HLF	PTS
Takeaways	43		11	10	0	0	4	6	7	3	1	1	107

KICKOFF ANALYSIS

	TOTAL	RET	TB	SQB	ONS	OB	Avg. Ret. Against
Del Greco	85	60	22	0	1	2	17.7
Hou.	85	60	22	0	1	2	17.7
Орр.	61	31	24	0	5	1	19.0

^{*} Total includes missed PAT

[#] Total includes blocked punt

[@] Total includes blocked FGA

1993 GAME SUMMARIES

GAME #1 NEW ORLEANS 33, HOUSTON 21

NEW ORLEANS, SEPT. 5-The Houston Oilers were defeated by the New Orleans Saints 33-21 before 69,029 fans in the Superdome. Houston opened the game with an 11-play, 80-yard march that featured three 13-yard completions by QB Warren Moon and ended with Moon's six-yard touchdown pass to WR Haywood Jeffires. On the Oilers' next series, they drove to the Saints' 43 but WR Ernest Givins' fumble was recovered by CB Jimmy Spencer and returned 16 yards to Houston's 41-yard line. New Orleans then began a streak of scoring points on seven consecutive possessions. QB Wade Wilson's 15-yard pass to WR Eric Martin helped set up PK Morten Andersen's 28-yard field goal. The Saints took a 10-7 lead early in the second quarter when Wilson tosses to Martin (20 yds.) and TE Hoby Brenner (17 yds.) led to RB Dalton Hilliard's twoyard touchdown run. The Saints upped their advantage to 13-7 at halftime when Martin's 31-yard reception got them in position for Andersen's 37-yard FG. The Oilers got the ball back with 61 seconds left but PK Al Del Greco missed on a 50-yard field goal try to end the half. New Orleans opened the third quarter with a 13-play, 82-yard drive but Houston's defense stopped the Saints on the Oilers' one-yard line and Andersen converted an 18-yard three-pointer. Houston's ensuing series ended when New Orleans CB Toi Cook got an interception by wrestling a ball away from WR Curtis Duncan at the Saints' 39. Eight plays later, Andersen extended New Orleans' lead to 19-7 when he booted a 47yard field goal. Early in the final period, Saints' LB Sam Mills forced a Moon fumble on a sack that was returned 47 yards for a touchdown by DE Frank Warren to make it 26-7. The same scenario occurred on the Oilers' next possession when CB Vince Buck sacked Moon and his fumble was picked up by Cook on the Oilers' six. One play later, RB Derek Brown's two-yard TD put New Orleans on top 33-7. Cody Carlson then replaced the injured Moon at QB and led the team on an eight-play, 85-yard drive that featured a 28-yard completion to Givins and a 47-yarder to Duncan. Carlson got the TD on a one-yard option run to close the Houston deficit to 33-14. Four plays after Houston kicked off, FB Lorenzo Neal's fumble was picked up and returned 80 yards for a touchdown by Houston S Marcus Robertson to close out the scoring. The Oilers then recovered an onsides kick but could not score.

Houston	- /	υ	-0	14	21		nou,	n.u.
New Orleans	3	10	6	14	33	First Downs	21	21
						Rushes-Yards	18-70	30-142
Houston-Jeffi	res 6	pass	from	Moor	1	Passing Yards	335	204
(Del Greco kic		,				Total Yards	405	346
New Orleans-	-And	ersen	28 fi	eld ac	oal	Had QB Sacked	4-34	2-2
New Orleans-) Passes	45-27-1	25-16-0
New Orleans-						Punts	2-37.0	2-46.0
New Orleans-						Fumbles/Lost	4-4	1-1
New Orleans					Penalties/Yards	13-84	6-61	
New Orleans-	-War	ren 47	fum	ıble re	eturn			
(Andersen kick	:)					A —69,029		
	· ~ -		^					

New Orleans—D. Brown 2 run (Andersen kick)
Houston—Carlson 1 run (Del Greco kick)
Houston—Robertson 80 fumble return

(Del Greco kick)

INDIVIDUAL LEADERS

RUSHING—Houston: White 15-59, Carlson 2-9, Givins 1-2

New Orleans: Neal 13-89, D. Brown 12-52, Hilliard 2-3, McAfee 3-(-2)

PASSING—Houston: Moon 32-21-1, 241 yards, 1 TD; Carlson 13-6-0, 128 yards, 0 TD

New Orleans: Wilson 25-16-0, 206 yards, 0 TD

RECEIVING—Houston: Jeffires 7-85, Givins 7-78, White 5-31, Duncan 4-90,

Slaughter 4-85

New Orleans: Martin 7-111, D. Brown 3-28, Hilliard 3-23, Early 2-27, Brenner 1-17

GAME #2 HOUSTON 30, KANSAS CITY 0

HOUSTON, SEPT. 12-The Houston Oilers defeated the Kansas City Chiefs 30-0 before 59,780 fans in the Astrodome. The Oilers' first series of the game was one of the longest drives in recent memory. Houston strung together a 18-play, 80-yard drive that consumed 11:40. QB Warren Moon's 13-yard completion to WR Webster Slaughter was the drive's longest play before the touchdown came on Moon's two-yard toss to WR Curtis Duncan. Midway through the second quarter, a fumble by K.C. QB Dave Krieg allowed the Oilers to advance to the Chiefs' 13-yard line but S Martin Bayless forced a RB Lorenzo White fumble (recovered by DE Neil Smith). Houston maintained its 7-0 halftime lead when Kansas City PK Nick Lowery misfired on a 46-yard field goal try. The Oilers opened up the third period with a ten-play, 72-yard series that featured Slaughter's 31-yard catch and ended with PK Al Del Greco's 25-yard FG. Late in the guarter. Houston S Marcus Robertson intercepted a Krieg pass and returned it 48 yards to the Chiefs' ten. Three plays later, Del Greco extended the Oilers' advantage to 13-0 with a 22-yard three-pointer. The Oilers' initial fourth quarter possession resulted in Del Greco's 50-yard field goal that made it 16-0. Two plays later, Krieg connected with TE Mike Dyal for an eight-yard gain but Houston CB Cris Dishman stripped the ball from Dyal and ran 58 yards for a touchdown. On the first play following the ensuing kickoff, Robertson notched his second interception of the game and his 20-yard return set the Oilers up at the Chiefs' 20. Four plays later. White closed out the scoring with a one-yard TD dive.

Kansas City	0	0	0	0	0		K.C.	Hou.
Houston	0	7	6	17	30	First Downs	10	17
						Rushes-Yards	18-46	28-57
Houston-Dur	rcan 2	nass	from	Mod	n	Passing Yards	160	190
(Del Greco kio		Puoo			••	Total Yards	206	247
Houston-Del		25 fi	eld a	oal		Had QB Sacked	4-17	2-14
Houston-Del						Passes	30-16-2	35-22-1
Houston—Del						Punts	6-48.2	3-48.0
Houston—Dis					n	Fumbles/Lost	3-3	1-1
(Del Greco kio		JU 141	11010	, ccu,		Penalties/Yards	11-62	6-32
Houston-Whi		un (De	d Gre	eco k	ick)			
110034011		u., (D.			,	A —59,780		

INDIVIDUAL LEADERS

RUSHING—Kansas City: Allen 6-17, Anders 4-14, H. Williams 5-12, Barnett 1-3, Krieg 2-0 Houston: White 24-48, Moon 2-13, Givins 2-(-4)

PASSING-Kansas City: Krieg 27-15-2, 175 yards, 0 TD; Blundin 3-1-0, 2 yards, 0 TD Houston: Moon 35-22-1, 204 yards, 1 TD

RECEIVING-Kansas City: W. Davis 3-67, Dyal 3-31, H. Williams 3-12, Hayes 2-20,

Anders 2-14, Birden 1-14, H. Jones 1-13, Barnett 1-6

Houston: Slaughter 6-74, Givins 4-50, Jeffires 4-41, Duncan 4-29, White 4-10

GAME #3 SAN DIEGO 18, HOUSTON 17

SAN DIEGO, SEPT. 19—The Houston Oilers were defeated by the San Diego Chargers 18-17 before 58,519 fans at Jack Murphy Stadium. The Chargers scored the only points of the first quarter when PK John Carney kicked the first of his six field goals from 34 yards out. San Diego S Darren Carrington's interception of a Warren Moon pass had given the Chargers the ball at the Oiler 44. Late in the opening period, Moon's handoff to WR Webster Slaughter on an end-around was fumbled with Carrington recovering at the Chargers' 48. Houston CB Darryll Lewis' pass interference penalty gave San Diego 24 yards and set the Chargers up for Carney's 34-yard field goal that made it 6-0. Two plays after the kickoff, Moon was picked off by Charger LB Junior Seau who returned the ball nine yards to the Houston 16. Again the Oiler defense stiffened and forced San Diego to settle for Carney's 27-yard three-pointer. The Oilers then strung together their only effective drive of the game, marching 80 yards in 11 plays with WR Curtis Duncan's 25-yard reception preceding Moon's two-yard TD pass to Slaughter that made it 9-7. Three plays later, the Oilers took a 14-9 halftime lead when Lewis intercepted a Stan Humphries pass and ran 47 yards for a touchdown. The third quarter's only points came when Carney booted a 27yard field goal to close the Chargers' deficit to 14-12. QB John Friesz's (in relief of Humphries) 47-yard completion to WR Nate Lewis was the long play in the 69-yard drive. On Houston's next series, Moon was picked off again by CB Sean Vanhorse at the San Diego 12. After the Oilers forced a San Diego punt and

took over on their own 41, Moon was intercepted for the fourth time by Seau (at the San Diego 30) who returned the ball 42 yards to the Houston 28. The Oiler defense again refused to be pushed into the end zone, making San Diego accept Carney's 36-yard field goal that gave the Chargers a 15-14 lead. Willie Drewrey's 34-yard kickoff return gave Houston the ball at their own 39-yard line. Cody Carlson then replaced Moon and led the team 53 yards to the San Diego eight. On a third-and-two, Carlson's pass appeared to be completed to WR Haywood Jeffires in the end zone but officials ruled he was out of bounds (replays clearly showed it was a catch). PK Al Del Greco then kicked a 27-yard FG that gave the Oilers a 17-15 advantage. San Diego got the ball back at its own 16 with 4:59 to play and drove 75 yards in 13 plays consuming 4:56 as Carney kicked a 27-yard field goal to win the game.

Houston	0	14	0	3	17		Hou.	S.D.
San Diego	3	6	3	6	18	First Downs	17	19
						Rushes-Yards	17-71	29-111
San Diego-	Carney	34 fie	eld go	al		Passing Yards	224	173
San Diego-						Total Yards	295	284
San Diego-						Had QB Sacked	3-18	1-10
Houston-Sla	uahte	r 2 pas	s froi	n Mo	on	Passes	43-23-4	41-15-1
(Del Greco ki		,	-		-	Punts	5-57.6	6-38.8
Houston-D.	Lewis	47 int	ercep	tion i	eturn	Furnbles/Lost	1-1	1-0
(Del Greco ki			•			Penalties/Yards	7-57	3-20
San Diego-	Carney	27 fie	ld go	al				
San Diego-	Carney	36 fie	ld go	al		A —58,519		
Houston-De	d Grec	o 27 fi	eld go	oal				
San Diego—	Carney	27 fie	ld go	al				

INDIVIDUAL LEADERS

RUSHING-Houston: White 13-47, Givins 1-16, Moon 3-8

Jefferson 1-16, Barnes 1-14

San Diego: Butts 16-66, Means 10-33, N. Lewis 1-6, Humphries 1-5, Harmon 1-1

PASSING—Houston: Moon 37-19-4, 199 yards, 1 TD; Carlson 6-4-0, 43 yards, 0 TD

San Diego: Humphries 26-7-1, 73 yards, 0 TD; Friesz 15-8-0, 110 yards, 0 TD

RECEIVING—Houston: Slaughter 7-60, Givins 4-34, White 4-31, Duncan 3-54, Jeffires 3-34, L. Harris 2-29
San Diego: Harmon 4-30, Walker 3-39, N. Lewis 2-57, Miller 2-24, Butts 2-3.

GAME #4 LOS ANGELES RAMS 28, HOUSTON 13

HOUSTON, SEPT. 26—The Houston Oilers were defeated by the Los Angeles Rams 28-13 last before 53,072 fans in the Astrodome. On the game's opening possession last Sunday, the Rams marched 65 yards as QB Jim Everett threw a four-yard touchdown pass to WR Willie Anderson. The second quarter began with an 11-play, 79-yard L.A. drive that featured Everett completions to RB Tim Lester (21 yds.) and WR Henry Ellard (27 yds.) and culminated with RB Jerome Bettis' one-yard TD run that made it 14-0. The Oilers then sliced their deficit to 14-3 as RB Lorenzo White's 20-yard catch helped set up PK Al Del Greco's 52-yard field goal. Houston opened the second half with an 11-play march that advanced to the L.A. seven before the Oilers had to settle for Del Greco's 25-yard three-pointer. Following an ensuing Rams' punt, the Oilers assumed possession on their own 14-yard line. Two plays later, Moon and Givins hooked up for an 80-yard scoring bomb that trimmed the L.A. lead to 14-13. However, following the kickoff, the Rams moved 66 yards in nine plays as Everett hit TE Travis McNeal with a 22-yard TD toss to increase the L.A. advantage to 21-13. On the first play of the fourth quarter, Moon was intercepted by S Pat Terrell with the Rams taking over on their own 49. Two plays later, Everett teamed up with Ellard for a 48-yard scoring play that closed out the scoring.

								**
Los Angeles	7	7	7	7	28		L.A.	Hou.
Houston	0	3	10	0	13	First Downs	22	18
						Rushes-Yards	32-58	20-82
Los Angeles-	-Ande	rson	4 pas	s fro	n Everett	Passing Yards	316	288
(Zendejas kick	()					Total Yards	374	370
Los Angeles-	-Bettis	s 1 ru	n (Zer	ndeja	s kick)	Had QB Sacked	0-0	4-22
Houston-Del	Greco	52 f	ield a	oal	•	Passes	28-19-0	42-19-2
Houston-Del	Greco	25 f	ield g	oal		Punts	5-36.0	2-35.0
Houston-Givi	ins 80	pass	from	Moo	n.	Furnbles/Lost	0-0	1-0
(Del Greco kio	k)	•				Penalties/Yards	4-25	8-50
Los Angeles-	-McNe	eal 22	2 pass	from	n Everett			
(Zendejas kick	()		•			A —53,072		

Los Angeles—Ellard 48 pass from Everett (Zendejas kick)

INDIVIDUAL LEADERS

RUSHING-Los Angeles: Gary 15-25, Bettis 11-25, Everett 6-8

Houston: White 19-74, Moon 1-8

PASSING-Los Angeles: Everett 28-19-0, 316 yards, 3 TDs

Houston: Moon 42-19-2, 310 yards, 1 TD

RECEIVING—Los Angeles: Ellard 6-132, Anderson 5-81, McNeal 2-36, Lester 2-33,

E. Jones 2-21, Bettis 1-11, Gary 1-2

Houston: Slaughter 6-83, White 4-43, Givins 3-107, Jeffires 3-34, R. Brown 1-26 Maston 1-14, Drewrey 1-3

GAME #5 BUFFALO 35, HOUSTON 7

BUFFALO, OCT. 11—The Houston Oilers were defeated 35-7 before 79,613 fans at Rich Stadium. On Houston's initial possession, a pass by QB Warren Moon was tipped by LB Darryl Talley and intercepted by LB Cornelius Bennett who returned the ball to the Oilers' 34-yard line. On the next play, Buffalo QB Jim Kelly threw a 34-yard touchdown pass to WR Don Beebe. Later in the opening quarter, the Oilers drove 74 yards for the tying TD as Moon's 22yard completion to WR Ernest Givins helped lead to WR Leonard Harris' 17-yard scoring catch. On the Bills' ensuing possession, RB Thurman Thomas' 25-yard run was the long play in a series that culminated with Kelly's 24-yard TD toss to WR Andre Reed. The Bills extended their lead to 21-7 the next time they got the ball as Kelly and Reed hooked up on a 39-yard touchdown pass. Following a fumble by Houston WR Haywood Jeffires (recovered by CB Mickey Washington), the Bills assumed possession on their own 41. FB Carwell Gardner's 22-yard catch was the big play in a drive that ended with Thomas' seven-yard scoring run that gave Buffalo a 28-7 halftime lead. The only score in the second half came late in the fourth quarter when the Bills' 52-yard march ended with RB Kenneth Davis' three-yard TD run.

Houston	7	0	0	0	7
Buffalo	7	21	0	7	35
Buffalo-Bee	be 34	pass fr	om K	ellv	
(Christie kick					
Houston—L.	,	17 pa	ss fro	m Mo	oon
(Del Greco ki					
Buffalo—Ree	- /	ass fro	m Ke	llv	
(Christie kick				,	
Buffalo-Ree	,	ass fro	m Ke	llv	
(Christie kick) .			•	
Buffalo-Tho	mas 7	run (C	hristi	e kic	k)
Buffalo—K. D	avis 3	run (C	hristi	e kic	k)

INDIVIDUAL LEADERS

RUSHING—Houston: White 12-38, Moon 3-37, Carlson 1-7, Wellman 1-2 Buffalo: Thomas 24-92, K. Davis 16-45, Brooks 1-8, Gardner 1-2, Kelly 1-0,

Reich 2-(-2), Reed 1-(-4)

PASSING—Houston: Moon 25-16-3, 177 yards, 1 TD; Carlson 15-9-1, 95 yards, 0 TD Buffalo: Kelly 25-15-0, 247 yards, 3 TDs

RECEIVING—Houston: White 8-65, Jeffires 5-60, Slaughter 5-45, Wellman 2-34,

Givins 2-31, L. Harris 2-24, Norgard 1-13 Buffalo: Reed 4-85, Beebe 3-61, Copeland 3-28, Brooks 3-16, Thornas 1-35,

Gardner 1-22

GAME #6 HOUSTON 28, NEW ENGLAND 14

FOXBORO, OCT. 17—The Houston Oilers defeated the New England Patriots 28-14 before 51,037 fans at Foxboro Stadium. On the game's opening possession, the Patriots advanced to the Oilers' 24-yard line but PK Scott Sisson's 42-yard field goal attempt was blocked by Houston DE Sean Jones. On New England's next series, the club moved to the Oiler 17 but Houston's defense stuffed the Pats on third-and-one and fourth-and-one running plays. In the second quarter, New England was forced to punt from its own one-yard line and the Oilers' return brought the ball to the Patriots' 27. Three plays later, QB Cody Carlson scrambled for a ten-yard touchdown run. The Oilers extended their halftime advantage to 14-0 on their ensuing series but it took two quarterbacks to do it. After completing a 12-yard pass to RB Lorenzo White on the third play of the 11-play march, Carlson further strained his groin that had initially been injured on his TD run. Warren Moon replaced Carlson and completed five of six passes on the drive including a seven-yard scoring toss to WR Webster Slaugh-

ter with 15 seconds left in the half. Ray Crittenden got the Pats good field position on their first second half possession with a 30-yard punt return to the Oilers' 46. QB Scott Secules' 23-yard completion to FB Kevin Turner helped lead to the Pats' TD which came on Turner's seven-yard scoring reception that sliced the Oilers' lead to 14-7. However, Houston answered with a 16-play, 85-yard drive that consumed 9:38 and ended with Moon's two-yard touchdown pass to Slaughter that made it 21-7. Moon's clutch third down throw to WR Pat Coleman (14 yds.) and a 17-yarder to Slaughter helped keep that drive alive. Early in the fourth quarter, a New England scoring threat was thwarted when S Bubba McDowell intercepted a Secules pass at the Oilers' 15-yard line. The next time that New England had the ball, Secules was picked off by Oiler CB Steve Jackson who returned the ball 22 yards for his first career TD and a 28-7 Houston lead. Following the ensuing kickoff, Secules led his team on a 12-play, 76-yard series that culminated with RB Leonard Russell's one-yard TD run. then recovered an onsides kick at the Houston 45 but Oiler S Marcus Robertson ultimately intercepted Secules at the two-yard line.

Houston	0	14	7	7	28		Hou.	N.E.
New England	0	0	7	7	14	First Downs	15	19
						Rushes-Yards	25-104	19-54
Houston—Carls	son 1	0 run	(Del (Grec	o kick)	Passing Yards	142	261
Houston-Slau						Total Yards	246	315
(Del Greco kick		•				Had QB Sacked	1-6	5-19
New England-	_ Tur	ner 7	oass f	rorn	Secules	Passes	30-22-0	40-23-3
(Sisson kick)						Punts	6-51.0	3-44.7
Houston-Slau	ghte	2 pas	s from	n Mo	oon	Furnbles/Lost	0-0	2-0
(Del Greço kiçl	o)	•				Penalties/Yards	6-61	5-48
Houston-Jack	son :	22 inte	rcept	ion i	eturn			
(Del Greco kick	c)		•			A —51,037		
New England-	-Rus	sell 1	run (S	Sisso	n kick)			

INDIVIDUAL LEADERS

RUSHING—Houston: White 20-94, Carlson 2-11, Moon 3-(-1)

New England: Russell 15-42, Secules 2-6, Turner 2-6 **PASSING**—Houston: Carlson 9-6-0, 46 yards, 0 TD; Moon 21-16-0, 102 yards, 2 TDs

New England: Secules 40-23-3, 280 yards, 1 TD

RECEIVING—Houston: Slaughter 9-57, White 6-41, Givins 4-26, Coleman 1-14, Wellrnan 1-6, R. Brown 1-4

New England: Turner 5-65, Timpson 5-52, Coates 3-68, Brisby 3-36, McMurtry 3-28, Cook 2-13, T. Brown 1-14, Russell 1-4

GAME #7 HOUSTON 28, CINCINNATI 12

HOUSTON, OCT. 24—The Houston Oilers defeated the Cincinnati Bengals 28-12 before 50,039 fans in the Astrodome. Houston opened the scoring on its second possession as QB Warren Moon led the team on a ten-play, 83-yard drive that culminated with WR Gary Wellman's nine-yard scoring reception. Wellman also had catches of 18 and 11 yards on the series. Early in the second quarter, a Moon pass was intercepted by DB Sheldon White who lateraled to CB Leonard Wheeler for an additional 24 yards. The Bengals thus began the series at the Oilers' 43 and ultimately got their touchdown on QB Jay Schroeder's eight-yard pass to WR Jeff Query (PAT wide left). Late in the half, the Bengals got the ball back, got a 26-yard run by Derrick Fenner, and took a 9-7 halftime lead on PK Doug Pelfrey's 53-yard field goal with no time left in the quarter. Midway through the third period, Pelfrey's 50-yarder gave Cincinnati a 12-7 advantage. That three-pointer was set up by Schroeder completions to Query (18 yds.) and WR Carl Pickens (21 yds.). The Oilers, though, came right back to gain a 14-12 lead as RB Lorenzo White scored on a four-yard run. The long play in the 71-yard march was Moon's 21-yard connection with WR Pat Coleman. Early in the final quarter, the Bengals advanced to the Houston eight, but on a second down play, Schroeder fumbled with DT Ray Childress recovering for the Oilers at their 16-yard line. Moon then keyed a 12-play, 84-yard series that featured an 18-yard pass to Coleman and ended with WR Haywood Jeffires' 11-yard touchdown grab that gave the Oilers a 21-12 lead. With 3:16 remaining in the game, the Bengals failed on a fourth down attempt and the Oilers assumed possession on their own 49. RB Gary Brown carried the ball on four of the ensuing drive's six plays, gaining nine, eight, eight, and the final 25 yards for a touchdown that closed out the scoring.

Cincinnati	0	9	3	0	12		Cin.	Hou.
Houston	7	õ	7	14	28	First Downs	20	24
HUUSUUI			<u> </u>			Rushes-Yards	22-97	25-125
Houston-We	llman	Q nac	e from	n Ma	on	Passing Yards	241	244
(Del Greco ki		J pus	, 1101	11110	011	Total Yards	338	369
Cincinnati—(Rnace	fron	n Sch	rneder	Had QB Sacked	4-35	1-9
(failed kick, W	,	pus	11011	i Oci	i ocuci	Passes	37-21-0	34-24-1
Cincinnati—F		53 fie	ld an	ai		Punts	4-55.0	4-46.0
Cincinnati—	•		_			Fumbles/Lost	2-2	2-1
Houston-Wh					ick)	Penalties/Yards	7-64	4-40
Houston—Jef (Del Greco kie	fires 1					A —50,039		
Houston-G.	Brown	25 ru	n (D	el Gre	eco kick)			

INDIVIDUAL LEADERS

RUSHING—Cincinnati: Green 13-47, Fenner 5-36, Schroeder 2-6, Query 1-5, Miles 1-3 Houston: White 17-63, G. Brown 4-50, Moon 3-8, Wellman 1-4

PASSING—Cincinnati: Schroeder 31-17-0, 213 yards, 1 TD; Wilhelm 6-4-0, 63 yards, 0 TD Houston: Moon 34-24-1, 253 yards, 2 TDs

RECEIVING—Cincinnati: Pickens 7-127, Query 5-45, McGee 4-36, Miles 2-49, Fenner 2-8, Green 1-11

Houston: Jeffires 7-68, Coleman 4-57, Givins 4-38, Slaughter 4-34, Wellman 3-38, White 1-11. G. Brown 1-7

GAME #8 HOUSTON 24, SEATTLE 14

HOUSTON, NOV. 7-The Houston Oilers defeated the Seattle Seahawks 24-14 before 50,447 fans at the Astrodome. The Oilers won the toss and promptly moved 79 yards in a 12-play, 6:55 drive. QB Warren Moon was seven of seven on the series including completions to WRs Ernest Givins (20 yds.) and Webster Slaughter (19 yds.) with the touchdown coming on a three-yarder to Slaughter. Later in the opening quarter, Seattle QB Rick Mirer hooked up with WR Kelvin Martin for a 53-yard TD bomb to tie the score. The Oilers took the ball back on the ensuing kickoff and drove 65 yards as Moon's 36-yard connection with Slaughter helped lead to Givins' 14-yard scoring snag (PAT failed). On Houston's initial second quarter possession, the team put together a 17-play series that culminated with PK Al Del Greco's 33-yard field goal that gave the Oilers a 16-7 advantage. Long plays in that drive included Givins' 13-yard catch and Moon's key third-and-ten 11-yard run. Following a Seahawk punt, Moon tossed a 25-yard pass to WR Pat Coleman that ultimately led to Del Greco's 51yard FG and a 19-7 Houston lead. Oiler CB Cris Dishman intercepted a Mirer pass at Houston's nine-yard line (20 yd. return) and the Oilers took over on their 29 with 66 seconds left in the half. With two Moon completions to Slaughter (22, 16 yds.), the Oilers got into position for Del Greco's 39-yard field goal with seven seconds remaining in the half. On Houston's first series of the second half, the Oilers advanced to the Seahawk 16 but Moon was intercepted in the end zone by CB Patrick Hunter. On the next play, Mirer was whistled for intentional grounding in the end zone after being pressured by Oiler LB Lamar Lathon. The resulting safety gave Houston a 24-7 lead. Late in the third quarter, the Seahawks embarked on a 14-play, 89-yard series that featured Mirer's 21yard completion to TE Ferrell Edmunds and culminated with RB Chris Warren's ten-yard TD run that closed out the scoring. With a little over two minutes remaining in the game, the Oilers moved to the Seattle three, but Moon was picked off in the end zone by S Eugene Robinson.

Seattle	7	0	0	7	14		Sea.	Hou
Houston	13	9	2	0	24	First Downs	14	26
	_					Rushes-Yards	21-84	26-11
Houston-S	laughter	3 pas	s fro	n Mo	on	Passing Yards	168	347
(Del Greco	kick)					Total Yards	252	458
Seattle-Ma	artin 53 r	ass fr	om M	lirer		Had QB Sacked	2-14	3-22
(Kasay kick) .					Passes	23-14-1	55-36-2
Houston-C	ivins 14	pass	from	Mooi	ı	Punts	5-51.4	3-35.3
(kick failed,	HRU)	•				Fumbles/Lost	0-0	2-0
Houston-D	el Greco	33 fi	eld go	oal		Penalties/Yards	9-43	7-57
Houston-D	el Greco	51 fi	eld ac	oal				
Houston-D	el Greco	39 fi	eld go	oal		A —50,447		
Houston-T	eam saf	ety (M	irer c	alled	for			

intentional grounding in end zone)
Seattle—Warren 10 run (Kasay kick)

RUSHING-Seattle: Warren 13-54, Mirer 5-23, J. Williams 2-7, Martin 1-0

Houston: G. Brown 12-60, White 11-42, Moon 3-9

PASSING—Seattle: Mirer 20-12-1, 175 yards, 1 TD; McGwire 3-2-0, 7 yards, 0 TD Houston: Moon 55-36-2, 369 yards, 2 TDs

RECEIVING—Seattle: Blades 5-44, Martin 4-85, Thomas 2-27, J. Williams 2-5, Edmunds 1-21

Houston: Slaughter 9-135, Givins 8-78, Jeffires 7-47, Duncan 5-49, Wellman 3-33 Coleman 2-30, White 2-(-3)

GAME #9 **HOUSTON 38, CINCINNATI 3**

CINCINNATI, NOV. 14—The Houston Oilers defeated the Cincinnati Bengals 38-3 before 42,347 fans at Riverfront Stadium. The victory was played in a constant driving rain storm and was the Oilers' fourth in a row. On the game's opening series, Houston drove 75 yards in 12 plays in a series that consumed 6:48. QB Warren Moon's 20-yard completion to WR Webster Slaughter was the drive's long play before Moon connected with WR Curtis Duncan for a three-yard touchdown pass. The Oilers' next scoring march began late in the first period and covered 70 yards in seven plays. RB Gary Brown, subbing for the injured Lorenzo White, carried six times for 61 of those 70 yards while also getting the TD (4 yd. run) that put Houston ahead 14-0. The Bengals were forced to punt following that score and the Oilers assumed possession at their own 20-yard line. In 4:56, Moon led the Oilers 80 yards in ten plays which included Brown's 17-yard run and a 21-yard scoring toss to WR Haywood Jeffires that gave Houston a 21-0 cushion. With 2:51 left in the half, the Oilers again got the ball back following a Cincinnati punt. Aided by Moon's 12-yard hookup with Slaughter, the Oilers extended their halftime lead to 28-0 when Moon connected on a sixyard scoring strike to Jeffires. It took the Houston defense just 59 second to force a Bengal punt on the second half's opening series. Taking over on their own 24, the Oilers marched 76 yards in nine plays as Moon's 20-yarder to Jeffires preceded Jeffires' 12-yard touchdown grab (his third of the game). When Bengal QB David Klingler fumbled at his own 28 on the first play following the ensuing kickoff, Cody Carlson replaced Moon at quarterback. Six plays later. Oiler PK Al Del Greco kicked a 39-yard field goal that put Houston ahead 38-0. With 47 seconds left in the third quarter, Cincinnati got on the board thanks to PK Doug Pelfrey's 46-yard field goal. The fourth quarter was scoreless.

Houston	7	21	10	0	38		Hou.	Cin.
Cincinnati	0	0	3	0	3	First Downs	32	9
						Rushes-Yards	37-240	22-102
Houston-Du	ncan :	3 pass	from	Moo	n	Passing Yards	222	63
(Del Greco kie	ck)	•				Total Yards	462	165
Houston-G. I	Brown	4 rui	n (Del	Grec	o kick)	Had QB Sacked	1-3	5-17
Houston—Jeff						Passes	37-23-2	28-8-0
(Del Greco kio						Punts	2-36.5	6-46.7
Houston-Jeff	ires 6	pass	from i	Moor	1	Fumbles/Lost	3-2	2-2
(Del Greco kid		•				Penalties/Yards	4-30	8-66
Houston—Jeff	ìres 1	2 pas	s from	Mod	חי			
(Del Greco kid	ck)					A —42,347		
Houston—Del	Grec	o 39 f	ield go	oal				
Cincinnati—P	elfrey	46 fie	ld goa	al				

INDIVIDUAL LEADERS

RUSHING-Houston: G. Brown 26-166, Tillman 7-57, Maston 1-10, Carlson 2-6, Coleman 1-1

Cincinnati: Klingler 4-49, Miles 14-39, Bail 2-14, Green 1-0, Schroeder 1-0 PASSING—Houston: Moon 31-23-0, 225 yards, 4 TDs; Carlson 6-0-2, 0 yards, 0 TD Cincinnati: Schroeder 11-4-0, 46 yards, 0 TD; Klingler 17-4-0, 34 yards, 0 TD

RECEIVING-Houston: Slaughter 8-77, Jeffires 7-81, Givins 5-47, G. Brown 1-9, Wellman 1-8, Duncan 1-3

Cincinnati: Query 2-30, Thompson 2-5, Ball 1-24, Pickens 1-11, Miles 1-5,

Thomason 1-5

GAME #10 HOUSTON 27, CLEVELAND 20

CLEVELAND, NOV. 21-The Houston Oilers defeated the Cleveland Browns 27-20 before 71,668 fans at Cleveland Stadium. The win was the Oilers' fifth in a row. The first quarter of the game produced five turnovers (three by Houston) and only three points. Those came when Cleveland PK Matt Stover kicked a 21-yard field goal that was set up by QB Todd Philcox's 36-yard completion to WR Mark Carrier. The Oilers' defense averted another score on the Browns' next series when S Marcus Robertson picked off a Philcox pass seven yards deep in the end zone and returned it 69 yards. Houston did not get any first quarter points despite being at the Browns' 20 and nine-yard lines. The Oilers' initial second quarter series produced a 76-yard drive that included QB Warren Moon's 29-yard connection with WR Curtis Duncan and culminated with RB Gary Brown's 11-yard TD run. Two plays after the ensuing kickoff, Oiler CB Cris Dishman intercepted a Philcox pass and returned the ball 30 yards to the Browns' five-yard line. One play later, Moon hit Duncan with a four-yard TD pass that gave the Oilers a 14-3 lead. When Houston got the ball back, Moon was intercepted by S Eric Turner who brought the ball back to the Oiler 17. The Browns then trimmed their deficit to 14-10 when Philcox threw a 13-yard touchdown strike to RB Eric Metcalf. Houston had a chance to extend its lead shortly before halftime but PK Al Del Greco missed a 34-yard field goal attempt. The Oilers began the second half with a mammoth 18-play drive that consumed 8:09. After earning a first down at the Browns' five-yard line, Houston was unable to score a TD and settled for Del Greco's 28-yard FG and a 17-10 advantage. Late in the third quarter, the Oilers embarked on a 15-play, 80-yard march that included eight Brown runs (15-yarder on third-and-12) plus a Brown reception. The TD that gave Houston a 24-10 lead came on Moon's four-yard run on a broken play. Three plays later, Houston's Bubba McDowell blocked a Brian Hansen punt with the Oilers taking over on the Cleveland 17. Three plays netted five yards and Del Greco booted a 30-yard field goal to make it 27-10. The Browns came right back with a 78-yard scoring series that included Philcox's 28-yard completion to TE Brian Kinchen and ended with Carrier's 24yard TD grab. With two minutes left in the game, a short Houston punt (24 yds.) gave the Browns the ball at the Oilers' 39-yard line. Cleveland then got into position for Stover's 44-yard field goal that made it 27-20 but the Browns' ensuing onsides kick was recovered by Houston's Scott Kozak.

Cleveland	3	7	Ô	10	20		First Downs	25	20
CICTCIUIG				-10			Rushes-Yards	39-202	16-49
Cleveland—S	tover 2	1 fiel	d do	al			Passing Yards	182	300
Houston—G.					eco ki	ick)	Total Yards	384	349
Houston-Du						,	Had QB Sacked	1-5	2-16
(Del Greco ki		Puo					Passes	40-19-2	47-22-4
Cleveland—	. ,	13 pa	ss fr	om P	hilcox	,	Punts	4-32.5	6-39.2
(Stover kick)	.o.ca.,	,					Fumbles/Lost	4-2	1-1
Houston-De	l Greco	28 fi	eld c	oal			Penalties/Yards	9-75	4-32
Houston-Mo	on 4 n	ın (D	el Gr	eco k	ick)				
Houston-De	1 Greco	30 fi	eld g	oal			A —71,668		
Cleveland—C	Camier :	24 pa	ss fro	om Pl	nilcox				

Hon.

Clev.

INDIVIDUAL LEADERS

RUSHING—Houston: G. Brown 34-194, Moon 4-6, Givins 1-2 Cleveland: Vardell 13-48, Hoard 2-9, Carrier 1-(-8) PASSING—Houston: Moon 40-19-2, 187 yards, 1 TD Cleveland: Philcox 47-22-4, 316 yards, 2 TDs

14

Houston

(Stover kick)

Cleveland-Stover 44 field goal

3 10

RECEIVING—Houston: Duncan 7-67, Jeffires 5-52, Slaughter 5-40, G. Brown 2-28 Cleveland: Carrier 7-123, Kinchen 5-73, M. Jackson 4-64, Rowe 3-37, Metcalf 2-17, Hoard 1-2

GAME #11 HOUSTON 23, PITTSBURGH 3

HOUSTON, NOV. 28—The Houston Oilers defeated the Pittsburgh Steelers 23-3 before 61,238 fans at the Astrodome. The victory was Houston's sixth in a row and moved the Oilers into sole possession of first place in the AFC's Central Division. After a scoreless first quarter, Houston jumped out to a 3-0 lead on PK AI Del Greco's 43-yard field goal. The long play in that ten-play drive was QB Warren Moon's 16-yard run. Later in the second period, the Steelers tied it on

PK Gary Anderson's 42-yard FG that was set up by a 24-yard pass interference penalty and QB Neil O'Donnell's 27-yard run. The Oilers took over following the ensuing kickoff with 2:23 left in the half and moved 79 yards in nine plays with the touchdown coming on RB Gary Brown's three-yard run. That scoring series featured three Moon completions to WR Ernest Givins of 25, 24, and 18 yards. Pittsburgh then earned a first down at the Oilers' 40-yard line with 34 seconds left in the half but Houston's defense prevented any score. On the fifth play of the second half, Moon and WR Haywood Jeffires hooked up on a 66-yard scoring pass that expanded the Oilers' lead to 17-3. Midway through the third quarter, Houston S Bubba McDowell intercepted a Mike Tomczak pass and returned the ball 13 yards to the Steeler 47. Moon's 17-yard pass to WR Webster Slaughter was the Oilers' long play before Del Greco made it 20-3 with a 21-yard threepointer. Early in the fourth quarter, Houston had a fourth-and-one from Pittsburgh's 29 but a busted play resulted in no gain. On the Oilers' next series, they advanced to the Steelers' three-yard line but Moon was ultimately picked off by CB D.J. Johnson. However, on the very next play, Tomczak was intercepted by Houston CB Cris Dishman, thus giving the Oilers possession at Pittsburgh's 20. Three plays later, Del Greco's third field goal of the game (from 28 yards) gave the Oilers their final margin of victory. The Oilers ended the night on the Steelers' five-yard line but Moon knelt down on the game's final two snaps.

Pittsburgh Houston	0	3 10	0 10	0	3 23	First Downs	Pitt. 18	Hou. 20
Houston—Del Pittsburgh—/ Houston—G. Houston—Jef (Del Greco kie	Ander: Brown fires 6 ck)	son 43 n 3 rui 6 pas	2 field n (Del s from	goal Gred Mod	o kick	Rushes-Yards Passing Yards Total Yards Had QB Sacked Passes Punts Fumbles/Lost	17-65 169 234 6-45 39-21-2 6-45.0 2-2	30-125 266 391 3-29 34-21-1 5-46.6 2-0
Houston—Del Houston—Del						Penalties/Yards	12-88	12-134

A-61,238

INDIVIDUAL LEADERS

-Pittsburgh: Thompson 15-31, O'Donnell 1-27, Hoge 1-7 Houston: G. Brown 19-79, Tillman 1-34, Moon 10-12

PASSING—Pittsburgh: O'Donnell 26-13-0, 153 yards, 0 TD;

Tomczak 13-8-2, 61 yards, 0 TD

Houston: Moon 34-21-1, 295 yards, 1 TD

RECEIVING—Pittsburgh: Graham 8-102, E. Mills 6-86, Green 3-15, Hoge 1-5, Cooper 1-3 Stone 1-3, Thompson 1-0

Houston: Jeffires 7-139, Givins 5-86, Duncan 4-22, Slaughter 3-38, G. Brown 2-10

GAME #12 HOUSTON 33, ATLANTA 17

HOUSTON, DEC. 5-The Houston Oilers defeated the Atlanta Falcons 33-17 before 58,186 fans at the Astrodome. The win was Houston's seventh in a row and helped the Oilers maintain sole possession of first place in the AFC's Central Division. The game's first points came midway through the opening quarter when PK Al Del Greco kicked a 52-yard field goal that was set up by QB Warren Moon's 23-yard completion to WR Ernest Givins. Later in the quarter, on a third down play at the Oilers' five-yard line, Houston CB Steve Jackson made perhaps the play of the game when he wrestled the ball away from Atlanta WR Andre Rison in the end zone for an interception. The Oilers extended their lead to 6-0 in the second period when a pair of receptions by RB Gary Brown (25, 16 yds.) helped lead to Del Greco's 43-yard FG. However, on the Falcons' next possession, they moved 80 yards in nine plays and took a 7-6 halftime lead on QB Bobby Hebert's nine-yard scoring pass to WR Mike Pritchard. Del Greco was short on a 56-yard field goal try on the half's final play. On the second half's opening series, Houston got into position for a 52-yard FG attempt by Del Greco but it was wide right. Taking over on the Houston 35, Atlanta took nine plays to expand its lead to 14-6 as Hebert connected with Rison on a six-yard TD toss. Long plays in that drive included Hebert's 31-yard pass to RB Erric Pegram plus his 26-yard hookup with Pritchard. On the first play following the ensuing kickoff, Moon threw a 42-yard pass to Givins. Two plays later, Moon and WR Webster Slaughter combined for a 25-yard touchdown play to narrow Houston's deficit to 14-13. On the Oilers' next series, WR Haywood Jeffires caught a pass at the Falcons' one-yard line and attempted to extend the ball over the goal line as he was being tackled. The officials ruled it a fumble and Atlanta assumed possession on Houston's 10 following a Falcon unsportsmanlike conduct penalty. Two plays later, Hebert was sacked by Oiler DE William Fuller,

forcing a fumble that was recovered in the end zone by DT Ray Childress for a touchdown that gave Houston a 20-14 lead. On the second play of the fourth quarter, Jackson racked up his second interception of the game and his 16-yard return gave the Oilers the ball at the Falcon nine-yard line. Three plays later, Del Greco's 21-yard three-pointer gave the Oilers a 23-14 advantage. One play after the Oilers' kickoff, Hebert was picked off by CB Cris Dishman who returned the ball 20 yards to the Falcons' 22. Givins' ten-yard reception was the long play before Brown put the Oilers up 30-14 with a one-yard TD dive. With about four minutes left in the game, Atlanta PK Norm Johnson booted a 30-yard field goal. However, Houston got those points back on its next possession as Del Greco kicked a 36-yard FQ after the Oilers recovered an onsides kick.

Atlanta	0	7	7	3	17		Atl.	Ho
Houston	3	3	14	13	33	First Downs	25	1
						Rushes-Yards	12-37	22-5
Houston-Del	Greco	52 f	ield a	oa!		Passing Yards	296	33
Houston-Del						Total Yards	333	38
Atlanta—Prito			_		ert	Had QB Sacked	3-21	2
(Johnson kick		r				Passes	52-30-6	42-24
Atlanta—Riso	•	ss fro	m He	bert		Punts	3-51.7	1-45
(Johnson kick						Fumbles/Lost	3-1	5
Houston—Sla		25 p	ass fr	om M	loon	Penalties/Yards	9-88	10-7
(Del Greco kid	:k)	•						
Houston-Chi	ldress	fumb	ole rec	oven	/ in	A —58,186		

INDIVIDUAL LEADERS

RUSHING—Atlanta: Pegram 11-27, Hebert 1-10 Houston: G. Brown 16-45, Moon 5-4, Givins 1-3 PASSING—Atlanta: Hebert 52-30-6, 317 yards, 2 TDs

end zone (Del Greco kick)

Houston—Del Greco 21 field goal

Houston—G. Brown 1 run (Del Greco kick)

Atlanta—Johnson 30 field goal

Houston—Del Greco 36 field goal

Houston: Moon 42-24-0, 342 yards, 1 TD **RECEIVING**—Atlanta: Haynes 8-55, Pegram 6-94, Rison 6-76, Pritchard 6-60, Hill 4-32 Houston: Slaughter 8-108, Givins 5-89, Wellman 4-53, Duncan 3-28, G. Brown 2-41, Jeffires 2-23

GAME #13 HOUSTON 19, CLEVELAND 17

HOUSTON, DEC. 12—The Houston Oilers defeated the Cleveland Browns 19-17 before 58,720 fans at the Astrodome. The victory was Houston's eighth in a row. The Browns opened the game's scoring on their first offensive play as QB Vinny Testaverde completed a short pass to RB Eric Metcalf who turned it into a 49-yard scoring play. On Houston's next series, the team failed to convert a fourth-and-one play and the Browns took over on their own 42-yard line. Five plays later, PK Matt Stover converted a 53-yard field goal that gave Cleveland a 10-0 lead. Following the ensuing kickoff, the Oilers drove 70 yards in ten plays as QB Warren Moon had two key completions to WR Webster Slaughter of 20 and 27 yards. Houston eventually had to settle for PK Al Del Greco's 27-yard field goal after RB Gary Brown's TD run was disallowed due to an illegal motion penalty. Late in the first quarter, the Oilers embarked on a drive that featured WR Haywood Jeffires' 20-yard reception (plus a 15-yard personal foul on Cleveland) and ended with Del Greco's 48-yard FG that closed Houston's deficit to 10-6. The Browns' next series began on their 20 but the Oiler defense pinned them back to the three. Brian Hansen's punt and Willie Drewrey's ten-yard return set the Oilers up at Cleveland's 28. Runs by Brown of 12 and 11 yards helped lead to Moon's four-yard touchdown toss to RB Spencer Tillman which gave Houston a 13-10 lead. On the Browns' first play following the kickoff, Houston S Marcus Robertson forced a fumble by Cleveland TE Brian Kinchen that was recovered by LB Wilber Marshall at the Browns' 32. Three plays later, Del Greco's 49-yard three-pointer extended Houston's lead to 16-10. On the half's final play, Metcalf was tackled at the Oilers' three-yard line but time expired before the Browns could run another play. Following a Houston punt, Cleveland's second series of the second half began on its own 49. Metcalf's 29-yard run preceded Testaverde's 28-yard TD pass to WR Mark Carrier that put the Browns on top 17-16. Late in the third period, Stover missed a 46-yard field goal try. The Browns' initial possession of the fourth quarter ended when Houston CB Cris Dishman intercepted a Testaverde pass at Cleveland' 39-yard line. When the Oilers couldn't convert a third-and-two from the Browns' five, Del Greco booted his fourth field goal of the game from 25 yards out to put Houston ahead 19-17. Twenty-five of that drive's 32 yards came on defensive penalties

on Cleveland CB Terry Taylor. When the Browns next series stalled at the Houston 38, Stover tried a 56-yard field goal but it was wide right. The Oilers then assumed possession with 3:35 left and were able to run out the clock.

Cleveland	10	0	7	0	17		Clev.	Hou.
Houston	3	13	0	3	19	First Downs	19	18
						Rushes-Yards	27-105	28-128
Cleveland—/	Metcalf	49 pa	ss fro	m Te	estaverde	Passing Yards	305	129
(Stover kick)						Total Yards	410	257
Cleveland—S	Stover	53 fiel	d aoa	ıI		Had QB Sacked	2-14	4-26
Houston-De						Passes	38-19-2	28-13-1
Houston-De						Punts	3-42.3	4-47.0
Houston—Til			_		п	Fumbles/Lost	2-1	3-0
(Del Greco ki		r puso		. 100		Penalties/Yards	11-100	10-62
Houston—De Cleveland—C					staverde	A —58,720		

(Stover kick) **Houston**—Del Greco 25 field goal

INDIVIDUAL LEADERS

RUSHING—Cleveland: Metcalf 18-82, Mack 4-16, Vardell 3-7, Hoard 2-0

Houston: G. Brown 23-109, Moon 5-19

PASSING—Cleveland: Testaverde 37-19-2, 319 yards, 2 TDs; Hoard 1-0-0, 0 yards, 0 TD Houston: Moon 28-13-1, 155 yards, 1 TD

RECEIVING—Cleveland: Metcalf 5-101, Kinchen 5-47, Carrier 3-45, McCardell 2-55

M. Jackson 2-52, Hoard 2-19

Houston: Givins 5-54, Jeffires 3-37, Slaughter 2-47, Wellman 1-11, Tillman 1-4,

G. Brown 1-2

GAME #14 HOUSTON 26, PITTSBURGH 17

PITTSBURGH, DEC. 19—The Houston Oilers defeated the Pittsburgh Steelers 26-17 before 57,592 fans at Three Rivers Stadium. The win was Houston's ninth in a row and allowed the Oilers to clinch the AFC Central Division championship. In the game's first five minutes, the Oilers jumped out to a 14-0 lead. On its opening possession, Houston moved 80 yards in eight plays as QB Warren Moon's 17-yard hookup with WR Ernest Givins was the long play before Moon and RB Gary Brown teamed up on a 38-yard screen pass for a TD. Two plays after the ensuing kickoff, Pittsburgh QB Neil O'Donnell was intercepted by Houston S Bo Orlando who returned the ball 38 yards for a touchdown. On the Oilers' next series, PK Al Del Greco was wide right on a 41-yard field goal attempt. When Houston reassumed possession, the Oilers traveled to the Steelers' 17-yard line thanks to a 17-yard Givins reception but the drive stalled and Del Greco extended the Oilers' lead to 17-0 with a 34-yard field goal. Following a Pittsburgh punt, the Oilers got the ball at their own 48. Brown's 26-yard run helped Houston get to the Steeler five where Del Greco eventually booted a 22yard FG to make it 20-0. Pittsburgh's next series featured O'Donnell's 42-yard pass to WR Jeff Graham that led to PK Gary Anderson's 26-yard field goal and accounted for the 20-3 halftime score. Midway through the third period, Houston DT Glenn Montgomery recovered a fumble by TE Adrian Cooper at Pittsburgh's 40-yard line. The Oilers gained 24 yards to the Steeler 16 before Del Greco made the score 23-3 with a 33-yard three-pointer. When Pittsburgh got the ball back, O'Donnell's 30-yard connection with WR Ernie Mills preceded TE Eric Green's 36-yard touchdown catch that trimmed the Steelers' deficit to 23-10. Early in the fourth quarter, a short Steeler punt gave the Oilers the ball at the Pittsburgh 42. WR Gary Wellman's 28-yard reception helped Houston move to the three-yard line but the Oilers again had to settle for a Del Greco field goal (21 yards). Pittsburgh closed out the scoring when Graham's 37-yard snag helped lead to RB Merril Hoge's five-yard touchdown run. The Steelers recovered the ensuing onsides kick but could not score.

Houston	14	6	3	3	26		Hou.	Pitt.
Pittsburgh	0	3	7	7	17	First Downs	20	21
						Rushes-Yards	25-117	18-38
Houston-G.	Brown	38 pa	ss fro	m N	loon	Passing Yards	266	347
(Del Greco ki						Total Yards	383	385
Houston-Orl		88 inte	ercent	ion r	eturn	Had QB Sacked	1-2	6-53
(Del Greco ki						Passes	38-19-0	57-24-2
Houston-De		34 fi	eld a	al		Punts	4-45.8	7-39.9
Houston-De						Fumbles/Lost	2-2	3-1
Pittsburgh-						Penalties/Yards	6-62	5-32
Houston-De								
Pittsburgh—	E. Gree				O'Donnell	A —57,592		

RUSHING-Houston: G. Brown 20-100, Moon 5-17

Pittsburgh: Thompson 13-19, Stone 1-11, Hoge 2-5, Tomczak 1-2, O'Donnell 1-1 PASSING—Houston: Moon 38-19-0, 268 yards, 1 TD

Pittsburgh: O'Donnell 37-15-1, 256 yards, 1 TD; Tomczak 20-9-1, 144 yards, 0 TD

RECEIVING—Houston: Givins 5-71, G. Brown 4-80, Wellman 4-59, Duncan 3-27, Jeffires 2-10, Slaughter 1-21

Pittsburgh: Graham 7-192, E. Green 6-92, Thompson 3-14, Mills 2-39, Hastings 2-32, Hoge 2-25, Cooper 2-6

Houston—Del Greco 21 field goal **Pittsburgh**—Hoge 5 run (Anderson kick)

GAME #15 HOUSTON 10, SAN FRANCISCO 7

SAN FRANCISCO, DEC. 25—The Houston Oilers defeated the San Francisco 49ers 10-7 before 61,744 fans at Candlestick Park. The victory was Houston's tenth in a row and helped to allow the AFC Central Division champion Oilers to clinch a first round bye in the playoffs. The first quarter of Saturday's Christmas Day affair was scoreless although San Francisco PK Mike Cofer missed a 47-yard field goal and 49er QB Steve Young was intercepted in the end zone by CB Steve Jackson. Houston broke out on top early in the second quarter as RB Gary Brown's 20-yard run and WR Gary Wellman's 44-yard catch helped set up PK Al Del Greco's 24-yard field goal. Four plays later, Oiler S Blaine Bishop sacked Young, forcing a fumble which Bishop recovered at the 49ers' 18-yard line. Two plays later, QB Warren Moon tossed a seven-yard touchdown pass to WR Ernest Givins to give the Oilers a 10-0 lead. On San Francisco's next possession, the 49ers advanced to the Oilers' 19 but Young was again picked off in the end zone, this time by CB Cris Dishman. Houston then appeared headed for more points, driving to the 49ers' 35-yard line before Moon was intercepted by CB Don Griffin. On the Oilers' opening second half possession, the club advanced to San Francisco's 36 but Moon was picked off by CB Mike McGruder at the 49ers' 15-yard line. The 49ers then had a chance to slice into the Houston lead but Cofer's 24-yard field goal attempt was blocked by Oiler LB Eddie Robinson. Following an Oiler punt, Steve Bono replaced Young with 3:33 left in the third quarter and promptly led the 49ers on a 12play, 73-yard march. Bono's 15-yard pass to RB Amp Lee was the long play before Lee scored a TD on an eight-yard run with 12:11 remaining in the game. After both teams exchanged punts, the Oilers reassumed possession with 6:41 remaining in the game and Cody Carlson replacing the injured Moon (rib) at quarterback. Houston was able to run out the clock as Carlson completed all three of his passes including a second-and-21 (from the Oilers' nine) toss to Wellman for 24 yards and a third-and-four completion to WR Haywood Jeffires for ten yards. During that clock-killing drive, Brown carried the ball four times for 36 yards.

Houston	0	10	0	0	10		Hou.	S.F.
San Francisco	0	0	0	7	7	First Downs	16	20
						Rushes-Yards	23-116	23-90
Houston-Del C	ìrec	o 24 fi	eld a	oal		Passing Yards	195	247
Houston—Givin:						Total Yards	311	337
(Del Greco kick						Had QB Sacked	3-9	2-10
San Francisco-		e 8 ru	n (Co	fer ki	ick)	Passes	29-14-3	42-26-2
			, ,		,	Punts	4-44.3	4-40.0
						Fumbles/Lost	0-0	1-1
						Penalties/Vards	6-34	1_5

A-61,744

RUSHING—Houston: G. Brown 19-114, Moon 1-5, Carlson 3-(-3) San Francisco: Lee 17-66, Young 5-20, Rathman 1-4

PASSING—Houston: Moon 26-11-3, 158 yards, 1 TD; Carlson 3-3-0, 46 yards, 0 TD
San Francisco: Young 29-15-2, 178 yards, 0 TD; Bono 13-11-0, 79 yards, 0 TD

RECEIVING—Houston: Wellman 4-82, Givins 4-35, Jeffires 3-30, Duncan 2-37, G. Brown 1-20

San Francisco: Rice 10-83, Lee 5-45, Taylor 3-40, Rathman 3-37, B. Jones 3-17, Turner 1-21, Beach 1-14

GAME #16 HOUSTON 24, NEW YORK JETS 0

HOUSTON, JAN. 2-The Houston Oilers defeated the New York Jets 24-0 before 61,040 fans in the Astrodome. The win was the Oilers' franchise-record 11th in a row as they established a team mark for victories in a season (12). Houston got on the scoreboard on its first series as QB Cody Carlson directed a 16-play, 83-yard drive that ended with his 22-yard touchdown pass to WR Ernest Midway through the second quarter, the Oilers embarked on another lenghthy march, moving 80 yards in 12 plays including four completions to WR Gary Wellman. The TD that put Houston ahead 14-0 came on Carlson's eightyard hookup with RB Gary Brown. With 24 seconds left in the first half, the Jets recovered a fumble at the Oilers' 18-yard line but were unable to score. The Oilers extended their advantage to 17-0 on the third period's opening series as Wellman's 22-yard snag helped set up PK Al Del Greco's 38-yard field goal. Houston had a chance to extend its lead early in the fourth quarter but Carlson was intercepted by Jets' S Brian Washington at the New York six. With 9:52 left in the game, third-string QB Bucky Richardson took the Oilers 88 yards in nine plays as his 34-yard completion to Givins preceded Brown's 16-yard scoring run. The Oilers then held New York on its final possession to cement their second shutout of the season.

New York	0	0	0	0	- 0		N.Y.	Hou.
Houston	7	7	3	7	24	First Downs	9	25
AIGUSTOIL	-	-	100	-	4.7	Rushes-Yards	17-54	29-108
Houston-Gi	rine 22	nace	from	Carlo	on	Passing Yards	1.10	255
(Del Greco ki		puss	11 (311)	Curra	SOLI	Total Yards	164	363
Houston-G.		8 nas	e Im	n Ca	rlenn	Had QB Sacked	6-34	6-47
(Del Greco ki		o pas	a ii ci	11 00	113011	Passes	30-13-1	42-26-1
Houston-De		38.6	ald en	lac		Punts	7-47.1	4-46,5
Houston-G.					en kick)	Fumbles/Lost	4-1	3-1
nouston—d.	DIOWII	10 10	III (IDC	i die	co meny	Penalties/Yards	4-17	13-97

A-61,040

INDIVIDUAL LEADERS

RUSHING—New York: Johnson 12-42, Baxter 2-11, Esiason 2-4, Thomas 1-(-3) Houston: G. Brown 22-85, Carlson 4-11, Richardson 2-9, Tillman 1-3

PASSING—New York: Esiason 26-11-1, 119 yards, 0 TD; Nagle 4-2-0, 25 yards, 0 TD Houston: Carlson 38-23-1, 247 yards, 2 TDs; Richardson 4-3-0, 55 yards, 0 TD

RECEIVING—New York: Mathis 4-38, Johnson 4-27, Carpenter 2-25, Mitchell 1-42,

Burkett 1-9, Baxter 1-3

Houston: Wellman 8-106, G. Brown 7-43, Duncan 5-50, Givins 3-63, Coleman 2-28,



PLAYOFF SUMMARIES

OILERS IN THE POST-SEASON (9-13)

	_				,
	DATE	OPPONENT	W/L	SCORE	ATT.
+	January 1, 1961	L.A. CHARGERS	W	24-16	32,183
+	December 24, 1961	at San Diego	W	10-3	29,556
+	December 23, 1962	DALLAS	L	17-20 (OT)	37,981
+	December 31, 1967	at Oakland	L	7-40	53,330
**	December 21, 1969	at Oakland	L	7-56	53,539
***	December 24, 1978	at Miami	W	17-9	70,036
**	December 31, 1978	at New England	W	31-14	61,297
*	January 7, 1979	at Pittsburgh	L	5-34	49.417
***	December 23, 1979	DENVER	W	13-7	48,776
**	December 29, 1979	at San Diego	W	17-14	51,192
*	January 6, 1980	at Pittsburgh	L	13-27	50,475
***	December 28, 1980	at Oakland	L	7-27	52,762
***	January 3, 1988	SEATTLE	W	23-20 (OT)	49,622
**	January 10, 1988	at Denver	L	10-34	75,968
***	December 24, 1988	at Cleveland	W	24-23	74,977
**	January 1, 1989	at Buffalo	Ĺ	10-17	79,532
***	December 31, 1989	PITTSBURGH	L	23-26 (OT)	58,306
***	January 6, 1991	at Cincinnati	Ī.	14-41	60,012
***	December 29, 1991	N.Y. JETS	w	17-10	61,485
**	January 4, 1992	at Denver	Ĺ	24-26	75,301
***	January 3, 1993	at Buffalo	ĩ	38-41 (OT)	75,141
**	January 16, 1994	KANSAS CITY	Ĺ	20-28	64,011

- AFL Championship Game AFC Championship Game
- AFL/AFC Divisional Playoff Game
- AFC Wild Card Playoff Game

AFL CHAMPIONSHIP GAME — 1960 **HOUSTON 24, LOS ANGELES CHARGERS 16**

Jeppesen Stadium, Houston — January 1, 1961 _

Los Angeles 6 3 7 0 16		L.A.
Houston 0 10 7 7 24	First Downs	21
	Rushes-Yards	33-162
Los Angeles—Agajanian 38 field goal	Passing Yards	171
Los Angeles—Agajanian 22 field goal	Total Yards	333
Houston—Smith 17 pass from Blanda	Had QB Sacked	3-28
(Blanda kick)	Passes	41-21-2
Houston—Blanda 18 field goal	Punts	4-41.0
Los Angeles—Agajanian 27 field goal	Fumbles/Lost	2-0
Houston—Groman 7 pass from Blanda	Penalties/Yards	3-15
(Blanda kick)	A —32 183	

Los Angeles -Lowe 2 run (Agajanian kick) Houston—Cannon 88 pass from Blanda (Blanda kick)

INDIVIDUAL LEADERS

RUSHING—Los Angeles: Lowe 21-165, Ferguson 4-11, Kemp 6-(-9), Ford 2-(-5) Houston: Cannon 18-50, Smith 19-45, Hall 3-5 PASSING—Los Angeles: Kemp 41-21-2, 171 yards, 0 TD Houston: Blanda 31-16-0, 301 yards, 3 TDs; Cannon 1-0-0, 0 yards, 0 TD

RECEIVING-Los Angeles: Norton 6-55, Womble 6-29, Kocourek 3-57, Lowe 3-5 Houston: Smith 5-52, Hennigan 4-71, Cannon 3-128, Groman 3-37

AFL CHAMPIONSHIP GAME — 1961 **HOUSTON 10, SAN DIEGO CHARGERS 3**

Balboa Stadium, San Diego — December 24, 1961

Houston	0	3	7	0	10		Hou.	S.D.
San Diego	0	0	0	3	3	First Downs	18	15
						Rushes-Yards	33-96	19-92
Houston-Bla	nda 46	5 field	goal			Passing Yards	160	177
Houston-Car				n Bla	nda	Total Yards	256	269
(Blanda kick)		•				Had QB Sacked	0-0	6-49
San Diego-E	Blair 12	? field	goal			Passes	41-18-6	32-17-4
•			3			Punts	4-41.5	6-33.3
						Fumbles/Lost	5-1	2-2
						Penalties/Yards	5-68	10-106

A-29,556

RUSHING-Houston: Tolar 16-52, Cannon 15-48, Blanda 2-(-4)

San Diego: Roberson 8-37, Lowe 5-30, Kemp 3-18, Lincoln 3-7

PASSING—Houston: Blanda 40-18-5, 160 yards, 1 TD; Groman 1-0-1, 0 yards, 0 TD San Diego: Kemp 32-17-4, 226 yards, 0 TD

RECEIVING—Houston: Cannon 5-53, Hennigan 5-43, Groman 3-32, Dewveall 2-10 San Diego: Kocourek 7-123, Norton 3-48, Flowers 2-17, Roberson 1-11

AFL CHAMPIONSHIP GAME — 1962 **DALLAS 20, HOUSTON 17 (Overtime)**

Jeppesen Stadium, Houston — December 23, 1962

Dallas	3	14	0	0	3	20		Dal.	Hou.
Houston	õ	0	7	10	ō	17	First Downs	19	21
MOUSCOL			- '	10			Rushes-Yards	54-199	30-98
Dallas-B	.ook	or 16	fald a	leor			Passing Yards	38	261
Dallas—H					12116	nn.	Total Yards	237	359
(Brooker			1055 1	IOIII L	aws	JI 1	Had QB Sacked	6-50	0-0
Dallas-H	,		- /B-	ookar	kiok)		Passes	14-9-0	46-23-5
Houston-							Punts	8-31.2	3-39.3
(Blanda k		yvean	ין כו	255 H C)III D	ailua	Fumbles/Lost	2-1	0-0
Houston-		-4-3	1 Sale	1 2021			Penalties/Yards	6-42	6-50
Houston-					KICK)		A 37,981		

INDIVIDUAL LEADERS

RUSHING—Dalias: Spikes 11-77, McClinton 24-70, Haynes 14-26, Dawson 5-26

Houston: Tolar 17-58, Cannon 11-37, Smith 2-3 PASSING-Dallas: Dawson 14-9-0, 88 yards, 1 TD

Dallas-Brooker 25 field goal

Houston: Blanda 46-23-5, 261 yards, 1 TD RECEIVING-Dallas: Haynes 3-45, Spikes 2-24, Arbanas 2-21, McClinton 1-4 Houston: Dewveall 6-95, Cannon 6-54, McLeod 5-70, Hennigan 3-39

AFL CHAMPIONSHIP GAME — 1967 OAKLAND 40, HOUSTON 7

Alameda County Coliseum, Oakland — December 31, 1967

n		7	7		Hou.	Oak.
-	_	13	ΔÚ	First Downs	11	18
14	10	_15	40	Rushes-Yards	22-38	48-263
7 6.1.				Passing Yards	108	101
			1.1	Total Yards	146	364
			κ)	Had QB Sacked	3-34	1-10
	ass II	om		Passes 35-15-1		26-10-0
	(DI		1-2-1-5	Punts	11-38.6	4-44.3
			KICK)		4-2	0-0
				Penalties/Yards	7-45	4-69
pass	from	Beatl	nard	A —53,330		
	run (k 17 p kick) a 1 ru 0 field 2 field	7 field goal run (Bland k 17 pass fr kick) a 1 run (Bla 0 field goal 2 field goal	14 10 13 7 field goal run (Blanda kick t 17 pass from kick) a 1 run (Blanda 0 field goal 2 field goal	7 field goal run (Blanda kick) k 17 pass from kick) a 1 run (Blanda kick) 0 field goal	14 10 13 40 7 field goal run (Blanda kick) k 17 pass from kick) a 1 run (Blanda kick) C field goal 2 field goal 3 first Downs Rushes-Yards Passing Yards Total Yards Had QB Sacked Passes Funtles-YLost Fumbles-YLost Penalties-Yards	14 10 13 40 First Downs 11

Oakland—Blanda 36 field goal
Oakland—Miller 12 pass from Lamonica

(Blanda kick)

INDIVIDUAL LEADERS

RUSHING-Houston: Granger 14-19, Campbell 6-15, Blanks 1-6, Beathard 1-(-2) Oakland: Dixon 21-144, Banaszak 15-116, Lamonica 5-22, Hagberg 2-(-1)

PASSING-Houston: Beathard 35-15-1, 142 yards, 1 TD

Oakland: Lamonica 24-10-0, 111 yards, 2 TDs; Blanda 2-0-0, 0 yards, 0 TD

RECEIVING—Houston: Frazier 7-81, Reed 4-60, Campbell 2-5, Taylor 1-6 Oakland: Miller 3-32, Cannon 2-31, Biletnikoff 2-19, Kocourek 1-17

AFL PLAYOFF GAME — 1969 **OAKLAND 56, HOUSTON 7**

Alameda County Coliseum, Oakland — December 21, 1969

		-						
Houston	0	0	0	7	7		Hou.	Oak.
Oakland	28	7	14	7	56	First Downs	14	17
Cariana					30	Rushes-Yards	19-28	37-110
Oakland—E	2 ilotnikof	¥ 12.	sace fr	nm		Passing Yards	169	302
Lamonica)a33 II	OIII		Total Yards	197	412
Oakland—/			toroor	tion	rati im	Had QB Sacked	6-40	1-7
(Blanda kic		J / III	tercep	иоп	etuili	Passes	46-18-3	22-14-3
		24.5	6			Punts	11-41.4	5-42.0
Oakland—S			a55 II)111		Fumbles/Lost	3-2	3-1
Lamonica			6			Penalties/Yards	3-48	7-63
Oakland—			oass n	om		r cridicad raras		
Lamonica ((Blanda l	ack)						

A-53,539

Oakland-Smith 60 pass from Lamonica (Blanda kick)

Oakland-Sherman 23 pass from Lamonica (Blanda kick)

Oakland—Cannon 3 pass from Lamonica

(Blanda kick)

Houston-Reed 8 pass from Beathard

(Gerela kick)

Oakland-Hubbard 4 run (Blanda kick)

INDIVIDUAL LEADERS

RUSHING-Houston: Granger 14-29, LeVias 1-4, Campbell 1-0, Beathard 3-(-5) Oakland: Dixon 13-48, Todd 8-31, Hubbard 6-19, Hagberg 2-9

PASSING—Houston: Beathard 46-18-3, 209 yards, 1 TD
Oakland: Lamonica 17-13-1, 276 yards, 6 TDs; Blanda 5-1-2, 33 yards, 0 TD

RECEIVING-Houston: Reed 7-81, Bierne 5-48, Granger 3-31, Haik 2-42 Oakland: Smith 4-103, Sherman 4-60, Biletnikoff 3-70, Todd 1-40

AFC WILD CARD PLAYOFF GAME — 1978 **HOUSTON 17, MIAMI 9**

Orange Bowl, Miami — December 24, 1978

Houston	7	0	U	10	17		Hou.	Mia.
Miami	7	0	0	2	9	First Downs	23	14
		-				Rushes-Yards	45-165	25-91
Miami—Tillm	an 13 p	ass fr	om (ìriese		Passing Yards	290	118
(Yepremian	kick)					Total Yards	455	209
Houston-T.	Wilson	13 pa	ass fr	om Pa	astorini	Had QB Sacked	2-16	2-19
(Fritsch kick	:)	•				Passes	30-20-0	30-12-3
Houston-F	itsch 27	field	goal			Punts	5-44.0	5-48.6
Houston—C	ampbell	1 run	(Frit	sch k	ick)	Fumbles/Lost	3-1	2-2
Miami—Tear	n safety	(Past	orini	runs d	out	Penalties/Yards	5-37	1-5
of end zone))							

A-70.036

...

TT ---

INDIVIDUAL LEADERS

RUSHING-Houston: Campbell 26-84, T. Wilson 14-76, Poole 1-12, Coleman 1-2 Miami: L. Harris 9-43, Williams 13-41, N. Moore 1-7, Bulaich 2-0

PASSING—Houston: Pastorini 29-20-0, 306 yards, 1 TD; Barber 1-0-0, 0 yards, 0 TD Miami: Griese 28-11-2, 114 yards, 1 TD; Strock 2-1-1, 23 yards, 0 TD

RECEIVING—Houston: Burrough 6-103, T. Wilson 5-40, Barber 4-112, Woods 2-22 Miarni: D. Harris 4-42, N. Moore 2-28, Tillman 2-24, Bulaich 2-14

AFC DIVISIONAL PLAYOFF GAME — 1978 **HOUSTON 31, NEW ENGLAND 14**

Schaefer Stadium, Foxboro, Mass. — December 31, 1978

Houston	0	21	3	7	31		Hou.	N.E.
New England	Ó	0	7	7	14	First Downs	21	15
						Rushes-Yards	54-174	20-83
Houston—Burr	oual	71 pa	ass fro	om P	astorini	Passing Yards	170	180
(Fritsch kick)	_	•				Total Yards	344	263
Houston-Barb	er 1	9 pass	from	Past	orini	Had QB Sacked	3-30	4-26
(Fritsch kick)						Passes	15-12-1	35-16-3
Houston-Barb	er 1	3 pass	from	Past	orini	Punts	5-34.8	4-43.3
(Fritsch kick)						Fumbles/Lost	1-0	2-0
Houston-Frits	ch 3	0 field	goal			Penalties/Yards	2-25	8-92
New England-				ss fro	m			
Johnson (Poss			F =			A-61.297		

Johnson (Posey kick)

New England—Francis 24 pass from

Owen (Posey kick)

Houston-Campbell 2 run (Fritsch kick)

INDIVIDUAL LEADERS

RUSHING-Houston: Campbell 27-118, T. Wilson 14-26, Coleman 7-19, Poole 3-7 New England: Cunningham 10-42, Grogan 1-16, Johnson 6-14, Ivory 3-11

PASSING-Houston: Pastorini 15-12-1, 200 yards, 3 TDs

New England: Owen 22-12-1, 144 yards, 1 TD; Grogan 12-3-2, 38 yards, 0 TD; Johnson 1-1-0, 24 yards, 1 TD

RECEIVING—Houston: Barber 5-83, Burrough 3-91, Caster 2-12, Campbell 1-10 New England: Francis 8-101, Cunningham 3-28, Morgan 2-37, Johnson 2-16

AFC CHAMPIONSHIP GAME — 1978 PITTSBURGH 34, HOUSTON 5

Three Rivers Stadium, Pittsburgh — January 7, 1979

louston	0	3	2	0	- 5
Pittsburgh	14	17	3	Ô	34
: Ictorugu		- 1 1			
Pittsburgh—	Harric	7	(Cere	da kio	٠k١
sburgh—					
ouston —Fri				CIG K	icn)
ttsburgh—				am.	
Bradshaw (G			100 110	,,,,,	
Pittsburgh—			7 nae	fron	
Bradshaw (G			pas	3 11011	
Pittsburgh-			ld go	al	
Pittsburgh-	Gerela	22 fie	eld go	al	

Houston-Washington safety (tackled Bleier)

INDIVIDUAL LEADERS

RUSHING-Houston: Campbell 22-62, Woods 1-9, T. Wilson 2-6, Coleman 1-(-5) Pittsburgh: Harris 20-51, Bleier 10-45, Bradshaw 7-29, Delopaine 3-28 PASSING-Houston: Pastorini 26-12-5, 96 yards, 0 TD

Pittsburgh: Bradshaw 19-11-2, 200 yards, 2 TDs

RECEIVING-Houston: Caster 5-44, T. Wilson 5-33, Coleman 1-15, Campbell 1-4 Pittsburgh: Swann 4-98, Bleier 4-42, Grossman 2-43, Stallworth 1-17

AFC WILD CARD PLAYOFF GAME — 1979 **HOUSTON 13, DENVER 7**

Astrodome, Houston — December 23, 1979

Denver	7	0	0	0	7
Houston	3	7	0	3	13
1104502					
Houston—Frit	sch 31	field	gnal		
Denver—Prest				orto	n
(Turner kick)	p	u35 //	01111	10110	
Houston—Car	mnheli	3 mir	(Frit	sch k	ick)
Houston—Frit					ucity
Hodston I	301120	ncia	goui		

A-48,776

INDIVIDUAL LEADERS

RUSHING-Denver: Armstrong 12-51, Canada 4-29, Preston 9-24, Jensen 4-5 Houston: Carpenter 16-59, Campbell 16-50, T. Wilson 8-21, Coleman 2-5 PASSING—Denver: Morton 27-14-1, 144 yards, 1 TD Houston: Pastorini 18-8-1, 149 yards, 0 TD; Nielsen 4-2-1, 9 yards, 0 TD

RECEIVING—Denver: Preston 4-40, Moses 3-47, Armstrong 2-22, Odom 2-3 Houston: T. Wilson 4-53, Carpenter 3-26, Coleman 1-41, Barber 1-31

AFC DIVISIONAL PLAYOFF GAME — 1979 **HOUSTON 17, SAN DIEGO 14**

San Diego Stadium, San Diego — December 29, 1979

Houston	0	10	7	0	17		Hou.
San Diego	7	0	7	ñ	14	First Downs	15
San Diego						Rushes-Yards	40-148
San Diego-	~ W/an	iame 1	Tura .	(1)/oo	d kick)	Passing Yards	111
Houston-Frit					id Nick)	Total Yards	259
						Had QB Sacked	0-0
Houston—Cla					inle)	Passes	19-10-1
San Diego—/						Punts	6-40.7
Houston—Ren		/ pass	trom	Miel	sen	Fumbles/Lost	0-0
(Fritsch kick)						Penalties/Yards	5-45

A-51,192

INDIVIDUAL LEADERS

RUSHING-Houston: Carpenter 18-67, T. Wilson 11-39, Clark 9-30, Nielsen 2-12 San Diego: Mitchell 8-33, C. Williams 11-30

PASSING-Houston: Nielsen 19-10-1, 111 yards, 1 TD

San Diego: Fouts 47-25-5, 333 yards, 0 TD RECEIVING—Houston: Carpenter 4-23, T. Wilson 3-16, Renfro 1-47, Coleman 1-13 San Diego: Klein 5-41, Joiner 4-81, Jefferson 4-70, C. Williams 4-30

AFC CHAMPIONSHIP GAME — 1979 **PITTSBURGH 27, HOUSTON 13**

Three Rivers Stadium, Pittsburgh — January 6, 1980

Houston	7	3	0	3	13
Pittsburgh	3	14	ō	10	27
3					
Houston— Pe	rrv 75	interce	oita	retu	m
(Fritsch kick)					
Pittsburgh-		21 field	laoa	1	
Houston-Fri					
Pittsburgh-			_		rom
Bradshaw (B					
Pittsburgh-) pas	s fror	n
Bradshaw (B			, -		
Houston-Fri			goal		
Pittsburgh-	Bahr 3	39 field	qoal	1	

INDIVIDUAL LEADERS

RUSHING-Houston: Campbell 17-15, Wilson 4-9. Caster 1-0 Pittsburgh: Harris 21-85, Bleier 13-52, Bradshaw 1-25, Thornton 1-(-1) PASSING—Houston: Pastorini 28-19-1, 203 yards, 0 TD; Nielsen 1-1-0, 9 yards, 0 TD

Pittsburgh—Bleier 4 run (Bahr kick)

 $\overline{}$ _

Pittsburgh: Bradshaw 30-18-1, 219 yards, 2 TDs RECEIVING—Houston: Wilson 7-60, Carpenter 5-23, Renfro 3-52, Coleman 2-46 Pittsburgh: Harris 6-50, Swann 4-64, Stallworth 3-52, Bleier 3-39

AFC WILD CARD PLAYOFF GAME -**OAKLAND 27, HOUSTON 7**

Alameda County Coliseum, Oakland — December 28, 1980

HOUSTON	- /	U	U	U	1		mu.	Van.
Oakland	3	7	0	17	27	First Downs	18	12
						Rushes-Yards	33-97	35-111
Oakland—Ba	hr 47 fi	eld a	al			Passing Yards	178	139
Houston—Ca				sch k	rick)	Total Yards	275	250
Oakland-Ch						Had QB Sacked	7-65	3-29
(Bahr kick)						Passes	27-15-2	23-8-1
Oakland-W	nittinato	on 44	pass	from	Plunkett	Punts	9-44.0	9-51.1
(Bahr kick)	3					Furnbles/Lost	1-1	2-0
Oakland—Ba	hr 37 fi	eld go	oal			Penalties/Yards	8-64	14-91
Oakland—Ha	yes 20	interd	eptic	n ret	urn			
(Bahr kick)	•		•			A —52,762		

Oak

INDIVIDUAL LEADERS

Oakland: King 13-55, Van Eeghen 14-46, Whittington 5-11, Jensen 2-0 PASSING—Houston: Stabler 26-15-2, 243 yards, 0 TD; Campbell 1-0-0, 0 yards, 0 TD Oakland: Plunkett 23-8-1, 168 yards, 2 TDs RECEIVING—Houston: Barber 4-83, Renfro 3-69, Casper 3-31, Carpenter 3-26

Oakland: Whittington 2-64, Chester 2-12, King 1-37, Branch 1-33

RUSHING-Houston: Campbell 27-91, Carpenter 5-9, T. Wilson 1-(-3)

AFC WILD CARD PLAYOFF GAME — 1987 **HOUSTON 23, SEATTLE 20 (Overtime)**

Astrodome, Houston — January 3, 1988

Seattle	7	3	3	7	0	20		Sea.	Hou.
Houston	3	10	7	0	3	23	First Downs	11	27
							Rushes-Yards	11-29	50-178
Seattle-	Large	ent 20	pass	from	Krie	a	Passing Yards	221	259
(Johnson						9	Total Yards	250	437
Houston-			47 fie	ld ani	al		Had QB Sacked	2-16	2-14
Houston-		•				·k)	Passes	39-16-0	32-21-1
Houston-						,	Punts	7-44.3	3-35.0
Seattle-							Fumbles/Lost	1-1	2-1
Seattle-							Penalties/Yards	3-20	4-25
Houston-	-Dre	wrey 2	9 pas	s fror	n Mo	on			
(Zandajac	bick	A -	•				A-49.622		

Seattle—Largent 12 pass from Krieg (Johnson kick)

Houston-Zendejas 42 field goal

RUSHING-Seattle: Williams 7-27, Morris 4-2

Houston: Highsmith 12-74, Rozier 21-66, Pinkett 11-29, Wallace 2-11

PASSING—Seattle: Krieg 38-16-0, 237 yards, 2 TDs; Williams 1-0-0, 0 yards, 0 TD Houston: Moon 32-21-1, 273 yards, 1 TD

RECEIVING—Seattle: Largent 7-132, Butler 3-73, Skansi 2-13, Williams 2-5

Houston: Givins 7-89, Hill 6-84, Drewrey 3-62, Highsmith 2-17

AFC DIVISIONAL PLAYOFF GAME — 1987 DENVER 34, HOUSTON 10

Mile High Stadium, Denver — January 10, 1988

Houston	0	3	0	7	10		Hou.	Den.
Denver	14	10	3	7	34	First Downs	20	19
						Rushes-Yards	26-73	29-61
Denver—Lar	м 1 пл	ı (Karli	s kicl	d		Passing Yards	264	255
Denver—Kay					arlie kick)	Total Yards	337	316
Denver—Ka				2 5 (11	anis racky	Had QB Sacked	0-0	1-4
Houston—Z				al		Passes	43-24-2	25-14-1
Denver—Ka					rlie kick)	Punts	3-44.7	2-46.0
Denver—Ka				y (I ta	пиз кіску	Fumbles/Lost	2-1	0-0
Houston—G				Моо	n	Penalties/Yards	10-73	4-35
(Zendejas k	ick)							
Denver-Elw	ay 3 ru	n (Kar	lis kic	k)		A —75,968		

INDIVIDUAL LEADERS

RUSHING—Houston: Rozier 9-25, Pinkett 6-20, Moon 5-15, Highsmith 5-13

Denver: Winder 13-46, Sewell 5-9, Elway 4-8, Bell 2-7 **PASSING**—Houston: Moon 43-24-2, 264 yards, 1 TD

Denver: Elway 25-14-1, 259 yards, 2 TDs

RECEIVING—Houston: Givins 6-84, Hill 5-93, Duncan 4-32, Highsmith 4-20

Denver: Johnson 4-105, Kay 3-57, Sewell 3-41, Lang 1-25

AFC WILD CARD PLAYOFF GAME — 1988 HOUSTON 24, CLEVELAND 23

Cleveland Stadium, Cleveland - December 24, 1988

Houston	7	7	0	10	24		Hou.	Clev.
Cleveland	3	6	7	7	23	First Downs	19	19
						Rushes-Yards	35-129	26-68
Cleveland—	Rahr 33	field	gnal			Passing Yards	205	192
Houston-Pi				Mor	חמ	Total Yards	334	260
(Zendejas kie		r puss		17100		Had QB Sacked	1-8	0-0
Houston—Pi		run i	Zenc	leias	kick)	Passes	26-16-3	28-19-1
Cleveland—				•	,	Punts	3-37.7	3-35.3
Cleveland—						Fumbles/Lost	2-0	1-1
Cleveland—				from	Pagel	Penalties/Yards	13-118	9-75
(Bahr kick)								

Houston—White 1 run (Zendejas kick)
Houston—Zendejas 49 field goal

Cleveland—Slaughter 2 pass from Pagel

(Bahr kick)

INDIVIDUAL LEADERS

A-74,977

RUSHING—Houston: Pinkett 14-82, White 12-30, Moon 6-16, Highsmith 2-3 Cleveland: Byner 9-57, Mack 12-14, Strock 1-0, Pagel 1-(-1)

PASSING—Houston: Moon 26-16-3, 213 yards, 1 TD

Cleveland: Pagel 25-17-1, 179 yards, 2 TDs; Strock 3-2-0, 13 yards, 0 TD

RECEIVING—Houston: Hill 5-73, Jeffires 3-52, Duncan 2-33, Pinkett 2-24 Cleveland: Langhorne 6-57, Slaughter 5-58, Byner 3-10, Brennan 2-34

AFC DIVISIONAL PLAYOFF GAME — 1988 BUFFALO 17, HOUSTON 10

Rich Stadium, Buffalo — January 1, 1989

Houston	0	3	0	7	10		Hou.	Buff.
Buffalo	0	7	7	่า	17	First Downs	20	18
вшио					17	Rushes-Yards	26-125	29-135
Buffalo—Rid	diale 1 m	(N		od bio	Passing Yards	226	237	
Houston—Z					.n)	Total Yards	351	372
Buffalo—The					hick\	Had QB Sacked	2-14	1-7
Buffalo—No					NICK)	Passes	33-17-1	33-19-1
Houston-R					٠L١	Punts	6-37.2	4-39.3
nouston—k	OZIEL I I	uii (Z	ciiucj	us Aic	.r.,	Fumbles/Lost	5-2	1-0
						Penalties/Yards	8-60	8-57

RUSHING—Houston: Highsmith 5-57, Rozier 13-44, Pinkett 3-13, Moon 5-11 Buffalo: Thomas 7-75, Mueller 7-24, Kelly 3-18, Riddick 9-12

PASSING-Houston: Moon 33-17-1, 240 yards, 0 TD

Buffalo: Kelly 33-19-1, 244 yards, 0 TD

RECEIVING-Houston: Jeffires 5-78, Hill 4-62, Harris 2-44, Pinkett 2-21

Buffalo: Reed 6-91, Harmon 5-58, Burkett 3-55, T. Johnson 3-31

AFC WILD CARD PLAYOFF GAME — 1989 PITTSBURGH 26, HOUSTON 23 (Overtime)

Astrodome, Houston — December 31, 1989

Pittsburgh	١7	3	3	10	3	26		Pitt.	Hou.
Houston	0	6	3	14	0	23	First Downs	17	22
							Rushes-Yards	30-177	25-65
Pittsburgh	 ₩	orlev/	9 rui	n (And	erso	n kick)	Passing Yards	112	315
Houston-						,	Total Yards	289	380
Houston-	Zeno	leias .	35 fie	eld aoa	i		Had QB Sacked	1-15	0-0
Pittsburgh	<u></u> А	nders	on 25	5 field	goal		Passes	33-15-0	48-29-0
Houston-	Zeno	leias :	26 fie	ld aoa	Ĭ		Punts	6-25.3	4-33.0
Pittsburgh	—А	nders	on 30) field	goal		Fumbles/Lost	1-1	3-2
Pittsburgh	—А	nders	on 48	3 field	goal		Penalties/Yards	5-40	8-45
Houston-	Givir	ns 18	pass	from	Moor	ת			
(Zendeias	kick')					A —58,306		

Houston-Givins 9 pass from Moon (Zendejas kick)

Pittsburgh—Hoge 2 run (Anderson kick) **Pittsburgh**—Anderson 50 field goal

INDIVIDUAL LEADERS

RUSHING-Pittsburgh: Hoge 17-100, Worley 11-54, Stone 1-22 Houston: Pinkett 8-26, White 7-13, Moon 3-12, Rozier 5-12

PASSING—Pittsburgh: Brister 33-15-0, 127 yards, 0 TD

Houston: Moon 48-29-0, 315 yards, 2 TDs

RECEIVING-Pittsburgh: Worley 4-23, Mularkey 3-40, Hoge 3-26, Lipps 3-24 Houston: Givins 11-136, Hill 6-98, Pinkett 3-24, Highsmith 3-21, Jeffires 3-16

AFC WILD CARD PLAYOFF GAME — 1990 **CINCINNATI 41, HOUSTON 14**

Cin.

Riverfront Stadium, Cincinnati — January 6, 1991

7

nouston	U	U	- 1	- 1	14		mou.	СШ.		
Cincinnati	10	10	14	7	41	First Downs	13	24		
						Rushes-Yards	13-67	44-187		
Cincinnati-V	Voods	1 rur	ı (Bre	ech k	ick)	Passing Yards	159	162		
Cincinnati—E	Breech	27 fi	eld go	ai	Total Yards	226	349			
Cincinnati—C	reen :	2 pas	s from	Esia	Had QB Sacked	1-6	0-0			
(Breech kick)						Passes				
Cincinnati—E	Breech	30 fi	eld ao	al		Punts	6-42.6	3-45.0		
Cincinnati—E	Ball 3 i	un (B	reech	kick))	Fumbles/Lost	Fumbles/Lost 2-1			
CincinnatiE	siaso	10 r	un (B	reech	kick)	Penalties/Yards	5-33	4-40		
Houston-Giv	ins 16	pass	from	Carls	on .					
(Garcia kick)		•				A —60,012				
Cincinnati-K	attus	9 pas	s fron	n Esia	son					

(Breech kick)

Houston—Givins 5 pass from Carlson (Garcia kick)

INDIVIDUAL LEADERS

RUSHING-Houston: Pinkett 5-43, Carlson 4-22 Cincinnati: Esiason 5-57, Green 11-55, Brooks 6-17 PASSING—Houston: Carlson 33-16-1, 165 yards, 2 TDs

Cincinnati: Esiason 20-14-0, 150 yards, 2 TDs; Wilhelm 5-1-0, 12 yards, 0 TDs

RECEIVING-Houston: Givins 6-60, Harris 4-37, Jeffires 2-33

Cincinnati: Holman 2-51, McGee 2-23, Kattus 2-19

AFC WILD CARD PLAYOFF GAME — 1991 **HOUSTON 17, NEW YORK JETS 10**

Astrodome, Houston — December 29, 1991

New York	0	10	0	0	10		N.Y.	
Houston	7	7	0	3	17	First Downs	18	
						Rushes-Yards	23-71	
Houston —Gi	vins 5 r	oass fr	om N		Passing Yards	214		
(Del Greco k		,,,,,,,,,,,,,,,,,,,,,,,,,,,,,,,,,,,,,,,	· · · ·	.00.1		Total Yards	285	
New York—T) nass	from	O'Br	ien	Had QB Sacked	1-7	
(Allegre kick)		paoo		0 2.		Passes	31-21-3	
Houston—Gi		pass	from	Моог	,	Punts	2-36.0	
(Del Greco k		Puss		, 1001	•	Fumbles/Lost	0-0	
New York—A		33 fiel	d aoa	1		Penalties/Yards	5-45	
Houston-De								
			y			A 61,485		

INDIVIDUAL LEADERS

-New York: Hector 12-46, Baxter 5-14, O'Brien 2-10

Houston: White 17-65, Moon 3-6

PASSING-New York: O'Brien 31-21-3, 221 yards, 1 TD Houston: Moon 40-28-1, 271 yards, 2 TDs

RECEIVING-New York: Toon 8-96, Moore 4-70, McNeil 4-23, Boyer 3-20

Houston: Hill 9-77, Givins 6-83, Jeffires 4-49, White 4-31, Duncan 4-24

AFC DIVISIONAL PLAYOFF GAME — 1991 **DENVER 26, HOUSTON 24**

Mile High Stadium, Denver — January 4, 1992

Houston	14	- 7	0	3	24			Hou.	Den.	
Denver	6	7	3	10	26	Fire	st Downs	23	26	
-				-		Ru	shes-Yards	19-97	31-151	
Houston-	Jeffires 15	ō pass	fron	n Mo	on	Pas	ssing Yards	325	267	
(Del Greco		•				To	Total Yards 422			
Houston-	Hill 9 pass from Moon						Had QB Sacked 0-0			
(Del Greco						Pas	Passes 36-27-1 34			
Denver-Jo	hnson 10	oass	fron	n Elw	av	Pui	nts	1-44.0	2-40.5	
(kick failed)		F				Fu	Fumbles/Lost 0-0			
Houston-	Duncan 6	pass	from	Mod	n	Per	nalties/Yards	13-85	6-70	
(Del Greco Denver—I.e		Сте	adwe	li kick	4	A-	-75,301			

Denver—Lewis 1 run (Treadwell kick) **Denver**—Treadwell 49 field goal

١

1

Houston-Del Greco 25 field goal

Denver-Lewis 1 run (Treadwell kick) Denver-Treadwell 28 field goal

INDIVIDUAL LEADERS

RUSHING-Houston: White 17-79, Moon 2-18 Denver: Green 17-59, Sewell 4-48, Elway 6-39

PASSING-Houston: Moon 36-27-1, 325 yards, 3 TDs

Denver: Elway 33-19-1, 257 yards, 1 TD; Sewell 1-1-0, 10 yards, 0 TD **RECEIVING**—Houston: Jeffires 7-99, Givins 6-111, Duncan 6-40, White 5-35, Hill 2-21

Denver: Johnson 5-78, Young 4-85, Sewell 3-28, Sharpe 3-20

AFC WILD CARD PLAYOFF GAME — 1992 **BUFFALO 41, HOUSTON 38 (Overtime)**

Rich Stadium, Buffalo - January 3, 1993

Houston	7	21	7	3	0	38		Hou.	Buff.	
Buffalo	3	0	28	7	3	41	First Downs	27	19	
			_=-				Rushes-Yards	22-82	26-98	
Houston-	_ leff	ires 3	nass	from	Moor	,	Passing Yards	347	268	
(Del Gred			,				Total Yards	429	366	
Buffalo—(,	field o	noal			Had QB Sacked	4-24	3-21	
Houston-					m Mr	าดท	Passes	50-36-2	34-21-1	
(Del Grec		_	pu				Punts	2-24.5	2-35.0	
		- /	26 nas	pass from Moon	m Moon		s from Moon	Fumbles/Lost	2-0	0-0
(Del Grec			LO PUL			0.,	Penalties/Yards	4-30	4-30	
Houston-	-Jeff	ìres 2	7 pass	from	ı Mod	on				
(Del Grec	n kie	·k)					A —75,141			

(Del Greco kick)

Houston-McDowell 58 interception return (Del Greco kick)

Buffalo—K. Davis 1 run (Christie kick) **Buffalo**—Beebe 38 pass from Reich (Christie kick)

Buffalo-Reed 26 pass from Reich (Christie kick)

Buffalo-Reed 18 pass from Reich (Christie kick)

Buffalo-Reed 17 pass from Reich (Christie kick)

Houston-Del Greco 26 field goal

Buffalo-Christie 32 field goal

INDIVIDUAL LEADERS

RUSHING-Houston: White 19-75, Moon 2-7, Gr. Montgomery 1-0 Buffalo: K. Davis 13-68, Thomas 11-26, Gardner 1-5, Reich 1-(-1)

PASSING-Houston: Moon 50-36-2, 371 yards, 4 TDs

Buffalo: Reich 34-21-1, 289 yards, 4 TDs RECEIVING—Houston: Givins 9-117, Jeffires 8-98, Slaughter 8-73, Duncan 8-57 Buffalo: Reed 8-136, Beebe 4-64, Metzelaars 3-43, K. Davis 2-25, Lofton 2-24

AFC DIVISIONAL PLAYOFF GAME - 1993 **KANSAS CITY 28, HOUSTON 20**

Astrodome, Houston - January 16, 1994

Kansas City	0	0	7	21	28		n.c.	nou.		
Houston	10	0	0	10	20	First Downs	18	19		
						Rushes-Yards	18-71	14-39		
Houston-Del	Greco	49 fi	eld a	lsoi		Passing Yards	283 2			
Houston-G.					o kick)	Total Yards	354	277		
Kansas City-						Had QB Sacked	2-16 38-22-2	9-68		
(Lowery kick)		pus	3110	111110	i italia	Passes		43-32-1		
Houston-De		43 fi	eld o	loal		Punts	5-45.0	5-48.6		
Kansas City-					Montana	Fumbles/Lost	0-0	7-2		
(Lowery kick)			A 33		r-windin	Penalties/Yards	7-51	3-63		

Kansas City-Davis 18 pass from Montana A-64,011 (Lowery kick)

Houston-Givins 7 pass from Moon (Del Greco kick)

Kansas City-Allen 21 run (Lowery kick)

INDIVIDUAL LEADERS

RUSHING—Kansas City: Allen 14-74, Anders 1-0, Montana 1-(-1), Krieg 2-(-2) Houston: Moon 3-22, G. Brown 11-17

PASSING-Kansas City: Montana 38-22-2, 299 yards, 3 TDs

Houston: Moon 43-32-1, 306 yards, 1 TD

RECEIVING-Kansas City: Birden 6-60, Davis 5-96, Cash 4-80, Barnett 2-24, McNair 2-9, Allen 1-12, Hayes 1-9, Jones 1-9 Houston: Jeffires 9-88, Givins 7-63, Wellman 6-80, Duncan 6-49, G. Brown 4-26



YEAR-BY-YEAR SCORES

9/11 9/18 9/25 10/9 10/16 10/23 10/30 11/6 11/13 11/20 11/25	at Oakland	37-22	
9/18 9/25 10/9 10/16 10/23 10/30 11/6 11/13 11/20	LOS ANGELESW OAKLANDL NEW YORKW		ATTENDANCE
9/25 10/9 10/16 10/23 10/30 11/6 11/13 11/20	OAKLANDL NEW YORKW		12,703
10/9 10/16 10/23 10/30 11/6 11/13 11/20	NEW YORKW	38-28 13-14	20,156
10/16 10/23 10/30 11/6 11/13 11/20		13-14 27-21	16,421 16,156
10/23 10/30 11/6 11/13 11/20	DALLASW	20-10	16,156 19.026
10/30 11/6 11/13 11/20	at New YorkW	42-28	21,000
11/13 11/20	at BuffaloL	24-25	23,000
11/20	at DenverW	45-25	14,489
	at Los AngelesL	21-24	14,489
11/20	DENVERW	20-10	20,778
12/4	at BostonW at DallasL	24-10 0-24	27,123 20,000
12/11	BUFFALOW	31-23	25,247
12/18	BOSTONW	37-21	22,352
	AFL CHAMPIONSHIP	GAME	
1/1	LOS ANGELESW	24-16	32,183
1961:	Won 10, Lost 3, Tied 1 First—Eastern Division (AFL)	Head Coa	ch: Wally Lemm
			ATTENDANCE
9/9	OAKLANDW	55-0	16,231
9/24	at San DiegoL	24-34	29,210
10/1	at DallasL	21-26	28,000
10/8	BUFFALOL at BostonT	12-22 31-31	22,761 15,070
10/13 10/22	DALLASW	31-31 38-7	21,237
10/22	at BuffaloW	28-16	23,228
11/5	at DenverW	55-13	11,564
11/12	BOSTONW	27-15	35,649
11/19	NEW YORKW	49-13	33,428
11/26	DENVERW	45-14	27,864
12/3 12/10	SAN DIEGOW at New YorkW	33-13 48-21	37,854 9,462
12/17	at OaklandW	47-16	4,821
			,,021
12/24	at San DiegoW	GAME 10-3	29,556
1962:	Won 11, Lost 3 First—Eastern Division (AFL)	ad Coach: I	Frank "Pop" Ivy
			
9/9	at BuffaloW	28-23	ATTENDANCE 31,236
9/16	at BostonL	21-34	32,276
9/23	at San DiegoW	42-17	28,061
10/7	BUFFALOW	17-14	26,350
10/14	NEW YORKW	56-17	20,650
10/21	at DenverL	10-20	34,496
10/28 11/4	DALLASL at DallasW	7-31 14-6	31,750 29,017
11/11	at OaklandW	28-20	11,000
11/18	BOSTONW	21-17	35,250
11/25	SAN DIEGOW	33-27	28,235
12/2	DENVERW	34-17	30,650
12/9	OAKLANDW	32-17	27,400
12/15	at New YorkW	44-10	8,167
12/23	AFL CHAMPIONSHIP	GAME 17-20*	37,981
*Overtime	Won 6, Lost 8 He	ad Coach: 1	Frank "Pop" Ivy
*Overtime	WOM 0, LUSE 0 MG	au Coaciii i	
*Overtime 1963:	Third—Eastern Division (AFL)		
	Third—Eastern Division (AFL)		ATTENDANCE
1963:	OAKLANDL	13-24	24,749
1963: 9/7 9/14	OAKLANDL DENVERW	20-14	24,749 23,147
9/7 9/14 9/22	OAKLANDL DENVERW at New YorkL	20-14 17-24	24,749 23,147 9.336
9/7 9/14 9/22 9/28	OAKLAND L DENVER W at New York L at Buffalo W	20-14 17-24 31-20	24,749 23,147 9,336 32,340
9/7 9/14 9/22 9/28 10/6	OAKLAND L DENVER W at New York L at Buffalo W at Kansas City L	20-14 17-24 31-20 7-28	24,749 23,147 9,336 32,340 27,801
9/7 9/14 9/22 9/28 10/6 10/13	OAKLAND L DENVER W at New York L at Buffalo W at Kansas City L at Denver W	20-14 17-24 31-20 7-28 33-24	24,749 23,147 9,336 32,340 27,801 24,087
9/7 9/14 9/22 9/28 10/6 10/13 10/20	OAKLAND L DENVER W at New York L at Buffalo W at Kansas City L at Denver W BUFFALO W	20-14 17-24 31-20 7-28	24,749 23,147 9,336 32,340 27,801 24,087 23,948
9/7 9/14 9/22 9/28 10/6 10/13	OAKLAND L DENVER W at New York L at Buffalo W at Kansas City L at Denver. W BUFFALO W KANSAS CITY W AT BOSTON L	20-14 17-24 31-20 7-28 33-24 28-14 28-7 3-45	24,749 23,147 9,336 32,340 27,801 24,087 23,948 26,331 31,185
9/7 9/14 9/22 9/28 10/6 10/13 10/20 10/27 11/1 11/10	OAKLAND L DENVER W at New York L at Buffalo W at Kansas City L at Denver W BUFFALO W KANSAS CITY W ASSOSTON L L NEW YORK W	20-14 17-24 31-20 7-28 33-24 28-14 28-7 3-45 31-27	24,749 23,147 9,336 32,340 27,801 24,087 23,948 26,331 31,185 23,615
9/7 9/14 9/22 9/28 10/6 10/13 10/20 10/27 11/1 11/10 12/1	OAKLAND L DENVER W at New York L at Bulfalo. W at Kansas City L at Denver. W BUFFALO W KANSAS CITY W at Boston. L NEW YORK W at San Diego. L	20-14 17-24 31-20 7-28 33-24 28-14 28-7 3-45 31-27 0-27	24,749 23,147 9,336 32,340 27,801 24,087 23,948 26,331 31,185 23,615 31,713
9/7 9/14 9/22 9/28 10/6 10/13 10/20 10/27 11/1 11/10	OAKLAND L DENVER W at New York L at Buffalo W at Kansas City L at Denver W BUFFALO W KANSAS CITY W ASSOSTON L L NEW YORK W	20-14 17-24 31-20 7-28 33-24 28-14 28-7 3-45 31-27	23,147 9,336 32,340 27,801 24,087 23,948 26,331 31,185 23,615

9/9 OAKLAND	1964:	Won 4, Lost 10 Fourth—Eastern Division (AFL)	Head Coacl	n: Sammy Baugh
9/12 at San Diego. L 21-27 22,632 9/19 OAKLAND. W 42-28 26,482 9/27 at Deriver. W 38-17 22,651 10/4 at Kansas City. L 7-28 22,729 10/11 BUFFALO. L 17-48 26,218 10/17 at New York L 21-24 32,840 10/25 SAN DIEGO. L 17-20 21,671 11/10 at Buffalo. L 10-24 40,119 11/6 at Boston. L 24-25 28,161 11/11 at Buffalo. L 10-20 16,375 11/122 KANSAS CITY. L 19-28 17,782 11/122 KANSAS CITY. L 19-28 17,782 11/123 NEW YORK. W 33-17 16,225 12/13 NEW YORK. W 33-17 16,225 12/13 NEW YORK W 33-17 16,225 11/26 DENVER. W 33-17 16,225 11/27 DENVER. W 33-17 16,225 11/29 BOSTON. L 17-34 17,560 11/26 DENVER. W 31-10 32,445 11/27 L 19-28 17,782 11/29 BOSTON. W 31-10 32,445 11/21 at Denver. L 17-21 18,166 11/21 at Denver. L 17-28 32,492 11/24 at Denver. L 12-33 35,729 11/24 DENVER. L 21-33 35,729 11/24 DENVER. L 21-33 35,729 11/25 SAN DIEGO. L 8-23 34,120 11/26 at Rew York. L 14-41 55,312 11/27 SAN DIEGO. L 26-37 34,120 12/28 at Kansas City. L 26-25 26,457 12/29 SAN DIEGO. L 26-37 34,120 12/29 SAN DIEGO. L 26-37 34,120 12/29 SAN DIEGO. L 26-37 34,120 12/21 Bat Boston. L 14-42 14,508 11/26 at Denver. L 38-40 11/27 at Denver. L 38-40 11/28 at Mandal L 20-27 42,526 11/29 at Denver. L 38-40 11/20 AKLAND. L 21-33 35,729 11/21 at Denver. L 38-40 11/29 SAN DIEGO. L 26-37 34,120 11/20 CAKLAND. L 21-33 35,729 11/21 Bat Boston. L 14-42 14,508 11/26 BOSTON. L 13-52 25,068 11/27 Bat Boston. L 14-42 14,508 11/28 at Kansas City. L 22-22 11/29 AT DIEGO. L 26-37 34,120 11/20 BOSTON. L 13-52 11/21 at Denver. L 38-40 11/20 BOSTON. L 13-52 11/21 at Denver. L 38-40 11/20 BOSTON. L 13-52 11/21 at Denver. L 38-40 11/20 BOSTON. L 13-52 11/21 at Denver. L 38-40 11/20 BOSTON. L 13-52 11/21 at Denver. L 38-40 11/20 BOSTON. L 13-52 11/21 at Denver. L 38-40 11/20 BOSTON. L 13-52 11/21 at Denver. L 38-40 11/21 at Denver. L 38-40 11/21 at Denver. L 38-40 11/21 at				ATTENDANCE
9/9 OAKLAND. W 42-28 26,482 9/27 at Denver. W 38-17 22,651 10/4 at Kansas City. L 7-28 22,729 10/4 at Kansas City. L 7-28 22,729 10/11 BUFFALO. L 17-48 26,218 10/17 at New York L 21-24 32,840 10/17 at New York L 21-24 32,840 10/17 at Buffalo. L 10-24 40,119 11/6 at Boston. L 24-25 28,161 11/1 at Buffalo. L 10-24 40,119 11/6 at Boston. L 24-25 28,161 11/15 at Oakland. L 10-20 16,375 11/12 at Oakland. L 10-20 16,375 11/29 BOSTON. L 17-34 17,560 11/29 BOSTON. L 17-34 17,560 11/20 DENVER. W 33-17 16,225 12/20 DENVER. W 33-15 15,839 1965: Won 4, Lost 10 Head Coach: Hugh "Bones" Taylor Fourth—Eastern Division (AFL) 9/12 NEW YORK W 27-21 52,680 10/3 at San Diego. L 14-31 28,190 10/3 at San Diego. L 14-31 28,190 10/3 at San Diego. L 14-31 28,190 10/4 KANSAS CITY W 38-36 34,670 10/7 at Denver. L 17-28 32,492 10/17 at Denver. L 17-28 32,492 11/17 OAKLAND. L 21-33 35,729 11/17 OAKLAND. L 21-33 35,729 11/1/1 at New York L 14-41 55,312 11/20 BUFFALO. L 18-29 23,087 12/12 BUFFALO. L 18-29 23,087 12/12 BUFFALO. L 18-29 23,087 12/12 Bat Boston. L 14-42 14,508 11966: Won 3, Lost 11 Head Coach: Wally Lemm Fourth (Tied)—Eastern Division (AFL) ATTENDANCE 9/10 OAKLAND. W 31-10 31,763 19/10 OAKLAND. W 31-0 31,763 19/11 OAKLAND. W 31-0 31,763 19/12 OAKLAND. W 31-0	9/12	at San DiegoL	21-27	
10/4	9/19	OAKLANDW	42-28	26,482
10/11 BUFFALO L 17-48 26,218 10/17 at New York L 21-24 32,840 10/25 SAN DIEGO L 17-20 21,671 11/16 at Buffalo L 10-24 40,119 11/16 at Boston L 24-25 28,161 11/15 at Oakland L 10-20 16,375 11/12 KANSAS CITY L 19-28 17,782 11/29 BOSTON L 17-34 17,550 12/13 NEW YORK W 33-17 16,225 12/210 DETYVER W 34-15 15,839 1965: Won 4, Lost 10 Head Coach: Hugh "Bones" Taylor Fourth—Eastern Division (AFL) 9/12 NEW YORK W 27-21 52,680 9/13 SOSTON W 31-10 32,445 9/19 BOSTON W 31-10 32,445 9/19 BOSTON W 31-10 32,445 9/19 BOSTON W 31-10 32,445 9/26 at Oakland L 17-21 18,166 10/3 at San Diego L 14-31 28,190 10/17 at Deriver L 17-28 32,492 10/31 at Buffalo W 19-17 44,267 10/17 at Deriver L 21-33 35,729 11/14 DETYVER L 21-33 28,126 11/21 at New York L 14-41 55,312 11/22 at Kansas City L 21-52 16,457 11/23 at Ransas City L 21-52 30,457 12/12 SAN DIEGO L 14-32 34,120 12/18 at Kansas City L 21-52 30,156 19/36 At San Diego L 14-42 41,508 19/37 DENVER L 21-52 31,733 19/38 at New York L 14-42 41,508 19/38 DENVER L 21-52 31,733 19/39 DENVER L 21-52 31,733 19/30 at Buffalo L 20-27 42,526 19/31 At Buffalo L 20-27 42,526 19/32 At Buffalo L 20-27 42,526 19/33 DENVER L 23-38 34,102 19/34 at New York L 14-42 31,730 19/39 At New York L 24-38 31,676 19/30 At Ransas City L 23-48 31,676 19/31 At Buffalo L 20-27 42,526 19/32 At Buffalo L 20-27 42,526 19/33 At New York L 21-27 23,426 19/34 At Ransas City L 23-48 31,676 19/35 At New York L 24-28 27,203 19/30 At Ransas City L 20-25 41,334 19/31 At Buffalo W 20-3 41,334	9/27		38-17	22,651
10 11 BUFFALO. L 17-48 26,218 10 17 at New York L 21-24 32,840 10 19 11 10 at Buston. L 24-25 28,161 11 10 at Buston. L 24-25 28,161 11 10 at Buston. L 24-25 28,161 11 10 at Buston. L 10-20 16,375 11 122 KANSAS CITY. L 19-28 17,782 11 29 BOSTON. L 17-34 17,560 12 21 NEW YORK. W 33-17 16,225 12 20 DENVER. W 34-15 32,445 19 20 21 20 DENVER. W 31-10 32,445 19 26 32,680 34,670 32,445 34,670 32,445 34,670 32,445 34,670 32,445 34,670	10/4	at Kansas CityL	7-28	22,729
10/25 SAN DIEGO	10/11		17-48	26,218
11/1 at Buffalo	10/17			32,840
11/6				21,671
11/15				40,119
11/22 KANSAS CITY				
11/29 BOSTON.				
12/13 NEW YORK W 33-17 16,225				
12/20 DENVER W 34-15 15,839 1965: Won 4, Lost 10 Head Coach: Hugh "Bones" Taylor Fourth—Eastern Division (AFL)	11/29			16,200
Pourth—Eastern Division (AFL)	12/20			
9/12 NEW YORK W 27-21 52,680 9/19 BOSTON W 31-10 32,445 9/26 at Oakland L 17-21 18,166 10/3 at San Diego L 14-31 28,190 10/17 at Denver L 17-28 32,492 10/24 KANSAS CITY W 38-36 34,670 11/7 OAKLAND L 21-33 35,729 11/14 DENVER L 21-31 28,126 11/17 OAKLAND L 21-33 35,729 11/14 DENVER L 21-31 28,126 11/21 at New York L 14-41 55,312 11/28 at Kansas City L 21-52 16,457 12/15 at BUFFALO L 18-29 23,087 12/12 SAN DIEGO L 26-37 34,120 12/18 at Boston L 14-42 14,508 1966: Won 3, Lost 11 Head Coach: Wally Lemm Fourth (Tied)—Eastern Division (AFL) 9/3 DENVER W 45-7 30,156 9/10 OAKLAND W 31-0 31,763 10/24 at Denver L 38-40 27,203 10/16 NEW YORK L 13-20 23,173 10/16 NEW YORK L 13-20 23,173 10/16 at Oakland L 20-27 42,526 11/23 MIAMI L 13-20 23,173 10/30 at Kansas City L 23-38 34,102 11/13 at Boston L 21-27 23,426 11/20 BUFFALO L 20-42 27,312 12/4 SAN DIEGO L 20-42 27,312 12/4 SAN DIEGO L 20-42 27,312 12/4 SAN DIEGO L 20-27 23,126 11/20 BUFFALO L 20-27 23,126 11/20 BUFFALO L 20-27 23,126 11/21 BOSTON L 14-38 17,100 12/18 at Miami L 28-29 20,045 1967: Won 9, Lost 4, Tied 1 Head Coach: Wally Lemm First—Eastern Division (AFL) ATTENDANCE 9/9 KANSAS CITY L 20-25 28,003 10/10 Tester Eastern Division (AFL) ATTENDANCE 10/17 at Buffalo W 20-3 41,334 17,100 18/17 at Buffalo W 20-3 41,334 17,100 18/18 at Miami L 28-29 20,045 1967: Won 9, Lost 4, Tied 1 Head Coach: Wally Lemm First—Eastern Division (AFL) ATTENDANCE 10/29 BUFFALO L 20-26 28,044 11/20 BUFFALO L 7-19 36,375 11/21 at Denver W 20-18 30,392 11/21 at Denver W 20-18 30,392 11/22 at Denver W 20-18 30,392 11/23 MIAMI W 17-14 20,979 11/24 at Denver W 20-18 30,392 11/25 at Denver W 20-18 30,392 11/26 BOSTON W 27-6 28,044 11/27 at Denver W 20-18 30,392 11/20 OAKLAND L 7-19 36,375 12/21 at Miami W 41-10 25,982	1965:		oach: Hugh	"Bones" Taylor
9/12 NEW YORK W 27-21 52,680 9/19 BOSTON W 31-10 32,445 9/26 at Oakland L 17-21 18,166 10/3 at San Diego L 14-31 28,190 10/17 at Denver L 17-28 32,492 10/24 KANSAS CITY W 38-36 34,670 11/7 OAKLAND L 21-33 35,729 11/14 DENVER L 21-31 28,126 11/17 OAKLAND L 21-33 35,729 11/14 DENVER L 21-31 28,126 11/21 at New York L 14-41 55,312 11/28 at Kansas City L 21-52 16,457 12/15 at BUFFALO L 18-29 23,087 12/12 SAN DIEGO L 26-37 34,120 12/18 at Boston L 14-42 14,508 1966: Won 3, Lost 11 Head Coach: Wally Lemm Fourth (Tied)—Eastern Division (AFL) 9/3 DENVER W 45-7 30,156 9/10 OAKLAND W 31-0 31,763 10/24 at Denver L 38-40 27,203 10/16 NEW YORK L 13-20 23,173 10/16 NEW YORK L 13-20 23,173 10/16 at Oakland L 20-27 42,526 11/23 MIAMI L 13-20 23,173 10/30 at Kansas City L 23-38 34,102 11/13 at Boston L 21-27 23,426 11/20 BUFFALO L 20-42 27,312 12/4 SAN DIEGO L 20-42 27,312 12/4 SAN DIEGO L 20-42 27,312 12/4 SAN DIEGO L 20-27 23,126 11/20 BUFFALO L 20-27 23,126 11/20 BUFFALO L 20-27 23,126 11/21 BOSTON L 14-38 17,100 12/18 at Miami L 28-29 20,045 1967: Won 9, Lost 4, Tied 1 Head Coach: Wally Lemm First—Eastern Division (AFL) ATTENDANCE 9/9 KANSAS CITY L 20-25 28,003 10/10 Tester Eastern Division (AFL) ATTENDANCE 10/17 at Buffalo W 20-3 41,334 17,100 18/17 at Buffalo W 20-3 41,334 17,100 18/18 at Miami L 28-29 20,045 1967: Won 9, Lost 4, Tied 1 Head Coach: Wally Lemm First—Eastern Division (AFL) ATTENDANCE 10/29 BUFFALO L 20-26 28,044 11/20 BUFFALO L 7-19 36,375 11/21 at Denver W 20-18 30,392 11/21 at Denver W 20-18 30,392 11/22 at Denver W 20-18 30,392 11/23 MIAMI W 17-14 20,979 11/24 at Denver W 20-18 30,392 11/25 at Denver W 20-18 30,392 11/26 BOSTON W 27-6 28,044 11/27 at Denver W 20-18 30,392 11/20 OAKLAND L 7-19 36,375 12/21 at Miami W 41-10 25,982				ATTENDANCE
9/19 BOSTON. W 31-10 32,445	9/12	NEW YORK W	27-21	
17-2 18, 166 160				32 445
10/3 at San Diego				
10/17 at Denver				
10/24		at DenverL		
10/31 at Buffalo. W 19-17 44,267		KANSAS CITYW		
11/7	10/31			
11/14 DENVER.	11/7	OAKLANDL		35,729
11/28	11/14	DENVERL		
12/5 BUFFALO L 18-29 23,087 12/12 SAN DIEGO L 26-37 34,120 12/18 at Boston L 14-42 14,508 1966: Won 3, Lost 11 Head Coach: Wally Lemm	11/21	at New YorkL	14-41	55,312
12/12 SAN DIEGO	11/28	at Kansas CityL		16,457
12/1B at Boston	12/5			
1966: Won 3, Lost 11	12/12			
Section Provided	12/18	at BostonL	14-42	14,508
9/3 DENVER. W 45-7 30,156 9/10 OAKLAND. W 31-0 31,763 9/18 at New York. L 13-52 54,681 9/25 at Buffalo. L 20-27 42,526 10/2 at Denver. L 38-40 27,203 10/16 NEW YORK W 24-0 30,823 10/23 MIAMI. L 13-20 23,173 10/30 at Kansas City. L 23-48 31,676 11/6 at Oakland L 23-38 34,102 11/13 at Boston. L 21-27 23,426 11/20 BUFFALO. L 20-42 27,312 12/4 SAN DIEGO. L 22-28 17,569 12/11 BOSTON. L 14-38 17,100 12/18 at Miami. L 28-29 20,045 1967: Won 9, Lost 4, Tied 1 Head Coach: Wally Lemm First—Eastern Division (AFL) ATTENDANCE 9/9 KANSAS CITY. L 20-25 28,003 9/17 at Buffalo. W 20-3 41,334 9/24 at San Diego. L 3-13 36,032 10/1 DENVER. W 10-6 21,798 10/15 at New York. T 28-28 62,729 10/29 BUFFALO. W 10-3 30,060 11/5 at New York. T 28-28 62,729 10/29 BUFFALO. W 10-3 30,060 11/5 at Boston. L 7-18 19,422 11/12 at Denver. W 20-18 30,392 11/10 OAKLAND. L 7-19 36,375 12/10 OAKLAND. L 7-19 36,375 12/23 at Miami. W 41-10 25,982	1966:			ch: Wally Lemm
9/3 DENVER. W 45-7 30,156 9/10 OAKLAND. W 31-0 31,763 9/18 at New York. L 13-52 54,681 9/25 at Buffalo. L 20-27 42,526 10/2 at Denver. L 38-40 27,203 10/16 NEW YORK W 24-0 30,823 10/23 MIAMI. L 13-20 23,173 10/30 at Kansas City. L 23-48 31,676 11/6 at Oakland L 23-38 34,102 11/13 at Boston. L 21-27 23,426 11/20 BUFFALO. L 20-42 27,312 12/4 SAN DIEGO. L 22-28 17,569 12/11 BOSTON. L 14-38 17,100 12/18 at Miami. L 28-29 20,045 1967: Won 9, Lost 4, Tied 1 Head Coach: Wally Lemm First—Eastern Division (AFL) ATTENDANCE 9/9 KANSAS CITY. L 20-25 28,003 9/17 at Buffalo. W 20-3 41,334 9/24 at San Diego. L 3-13 36,032 10/1 DENVER. W 10-6 21,798 10/15 at New York. T 28-28 62,729 10/29 BUFFALO. W 10-3 30,060 11/5 at New York. T 28-28 62,729 10/29 BUFFALO. W 10-3 30,060 11/5 at Boston. L 7-18 19,422 11/12 at Denver. W 20-18 30,392 11/10 OAKLAND. L 7-19 36,375 12/10 OAKLAND. L 7-19 36,375 12/23 at Miami. W 41-10 25,982				ATTENDANCE
9/10 OAKLAND. W 31-0 31,763 9/18 at New York	9/3	DENVERW	45-7	
9/18 at New York	9/10			
9/25 at Buffalo. L 20-27 42,526 10/2 at Denver. L 38-40 27,203 10/16 NEW YORK W 24-0 30,823 10/23 MIAMI. L 13-20 23,173 10/30 at Kansas City. L 23-48 31,676 11/6 at Oakland L 23-38 34,102 11/13 at Boston. L 21-27 23,426 11/10 BUFFALO. L 20-42 27,312 12/4 SAN DIEGO. L 22-28 17,569 12/11 BOSTON. L 14-38 17,100 12/18 at Miami. L 28-29 20,045 1967: Won 9, Lost 4, Tied 1 Head Coach: Wally Lemm First—Eastern Division (AFL) ATTENDANCE 9/9 KANSAS CITY. L 20-25 28,003 9/17 at Buffalo. W 20-3 41,334 9/24 at San Diego. L 3-13 36,032 10/1 DENVER. W 10-6 21,798 10/15 at New York. T 28-28 62,729 10/29 BUFFALO. W 10-3 30,060 10/29 BUFFALO. W 10-3 30,060 10/29 BUFFALO. W 10-3 30,065 10/29 BUFFALO. W 10-3 30,065 11/5 at Boston. L 7-18 19,422 11/12 at Denver. W 20-18 30,392 11/12 at Denver. W 20-18 30,392 11/12 at Denver. W 27-6 28,044 12/3 MIAMI. W 17-14 20,979 12/10 OAKLAND. L 7-19 36,375 12/10 OAKLAND. L 7-19 36,375 12/23 at Miami. W 41-10 25,982	9/18			54,681
10/16 NEW YORK W 24-0 30,823 10/23 MIAM	9/25	at BuffaloL	20-27	42,526
10/16 NEW YORK W 24-0 30,823 10/23 MIAM	10/2			27,203
10/30	10/16		24-0	30,823
11/6	10/23			
11/13 at Boston			23-48	31,676
12/4 SAN DIEGO		at Oakland I		
12/4 SAN DIEGO				34,102
12/11 BOSTON		at BostonL	21-27	34,102 23,426
12/18 at Miami L 28-29 20,045 1967: Won 9, Lost 4, Tied 1 First—Eastern Division (AFL) Head Coach: Wally Lemm ATTENDANCE 9/9 KANSAS CITY L 20-25 28,003 9/17 at Buffalo W 20-3 41,334 9/24 at San Diego L 3-13 36,032 10/1 DENVER W 10-6 21,798 10/15 at New York T 28-28 62,729 10/22 at Kansas City W 24-19 46,365 10/29 BUFFALO W 10-3 30,060 11/5 at Boston L 7-18 19,422 11/12 at Denver W 20-18 30,392 11/26 BOSTON W 27-6 28,044 12/3 MIAMI W 17-14 20,979 12/16 SAN DIEGO W 24-17 19,870 12/23 at Miami W 41-10 25,982	11/20	at BostonL BUFFALOL	21-27 20-42	23,426 27,312
1967: Won 9, Lost 4, Tied 1 Head Coach: Wally Lemm	11/20 12/4	at Boston	21-27 20-42 22-28	23,426 27,312 17,569
Section Proceed of the Company o	11/20 12/4 12/11	at Boston	21-27 20-42 22-28 14-38	23,426 27,312 17,569 17,100
9/9 KANSAS CITY. L 20-25 28,003 9/17 at Buffalo. W 20-3 41,334 9/24 at San Diego. L 3-13 36,032 10/1 DENVER. W 10-6 21,798 10/15 at New York. T 28-28 62,729 10/22 at Kansas City. W 24-19 46,365 10/29 BUFFALO. W 10-3 30,060 11/5 at Boston. L 7-18 19,422 11/12 at Denver. W 20-18 30,392 11/26 BOSTON. W 27-6 28,044 12/3 MIAMI W 17-14 20,979 12/10 OAKLAND. L 7-19 36,375 12/16 SAN DIEGO. W 24-17 19,870 12/23 at Miami W 41-10 25,982	11/20 12/4 12/11 12/18	at Boston	21-27 20-42 22-28 14-38 28-29	23,426 27,312 17,569 17,100 20,045
9/9 KANSAS CITY. L 20-25 28,003 9/17 at Buffalo. W 20-3 41,334 9/24 at San Diego. L 3-13 36,032 10/1 DENVER. W 10-6 21,798 10/15 at New York. T 28-28 62,729 10/22 at Kansas City. W 24-19 46,365 10/29 BUFFALO. W 10-3 30,060 11/5 at Boston. L 7-18 19,422 11/12 at Denver. W 20-18 30,392 11/26 BOSTON. W 27-6 28,044 12/3 MIAMI W 17-14 20,979 12/10 OAKLAND. L 7-19 36,375 12/16 SAN DIEGO. W 24-17 19,870 12/23 at Miami W 41-10 25,982	11/20 12/4 12/11 12/18	at Boston	21-27 20-42 22-28 14-38 28-29	23,426 27,312 17,569 17,100 20,045
9/17 at Buffalo W 20-3 41,334 9/24 at San Diego L 3-13 36,032 10/1 DENVER W 10-6 21,798 10/15 at New York T 28-28 62,729 10/22 at Kansas City W 24-19 46,365 10/29 BUFFALO W 10-3 30,060 11/5 at Boston L 7-18 19,422 11/12 at Denver W 20-18 30,392 11/12 at Denver W 20-18 30,392 11/26 BOSTON W 27-6 28,044 12/3 MIAMI W 17-14 20,979 12/10 OAKLAND L 7-19 36,375 12/10 SAN DIEGO W 24-17 19,870 12/23 at Miami W 41-10 25,982	11/20 12/4 12/11	at Boston	21-27 20-42 22-28 14-38 28-29	23,426 27,312 17,569 17,100 20,045 ach: Wally Lemm
9/24 at San Diego	11/20 12/4 12/11 12/18 1967:	at Boston	21-27 20-42 22-28 14-38 28-29 Head Coa	23,426 27,312 17,569 17,100 20,045 ach: Wally Lemm
10/1 DENVER. W 10-6 21,798 10/15 at New York T 28-28 62,729 10/22 at Kansas City W 24-19 46,365 10/29 BUFFALO W 10-3 30,060 11/5 at Boston L 7-18 19,422 11/12 at Denver W 20-18 30,392 11/26 BOSTON W 27-6 28,044 12/3 MIAMI W 17-14 20,979 12/10 OAKLAND L 7-19 36,375 12/16 SAN DIEGO W 24-17 19,870 12/23 at Miami W 41-10 25,982	11/20 12/4 12/11 12/18 1967:	at Boston	21-27 20-42 22-28 14-38 28-29 Head Cos	23,426 27,312 17,569 17,100 20,045 ach: Wally Lemm ATTENDANCE 28,003
10/15 at New York. T 28-28 62,729 10/22 at Kansas City. W 24-19 46,365 10/29 BUFFALO. W 10-3 30,060 11/5 at Boston. L 7-18 19,422 11/12 at Denver. W 20-18 30,392 11/26 BOSTON. W 27-6 28,044 12/3 MLAMI W 17-14 20,979 12/10 OAKLAND. L 7-19 36,375 12/15 SAN DIEGO. W 24-17 19,870 12/23 at Miami W 41-10 25,982	11/20 12/4 12/11 12/18 1967: 9/9 9/17	at Boston	21-27 20-42 22-28 14-38 28-29 Head Cos 20-25 20-3	23,426 27,312 17,569 17,100 20,045 ach: Wally Lemm ATTENDANCE 28,003 41,334
10/22 at Kansas City. W 24-19 46,365 10/29 BUFFALO. W 10-3 30,060 11/5 at Boston. L 7-18 19,422 11/12 at Denver. W 20-18 30,392 11/26 BOSTON. W 27-6 28,044 12/3 MIAMI. W 17-14 20,979 12/10 OAKLAND. L 7-19 36,375 12/16 SAN DIEGO. W 24-17 19,870 12/23 at Miami. W 41-10 25,982	11/20 12/4 12/11 12/18 1967: 9/9 9/17 9/24	at Boston	21-27 20-42 22-28 14-38 28-29 Head Coa 20-25 20-3 3-13	23,426 27,312 17,569 17,100 20,045 ach: Wally Lemm ATTENDANCE 28,003 41,334 36,032
10/29 BUFFALO W 10-3 30,060 11/5 at Boston .1 7-18 19,422 11/12 at Denver W 20-18 30,392 11/26 BOSTON W 27-6 28,044 12/3 MIAMI W 17-14 20,979 12/10 OAKLAND L 7-19 36,375 12/16 SAN DIEGO W 24-17 19,870 12/23 at Miami W 41-10 25,982 AFL CHAMPIONSHIP GAME	11/20 12/4 12/11 12/18 1967: 9/9 9/17 9/24	at Boston	21-27 20-42 22-28 14-38 28-29 Head Cos 20-25 20-3 3-13 10-6	23,426 27,312 17,569 17,100 20,045 ach: Wally Lemm ATTENDANCE 28,003 41,334 36,032 21,798
11/12 at Denver. W 20-18 30,392 11/26 BOSTON. W 27-6 28,044 12/3 MIAMI. W 17-14 20,979 12/10 OAKLAND. 1. 7-19 36,375 12/16 SAN DIEGO W 24-17 19,870 12/23 at Miami W 41-10 25,982 AFL CHAMPIONSHIP GAME	11/20 12/4 12/11 12/18 1967: 9/9 9/17 9/24 10/1 10/15 10/22	at Boston	21-27 20-42 22-28 14-38 28-29 Head Cos 20-25 20-3 3-13 10-6 28-28 24-19	23,426 27,312 17,569 17,100 20,045 ach: Wally Lemm ATTENDANCE 28,003 41,334 36,032 21,798 62,729 46,365
11/12 at Denver. W 20-18 30,392 11/26 BOSTON. W 27-6 28,044 12/3 MIAMI. W 17-14 20,979 12/10 OAKLAND. L 7-19 36,375 12/16 SAN DIEGO. W 24-17 19,870 12/23 at Miami. W 41-10 25,982 AFL CHAMPIONSHIP GAME	11/20 12/4 12/11 12/18 1967: 9/9 9/17 9/24 10/1 10/15 10/12 10/29	at Boston	21-27 20-42 22-28 14-38 28-29 Head Cos 20-25 20-3 3-13 10-6 28-28 24-19 10-3	23,426 27,312 17,569 17,100 20,045 ach: Wally Lemm ATTENDANCE 28,003 41,334 436,032 21,798 62,729 46,365 30,060
11/26 BOSTON W 27-6 28,044 12/3 MIAMI W 17-14 20,979 12/10 OAKLAND L 7-19 36,375 12/16 SAN DIEGO W 24-17 19,870 12/23 at Miami W 41-10 25,982 AFL CHAMPIONSHIP GAME	11/20 12/4 12/11 12/18 1967: 9/9 9/17 9/24 10/1 10/15 10/29 11/5	at Boston	21-27 20-42 22-28 14-38 28-29 Head Coa 20-25 20-3 3-13 10-6 28-28 24-19 10-3 7-18	23,426 27,312 17,569 17,100 20,045 ATTENDANCE 28,003 41,334 36,032 21,798 62,729 46,365 30,060 19,422
12/10 OAKLAND L 7-19 36,375 12/16 SAN DIEGO W 24-17 19,870 12/23 at Miami W 41-10 25,982 AFL CHAMPIONSHIP GAME	11/20 12/4 12/11 12/18 1967: 9/9 9/17 9/24 10/1 10/15 10/22 10/29 11/5 11/12	at Boston	21-27 20-42 22-28 14-38 28-29 Head Coa 20-25 20-3 3-13 10-6 28-28 24-19 10-3 7-18	23,426 27,312 17,569 17,100 20,045 ATTENDANCE 28,003 41,334 36,032 21,798 62,729 46,365 30,060 19,422
12/16 SAN DIEGO	11/20 12/4 12/11 12/11 12/18 1967: 9/9 9/17 9/24 10/15 10/22 10/29 11/5 11/12 11/26	at Boston	21-27 20-42 22-28 14-38 28-29 Head Coa 20-25 20-3 3-13 10-6 28-28 24-19 10-3 7-18 20-18 27-6	23,426 27,312 17,569 17,100 20,045 ACTENDANCE 28,003 41,334 36,032 21,798 62,729 46,365 30,060 19,422 30,392 28,044
12/23 at Miami	11/20 12/4 12/11 12/118 1967: 1967: 19 /9 9/17 9/24 10/1 10/15 10/22 11/5 11/12 11/26 12/3	at Boston	21-27 20-42 22-28 14-38 28-29 Head Coa 20-25 20-3 3-13 10-6 28-28 24-19 10-3 7-18 20-18 27-6 17-14	23,426 27,312 17,569 17,100 20,045 ATTENDANCE 28,003 41,334 36,032 21,798 62,729 46,365 30,060 19,422 30,392 28,044 20,979
AFL CHAMPIONSHIP GAME	11/20 12/4 12/11 12/18 1967: 1967: 9/9 9/17 9/24 10/1 10/12 10/22 10/29 11/5 11/5 11/12 11/26 12/3 12/10	at Boston	21-27 20-42 22-28 14-38 28-29 Head Cos 20-25 20-3 3-13 10-6 28-28 24-19 10-3 7-18 20-18 27-6 17-14	23,426 27,312 17,569 17,100 20,045 ach: Wally Lemm ATTENDANCE 28,003 41,334 46,032 21,798 62,729 46,365 30,060 19,422 30,392 28,044 20,979 36,375
	11/20 12/4 12/11 12/18 1967: 9/9 9/17 9/24 10/15 10/22 10/22 11/5 11/12 11/26 12/3 12/10 12/16	at Boston	21-27 20-42 22-28 14-38 28-29 Head Coa 20-25 20-3 3-13 10-6 28-28 24-19 10-3 7-18 20-18 27-6 17-14 7-19 24-17	23,426 27,312 17,569 17,100 20,045 ACTENDANCE 28,003 41,334 36,032 21,798 62,729 46,365 30,060 19,422 30,392 28,044 20,979 36,375 19,870
12/31 at OaklandL 7-40 53,330	11/20 12/4 12/11 12/18 1967: 1967: 9/9 9/17 9/24 10/1 10/15 10/22 10/29 11/5 11/12 11/26 12/3 12/10	at Boston	21-27 20-42 22-28 14-38 28-29 Head Coa 20-25 20-3 3-13 10-6 28-28 24-19 10-3 7-18 20-18 27-6 17-14 7-19 24-17	23,426 27,312 17,569 17,100 20,045 ACTENDANCE 28,003 41,334 36,032 21,798 62,729 46,365 30,060 19,422 30,392 28,044 20,979 36,375 19,870
	11/20 12/4 12/11 12/18 1967: 9/9 9/17 9/24 10/15 10/22 10/22 11/5 11/12 11/26 12/3 12/16 12/16 12/23	at Boston	21-27 20-42 22-28 14-38 28-29 Head Coa 20-25 20-3 3-13 10-6 28-28 24-19 10-3 7-18 20-18 20-18 27-6 17-14 7-19 24-17 41-10 GAME	23,426 27,312 17,569 17,100 20,045 ach: Wally Lemm ATTENDANCE 28,003 41,334 36,032 21,798 62,729 46,365 30,060 19,422 30,392 28,044 20,979 36,375 19,870 25,982

1968:	Won 7, Lost 7 Second—Eastern Division (AFL)	Head Coa	ch: Wally Lemm
9/9 9/14 9/21 9/29 10/6 10/13 10/20 10/27 11/3 11/10 11/17 11/28 12/7 12/15	KANSAS CITY	21-26 24-10 14-30 15-24 7-24 16-0 14-20 30-7 27-17 7-26 38-17 10-24 35-6 45-17	45,083 40,067 46,217 46,098 36,109 32,502 51,710 34,339 24,012 60,242 36,075 48,493 34,110 34,198
1969:	Won 6, Lost 6, Tied 2 Second—Eastern Division (AFL)	Head Coad	:h: Waliy Lemm
9/14 9/21 9/28 10/25 10/12 10/19 10/26 11/2 11/9 11/16 11/23 11/27 12/6 12/14	at Oakland. L at Buffalo	17-21 17-3 22-10 28-14 0-24 17-26 24-21 0-24 31-31 20-20 32-7 17-21 26-34 27-23	49,361 40,146 41,086 46,485 45,805 63,841 45,348 19,006 45,298 45,002 27,281 40,065 51,923 39,215
12/21	AFL PLAYOFF GAN	4E 7-56	53,539
1970:	Won 3, Lost 10, Tled 1		:h: Wally Lemm
9/20 9/27 10/4 10/11 10/18 10/25 11/1 11/15 11/22 11/29 12/7 12/13 12/20	at Pittsburgh. W MIAMI L at Cincinnati W BALTIMORE L PITTSBURGH L at San Diego T at St. Louis L at Kansas City L SAN FRANCISCO L at Cleveland L DENVER W CLEVELAND L CINCINNATI L at Division L	19-7 10-20 20-13 20-24 3-7 31-31 0-44 9-24 20-30 14-28 31-21 10-21 20-30 10-52	45 538 39 840 55,094 46,050 42,799 41,427 47,911 49,810 43,040 74,723 35,733 50,528 34,435 50,504
1971:	Won 4, Lost 9, Tied 1 Third—Central Division	Head Coa	nch: Ed Hughes
9/19 9/26 10/3 10/10 10/17 10/24 10/31 11/7 11/21 11/28 12/5 12/12 12/19	at Cleveland L KANSAS CITY L NEW ORLEANS T at Washington L DETROIT L at Pittsburgh L CINCINNAT W at New England L at Cincinnat L CLEVELAND L PITTSBURGH W SAN DIEGO W	0-31 16-20 13-13 13-22 7-31 16-23 10-6 20-28 21-41 13-28 24-37 29-3 20-14 49-33	73,387 46,498 47,966 54,041 45,885 45,885 45,872 37,947 53,155 54,705 59,390 37,921 37,778 28,107 35,959

,

÷

1972:	Won 1, Lost 13 Fourth—Central Division	Head Coach	: Bill Peterson
			ATTENDANCE
9/17	at DenverL	17-30	51,656
9/24	at Miami	13-34 26-20	77,821
10/1	NEW YORKW	26-20	51,423
10/9	OAKLANDL	0-34	51,423 51,378
10/15	at PittsburghL	7-24	42,929
10/22	CLEVELANDL	17-23	38,113
10/29	at CincinnatiL	7-30	59,409
11/5	at ClevelandL	0-20	61,985
11/12	PHILADELPHIAL	17-18	34.175
11/19	GREEN BAYL	10-23	41,752
11/26	at San DiegoL	20-34	46,289
12/3	at AtlantaL	10-20	58,850
12/10	PITTSBURGHL	3-9	36,528 32,482
12/17	CINCINNATIL	17-61	32,482
1973:	Won 1, Lost 13 Head Co Fourth—Central Division	ach: Bill Peter Sid Gilli	rson (5 Games) man (9 Games)
			ATTENDANCE
9/16	at New York GiantsL	14-34	57,979
9/23	at CincinnatiL	10-24	51.823
9/30	PITTSBURGH L	7-36	39,331
10/7	PITTSBURGHL LOS ANGELES RAMSL	26-31	34,874
10/14	DENVERL	20-48	32,801
10/21	at ClevelandL	13-42	61.146
10/28	at ChicagoL	14-35	43,755 52,707 37,280
11/4	at BaltimoreW	31-27	52,707
11/11	CLEVELANDL	13-23	37,280
11/18	at Kansas CityL	14-39	68,444 27,344
11/25	at Kansas CityL NEW ENGLANDL	0-32	27,344
12/2	OAKLANDL	6-17	25,801
12/9	at PittsburghL	7-33	38,004
12/16	CINCINNATIL	24-27	21,955
1974:	Won 7, Lost 7 Second (Tied)—Central Division		:h: Sid Gillman
1974:	Won 7, Lost 7 Second (Tied)—Central Division		
	Second (Tied)—Central Division	1	ATTENDANCE
9/15	Second (Tied)—Central Division	21-14	ATTENDANCE 25,317
9/15 9/22	Second (Tied)—Central Division	21-14 7-20	ATTENDANCE 25,317 58,988
9/15 9/22 9/29	Second (Tied)—Central Division SAN DIEGO	21-14 7-20 7-17	ATTENDANCE 25,317 58,988 28,538
9/15 9/22 9/29 10/6	Second (Tied)—Central Division SAN DIEGO	21-14 7-20 7-17 7-13	ATTENDANCE 25,317 58,988 28,538 30,049
9/15 9/22 9/29 10/6 10/13	Second (Tied)—Central Division SAN DIEGO W at Cleveland L KANSAS CITY L PITTSBURGH L at Minperseta L	21-14 7-20 7-17 7-13 10-51	ATTENDANCE 25,317 58,988 28,538 30,049
9/15 9/22 9/29 10/6 10/13 10/20	Second (Tied)—Central Division SAN DIEGO	21-14 7-20 7-17 7-13 10-51 27-31	ATTENDANCE 25,317 58,988 28,538 30,049 48,006 26,371 55 434
9/15 9/22 9/29 10/6 10/13 10/20 10/27	Second (Tied)—Central Division SAN DIEGO W at Cleveland L KANSAS CITY L PITTSBURGH L at Minnesota L ST LOUIS L at Cincinnati W	21-14 7-20 7-17 7-13 10-51 27-31 34-21	ATTENDANCE 25,317 58,988 28,538 30,049 48,006 26,371 55 434
9/15 9/22 9/29 10/6 10/13 10/20 10/27 11/3	Second (Tied)—Central Division SAN DIEGO W at Cleveland L KANSAS CITY L PITTSBURGH L at Minnesota L ST. LOUIS L at Cincinnati W at New York Jets W at Ruffalo W	21-14 7-20 7-17 7-13 10-51 27-31 34-21 27-22	ATTENDANCE 25,317 58,988 28,538 30,049 48,006 26,371 55 434
9/15 9/22 9/29 10/6 10/13 10/20 10/27 11/3 11/10	Second (Tied)—Central Division SAN DIEGO W at Cleveland L KANSAS CITY L PITTSBURGH L at Minnesota L ST. LOUIS L at Cincinnati W at New York Jets W at Ruffalo W	21-14 7-20 7-17 7-13 10-51 27-31 34-21	25,317 58,988 28,538 30,049 48,006 26,371 55,434 47,218 79,223
9/15 9/22 9/29 10/6 10/13 10/20 10/27 11/3 11/10 11/17	Second (Tied)—Central Division SAN DIEGO W at Cleveland L KANSAS CITY L PITTSBURGH L at Minnesota L ST. LOUIS L at Cincinnati W at New York Jets W at Buffalo W CINCINNATI W	21-14 7-20 7-17 7-13 10-51 27-31 34-21 27-22 21-9	25,317 58,988 28,538 30,049 48,006 26,371 55,434 47,218 79,223 44,054
9/15 9/22 9/29 10/6 10/13 10/20 10/27 11/3 11/10 11/17	Second (Tied)—Central Division	21-14 7-20 7-17 7-13 10-51 27-31 34-21 27-22 21-9 20-3	25,317 58,988 28,538 30,049 48,006 26,371 55,434 47,218 79,223 44,054 49,775
9/15 9/22 9/29 10/6 10/13 10/20 10/27 11/3 11/10 11/17 11/24 12/1	Second (Tied)—Central Division	21-14 7-20 7-17 7-13 10-51 27-31 34-21 27-22 21-9 20-3 0-10	ATTENDANCE 25,317 58,988 28,538 30,049 48,006 26,371 55,434 47,218 79,223 44,054 49,775 41,195
9/15 9/22 9/29 10/6 10/13 10/20 10/27 11/3 11/10 11/17	Second (Tied)—Central Division	21-14 7-20 7-17 7-13 10-51 27-31 34-21 27-22 21-9 20-3 0-10 13-10	25,317 58,988 28,538 30,049 48,006 26,371 55,434 47,218 79,223 44,054 49,775
9/15 9/22 9/29 10/6 10/13 10/20 10/27 11/3 11/10 11/17 11/24 12/1 12/8	Second (Tied)—Central Division	21-14 7-20 7-17 7-13 10-51 27-31 34-21 27-22 21-9 20-3 0-10 13-10 14-38 28-24	25,317 58,988 28,538 30,049 48,006 26,371 55,434 47,218 79,223 44,054 49,775 41,195 47,142
9/15 9/22 9/29 10/6 10/13 10/20 11//3 11/10 11/17 11/24 12/1 12/8 12/15	Second (Tied)—Central Division	21-14 7-20 7-17 7-13 10-51 27-31 34-21 27-22 21-9 20-3 0-10 13-10 14-38 28-24	ATTENDANCE 25,317 58,988 28,538 30,049 48,006 26,371 55,434 47,218 79,223 44,054 49,775 41,195 47,142 33,299 "Bum" Phillips
9/15 9/22 9/29 10/6 10/13 10/20 10/27 11/3 11/10 11/17 11/24 12/1 12/8 12/15	Second (Tied)—Central Division	21-14 7-20 7-17 7-13 10-51 27-31 34-21 27-22 21-9 20-3 0-10 13-10 14-38 28-24	ATTENDANCE 25,317 58,988 28,538 30,049 48,006 26,371 55,434 47,218 79,223 44,054 49,775 41,195 47,142 33,299 "Bum" Phillips ATTENDANCE
9/15 9/22 9/29 10/6 10/13 10/20 10/27 11/13 11/10 11/17 12/8 12/1 12/8 12/15 1975:	Second (Tied)—Central Division	21-14 7-20 7-17 7-13 10-51 27-31 34-21 27-22 21-9 20-3 0-10 13-10 14-38 28-24	ATTENDANCE 25,317 58,988 28,538 30,049 48,006 26,371 55,434 47,218 79,223 44,054 49,775 41,195 47,142 33,299 "Bum" Phillips ATTENDANCE 54,212
9/15 9/22 9/29 10/6 10/13 10/20 10/27 11/3 11/10 11/17 11/24 12/15 1975:	Second (Tied)—Central Division	21-14 7-20 7-17 7-13 10-51 27-31 34-21 27-22 21-9 20-3 0-10 13-10 14-38 28-24	ATTENDANCE 25,317 58,988 28,538 30,049 48,006 26,371 55,434 47,218 79,223 44,054 49,775 41,195 47,142 33,299 "Bum" Phillips ATTENDANCE 54,212
9/15 9/22 9/29 10/6 10/13 10/20 10/27 11/3 11/10 11/17 12/1 12/1 12/15 1975:	Second (Tied)—Central Division	21-14 7-20 7-17 7-13 10-51 27-31 34-21 27-22 21-9 20-3 0-10 13-10 14-38 28-24	ATTENDANCE 25,317 58,988 28,538 30,049 48,006 26,371 55,434 47,218 79,223 44,054 49,775 41,195 47,142 33,299 "Bum" Phillips ATTENDANCE 54,212 37,602 45,321
9/15 9/22 9/29 10/6 10/13 10/20 10/27 11/10 11/17 12/1 12/8 12/15 1975: 9/21 9/28 10/5	Second (Tied)—Central Division	21-14 7-20 7-17 7-13 10-51 27-31 34-21 27-22 21-9 20-3 0-10 13-10 14-38 28-24 1 Coach: O.A.	ATTENDANCE 25,317 58,988 28,538 30,049 48,006 26,371 55,434 47,218 79,223 44,054 49,775 41,195 47,142 33,299 "Bum" Phillips ATTENDANCE 54,212 37,602 45,321 49,984
9/15 9/22 9/29 10/6 10/13 10/20 10/27 11/10 11/17 11/12 12/1 12/15 1975: 9/21 9/28 10/5 10/12	Second (Tied)—Central Division	21-14 7-20 7-17 7-13 10-51 27-31 34-21 27-22 21-9 20-3 0-10 13-10 14-38 28-24 1 Coach: O.A.	ATTENDANCE 25,317 58,988 28,538 30,049 48,006 26,371 55,434 47,218 79,223 44,054 49,775 41,195 47,142 33,299 "Bum" Phillips ATTENDANCE 54,212 37,602 45,321 49,984 51,911
9/15 9/22 9/29 10/6 10/13 10/20 10/27 11/3 11/10 11/17 12/1 12/8 12/15 1975: 9/21 9/28 10/5 10/12 10/12	Second (Tied)—Central Division	21-14 7-20 7-17 7-13 10-51 27-31 34-21 27-22 21-9 20-3 0-10 13-10 14-38 28-24 I Coach: O.A.	ATTENDANCE 25,317 58,988 28,538 30,049 48,006 26,371 55,434 47,218 79,223 44,054 49,775 41,195 47,142 33,299 "Bum" Phillips ATTENDANCE 54,212 37,602 45,321 49,984 51,911 50,084
9/15 9/22 9/29 10/6 10/13 10/20 10/27 11/3 11/10 11/17 12/1 12/8 12/15 1975: 9/21 9/28 10/5 10/12 10/19 10/26	Second (Tied)—Central Division	21-14 7-20 7-17 7-13 10-51 27-31 34-21 27-22 21-9 20-3 0-10 13-10 14-38 28-24 1 Coach: O.A.	ATTENDANCE 25,317 58,988 28,538 30,049 48,006 26,371 55,434 47,218 79,223 44,054 49,775 41,195 47,142 33,299 "Bum" Phillips ATTENDANCE 54,212 37,602 45,321 49,984 51,911 50,084 65,449
9/15 9/22 9/29 10/6 10/13 10/20 11/3 11/10 11/17 11/12 12/1 12/8 12/15 1975: 	Second (Tied)—Central Division	21-14 7-20 7-17 7-13 10-51 27-31 34-21 27-22 21-9 20-3 0-10 13-10 14-38 28-24 1 Coach: O.A.	ATTENDANCE 25,317 58,988 28,538 30,049 48,006 26,371 55,434 47,218 79,223 44,054 49,775 41,195 47,142 33,299 "Bum" Phillips ATTENDANCE 54,212 37,602 45,321 49,984 51,911 50,084 65,449 49,460
9/15 9/22 9/29 10/6 10/13 10/20 10/27 11/3 11/10 11/17 12/1 12/1 12/1 12/15 1975: 9/21 9/28 10/5 10/12 10/26 11/2 11/9	Second (Tied)—Central Division	21-14 7-20 7-17 7-13 10-51 27-31 34-21 27-22 21-9 20-3 0-10 13-10 14-38 28-24 1 Coach: O.A. 7-0 33-17 19-21 40-10 13-10 13-10 24-8 17-13 17-24 20-19	ATTENDANCE 25,317 58,988 28,538 30,049 48,006 26,371 55,434 47,218 79,223 44,054 49,775 41,195 47,142 33,299 "Bum" Phillips ATTENDANCE 54,212 37,602 45,321 49,984 51,911 50,084 65,449 49,460 51,755
9/15 9/22 9/29 10/6 10/13 10/20 11/3 11/10 11/17 11/24 12/1 12/15 1975: 	Second (Tied)—Central Division SAN DIEGO	21-14 7-20 7-17 7-13 10-51 27-31 34-21 27-22 21-9 20-3 0-10 13-10 14-38 28-24 1 Coach: O.A. 7-0 33-17 19-21 40-10 13-10 13-10 24-8 17-13 17-24 20-19	ATTENDANCE 25,317 58,988 28,538 30,049 48,006 26,371 55,434 47,218 79,223 44,054 49,775 41,195 47,142 33,299 "Bum" Phillips ATTENDANCE 54,212 37,602 45,321 49,984 51,911 50,084 65,449 49,460 51,755
9/15 9/22 9/29 10/6 10/13 10/20 10/27 11/3 11/10 11/17 12/1 12/8 12/15 1975: 9/21 9/28 10/5 10/12 10/26 11/2 11/3	Second (Tied)—Central Division SAN DIEGO Wat Cleveland L KANSAS CITY L PITTSBURGH L at Minnesota L ST. LOUIS L at Cincinnati Wat New York Jets Wat Buffalo. WCINCINNATI L CLEVELAND WEND WAT SHORT	21-14 7-20 7-17 7-13 10-51 27-31 34-21 27-22 21-9 20-3 0-10 13-10 14-38 28-24 I Coach: O.A. 7-0 33-17 19-21 40-10 13-10 24-8 17-13 17-24 20-19 9-32 19-23	ATTENDANCE 25,317 58,988 28,538 30,049 48,006 26,371 55,434 47,218 79,223 44,054 49,775 41,195 47,142 33,299 "Bum" Phillips ATTENDANCE 54,212 37,602 45,321 49,984 51,911 50,084 65,449 49,460 51,755 51,851 59,574
9/15 9/22 9/29 10/6 10/13 10/20 10/27 11/3 11/10 11/17 12/8 12/15 1975: 9/21 9/21 9/28 10/5 10/12 10/19 11/16 11/24 11/30	Second (Tied)—Central Division	21-14 7-20 7-17 7-13 10-51 27-31 34-21 27-22 21-9 20-3 0-10 13-10 14-38 28-24 1 Coach: O.A. 7-0 33-17 19-21 40-10 13-10 13-10 24-8 17-13 17-24 20-19	ATTENDANCE 25,317 58,988 28,538 30,049 48,006 26,371 55,434 47,218 79,223 44,054 49,775 41,195 47,142 33,299 "Bum" Phillips ATTENDANCE 54,212 37,602 45,321 49,984 51,911 50,084 65,449 49,460 51,755 51,851 59,574 49,618 54,020
9/15 9/22 9/29 10/6 10/13 10/20 10/27 11/3 11/10 11/17 12/1 12/8 12/15 1975: 9/21 9/28 10/5 10/12 10/12 10/12 11/2 11/3	SAN DIEGO W at Cleveland L KANSAS CITY L PITTSBURGH L at Minnesota L ST. LOUIS L at Cincinnati W at Buffalo W CINCINNATI W DALLAS L at Pittsburgh W Won 10, Lost 4 Head Third—Central Division at New England W SAN DIEGO W WASHINGTON W AT PITTSBURGH L AI MIAMI W PITTSBURGH L AI Cleveland W ASHINGTON W WASHINGTON W WASHINGTON W DETROIT W AT PITTSBURGH L AI Clevicinati L	21-14 7-20 7-17 7-13 10-51 27-31 34-21 27-22 21-9 20-3 0-10 13-10 14-38 28-24 1 Coach: O.A. 7-0 33-17 19-21 40-10 13-10 24-8 17-13 17-24 20-19 9-32 19-23 27-13	ATTENDANCE 25,317 58,988 28,538 30,049 48,006 26,371 55,434 47,218 79,223 44,054 49,775 41,195 47,142 33,299 "Bum" Phillips ATTENDANCE 54,212 37,602 45,321 49,984 51,911 50,084 65,449 49,460 51,755 51,851 59,574

1976:	Won 5, Lost 9 Fourth—Central Division	Head	Coach: O.A.	"Bum" Phillips
				ATTENDANCE
9/12	TAMPA BAY	W	20-0	43,911
9/19	at Buffalo		13-3	63,667
9/26 10/3	OAKLANDat New Orleans		13-14 31-26	45,426
10/10	DENVER		17-3	56,561 51,041
10/17	at San Diego	L	27-30	33,327
10/24	CINCINNATI		7-27	50,968
11/1 11/7	at Baltimore CLEVELAND		14-38 7-21	60,020 47,073
11/14	at Cincinnati		27-31	59,574
11/21	at Pittsburgh		16-32	47,947
11/28 12/5	at Cleveland		20-14 10-13	41,039
12/11	PITTSBURGH		0-21	60,226 52,437
1977:	Won 8, Lost 6 Second (Tied)—Central Div	Head rision	Coach: O.A.	"Bum" Phillips
				ATTENDANCE
9/18	NEW YORK JETS	W	20-0	42,181
9/25 10/2	at Green Bayat Miami		16-10 7-27	56,627
10/9	PITTSBURGH		27-10	51,973 51,644
10/16	CLEVELAND	L	23-24	50,738
10/23	at Pittsburgh	Ļ	10-27	48,517
10/30 11/6	at Cincinnati		10-13* 47-0	53,194 51,177
11/13	at Oakland	L	29-34	54,598
11/20	at Seattle	W	22-10	63,817
11/27 12/4	KANSAS CITY DENVER		34-20 14-24	47,701
12/11	at Cleveland		19-15	51,455 46,788
12/18	CINCINNATI		21-16	50,924
*Overtime 1978:	Won 10, Lost 6	Hood	Coach: O A	"Dum" Dhilline
1510.	Second—Central Division	IICAU	Coacii: O.A.	"Bum" Phillips
				ATTENDANCE
9/3	at Atlanta	L	14-20	59,733
9/10	at Kansas City	W	20-17	41,754
9/17 9/24	SAN FRANCÍSCOLOS ANGELES RAMS	w	20-19 6-10	49,242 49,216
10/1	at Cleveland		16-13	73,481
10/8	at Oakland		17-21	54,468
10/15 10/23	BUFFALOat Pittsburgh		17-10 24-17	51,207
10/29	at Cincinnati		13-28	48,021 56,346
11/5	CLEVELAND	W	14-10	51,024
11/12	at New England		26-23	61,297
11/20 11/26	MIAMICINCINNATI		35-30 17-10	51,874 51,331
12/3	PITTSBURGH		3-13	55,133
12/10	at New Orleans		17-12	65,975
12/17	SAN DIEGO	∟	24-45	52,625
12/23	at Miami		AME 17-9	70.036
12/31	at New England		FF GAME 31-14	61,297
1/7	at Pittsburgh		GAME 5-34	49,417
1979:	Won 11, Lost 5	Head	Coach: O.A.	"Bum" Phillips
	Second—Central Division			
0.0			20.27	ATTENDANCE
9/2 9/9	at Washingtonat Pittsburgh	W	29-27 7-38	54,582 49,729
9/16	KANSAS CITY	W	20-6	45,654
9/23	at Cincinnati	W	30-27*	45,615
9/30 10/7	CLEVELANDST. LOUIS		31-10 17-24	48,915 53.043
10/14	at Baltimore		28-16	53,043 45.021
10/21	at Seattle	L	14-34	60,705
10/28	NEW YORK JETS	W	27-24*	45,825 70,273
11/5 11/11	at Miami OAKLAND		9-6 31-17	70,273 48,614
11/18	CINCINNATI	W	42-21	49,829
11/22	at Dallas		30-24	63,897
12/2 12/10	at Cleveland		7-14 20-17	69,112 55,293
12/16	PHILADELPHIA		20-26	49,407
				•

	AFC WILD CARD GA	ME	
12/23	DENVERW	13-7	48,776
12/29	at San Diego	17-14	51,192
1/6	at PittsburghL	13-27	50,475
*Overtime	·		WP PLUIS
1980:	Won 11, Lost 5 Head First (Tied)—Central Division	Coach: U.A	. "Bum Phillips
			ATTENDANCE
9/7	at PittsburghL	17-31	54,386 80,243
9/15 9/21	at ClevelandW BALTIMOREW	16-7 21-16	46,421
9/28	at CincinnatiW	13-10	50,413
10/5 10/12	SEATTLEL at Kansas CityL	7-26 20-21	46,860 75,048
10/19	TAMPA BAYW	20-14	48,167
10/26 11/2	at DenverW	23-3 20-16	49,189 74,717
11/10	NEW ENGLANDW	38-34	51,524 59,390
11/16	at ChicagoW	10-6	59,390 53,538
11/23 11/30	at New York JetsL CLEVELANDL	28-31* 14-17	52,528 51,514
12/4	PITTSBURGHW	6-0	53,960
12/14 12/21	at Green BayW MINNESOTAW	22-3 20-16	53,201 51,064
12/21			31,004
12/28	at OaklandL	AME 7-27	52,762
*Overtime		, =-	,
1981:	Won 7, Lost 9	Head	Coach: Ed Biles
	Third—Central Division		
0/6	at Los Angeles RamsW	27-20	ATTENDANCE 63,198
9/6 9/13	at ClevelandW	9-3	79,483
9/20	MIAMIL	9-20	47,379
9/27 10/4	at New York JetsL CINCINNATIW	17-33 17-10	50,309 44.350
10/4	SFATTI FW	35-17	42,671
10/18	at New EnglandL at PittsburghL	10-38	60,474 53,733
10/26 11/1	at CincinnatiL	13-26 21-34	52,732 54,736
11/8	OAKLANDW	17-16	45,519
11/15 11/22	at Kansas CityL NEW ORLEANSL	10-23 24-27	73,984 49,581
11/29	ATLANTAL	27-31	40,201
12/3	CLEVELANDW at San FranciscoL	17-13 6-28	44,502 55,707
12/13 12/20	PITTSBURGHW	21-20	41,056
1982:	Won 1, Lost 8	Head	Coach: Ed Biles
	Thirteenth—American Football	Conference	
			ATTENDANCE
9/12	at Cincinnati	6-27 23-21	53,268 43,117
9/19 11/21	PITTSBURGHL	10-24	42,338
11/28	PITTSBURGHL at New EnglandL	21-29	33,602
12/5 12/13	at New York GiantsL DALLASL	14-17 7-37	71,184 51,808
12/19	at PhiladelphiaL	14-35	44,119
12/26 1/2/83	CLEVELANDL CINCINNATIL	14-20 27-35	36,555 26,522
1983:	Won 2, Lost 14 Head Fourth—Central Division		Biles (6 Games) dley (10 Games)
			ATTENDANCE
9/4	GREEN BAYL	38-41*	44,073 37,531
9/11 9/18	at Los Angeles RaidersL PITTSBURGHL	6-20 28-40	37,521 44,150
9/25	at BuffaloL	13-30	60,070
10/2 10/9	at PittsburghL DENVERL	10-17 14-26	56,901 44,209
10/16	at MinnesotaL	14-34	58,910
10/23 10/30	KANSAS CITYL at ClevelandL	10-13* 19-25*	39,462 66,955
11/6	CINCINNATIL	14-55	39,706
11/13 11/20	DETROITW at CincinnatiL	27-17 10-38	40,660 46,375
11/20	at Tampa Bay	24-33	38.625
12/4	MIAMIL	17-24	39,434 29,746
12/11 12/18	CLEVELANDW at BaltimoreL	34-27 10-20	29,746 20,418
*Overtime			• -

1984:	Won 3, Lost 13 Fourth—Central Division	Head Coach:	Hugh Campbell
			ATTENDANCE
9/2	LOS ANGELES RAIDERSL	14-24	49,092
9/9 9/16	INDIANAPOLISL	21-35	43,820
9/23	at San DiegoL at AtlantaL	14-31 10-42	52,266 45,248
9/30	NEW ORLEANSL	10-27	43,108
10/7	at CincinnatiL	3-13	43,637
10/14	at MiamiL	10-28	54,435
10/21	SAN FRANCISCOL	21-34	39,900
10/28	CINCINNATIL	13-31	34,010
11/4	at PittsburghL	7-35	48,892
11/11 11/18	at Kansas CityW NEW YORK JETSW	17-16 31-20	44,464
11/25	at ClevelandL	10-27	40,141 46,077
12/2	PITTSBURGHW	23-20*	39,786
12/9	at Los Angeles RamsL	16-27	49,092
12/16 *Overtime	CLEVELANDL	20-27	33,676
1985:	Won 5, Lost 11 Head Coach	: Hugh Camp	bell (14 Games)
	Fourth—Central Division	Jerry Glar	ville (2 Games)
9/8	MIAMIw	26-23	ATTENDANCE 47,656
9/15	at WashingtonL	13-16	47,656 53,553
9/22	at PittsburghL	0-20	58,572
9/29 10/6	DALLASL	10-17	49,686
10/6 10/13	at DenverL CLEVELAND	20-31 6-21	74,699 38 386
10/13	CINCINNATIW	44-27	38,386 35,590
10/27	at St. LouisW	20-10	43,190
11/3	KANSAS CITYW	23-20	41,238
11/10	at BuffaloL	0-20	21,831
11/17	PITTSBURGHL	7-30	45,977
11/24 12/1	SAN DIEGOW	37-35 27-45	34,336
12/8	at CincinnatiL NEW YORK GIANTSL	14-35	46,140 36,576
12/15	at ClevelandL	21-28	50,793
12/22	at IndianapolisL	16-34	55,818
1986:	Won 5, Lost 11 Fourth—Central Division	Head Coach:	Jerry Glanville
	_		ATTENDANCE
9/7	at Green BayW	31-3	54,065
9/14 9/21	CLEVELANDL at Kansas CityL	20-23 13-27	46,049
9/28	PITTSBURGHL	16-22*	43,699 42,001
10/5	at DetroitL	13-24	41,960
10/12	CHICAGOL	7-20	46,026
10/19	at CincinnatiL	28-31	53,844
10/26	LOS ANGELES RAIDERSL	17-28	41,641
11/2	at MiamiL	7-28	43,804
11/9	CINCINNATIW	32-28	32,130
11/16 11/23	at PittsburghL INDIANAPOLISW	10-21 31-17	49,724 31,792
11/30	at ClevelandL	10-13*	62,309
12/7	at San DiegoL	0-27	40,103
12/14	MINNESOŤAW	23-10	32,738
12/21 *Overtime	BUFFALOW	16-7	31,409
1987:	Won 9, Lost 6 Second—Central Division	Head Coach:	Jerry Glanville
	Second—Central Division		
9/13	LOS ANGELES RAMSW	20-16	33,186
9/20	at BuffaloL	30-34	56,534
10/4	at DenverW	40-10	38,494
10/11	at ClevelandW	15-10	38,927 26,294
10/18	NEW ENGLANDL	7-21	26,294
10/25	ATLANTAW	37-33	29,062
11/1 11/8	at CincinnatiW at San FranciscoL	31-29 20-27	52,700 59,740
11/15	at PittsburghW	23-3	56,177
11/22	CLEVELANDL	7-40	51,161
11/29	at IndianapolisL	27-51	54,999 31,714
12/6	SAN DIEGOW	33-18	31,714
12/13	at New OrleansL	10-24	68,257
12/20 12/27	PITTSBURGHW CINCINNATIW	24-16 21-17	38,683 49,775
1/2	AFC WILD CARD		40.000
1/3	SEATTLEW	23-20*	49,622
1/10 *Overtime	at DenverL	OFF GAME 10-34	75,968

1988:	Won 10, Lost 6 Second (Tied)—Central Division	Head Coach:	Jerry Gianville
			ATTENDANCE
9/4	at IndianapolisW	17-14*	57,251
9/11	at IndianapolisW LOS ANGELES RAIDERSW	38-35	46,050
9/18	at New York Jets	3-45	64,683
9/25	NEW ENGLANDW	31-6	38,646
10/2	at PhiladelphiaL	23-32 7-6	64,692 30,134
10/9 10/16	KANSAS CITY W at Pittsburgh W	34-14	39,134 52,229
10/10	at Cincinnati	34-14 21-44	54,659 48,781
10/30	at CincinnatiL WASHINGTONW	41-17	48,781
11/7	CLEVELAND W	24-17	51,467
11/13	at SeattleL	24-27	60,446
11/20	PHOFNIX	38-20	43,843
11/24	at DallasW	25-17	50,845
12/4	PITTSBURGHL	34-37	47,791 50,269
12/11	CINCINNATIW	41-6 23-28	74,610
12/18	at CievelandL		74,010
12/24	at ClevelandW	AME 24-23	74,977
	AFC DIVISIONAL PLAYO	EE CAME	
1/1 *Overtime	at BuffaloL	10-17	79,532
1989:	Won 9, Lost 7 Second (Tied)—Central Division	Head Coach:	Jerry Glanville
			ATTENDANCE
9/10	at MinnesotaL	7-38	54,015
9/17	at San DiegoW	34-27	42,013
9/24	R(IFFALO I	41-47*	57,278
10/1	MIAMI W at New England L at Chicago W PITTSBURGH W	39-7	53,326
10/8	at New EnglandL	13-23	59,828
10/15	at ChicagoW	33-28	64,383
10/22	PITTSBURGHw	27-0	59,091
10/29	at ClevelandL	17-28	78,765 48,056
11/5 11/13	DETROITW	35-31 26-24	60,694
11/13	CINCINNATIW LOS ANGELES RAIDERSW	23-7	59,198
11/19 11/26	at Kaneae City	0-34	51.342
12/3	at PittsburghW	23-16	40.541
12/10	TAMPA BAYW	20-17	54,532
12/17	at CincinnatiL	7-61	47,510
12/23	CLEVELANDL	20-24	58,852
	AFC WILD CARD G	AME	
12/31 *Overtime	PITTSBURGHL	23-26*	58,306
1990:	Won 9, Lost 7	Head Coad	ch: Jack Pardee
	First (Tied)—Central Division		
		07.47	ATTENDANCE
9/9	at AtlantaL	27-47	56,222 54,814
9/16	at PittsburghL	9-20 24-10	50,003
9/23 9/30	at Atlanta L at Pittsburgh L INDIANAPOLIS W at San Diego W	17-7	48 762
9/30 10/7	SAN FRANCISCOL	21-24	50,093 48,762 59,931
i0/14	CINCINNATI W	48-17	53,501
10/14 10/21	NEW ORLEANSW	23-10	53,501 57,908
10/28	NEW YORK JETSL at Los Angeles RamsL	12-17	56,337
1 1/4	at Los Angeles RamsL	13-17	52,628
11/18	at ClevelandW	35-23	76,726
11/26	BUFFALOW at SeattleL	27-24 10-13*	60,130 57,592 54,469
12/2 12/9	at Seattle	58-14	54,352 54,469
12/16	at Kansas CityW	27-10	61,756
12/16 12/23	at CincinnatiL	20-40	60,044
12/30	PITTSBURGHW	34-14	56,906
	AFC WILD CARD G	AME	
1/6	at CincinnatiL	14-41	60,012
*Overtime			

1991:	Won 11, Lost 5 First—Central Division	Head Coach: Jack Pard	
			ATTENDANCE
9/1	LOS ANGELES RAIDERSW	47-17	61,367
9/8	at CincinnatiW KANSAS CITYW	30-7	56,463
9/16 9/22	at New EnglandL	17-7	61,058
10/6	DENVER W	20-24 42-14	30,702 50,145
10/13	DENVERW at New York JetsW	23-20	59,145 70,758 60,705
10/20	at MiamiW	17-13	60.705
10/27	CINCINNATIW	35-3	20,034
11/3	at WashingtonL	13-16*	55,096
11/10 11/17	DALLASW	26-23*	63,001
11/24	CLEVELANDW at PittsburghL	28-24 14-26	58,155 45,795
12/2	PHILADELPHIAL	6-13	45,795 62 141
12/8	PITTSBURGHW	31-6	62,141 59,225
12/15	at ClevelandW	17-14	55,680
12/21	at New York GiantsL	20-24	63,421
12/29	AFC WILD CARD G	AME 17-10	61,485
	AFC DIVISIONAL PLAYO	FF GAME	
1/4 *Overtime	at DenverL	24-26	75,301
1992:	Won 10, Lost 6 Second—Central Division	Head Coa	ch: Jack Pardee
			ATTENDANCE
9/6	PITTSBURGHL	24-29	
9/13	at IndianapolisW	20-10	63,713 44,851
9/20	KANSAS CITYW	23-20*	60,955
9/27	SAN DIEGOW	27-0	57,491
10/11 10/18	at CincinnatiW at DenverL	38-24 21-27	54,254
10/16	CINCINNATIW	21-27 26-10	74,827 58,701
11/1	at PittsburghL	20-10	58,701 58,074
11/8	CLEVELANDL	14-24	57,348
11/15	at MinnesotaW	17-13	56,726
11/22	at MiamiL	16-19	63,597
11/26	at DetroitW	24-21	73,711
12/7 12/13	CHICAGOW GREEN BAYL	24-7	62,193
12/20	at ClevelandW	14-16 17-14	57,285
12/27	BUFFALOW	27-3	59,898 61,742
	AFC WILD CARD G	AME	
1/3 *Overtime	at BuffaloL	38-41*	75,141
1993:	Won 12, Lost 4 First—Central Division	Head Coa	ch: Jack Pardee
			ATTENDANCE
9/5	at New OrleansL	21-33	69,029
9/12	KANSAS CITYW	30-0	59,780
9/19 9/26	at San DiegoL LOS ANGELES RAMSL at BuffaloL	17-18 13-28	58,519 53,072
10/11	at Buffalo	7-35	79.613
10/17	at New EnglandW	28-14	51,037
10/24	at New England W CINCINNATI W SEATTLE W	28-12	50.039
11/7	SEATTLEW	24-14	50,447 42,347
11/14	at CincinnatiW	38-3	42,347
11/21 11/28	at ClevelandW PITTSBURGHW	27-20	/1,668 61.338
12/5	ATLANTAW	23-3 33-17	01,230 58 186
12/12	CLEVELANDW	19-17	58.720
12/19	at PittsburghW	26-17	57,592
12/25	at San FranciscoW	10-7	71,668 61,238 58,186 58,720 57,592 61,744
1/2	NEW YORK JETSW	24-0	61,040
1/16	AFC DIVISIONAL PLAYOR KANSAS CITYL	FF GAME 20-28	64,011
1, 10	NA IONO CHILI	20-20	04,011

PRE-SEASON SCORES

Date	Hou. O	pp.	Date	Hou. O	<u>pp.</u>
	1960 (2-3)			1967 (0-4)	
8/6	Dallas10	27	8/5	KANSAS CITY9	34
0.40	(Tulsa, OK)	22	8/12	at Oakland7	24
8/13	at L.A. Chargers13	22	8/26	N.Y. Jets7	13
8/20	DENVER42	3 14	022	(Charlotte, NC) DALLAS17	30
8/26	N.Y. Titans30 (Mobile, AL)	14	9/2	DALLAS17	50
9/12	at Dallas3	24		1968 (4-1)	
J/ 12	at Danas	27	8/1	WASHINGTON9	3
	1961 (3-2)		8/12	N.Y. JETS28	14
8/6	at San Diego14	27	8/18	NEW ORLEANS24	23
8/11	Oakland35	17	8/23	Buffalo37	7
	(Honolulu, HI)			(Tulsa, OK)	
8/18	San Diego28	42	8/31	DALLAS19	33
	(Honolulu, HI)				
8/25	N.Y. Titans30	20	0.0	1969 (3-2)	_
0/1	(Greenville, SC)	20	8/2	BUFFALO24	7 33
9/1	Denver42	20	8/15 8/22	BALTIMORE29 CHICAGO19	33 17
	Mobile, AL)		8/28	DALLAS11	14
	1962 (4-1)		9/6	at New Orleans30	14
8/4	N.Y. TITANS33	27	3,0	at i fall Ondansimino	
8/10	Denver33	17		1970 (2-4)	
-,	(Atlanta, GA)		8/8	CHICAGO13	23
8/18	Boston20	10	8/15	NEW ORLEANS10	19
	(New Orleans, LA)		8/22	MINNESOTA7	14
8/23	Buffalo14	21	8/29	DALLAS37	21
	(Mobile, AL)		9/5	at L.A. Rams3	20
8/31	Dallas34	31	9/13	at Philadelphia27	7
	(Miami, FL)			(Miami, FL)	
	1963 (3-2)			1971 (4-3)	
8/3	at Denver10	27	7/31	L.A. Rams6	17
8/9	N.Y. Jets17	0		(Canton, OH)	
	(Shreveport, LA)		8/9	N.Y. GIANTS35	6
8/14	Boston21	20	8/14	at St. Louis14	16
	(Lowell, MA)		8/21	PHILADELPHIA21	17
8/22	SAN DIEGO3	21	8/26	DALLAS20	28
8/31	Kansas City23	17	9/4	CHICAGO37	17
	(Wichita, KS)		9/12	at New Orleans24	17
	1964 (1-4)			1972 (2-3-1)	
8/9	at Boston38	7	8/5	at Dallas24	25
8/15	San Diego36	44	8/10	at Chicago17	20
	(Little Rock, AR)		8/19	GREEN BAY20	3
8/20	DENVER20	32	8/24	ST. LOUIS33	24
8/29	Oakland20	34	9/4	at Minnesota14	26
	(Las Vegas, NV)	~=	9/10	NEW ORLEANS14	14
9/3	KANSAS CITY17	27		1072 (2.4)	
	1965 (5-0)		8/3	1973 (2-4) N.Y. JETS13	16
8/7	N.Y. Jets21	16	8/11	CHICAGO7	34
0, 1	(Alexandria, VA)	10	8/18	at Green Bay14	33
8/14	at Buffalo29	7	8/23	DALLAS27	24
8/21	BOSTON27	6	9/1	BALTIMORE20	9
8/28	Denver25	3	9/9	at New Orleans10	16
	(San Antonio, TX)				
9/4	San Diego13	10		1974 (3-3)	_
	(Little Rock, AR)		8/3	N.Y. GIANTS16	7
	1066 /1 3\		8/9	at Washington48	3
8/12	1966 (1-3) OAKLAND26	17	8/17 8/26	at Dallas13 ATLANTA6	19 10
8/13	N.Y. Jets10	16	8/31	CHICAGO37	20
0, 13	(Birmingham, AL)	.0	9/7	NEW ORLEANS16	24
8/20	Buffalo16	28			
-	(Little Rock, AR)				
8/27	at Kansas City20	31			

Date	Hou. O	pp.	Date	Hou. C	PP.
	1975 (3-3)			1985 (1-4)	
8/9	at New Orleans13	7	8/3	N.Y. Giants20	21
8/16	WASHINGTON24	13	-,5	(Canton, OH)	
8/23	at Denver21	27	8/10	at L.A. Rams3	7
8/30	DALLAS14	17	8/17	at New Orleans23	20
9/8	BALTIMORE21	26	8/24	KANSAS CITY19	24
9/13	at Chicago24	13	8/31	at Dallas10	20
5/15	ur Chicago	.5	0,51	di Dallas10	20
0.00	1976 (0-6)	_		1986 (4-0)	
8/2	at Kansas City (OT)3	9	8/5	at L.A. Rams17	14
8/7	NEW ORLEANS10	13	8/16	BUFFALO23	20
8/14	N.Y. GIANTS14	30	8/23	NEW ORLEANS24	13
8/21	N.Y. JETS24	27 10	8/30	at Dallas17	14
8/28 9/4	MIAMI6 at Dallas (OT)20	26			
3/4	at Dallas (O1)20	20		1987 (2-2)	
	1977 (2-4)		8/13	KANSAS CITY20	32
8/8	at Oakland0	40	8/22	at New Orleans16	13
8/14	BALTIMORE7	14	8/29	at Indianapolis6	17
8/20	CHICAGO10	14	9/5	at Dallas18	13
8/29	SAN FRANCISCO17	3			
9/3	DALLAS23	14	0/4	1988 (4-0)	_
9/10	at New Orleans16	20	8/4	BUFFALO13	9
5, 10	action officialisminis		8/13	New England27	14
	1978 (1-3)		0.00	(Memphis, TN)	17
8/5	DENVER12	17	8/20	at L.A. Rams20	17
8/14	PHILADELPHIA10	28	8/27	at Dallas54	10
8/19	at Dallas27	13		1090 (2.2)	
8/26	NEW ORLEANS3	17	8/12	1989 (2-2)	41
			8/19	at Tampa Bay23 Miami26	10
	1979 (1-3)		0/19	(Jacksonville, FL)	10
8/2	N.Y. JETS14	21	8/26	L.A. Raiders23	21
8/12	ST. LOUIS9	7	0/20	(Oakland, CA)	21
8/18	at Dallas13	16	9/2	at Dallas28	30
8/24	at New Orleans7	10	J/L	at Dallas20	50
	1980 (2-2)			1990 (1-3)	
8/11	TAMPA BAY7	21	8/9	DETROIT10	34
8/17	NEW ORLEANS20	17	8/18	N.Y. GIANTS10	13
8/23	at Dallas13	20	8/26	at Minnesota21	22
8/28	BUFFALO24	7	9/1	at Dallas27	6
				1991 (2-2)	
0./6	1981 (1-3)	10	8/3	at San Diego29	31
8/6	PHILADELPHIA13	10	8/9	ATLANTA7	36
8/15	at New Orleans7	27	8/18	DALLAS30	20
8/22	at Tampa Bay17	27	8/22	L.A. Rams16	13
8/29	at Dallas20	28		(Memphis, TN)	
	1982 (2-2)			1992 (4-1)	
8/12	NEW ORLEANS22	20	8/1	Dallas34	23
8/22	N.Y. JETS16	33	٥, ١	(Tokyo, Japan)	
8/28	TAMPA BAY21	6	8/9	at Detroit17	7
9/4	at Dallas14	20	8/18	at Dallas17	16
			8/22	at New Orleans33	3
	1983 (0-4)	_	8/29	at L.A. Raiders26	30
8/4	BALTIMORE0	15			
8/13	TAMPA BAY17	23		1993 (1-3)	
8/20	at New Orleans13	20	8/7	New Orleans28	37
8/27	at Dallas31	34	•	(San Antonio, TX)	
	4004 (5.7)		8/16	DETROIT20	24
0/4	1984 (1-3)	20	8/21	Dallas23	20
8/4	at Tampa Bay17	30		(San Antonio, TX)	
8/11	N.Y. JETS36	17	8/28	SEATTLE10	20
8/18	NEW ORLEANS19	31			
8/25	at Dallas24	31			

ţ.

ì

3

OILERS VS. THE NFL

h denotes home games		(h:	2-1, a: 2-1)		
ARIZ	ONA CARDIN	ALS	CINCIN	INATI BENG	ALS
1070	OILERS	OPP.	1069	OILERS	OPP. 17
1970 1974h	0 27	44 31	1968 1969h	27 31	31
1979h	17	24	1970	20	13
1985 1988h	20 38	10 20	1970h 1971h	20 10	30 6
			1971	13	28
	ona 3, Housto h: 1-2, a: 1-1)		1972 1972h	7 17	30 61
			1973	10	24
AIL	ANTA FALCO OILERS	OPP.	1973h 1974	24 34	27 21
1972	10	20	1974h	20	3
1976h	20	14	1975h 1975	19 19	21 23
1978 1981h	14 27	20 31	1976h	7	27
1984	10	42	1976 1977	27 10	31 13*
1987h 1990	37 27	33 47	1977h	21	16
1993h	33	17	1978 1978h	13 17	28 10
Atla	nta 5, Housto	on 3	1979	30	27*
	h: 3-1, a: 0-4)		1979h 1980	42 13	21 10
ВС	IFFALO BILL	S	1980h 1981h	23 17	3 10
1000	OILERS	OPP.	1981	21	34
1960 1960h	24 31	25 23	1982 1982h	6 27	27 35
1961h	12	22	1983h	14	55
1961 1962	28 28	16 23	1983 1984	10 3	38 13
1962h	17	14	1984h	13	31
1963 1963h	31 28	20 14	1985h 1985	44 27	27 45
1964h	17	48	1986	28	31
1964 1965	10 19	24 17	1986h	32 31	28
1965h	18	29	1987 1987h	21	29 17
1966 1966h	20 20	27 42	1988	21	44
1967	20	3	1988h 1989h	41 26	6 24
1967h	10	3 7	1989	7	61
1968 1968h	30 35	6	1990h 1990	48 20	17 40
1969	17	.3	1990	14	41 **
1969h 1971	28 20	14 14	1991 1991h	30 35	7 3
1974	21	9	1992	38	24
1976 1978h	13 17	3 10	1992h 1993h	26 28	10 12
1983	13	30	1993	38	3
1985 1986h	0 16	20 7	Houston	25, Cincinn	atl 25
1987 1988	30 10	34 17**		(1 tle) 6-8-1, a: 9-1	
1 989 h	41	47 *	*Overtime	•	•,
1990h 1992h	27 27	24 3	**AFC Wild C	Card Game	
1992 1993	38 7	41 *** 35	CLEVE	LAND BROV	
			1970	OILERS 14	OPP. 28
	ton 20, Buffa : 10-5, a: 10-		1970h	10	21
*Overtime **AFC Play	off		1971 1971h	0 24	31 37
***AFC Wil	d Card Game (C	Overtime)	1972h	17	23
Сн	ICAGO BEAI	RS	1972 1973	0 13	20 42
711	OILERS	OPP.	1973h 1974	13 7	23 20
1973	14	35	1 974 h	28	24
1977h 1980	47 10	0 6	1975 1975h	40 21	10
1986h	7	20	1976h	7	10 21
1989 1992h	33 24	28 7	1976 1977h	10 23	13 24
			1977	19	15
Hous	ton 4, Chica	go 2	1878	16	13

1978h	14	10	1991h	42	14
1979h	31	10	1991	24	26*
1979 1980	7 16	14 7	1992	21	27
1980h	14	17	Houst	on 20, Denve	я 13
1981 1981h	9 17	3 13	/h:	(1 tie) 13-4, a: 7-9-1	1)
1982h	14	20	*AFC Playof	f	.,
1983 1983h	19 34	25* 27	DE	TROIT LION	s
1984	10	27		OILERS	OPP.
1984h 1985h	20 6	27 21	1971h	7	31
1985	21	28	1975h 1983h	24 27	8 17
1986h 1986	20 10	23 13*	1986	13	24 31
1987	15	10	1989h 1992	35 24	21
1987h 1988h	7 24	40 17	Hous	ton 4, Detro	i+ 2
1988 1988	23 24	28 23 **		n: 3-1, a: 1-1)	2
1989	17	28	GREE	N BAY PACK	ERS
1989h 1990	20 35	24 23		OILERS	OPP.
1990h	58	14	1972h 1977	10 16	23 10
1991h 1991	28 17	24 14	1980	22	3
1992h	14	24	1983h 1986	38 31	41 * 3
1992 1993	17 27	14 20	1992h	14	16
1993h	19	17	Houst	on 3, Green I	Bay 3
	iand 27, Houst			n: 0-3, a: 3-0)	
(h: *Overtime	: 10-14, a: 11-1	13)			
	ld Card Game		INDIA	NAPOLIS CO	
DA	LLAS COWBO	YS	1970h	OILERS 20	OPP. 24
	OILERS	OPP.	1973	31 14	27
1970 1974h	10 0	52 10	1976 1979	28	38 16
1979	30	24	1980h 1983	21 10	16 20
1982h 1985h	7 10	37 17	1984h	21	35
1988	25	17	1985 1986h	16 31	34 17
1991h	26	23*	1987	27	51
Da	llas 4, Houston		1988 1990h	17 24	14* 10
*Overtime	(h: 1-3, a: 2-1)		1992	20	10
DE	NVER BRONC	os		n 7, Indianap	
	OILERS	OPP.	(1 *Overtime	ı: 3-2, a: 4-4)	
1960 1960h	45 20	25 10		**************	TEC
1961	55	13	KANS	OILERS	OPP.
1961h 1962	45 10	14 20	1960h	20	10
1962h	34	17	1960 1961	0 21	24 26
1963h 1963	20 33	14 24	1961h	38	7
1 964	38 34	17 15	1962h 1962	7 14	31 6
1964h 1965	17	28	1962h	17 7	20 **
1965h 1966h	21 45	31 7	1963 1963h	28	28 7
1966	38	40	1964	7	28
1967h 1967	10 20	6 18	1964h 1965h	19 38	28 36
1968h	38	17	1965 1966	21 23	52 48
1969h 1969	24 20	21 20	1967h	20	25
1970h	31	21	1967 1968h	24 21	19 26
1972 1973h	17 20	30 48	1968	10	24
1974	14	38	1969 1970	0 9	24 24
1976h 1977h	17 14	3 24	1971h	16	20
1979h	13 20	7* 16	1973 1974h	14 7	39 17
1980 1983h	14	26	1975	17	13
1985 1987	20 40	31 10	1977h 1978	34 20	20 17
1987	10	34*	1979h 1980	20 20	6 21
			243	20	<u>- 1</u>

; P

ŗ

(h: 1 *Overtime	10 10 17 23 13 7 0 27 17 23 30 20 20 20 21 ty 23, Hous	l)	1969h 1969 1970h 1972 1975h 1977 1978h 1978 1981h 1983h 1984 1985h 1986 1989h 1991	22 32 10 13 20 7 35 17 9 10 17 10 23 7 39 17 16	10 7 20 34 19 27 30 9* 6 16 24 28 20 28 7 13
LOS AN	GELES RAI			ton 12, Miam n: 6-5, a: 6-6) f	1 11
1960	OILERS 37	OPP. 22	_		
1960h	13	14	MINN	ESOTA VIKIN OILERS	Y GS OPP.
1961h 1961	55 47	0 16	1974	10	51
1962 1962h	28 32	20 17	1980h 1983	20 14	16 34
1963h	13	24	1986h 1989	23	10 38
1963 1964h	49 42	52 28	1992	7 17	13
1964 1965	10 17	20 21	Houst	on 3, Minneso	ota 3
1965h	21	33		n: 2-0, a: 1-3)	-
1966h 1966	31 23	0 38	NEW EN	IGLAND PATI	RIOTS
1967h 1967	7 7	19 40*	1000	OILERS	OPP.
1968h	15	24	1960 1960h	24 37	10 21
1969 1969h	17 7	21 56**	1961 1961h	31 27	31 15
1971 1972h	21 0	41 34	1962	21	34
1973h	6	17	1962h 1963	21 3	17 45
1975h 1976h	27 13	26 14	1963h	28	46 35
1977	29	34	1964 1964h	24 17	25 34
1978 1979h	17 31	21 17	1965h 1965	31 14	10 42
1980	7 17	27 ***	1966	21	27
1981h 1983	17 6	16 20	1966h 1967	14 7	38 18
1984h 1986h	14 17	24 28	1967h	27	6
1988h	38	35	1968 1968h	16 45	0 17
1989h 1991h	23 47	7 17	1969 1969h	0 27	24 23
	ers 22, Hous		1971	20	28
	0-11, a: 3-1		1973h 1975	0 7	32 0
*AFL Champion **AFL Playoff			1978 1978	26 31	23 14*
***AFC Wild	Card Game		1980h	38	34
LOS A	NGELES RA	MS	1981 1982	10 21	38 29
10721	OILERS	OPP.	1987h 1988h	7 31	21 6
1973h 1978h	26 6	31 10	1989	13	23
1981 1984	27 16	20 27	1991 1993	20 28	24 14
1987h	20	16			
1990 1993h	13 13	17 28	_	iand 17, Hous (1 tie)	
	ms 5. Houst		(h: *AFC Playof	9-5, a: 6-12-1 f	l)
	1-3, a: 1-2)	.011 =	-	RLEANS SAI	NTS
MIAN	II DOLPHIN	IS		OILERS	OPP.
1966h	OILERS 13	OPP. 20	1971h 1976	13 31	13 26
1966	28	29	1978	17	12
1967h 1967	17 41	14 10	1981h 1984h	24 10	27 27
1968	24	10	1987	10	24
1968h	7	24	1990h	23	10

1993	21	33	1977	10	27
			1978	24	17
New Or	leans 4, Hou	ston 3	1978h	3	13
(h.	(1 tie) : 1-2-1, a: 2-2		1978 1979	5 7	34** 38
(π	. I-L-1, a. L-2	•,	1979h	20	17
NEW	YORK GIAN	TS	1979	13	27 **
	OILERS	OPP.	1980	17	31
1973	14	34	1980h 1981	6 13	0 26
1982 1985h	14 14	17 35	1981h	21	20
1965n 1991	20	24	1982h	10	24
1551	20		1983h	28	40
	lants 4, Hous		1983 1984	10 7	17 35
(1	h: 0-1, a: 0-3)	l	1984h	23	20*
NE	W YORK JET	S	1985	0	20
	OILERS	OPP.	1985h	7	30 22*
1960h	27	21	1986h 1986	16 10	21
1960	42	28	1987	23	3
1961h	49 48	13	1987h	24	16
1961 1962h	56	21 17	1988 1988h	34 34	14 37
1962	44	10	1989h	27	ő
1963	17	24	1989	23	16
1963h 1964	31 21	27 24	1989h	23	26 ***
1964h	33	17	1990 1990h	9 34	20 14
1965h	27	21	1991	14	26
1965	14	41	1991h	31	6
1966 1966h	13 24	52 0	1992h 1992	24 20	29 21
1967	28	28	1992 1993h	23	3
1968h	14	20	1993	26	17
1968 1969	7	26 26			4.0
1969 1969h	17 26	20 34		gh 32, Houst 1-14, a: 7-18	
1972h	26	20	*Overtime	1-1-1, 4. 1-10	•,
1974	27	22	**AFC Cham	pionship Game	
1977h 1979h	20 27	0 24	***AFC Wild	Card game (ov	ertime)
1980	28	31*	SAN DI	EGO CHARG	ERS
1980 1981	28 17	31 * 31	SAN DI	EGO CHARG	
1980 1981 1984h	28 17 31	31* 31 20	1960h	OILERS 38	OPP. 28
1980 1981 1984h 1988	28 17 31	31 * 31 20 45	1960h 1960	OILERS 38 21	OPP. 28 24
1980 1981 1984h 1988 1990h 1991	28 17 31 3 12 23	31 * 31 20 45 17 20	1960h 1960 1960h	OILERS 38 21 24	OPP. 28 24 16*
1980 1981 1984h 1988 1990h 1991 1991h	28 17 31 3 12 23 17	31 * 31 20 45 17 20 10 **	1960h 1960 1960h 1961	OILERS 38 21	OPP. 28 24
1980 1981 1984h 1988 1990h 1991	28 17 31 3 12 23	31 * 31 20 45 17 20	1960h 1960 1960h 1961 1961h 1961	OILERS 38 21 24 24 33 10	OPP. 28 24 16* 34 13 3*
1980 1981 1984h 1988 1990h 1991 1993h	28 17 31 3 12 23 17	31 * 31 20 45 17 20 10 ** 0	1960h 1960 1960h 1961 1961h 1961	OILERS 38 21 24 24 33 10 42	OPP. 28 24 16* 34 13 3* 17
1980 1981 1984h 1988 1990h 1991 1991h 1993h	28 17 31 3 12 23 17 24 on 18, N.Y. Je (1 tie)	31* 31 20 45 17 20 10** 0	1960h 1960 1960h 1961 1961h 1961 1962	OILERS 38 21 24 24 33 10 42 33	OPP. 28 24 16* 34 13 3* 17 27
1980 1981 1984h 1988 1990h 1991 1991h 1993h Houst c	28 17 31 3 12 23 17 24 on 18, N.Y. Je	31* 31 20 45 17 20 10** 0	1960h 1960 1960h 1961h 1961h 1961 1962 1962h 1963 1963h	OILERS 38 21 24 24 33 10 42 33 0 14	OPP. 28 24 16* 34 13 3* 17 27 27 20
1980 1981 1984 1988 1990h 1991 1991h 1993h Houstc (h:	28 17 31 3 12 23 17 24 on 18, N.Y. Je (1 tie) 13-3, a: 5-9-	31* 31 20 45 17 20 10** 0	1960h 1960 1960h 1961h 1961h 1961 1962 1962h 1963 1963h 1963h	OILERS 38 21 24 24 33 10 42 33 0 14	OPP. 28 24 16* 34 13 3* 17 27 27 20 27
1980 1981 1984h 1988 1990h 1991 1991h 1993h Housto (h: *Overtime **AFC Wild	28 17 31 3 12 23 17 24 on 18, N.Y. Je (1 tie) 13-3, a: 5-9-	31* 31 20 45 17 20 10** 0	1960h 1960h 1960h 1961h 1961h 1962 1962h 1963h 1963h 1964 1964	OILERS 38 21 24 24 33 10 42 33 0 14 21	OPP. 28 24 16* 34 13 3* 17 27 27 20 27 20
1980 1981 1984h 1988 1990h 1991 1991h 1993h Housto (h: *Overtime **AFC Wild	28 17 31 3 12 23 17 24 on 18, N.Y. Je (1 tie) 13-3, a: 5-9-	31* 31 20 45 17 20 10** 0	1960h 1960 1960h 1961h 1961h 1961 1962 1962h 1963 1963h 1963h	OILERS 38 21 24 24 33 10 42 33 0 14	OPP. 28 24 16* 34 13 3* 17 27 27 20 27
1980 1981 1984h 1988 1990h 1991 1991h 1993h Houstc (h: *Overtime **AFC Wild	28 17 31 3 12 23 17 24 on 18, N.Y. Je (1 tie) 13-3, a: 5-9- Card Game	31* 31 20 45 17 20 10** 0 ets 12	1960h 1960h 1960h 1961h 1961h 1961 1962 1962h 1963h 1963h 1964 1964h 1965 1965h	OILERS 38 21 24 33 10 42 33 0 14 21 17 14 26 22	OPP. 28 24 16* 34 13 3* 17 27 20 27 20 31 37 28
1980 1981 1984h 1988 1990h 1991 1991h 1993h Housto (h: *Overtime **AFC Wild PHILA	28 17 31 3 12 23 17 24 on 18, N.Y. Je (1 tie) 13-3, a: 5-9- Card Game DELPHIA EA OILERS	31* 31 20 45 17 20 10** 0 ets 12 1)	1960h 1960 1960h 1961h 1961h 1961 1962 1962h 1963 1963h 1964 1964h 1965 1965h 1966h	OILERS 38 21 24 24 33 10 42 33 0 14 21 17 14 26 22 3	OPP. 28 24 16* 34 13 3* 17 27 20 27 20 31 37 28 13
1980 1981 1984h 1988 1990h 1991 1991h 1993h Houstc (h: *Overtime **AFC Wild	28 17 31 3 12 23 17 24 on 18, N.Y. Je (1 tie) 13-3, a: 5-9- Card Game	31* 31 20 45 17 20 10** 0 ets 12	1960h 1960h 1960h 1961h 1961h 1961 1962 1962h 1963h 1963h 1964 1964h 1965 1965h	OILERS 38 21 24 33 10 42 33 0 14 21 17 14 26 22	OPP. 28 24 16* 34 13 3* 17 27 20 27 20 31 37 28
1980 1981 1984 1988 1990h 1991 1991h 1993h Houste (h: *Overtime **AFC Wild PHILA 1972h 1972h 1979h 1982 1988	28 17 31 3 12 23 17 24 on 18, N.Y. Je (1 tie) 13-3, a: 5-9- Card Game DELPHIA EA OILERS 17 20 14 23	31* 31 20 45 17 20 10** 0 ets 12 1)	1960h 1960 1960h 1961h 1961h 1961 1962 1962h 1963 1963h 1964h 1965 1965h 1965h 1967h 1967 1967h	OILERS 38 21 24 24 33 10 42 33 0 14 21 17 17 14 26 22 3 24 14 17	OPP. 28 24 16* 34 13 3* 17 27 20 27 20 31 37 28 13 17 30 21
1980 1981 1984h 1988 1990h 1991 1991h 1993h Houste (h: *Overtime **AFC Wild PHILA 1972h 1979h 1982	28 17 31 3 12 23 17 24 on 18, N.Y. Je (1 tie) 13-3, a: 5-9- Card Game DELPHIA EA OILERS 17 20 14	31* 31 20 45 17 20 10** 0 ets 12 1)	1960h 1960 1960h 1961h 1961h 1961 1962 1962h 1963 1963h 1964h 1965 1965h 1966h 1967 1967 1967h 1968 1969h	OILERS 38 21 24 24 33 10 42 33 0 14 21 17 14 26 22 3 24 14 17 31	OPP. 28 24 16* 34 13 3* 17 27 27 20 27 20 31 37 28 13 17 30 21 31
1980 1981 1984h 1988 1990h 1991 1991h 1993h Houstc (h: *Overtime **AFC Wild PHILA 1972h 1979h 1982 1988 1991h	28 17 31 3 12 23 17 24 on 18, N.Y. Je (1 tie) 13-3, a: 5-9- Card Game DELPHIA EA OILERS 17 20 14 23 6	31* 31 20 45 17 20 10** 0 ets 12 1) GLES OPP. 18 26 35 32 13	1960h 1960 1960h 1961h 1961h 1961 1962 1962h 1963h 1963h 1964h 1965 1965h 1965 19667 1967 1967h 1968 1969h 1970	OILERS 38 21 24 24 33 10 42 33 0 14 21 17 14 26 22 3 24 14 17 31	OPP. 28 24 16* 34 13 ** 17 27 20 27 20 31 37 28 13 17 30 21 33 33
1980 1981 1984 1988 1990h 1991 1991h 1993h Houste (h: *Overtime **AFC Wild PHILA 1972h 1972h 1979h 1982 1988 1991h	28 17 31 3 12 23 17 24 on 18, N.Y. Je (1 tie) 13-3, a: 5-9- Card Game DELPHIA EA OILERS 17 20 14 23	31* 31 20 45 17 20 10** 0 ets 12 1) GLES OPP. 18 26 35 32 13	1960h 1960 1960h 1961h 1961h 1961 1962 1962h 1963 1963h 1964h 1965 1965h 1965h 1967 1967h 1968 1969h 1970 1971h	OILERS 38 21 24 24 33 10 42 33 0 14 21 17 14 26 22 3 24 14 17 31 49 20 21	OPP. 28 24 16* 34 13 3* 17 27 27 20 27 20 31 37 28 13 17 30 21 31 33 34 14
1980 1981 1984h 1988 1990h 1991 1991h 1993h Houstc (h: *Overtime **AFC Wild PHILA 1972h 1979h 1982 1988 1991h Philade (I	28 17 31 3 12 23 17 24 on 18, N.Y. Je (1 tie) 13-3, a: 5-9- Card Game DELPHIA EA OILERS 17 20 14 23 6	31* 31 20 45 17 20 10** 0 ets 12 1) GLES OPP. 18 26 35 32 13 ston 0	1960h 1960 1960h 1961h 1961 1961 1962 1962h 1963h 1964h 1965 1965h 19667 1967 1967 1967 1968 1969h 1970 1971h 1972 1974h	OILERS 38 21 24 24 33 10 42 33 0 14 21 17 14 26 22 3 24 14 17 31 49 20 21 33	OPP. 28 24 16* 34 13 3* 17 27 20 27 20 31 37 28 13 17 30 21 31 33 34 14 17
1980 1981 1984h 1988 1990h 1991 1991h 1993h Houstc (h: *Overtime **AFC Wild PHILA 1972h 1979h 1982 1988 1991h Philade (I	28 17 31 3 12 23 17 24 on 18, N.Y. Je (1 tie) 13-3, a: 5-9- Card Game DELPHIA EA OILERS 17 20 14 23 6	31* 31 31 20 45 17 20 10** 0 ets 12 1) GLES OPP. 18 26 35 32 13 ston 0	1960h 1960 1960h 1961h 1961 1961 1962h 1963 1963 1963h 1964h 1965h 1965h 1966h 1967h 1968 1969h 1970 1971h 1972 1974h 1975h 1976	OILERS 38 21 24 24 33 10 42 33 0 14 21 17 17 14 26 22 3 24 14 17 31 49 20 21 33 27	OPP. 28 24 16* 34* 17 27 27 20 27 20 31 37 28 13 17 30 21 31 33 34 14 17 30
1980 1981 1984 1988 1990h 1991 1991h 1993h Houste (h: *Overtime **AFC Wild PHILA 1972h 1972h 1972h 1982 1988 1991h Philade (t)	28 17 31 3 12 23 17 24 on 18, N.Y. Je (1 tie) 13-3, a: 5-9- Card Game DELPHIA EA OILERS 17 20 14 23 6 clphia 5, Hounh: 0-3, a: 0-2)	31* 31 20 45 17 20 10** 0 ets 12 1) GLES OPP. 18 26 35 32 13 ston 0 CLERS OPP.	1960h 1960 1960h 1961h 1961h 1961 1962 1962h 1963 1963h 1964h 1965 1965h 19667 1967 1967h 1968 1969h 1970 1971h 1972 1974h 1975h 1976	OILERS 38 21 24 24 33 10 42 33 0 14 21 17 14 26 22 3 24 14 17 31 49 20 21 33 27 24 17	OPP. 28 24 16* 34 13 3* 17 27 20 27 20 31 37 28 13 17 30 21 31 33 34 14 17 30 45 14**
1980 1981 1984 1988 1990h 1991 1991h 1993h Houste (h: *Overtime **AFC Wild PHILA: 1972h 1982 1988 1991h Philade (I PITTSI 1970 1970h	28 17 31 3 12 23 17 24 on 18, N.Y. Je (1 tie) 13-3, a: 5-9- Card Game DELPHIA EA OILERS 17 20 14 23 6 elphia 5, Houn h: 0-3, a: 0-2) SURGH STEE OILERS	31* 31 31 31 31 31 31 31 31 31 31 31 31 31	1960h 1960 1960h 1961h 1961 1962h 1963 1963 1963h 1964h 1965h 1965h 1966h 1967h 1968 1969h 1970 1971h 1972 1974h 1975h 1976 1978h 1976	OILERS 38 21 24 24 33 10 42 33 0 14 21 17 14 26 22 3 24 14 17 31 49 20 21 33 27 24 17	OPP. 28 24 16* 34 13 3* 17 27 27 20 27 20 31 37 28 13 17 30 45 14 *** 31
1980 1981 1984 1988 1990h 1991 1991h 1993h Houste (h: *Overtime **AFC Wild PHILA 1972h 1979h 1988 1991h Philade (I PITTSI 1970 1970h 1971	28 17 31 3 12 23 17 24 on 18, N.Y. Je (1 tie) 13-3, a: 5-9- Card Game DELPHIA EA OILERS 17 20 14 23 6 elphia 5, Hounh: 0-3, a: 0-2) SUIRGH STEE OILERS 19 3 16	31* 31 20 45 17 20 10** 0 ets 12 1) GLES OPP. 18 26 35 32 13 ston 0 CLERS OPP. 7 23	1960h 1960 1960h 1961h 1961h 1961 1962h 1963 1963h 1964h 1965h 1965h 1965h 1966h 1967 1967h 1968 1969h 1970 1971h 1972 1974h 1975h 1976 1978h 1976 1978h 1979 1978h	OILERS 38 21 24 33 10 42 33 10 42 33 0 14 21 17 14 26 22 3 24 14 17 31 49 20 21 33 27 24 17 14 37	OPP. 28 24 16* 34 13 3* 17 27 27 20 27 20 31 37 28 13 17 30 45 14** 31 35
1980 1981 1984 1988 1990h 1991 1991h 1993h Houste **AFC Wild PHILA 1972h 1979h 1982 1991h Philade (I PITTSI 1970 1970h 1971 1971	28 17 31 3 12 23 17 24 Don 18, N.Y. Je (1 tie) 13-3, a: 5-9- Card Game DELPHIA EA OILERS 17 20 14 23 6 cliphia 5, Hounhi 0-3, a: 0-2) BURGH STEE OILERS 19 3 16 29	31* 31 20 45 17 20 10** 0 ets 12 1) GLES OPP. 18 26 35 32 13 ston 0 CLERS OPP. 7 7 23 3	1960h 1960 1960h 1961h 1961 1962h 1963 1963 1963h 1964h 1965h 1965h 1966h 1967h 1968 1969h 1970 1971h 1972 1974h 1975h 1976 1978h 1976	OILERS 38 21 24 24 33 10 42 33 0 14 21 17 14 26 22 3 24 14 17 31 49 20 21 33 27 24 17 14 37 0 33	OPP. 28 24 16* 34 13 3* 17 27 27 20 27 20 31 37 28 13 17 30 45 14 *** 31
1980 1981 1984 1988 1990h 1991 1991h 1993h Houste (h: *Overtime **AFC Wild PHILA 1972h 1979h 1988 1991h Philade (I PITTSI 1970 1970h 1971	28 17 31 3 12 23 17 24 on 18, N.Y. Je (1 tie) 13-3, a: 5-9- Card Game DELPHIA EA OILERS 17 20 14 23 6 elphia 5, Houh 10-3, a: 0-2) BURGH STEE OILERS	31* 31 20 45 17 20 10** 0 ets 12 1) GLES OPP. 18 26 35 32 13 ston 0 CLERS OPP. 7 23	1960h 1960 1960h 1961h 1961h 1961 1962h 1963 1963h 1964h 1965h 1965h 1965h 19666h 1967 1967h 1968 1969h 1970 1971h 1972 1974h 1975h 1976 1978h 1979 1984 1985h 1986 1987h	OILERS 38 21 24 33 10 42 33 0 14 21 17 14 26 22 3 24 17 31 49 20 21 33 27 24 17 14 37 0 33 34	OPP. 28 24 16* 34 13 3* 17 27 20 27 20 27 20 31 37 28 13 17 30 45 14 14 17 30 45 14 ** 31 15 27 18 27
1980 1981 1984 1988 1990h 1991 1991h 1993h Houste (h: *Overtime **AFC Wild PHILA 1972h 1979h 1982 1988 1991h Philade (I) PITTSI 1970 1970h 1971 1971 1972 1972h 1972h 1973h	28 17 31 3 12 23 17 24 on 18, N.Y. Je (1 tie) 13-3, a: 5-9- Card Game DELPHIA EA OILERS 17 20 14 23 6 elphia 5, Houh 10-3, a: 0-2) BURGH STEE OILERS	31* 31 20 45 17 20 10** 0 ets 12 1) GLES OPP. 18 26 35 32 13 ston 0 LERS OPP. 7 7 23 3 24 9 36	1960h 1960 1960h 1961 1961 1961 1961 1962 1962h 1963 1963 1963 1963h 1964 1965 1965h 19667 1967 1967h 1968 1969h 1970 1971h 1972 1974h 1975h 1976 1978h 1976 1978h 1979 1984 1985h 1986 1987h 1988	OILERS 38 21 24 24 33 10 42 33 11 17 14 26 22 3 24 14 17 31 49 20 21 33 27 24 17 14 37 0 33 34	OPP. 28 24 16* 34 13 3* 17 27 27 20 27 20 21 31 37 28 13 17 30 21 31 33 34 14 17 30 45 14** 31 35 27 18 27 7
1980 1981 1984 1988 1990h 1991 1991h 1993h Houste (h: *Overtime **AFC Wild PHILA 1972h 1979h 1982 1988 1991h Philade (I PITTSI 1970 1970 1971 1971 1971 1972 1972h 1973h 1973	28 17 31 3 12 23 17 24 on 18, N.Y. Je (1 tie) 13-3, a: 5-9- Card Game DELPHIA EA OILERS 17 20 14 23 6 elphia 5, Houhi 0-3, a: 0-2) BURGH STEE OILERS 19 3 16 29 7 3 7	31* 31 20 45 17 20 10** 0 ets 12 1) GLES OPP. 18 26 35 32 13 ston 0 LERS OPP. 7 7 23 3 24 9 36 33	1960h 1960 1960h 1961h 1961 1962h 1963 1963 1963h 1964h 1965h 1965h 1966h 1967 1967h 1968 1969h 1970 1971h 1972 1974h 1975h 1976 1978h 1976 1978h 1978 1978h 1978 1988 1987h 19886 1987h 1989	OILERS 38 21 24 33 10 42 33 0 14 21 17 14 26 22 3 24 17 31 49 20 21 33 27 24 17 14 37 0 33 34	OPP. 28 24 16* 34 13 3* 17 27 20 27 20 27 20 31 37 28 13 17 30 45 14 14 17 30 45 14 ** 31 15 27 18 27
1980 1981 1984 1988 1990h 1991 1991h 1993h Houste (h: *Overtime **AFC Wild PHILA 1972h 1979h 1982 1988 1991h Philade (I PITTSI 1970 1970h 1971 1971h 1972 1972h 1973h 1973 1973h 1973 1973h 1973 1973h 1973 1973	28 17 31 3 12 23 17 24 on 18, N.Y. Je (1 tie) 13-3, a: 5-9- Card Game DELPHIA EA OILERS 17 20 14 23 6 elphia 5, Hounh: 0-3, a: 0-2) SURGH STEE OILERS 19 3 16 29 7 7 7	31* 31 20 45 17 20 10** 0 ets 12 1) GLES OPP. 18 26 35 32 13 ston 0 CLERS OPP. 7 23 3 24 9 36 33 13	1960h 1960 1960h 1961 1961 1961 1961 1962 1962 1963 1963 1963 1963h 1964 1965 1965h 1966h 1967 1967 1967h 1968 1969h 1970 1971h 1972 1974h 1975h 1978h 1978h 1979 1984 1985h 1986 1987h 1988 1987h 1988 1989 1990 1992h 1993	OILERS 38 21 24 33 10 42 33 10 42 33 0 14 21 17 14 26 22 3 24 14 17 31 49 20 21 33 27 24 17 14 37 0 33 34 17 27 17	OPP. 28 24 16* 34 13 3* 17 27 20 27 20 27 20 31 37 28 13 17 30 21 31 33 34 14 17 30 45 14** 31 35 27 18 27 7 0 18
1980 1981 1984 1988 1990h 1991 1991h 1993h Houste (h: *Overtime **AFC Wild PHILA 1972h 1979h 1982 1988 1991h Philade (I PITTSI 1970 1970h 1971 1971 1972 1972h 1973 1974h 1974 1975	28 17 31 3 12 23 17 24 on 18, N.Y. Je (1 tie) 13-3, a: 5-9- Card Game DELPHIA EA OILERS 17 20 14 23 6 elphia 5, Hou- h: 0-3, a: 0-2) SURGH STEE OILERS 19 3 16 29 7 3 7 7 7	31* 31 20 45 17 20 10** 0 ets 12 1) GLES OPP. 18 26 35 32 13 ston 0 LERS OPP. 7 7 23 3 24 9 36 33 13 10 24	1960h 1960 1960h 1961 1961 1961 1961 1962 1962 1963 1963 1963 1963h 1964 1965 1965h 1966h 1967 1967 1967h 1968 1969h 1970 1971h 1972 1974h 1975h 1978h 1978h 1979 1984 1985h 1986 1987h 1988 1987h 1988 1989 1990 1992h 1993	OILERS 38 21 24 24 33 10 42 33 0 14 21 17 14 26 22 3 24 14 17 31 49 20 21 33 27 24 17 14 37 0 33 34 17 7 7 0 7 17 go 18, Houst	OPP. 28 24 16* 34 13 3* 17 27 20 27 20 27 20 31 37 28 13 17 30 21 31 33 34 14 17 30 45 14** 31 35 27 18 27 7 0 18
1980 1981 1984 1988 1990h 1991 1991h 1993h Houste (h: *Overtime **AFC Wild PHILA 1972h 1979h 1982 1988 1991h Philade (I PITTSI 1970 1970h 1971 1971h 1972 1972h 1973h 1974 1974 1975 1975h	28 17 31 3 12 23 17 24 on 18, N.Y. Je (1 tie) 13-3, a: 5-9- Card Game DELPHIA EA OILERS 17 20 14 23 6 eliphia 5, Hounh: 0-3, a: 0-2) BURGH STEE OILERS 19 3 16 29 7 7 7 7 7 7 7	31* 31 20 45 17 20 10** 0 ets 12 1) GLES OPP. 18 26 35 32 13 ston 0 CLERS OPP. 7 23 3 24 9 36 33 13 10 24 32	1960h 1960h 1960h 1961h 1961h 1961 1962h 1963 1963h 1964h 1965h 1965h 1965h 1965h 1967h 1967h 1977h 1977h 1977h 1977h 1978h 1979 1984 1989 1990 1992h 1993	OILERS 38 21 24 33 10 42 33 10 42 33 0 14 21 17 14 26 22 3 24 14 17 31 49 20 21 33 27 24 17 14 37 0 33 34 17 27 17	OPP. 28 24 16* 34 13 3* 17 27 20 27 20 27 20 31 37 28 13 17 30 41 17 30 45 14** 31 35 27 18 27 0 18
1980 1981 1984 1988 1990h 1991 1991h 1993h Houste (h: *Overtime **AFC Wild PHILA 1972h 1979h 1982 1988 1991h Philade (I) PITTSI 1970 1970h 1971 1971h 1972 1972h 1973 1974 1975 1975 1975 1975 1975	28 17 31 3 12 23 17 24 Den 18, N.Y. Je (1 tie) 13-3, a: 5-9- Card Game DELPHIA EA OILERS 17 20 14 23 6 Polyphia 5, House h: 0-3, a: 0-2) BURGH STEE OILERS 19 3 16 29 7 7 13 17 7 13 17 9 16	31* 31 20 45 17 20 10** 0 ets 12 1) GLES OPP. 18 26 35 32 13 ston 0 LERS OPP. 7 7 23 3 24 9 36 33 11 10 24 32 32	1960h 1960 1960h 1961h 1961 1961h 1962 1962h 1963 1963h 1964h 1965h 1965h 1965h 1966h 1967h 1968 1969h 1970 1971h 1972 1974h 1975h 1976 1978h 1978 1978h 1979 1984 1985 1987h 1988 1989 1990 1992h 1993 San Die	OILERS 38 21 24 24 33 10 42 33 0 14 21 17 17 14 26 22 3 24 14 17 31 49 20 21 33 27 24 17 17 31 49 20 11 33 34 17 7 0 33 34 17 17 17 go 18, Houst (1 tie) 1-6, a: 5-12- ionship Game	OPP. 28 24 16* 34 13 3* 17 27 20 27 20 27 20 31 37 28 13 17 30 41 17 30 45 14** 31 35 27 18 27 0 18
1980 1981 1984 1988 1990h 1991 1991h 1993h Houste (h: *Overtime **AFC Wild PHILA 1972h 1979h 1982 1988 1991h Philade (I PITTSI 1970 1970h 1971 1971h 1972 1972h 1973h 1974 1974 1975 1975h	28 17 31 3 12 23 17 24 on 18, N.Y. Je (1 tie) 13-3, a: 5-9- Card Game DELPHIA EA OILERS 17 20 14 23 6 eliphia 5, Hounh: 0-3, a: 0-2) BURGH STEE OILERS 19 3 16 29 7 7 7 7 7 7 7	31* 31 20 45 17 20 10** 0 ets 12 1) GLES OPP. 18 26 35 32 13 ston 0 CLERS OPP. 7 23 3 24 9 36 33 13 10 24 32	1960h 1960 1960h 1961h 1961 1962h 1963 1963h 1964h 1965h 1965h 1965h 1967h 1968 1969h 1970 1971h 1972 1974h 1975h 1976 1978h 1978 1978 1984 1985h 1986 1987h 1986 1987h 1987 1987 1988 1989 1990 1992h 1993 San Die	OILERS 38 21 24 24 33 10 42 33 0 14 21 17 17 14 26 22 3 24 14 17 31 49 20 21 33 27 24 17 17 31 49 20 11 33 34 17 7 0 33 34 17 17 17 go 18, Houst (1 tie) 1-6, a: 5-12- ionship Game	OPP. 28 24 16* 34 13 3* 17 27 20 27 20 27 20 31 37 28 13 17 30 41 17 30 45 14** 31 35 27 18 27 0 18

SAN I	FRANCISCO	49ers	TAMPA	BAY BUCCA	MEERS
1970h 1975 1978h 1981 1984h 1987	OILERS 20 27 20 6 21 20	OPP. 30 13 19 28 34 27		OILERS 20 20 24 20 con 3, Tampa	
(21 10 nncisco 5, Ho h: 1-3, a: 2-2 ITLE SEAHA	3)	•	(h: 3-0, a: 0-1 INGTON RED OILERS 13 13 29	•
1977 1979 1980h 1981h 1982h 1987h 1988 1990 1993h	OILERS 22 14 7 35 23 23 24 10 24	OPP. 10 34 26 17 21 20*** 27 13* 14	1985 1988h 1991 Houst	13 41 13 on 3, Washin h: 2-0, a: 1-3	16 17 16* I gton 3

Houston 5, Seattle 4 (h: 4-1, a: 1-3)

COMPOSITE RECORDS

(1960-1993)

AFC							
Opponent	Reg. Season	Playoffs	Pre-seaso	n Total			
Buffalo	20-12-0	0-2-0	5-2-0	25-16-0			
Cincinnati	25-24-1	0-1-0	_	25-25-1			
Cleveland	20-27-0	1-0-0	_	21-27-0			
Denver	19-11-1	1-2-0	3-4-0	23-17-1			
Indianapolis	7-6-0	_	1-5-0	8-11-0			
Kansas City	17-21-0	0-2-0	2-8-0	19-31-0			
Los Angeles Raiders	13-19-0	0-3-0	3-4-0	16-26-0			
Miami	11-11-0	1-0-0	1-1-0	13-12-0			
New England	14-17-1	1-0-0	1-0-0	16-17-1			
New York Jets	17-12-1	1-0-0	4-6-0	22-18-1			
Pittsburgh	18-29-0	0-3-0	_	18-32-0			
San Diego	13-18-1	3-0-0	1-5-0	17-23-1			
Seattle	4-4-0	1-0-0	0-1-0	5-5-0			
Totals	198-211-5	9-13-0	21-36-0 2	28-260-5			

	NF	c		
Opponent	Reg. Season	Playoffs	Pre-seaso	n Total
Arizona	2-3-0	_	2-1-0	4-4-0
Atianta	3-5-0	_	0-2-0	3-7-0
Chicago	4-2-0	_	4-4-0	8-6-0
Dallas	3-4-0	_	13-16-0	16-20-0
Detroit	4-2-0	_	1-2-0	5-4-0
Green Bay	3-3-0	_	1-1-0	4-4-0
Los Angeles Rams	2-5-0	_	3-3-0	5-8-0
Minnesota	3-3-0	_	0-3-0	3-6-0
New Orleans	3-4-1	_	10-11-1	13-15-2
New York Giants	0-4-0		2-3-0	2-7-0
Philadelphia	0-5-0		3-1-0	3-6-0
San Francisco	3-5-0	_	1-0-0	4-5-0
Tampa Bay	3-1-0	_	1-5-0	4-6-0
Washington	3-3-0		3-0-0	6-3-0
Totals	36-49-1	_	44.52.1	80-101-2

^{*}Overtime ***AFC Wild Card Game (overtime)

PRO BOWL OILERS

(AFL All-Star Game 1961-69, AFC-NFC Pro Bowl 1970-94)

	(A E / a Otal Game 1501 05	, / ii C-1 ii C	110 BOWI 1510-54)
	1961	_	1969
None	Selected	G	Sonny Bishop
		LB	Garland Boyette (1)
	1962	CB	Miller Farr (2)
CB	Tony Banfield (1)	FB	Hoyle Granger (2)
QB	George Blanda (1)	T	Glen Ray Hines (1)
RB	Billy Cannon	DE.	Pat Holmes (2)
DE	Don Floyd (1)	S	Ken Houston (1)
WR	Charlie Hennigan (1)	C	Bobby Maples
DT	Ed Husmann (1)	TE	Alvin Reed (1)
T	Al Jamison (1)	Т	Walt Suggs (2)
S	Mark Johnston	LB	George Webster (2)
WR	Bob McLeod		_
LB	Dennit Morris		1970
С	Bob Schmidt (1)	WR	Jim Bierne
FΒ	Charlie Tolar (1)	DE	Elvin Bethea (1)
, ,	Charle Total (1)		
	1053	LB	Garland Boyette (2)
	1963	CB	Miller Farr (3)
CB	Tony Banfield (2)	Т	Glen Ray Hines (2)
QB	George Blanda (2)	S	Ken Houston (2)
WR	Willard Dewveall	WR	Jerry LeVias
DE	Don Floyd (2)	CB	Zeke Moore (1)
DB	Fred Glick (1)	TE	Alvin Reed (2)
WR	Charlie Hennigan (2)	LB	George Webster* (3)
DT	Ed Husmann (2)		George Websier (5)
T T	Al Jamison (2)		1071
		c	1971
T	Rich Michael (1)	S	Ken Houston (3)
S	Jim Norton (1)	CB	Zeke Moore (2)
C	Bob Schmidt (2)		
G	Bob Talamini (1)		1972
FΒ	Charlie Tolar (2)	DE	Elvin Bethea (2)
		S	Ken Houston (4)
	1964	_	
CB	Tony Banfield (3)		1973
QB	George Blanda (3)	DE	_
			Elvin Bethea (3)
DB	Fred Glick (2)	S	Ken Houston (5)
WR	Charlie Hennigan (3)		
DT	Ed Husmann (3)		1974
T	Rich Michael (2)	DE	Elvin Bethea (4)
S	Jim Norton (2)		
C	Bob Schmidt (3)		1975
G	Bob Talamini (2)	DE	Elvin Bethea (5)
	. ,		• •
	1965		1976
RB	Sid Blanks	DE	Elvin Bethea (6)
DB	Fred Glick (3)	WR	Ken Burrough (1)
WR	Charlie Hennigan (4)	DT	
			Curley Culp (1)
DB	Pete Jaquess	KR	Billy Johnson (1)
G	Bob Talamini (3)	QB	Dan Pastorini
			_
	1966		1977
RB	Ode Burrell	LB	Robert Brazile (1)
WR	Charlie Hennigan (5)	DT	Curley Culp (2)
G	Bob Talamini (4)		
			1978
	1967	LB	Robert Brazile (2)
TE	Charlie Frazier	WR	Ken Burrough (2)
CB	W.K. Hicks	DT	Curley Culp (3)
G	Bob Talamini (5)	KR	Billy Johnson (2)
,			, voinioon (L)
	1968		1979
RB	Woodie Campbell*	DE	Elvin Bethea (7)
CB	Miller Farr (1)	LB	Robert Brazile (3)
FB	Hoyle Granger (1)	RB	Earl Campbell (1)
DE	Pat Holmes (1)	DT	Curley Culp (4)
S	Jim Norton (3)		
Т	Walt Suggs (1)		
G	Bob Talamini (6)		
LB	George Webster* (1)		
	• • • • • • • • • • • • • • • • • • • •		

	1980		1990
DE	Elvin Bethea (8)	G	Bruce Matthews (2)
LB	Robert Brazile (4)	QB	Warren Moon (2)
RB	Earl Campbell (2)	G	Mike Munchak (5)
PK	Toni Fritsch		
T	Leon Gray (1)		1991
S	Mike Reinfeldt	DT	Ray Childress (2)
		WR	Ernest Givins (1)
	1981	WR	Drew Hill (2)
LB	Robert Brazile (5)	G	Bruce Matthews (3)
RB	Earl Campbell (3)	QB	Warren Moon (3)
TE	Dave Casper	G	Mike Munchak (6)
CB	Greg Stemrick		
			1992
	1982	DT	Ray Childress* (3)
LB	Robert Brazile (6)	CB	Cris Dishman
RB	Earl Campbell (4)	DE	William Fuller
T	Leon Gray (2)	WR	Haywood Jeffires (1)
KR	Carl Roaches	C	Bruce Matthews (4)
		QB	Warren Moon (4)
	1983	G	Mike Munchak (7)
LB	Robert Brazile (7)	LB	Al Smith (1)
	1984		1993
	1704		1999
RB	Earl Campbell (5)	DT	Ray Childress (4)
RB		DT WR	
RB			Ray Childress (4)
RB G	Earl Campbell (5)	WR	Ray Childress (4) Curtis Duncan
	Earl Campbell (5) 1985	WR WR	Ray Childress (4) Curtis Duncan Ernest Givins (2) Haywood Jeffires (2) Bruce Matthews (5)
	Earl Campbell (5) 1985	WR WR WR	Ray Childress (4) Curtis Duncan Ernest Givins (2) Haywood Jeffires (2)
	Earl Campbell (5) 1985 Mike Munchak (1)	WR WR WR C	Ray Childress (4) Curtis Duncan Ernest Givins (2) Haywood Jeffires (2) Bruce Matthews (5)
G	Earl Campbell (5) 1985 Mike Munchak (1) 1986	WR WR WR C QB G LB	Ray Childress (4) Curtis Duncan Ernest Givins (2) Haywood Jeffires (2) Bruce Matthews (5) Warren Moon (5) Mike Munchak (8) Al Smith (2)
G G	Earl Campbell (5) 1985 Mike Munchak (1) 1986 Mike Munchak (2) 1987	WR WR WR C QB G	Ray Childress (4) Curtis Duncan Ernest Givins (2) Haywood Jeffires (2) Bruce Matthews (5) Warren Moon (5) Mike Munchak (8)
G G	Earl Campbell (5) 1985 Mike Munchak (1) 1986 Mike Munchak (2)	WR WR WR C QB G LB	Ray Childress (4) Curtis Duncan Ernest Givins (2) Haywood Jeffires (2) Bruce Matthews (5) Warren Moon (5) Mike Munchak (8) Al Smith (2) Lorenzo White
G G	Earl Campbell (5) 1985 Mike Munchak (1) 1986 Mike Munchak (2) 1987 Selected	WR WR C QB G LB RB	Ray Childress (4) Curtis Duncan Ernest Givins (2) Haywood Jeffires (2) Bruce Matthews (5) Warren Moon (5) Mike Munchak (8) Al Smith (2) Lorenzo White
G G None	Earl Campbell (5) 1985 Mike Munchak (1) 1986 Mike Munchak (2) 1987 Selected 1988	WR WR WR C QB G LB RB	Ray Childress (4) Curtis Duncan Ernest Givins (2) Haywood Jeffires (2) Bruce Matthews (5) Warren Moon (5) Mike Munchak (8) Al Smith (2) Lorenzo White 1994 Ray Childress (5)
G G None	Earl Campbell (5) 1985 Mike Munchak (1) 1986 Mike Munchak (2) 1987 Selected 1988 Keith Bostic (1)	WR WR WR C QB G LB RB	Ray Childress (4) Curtis Duncan Ernest Givins (2) Haywood Jeffires (2) Bruce Matthews (5) Warren Moon (5) Mike Munchak (8) Al Smith (2) Lorenzo White 1994 Ray Childress (5) Haywood Jeffires (3)
G G None	Earl Campbell (5) 1985 Mike Munchak (1) 1986 Mike Munchak (2) 1987 Selected 1988 Keith Bostic (1) Mike Munchak (3)	WR WR C QB G LB RB	Ray Childress (4) Curtis Duncan Ernest Givins (2) Haywood Jeffires (2) Bruce Matthews (5) Warren Moon (5) Mike Munchak (8) Al Smith (2) Lorenzo White 1994 Ray Childress (5) Haywood Jeffires (3) Sean Jones
G G None	Earl Campbell (5) 1985 Mike Munchak (1) 1986 Mike Munchak (2) 1987 Selected 1988 Keith Bostic (1)	WR WR WR C G LB RB DT WR DE C	Ray Childress (4) Curtis Duncan Ernest Givins (2) Haywood Jeffires (2) Bruce Matthews (5) Warren Moon (5) Mike Munchak (8) Al Smith (2) Lorenzo White 1994 Ray Childress (5) Haywood Jeffires (3) Sean Jones Bruce Matthews (6)
G G None	Earl Campbell (5) 1985 Mike Munchak (1) 1986 Mike Munchak (2) 1987 Selected 1988 Keith Bostic (1) Mike Munchak (3) Mike Rozier (1)	WR WR WR C GB GLB RB DT WR DE C P	Ray Childress (4) Curtis Duncan Ernest Givins (2) Haywood Jeffires (2) Bruce Matthews (5) Warren Moon (5) Mike Munchak (8) Al Smith (2) Lorenzo White 1994 Ray Childress (5) Haywood Jeffires (3) Sean Jones Bruce Matthews (6) Greg Montgomery
G G None S G RB	Earl Campbell (5) 1985 Mike Munchak (1) 1986 Mike Munchak (2) 1987 Selected 1988 Keith Bostic (1) Mike Munchak (3) Mike Rozier (1) 1989	WR WR WR C QB G LB RB DT WR DE C QB	Ray Childress (4) Curtis Duncan Ernest Givins (2) Haywood Jeffires (2) Bruce Matthews (5) Warren Moon (5) Mike Munchak (8) Al Smith (2) Lorenzo White 1994 Ray Childress (5) Haywood Jeffires (3) Sean Jones Bruce Matthews (6) Greg Montgomery Warren Moon (6)
G G None S G RB	Earl Campbell (5) 1985 Mike Munchak (1) 1986 Mike Munchak (2) 1987 Selected 1988 Keith Bostic (1) Mike Munchak (3) Mike Rozier (1) 1989 Keith Bostic (2)	WR WR C QB G LB RB DT WR DE C P QB G	Ray Childress (4) Curtis Duncan Ernest Givins (2) Haywood Jeffires (2) Bruce Matthews (5) Warren Moon (5) Mike Munchak (8) Al Smith (2) Lorenzo White 1994 Ray Childress (5) Haywood Jeffires (3) Sean Jones Bruce Matthews (6) Greg Montgomery Warren Moon (6) Mike Munchak* (9)
G G None S G RB S DE	Earl Campbell (5) 1985 Mike Munchak (1) 1986 Mike Munchak (2) 1987 Selected 1988 Keith Bostic (1) Mike Munchak (3) Mike Rozier (1) 1989 Keith Bostic (2) Ray Childress (1)	WR WR WR C QB G LB RB DT WR DE C QB	Ray Childress (4) Curtis Duncan Ernest Givins (2) Haywood Jeffires (2) Bruce Matthews (5) Warren Moon (5) Mike Munchak (8) Al Smith (2) Lorenzo White 1994 Ray Childress (5) Haywood Jeffires (3) Sean Jones Bruce Matthews (6) Greg Montgomery Warren Moon (6)
G G None S G RB S DE LB	Earl Campbell (5) 1985 Mike Munchak (1) 1986 Mike Munchak (2) 1987 Selected 1988 Keith Bostic (1) Mike Munchak (3) Mike Rozier (1) 1989 Keith Bostic (2) Ray Childress (1) John Grimsley	WR WR WR C GB G LB RB DT WR DE C P GB G WR	Ray Childress (4) Curtis Duncan Ernest Givins (2) Haywood Jeffires (2) Bruce Matthews (5) Warren Moon (5) Mike Munchak (8) Al Smith (2) Lorenzo White 1994 Ray Childress (5) Haywood Jeffires (3) Sean Jones Bruce Matthews (6) Greg Montgomery Warren Moon (6) Mike Munchak* (9) Webster Slaughter* (2#)
G G None S G RB S DE	Earl Campbell (5) 1985 Mike Munchak (1) 1986 Mike Munchak (2) 1987 Selected 1988 Keith Bostic (1) Mike Munchak (3) Mike Rozier (1) 1989 Keith Bostic (2) Ray Childress (1)	WR WR WR C QB G LB RB DT WR DE C P QB G WR	Ray Childress (4) Curtis Duncan Ernest Givins (2) Haywood Jeffires (2) Bruce Matthews (5) Warren Moon (5) Mike Munchak (8) Al Smith (2) Lorenzo White 1994 Ray Childress (5) Haywood Jeffires (3) Sean Jones Bruce Matthews (6) Greg Montgomery Warren Moon (6) Mike Munchak* (9)

PRO BOWL NOTES

as a member of the Browns

MOST APPEARANCES 9 Mike Munchak (1985-94)

Warren Moon (1)

Mike Munchak (4)

Mike Rozier (2)

QΒ

G RB

Elvin Bethea (1970, 1972-76, 1979-80) 8

7 Robert Brazile (1977-83)

MOST CONSECUTIVE APPEARANCES 7 Robert Brazile (1977-83)

Mike Munchak (1988-94)

Bob Talamini (1963-68) 6 Bruce Matthews (1989-94)

Warren Moon (1989-94)

MOST APPEARANCES BY AN OFFENSIVE PLAYER

9 Mike Munchak, G (1985-94)

Bob Talamini, G (1963-68) 6 Bruce Matthews, G/C (1989-94) Warren Moon, QB (1989-94)

MOST APPEARANCES BY A DEFENSIVE PLAYER 8 Elvin Bethea, DE (1970, 1972-76, 1979-80)

7 Robert Brazile, LB (1977-83)

OILER HONORS

ALL-AFL

Tony Banfield (cornerback)—AP 1961-63; SN 1961-62 George Blanda (quarterback)—AP 1961; SN 1961 Billy Cannon (halfback)—AP 1961; SN 1961

Miller Farr (cornerback) - AP 1967-68; SN 1967-69; PFW 1967-69

Don Floyd (defensive end)—AP 1961-62; SN 1962

Willie Frazier (tight end)—AP 1965; SN 1965

Fred Glick (defensive back)—AP 1963; SN 1963-64

Hoyle Granger (running back)—PFW 1967

Bill Groman (wide receiver)—SN 1961

Charlie Hennigan (wide receiver)-AP 1961-62; 1964; SN 1961-62,1964

Pat Holmes (defensive end)—AP 1967; PFW 1967

Ed Husmann (defensive tackle)—AP 1962

Al Jamison (tackle)-AP 1960-62; SN 1961

Mark Johnston (safety)—AP 1960

Alvln Reed (tight end)-SN 1968-69

۲,

Dave Smith (fullback)—AP 1960 Walter Suggs (tackle)—SN 1967-68; PFW 1967 Bob Talamini (tackle)—AP 1963, 1965, 1967; SN 1962-67

George Webster (linebacker)—AP 1967-69; SN 1967-69; PFW 1967-69

OTHER AFL HONORS

George Blanda (quarterback)—SN 1961 American Football League Player of Year

George Blanda (placekicker)—SN American Football League All-Time All-Star Team

George Webster (linebacker)—SN American Football League All-Time All-Star Team

ALL-PRO AFL/NFL

Miller Farr (comerback)—PFW 1968 George Webster (linebacker)—PFW 1968

ALL-NFL FIRST TEAM

Elvin Bethea (defensive end)—SN 1972; PFWA 1975

Robert Brazile (linebacker)—SN 1976, 1978-80; PFW 1976, 1978-80; AP 1978-79; PFWA 1980

Earl Campbell (running back)—AP 1978-80; SN 1978-80; PFW 1978-80; PFWA 1978-80

Ray Childress (defensive lineman)—FN 1986, 1988, 1990; PFWA 1990,1992; SN 1990; NEA 1991-92; AP 1992; PFW 1992

Curly Culp (defensive tackle)—AP 1975; SN 1975; PFW 1975

Cris Dishman (cornerback)—AP 1991; PFW 1991; FD 1991

Toni Fritsch (placekicker)—AP 1979; SN 1979

Leon Gray (tackle)—AP 1979-80; SN 1979-80; PFW 1979-80; PFWA 1979-80

Drew Hill (wide receiver)-FN 1990

Ken Houston (safety)—SN 1971; PFW 1971

Haywood Jeffires (wide receiver)—AP 1991; PFWA 1991; FD 1991

Billy Johnson (kick returner)---PFW 1975, 1977; AP 1977

Bruce Matthews (guard/center)—AP 1988-90, 1992; FN 1988-89; SN 1988-90, 1992-93; PFW 1988-93; PFWA 1988, 1990, 1992-93; NEA 1991-92; FD 1991-92

Greg Montgomery (punter)—AP 1993; PFW 1993; PFWA 1993; SN 1993; FD 1993

Warren Moon (quarterback)—FN 1989-90; SN 1990

Mike Munchak (guard)—FN 1985, 1987, 1990; AP 1987, 1991;

SN 1987; PFW 1987, 1989, 1991; PFWA 1987, 1989, 1991; FD 1991, 1993

Mike Reinfeldt (safety)—AP 1979; SN 1979; PFW 1979; PFWA 1979

Marcus Robertson (safety)—AP 1993; SN 1993

Eugene Seale (special teams)—PFW 1988

Al Smith (linebacker)—PFW 1991; PFWA 1991, AP 1992; FD 1992

ALL-NFL SECOND TEAM

Elvin Bethea (defensive end)—AP 1975,1978-79

Keith Bostic (safety)—AP 1987

Robert Brazile (linebacker)—AP 1976-77,1980-81

Ken Burrough (wide receiver)---AP 1977

Ray Childress (defensive lineman)—AP 1988-90, 1993; FD 1993

Curly Culp (defensive tackle)—AP 1978-79

Al Del Greco (placekicker)—FD 1993

Ernest Givins (wide receiver)—AP 1990 Haywood Jeffires (wide receiver)-NEA 1991

Billy Johnson (kick returner)—PFWA 1975

Bruce Matthews (guard/center)—PFWA 1989; AP 1991, 1993

Warren Moon (quarterback)—AP 1990

Mike Munchak (guard)—AP 1985, 1988-90, 1992-93; NEA 1991

Al Smith (linebacker)—NEA 1992

ALL-AFC

Elvin Bethea (defensive end)—PFW 1971, 1974, 1978

Keith Bostic (safety)-PFW 1987; UPI 1987

Robert Brazile (linebacker)-PFW 1976, 1978-80; UPI 1980,

1981 (second team)

Gary Brown (running back)—FN 1993

Earl Campbell (running back)—PFW 1978-80; UPI 1978-80, 1981 (second team)

Ray Childress (defensive lineman)—PFW 1988, 1991-92; (IPI 1988-89, 1990 (second team), 1991, 1993; FN 1990, 1993

Curly Culp (defensive end)—AP 1975; PFW 1975-77

Cris Dishman (cornerback)—UPI 1991; PFW 1991; FN 1991

Toni Fritsch (placekicker)-PFW 1979

William Fuller (defensive end)—UPI 1991-92; PFW 1991; FN

Ernest Givins (wide receiver)—UPI 1990

Leon Gray (tackle)—PFW 1979-80; UPI 1979-80

John Grimsley (linebacker)—UPI 1989 (second team)

Drew Hill (wide receiver)—UPI 1988, 1990 (second team); PFW 1990; FN 1990

Ken Houston (safety)-PFW 1970-71

Haywood Jeffires (wide receiver)—UPI 1991-92; PFW 1991-92; FN 1991-92

Billy Johnson (kick returner)—PFW 1975,1977

Bruce Matthews (guard/center)—PFW 1988-92; UPI 1989-90, 1992-93; FN 1992-93

Greg Montgomery (punter)—PFW 1989; UPI 1989, 1992-93; FN 1993

Warren Moon (quarterback) — UPI 1988 (second team),

1989-90; PFW 1990; FN 1990

Mike Munchak (guard)—UPI 1984, 1985 (second team), 1987, 1988 (second team), 1989, 1990 (second team), 1991-93;

PFW 1984, 1987-89, 1991-92; FN 1985, 1990, 1991-93

Alvin Reed (tight end)—PFW 1970 Mike Reinfeldt (safety)—PFW 1979; UPI 1979

Carl Roaches (kick returner)—PFW 1981 Marcus Robertson (safety)—UPI 1993

Mike Rozier (running back)—UPI 1987 (second team)

Eugene Seale (special teams)—PFW 1988

Al Smith (linebacker)—UPI 1991; PFW 1991; FN 1991-92

Tim Smith (wide receiver)—PFW 1983

Tony Zendejas (placekicker)—UPI 1989 (second team)

j

ALL-ROOKIE

Jesse Baker (defensive end)—PFW 1979; PFWA 1979; UPI

Gregg Bingham (linebacker)—PFW 1973

Steve Brown (kick returner)—PFW 1983

Earl Campbell (running back)—PFW 1978; PFWA 1978; UPI 1978

Rob Carpenter (running back)—PFW 1977

Ray Childress (defensive end)-PFWA 1985

Bill Currier (safety)—PFW 1977

John Flannery (guard)—PFWA 1991; FN 1991; FD 1991

Ernest Givins (wide receiver)—PFW 1986; PFWA 1986; UPI 1986

Brad Hopkins (tackle)—PFW 1993; PFWA 1993; FD 1993

Bruce Matthews (guard)—PFW 1983; PFWA 1983

John Matuszak (defensive tackle)—PFW 1973

Bubba McDowell (safety)—PFW 1989

Warren Moon (quarterback)—PFW 1984

Guy Murdock (center)—PFW 1972 Vernon Perry (safety)—PFW 1979

George Reihner (guard)—PFW 1977

Carl Roaches (kick returner)—PFW 1980; UPI 1980

Eddie Robinson (linebacker)—C&PFW 1992

Harvey Salem (tackle)—PFW 1983; PFWA 1983

Brian Sochia (nose tackle)—PFW 1983

Dean Steinkuhler (tackle)—PFWA 1984

ROOKIE OF THE YEAR

Jesse Baker (defensive end)—PFW 1979 (AFC Def.), PFW 1979 (NFL Def.)

Robert Brazile (linebacker)—SN 1975 (AFC Def.)

Earl Campbell (running back)—AP 1978 (NFL), SN 1978 (AFC), PFW 1978 (NFL Off.)

George Webster (linebacker)-SN 1967 (AFL)

AFC PLAYER OF THE YEAR

Earl Campbell (running back)—FN 1978; SN 1978-80 Warren Moon (quarterback)—FN 1989

NFL OFFENSIVE PLAYER OF THE YEAR

Earl Campbell (running back)—PFWA 1978; AP 1978-80; PFW 1979

Warren Moon (quarterback)—AP 1990; UPI 1990

NFL MOST VALUABLE PLAYER

Earl Campbell (running back)—NEA 1978; AP 1979; PFWA 1978-80

Warren Moon (quarterback)—NEA 1990

COACH OF THE YEAR

Sid Gillman—PFW 1974

Wally Lemm-SN 1961 (AFL)

Legend:

2

AP—Associated Press

UPI-United Press International

SN—The Sporting News

PFW—Pro Football Weekly

FN-Football News

PFWA—Pro Football Writers Association

NEA—Newspaper Enterprise Association (Jim Thorpe MVP Award only)

FD-Football Digest (since 1991 only)

1993 OILER HONORS

GARY BROWN

Football News First Team All-AFC

RAY CHILDRESS

AFC Pro Bowl (Starter)

AP Second Team All-Pro

Football Digest Second Team All-Pro

College & Pro Football Newsweekly Second Team All-Pro

UPI First Team All-AFC

Football News First Team All-AFC

AL DEL GRECO

Football Digest Second Team All-Pro

BRAD HOPKINS

Pro Football Weekly/PFWA All-Rookie Team

Football Digest All-Rookie Team

College & Pro Football Newsweekly All-Rookie Team

HAYWOOD JEFFIRES

AFC Pro Bowl

SEAN JONES

AFC Pro Bowl

BRUCE MATTHEWS

AFC Pro Bowl (Starter)

Pro Football Weekly/PFWA First Team All-Pro

The Sporting News First Team All-Pro

College & Pro Football Newsweekly First Team All-Pro

AP Second Team All-Pro

UPI First Team All-AFC

Football News First Team All-AFC

GREG MONTGOMERY

AFC Pro Bowl

AP First Team All-Pro

Pro Football Weekly/PFWA First Team All-Pro

The Sporting News First Team All-Pro

Football Digest First Team All-Pro

College & Pro Football Newsweekly First Team All-Pro

Beckett First Team All-Pro

UPI First Team All-AFC

Football News First Team All-AFC

WARREN MOON

AFC Pro Bowl

MIKE MUNCHAK

AFC Pro Bowl (Starter)

Football Digest First Team All-Pro

AP Second Team All-Pro

College & Pro Football Newsweekly Second Team All-Pro

UPI First Team All-AFC

Football News First Team All-AFC

MARCUS ROBERTSON

AP First Team All-Pro

The Sporting News First Team All-Pro

College & Pro Football Newsweekly Second Team All-Pro

UPI First Team All-AFC

WEBSTER SLAUGHTER

AFC Pro Bowl (Starter)

OILERS IN OVERTIME

*December 23, 1962 - Dallas 20, at Houston 17: Texans win the toss but elect to kick. Each team gets three cracks at winning the game in the first overtime before PK Tommy Brooker's championship-winning 25-yard field goal at 12:06 of the second OT.

October 30, 1977 - at Cincinnati 13, Houston 10: Bengals win the toss. QB Ken Anderson's 17-yard completion to WR Billy Brooks is the long play prior to PK Chris Bahr's winning 22-yard field goal at 5:51 of OT.

September 23, 1979 - Houston 30, at Cincinnati 27: Oilers win the toss. On opening series, Bengals force Cliff Parsley punt. Cincinnati drives to Oilers' 14-yard line, but PK Chris Bahr misses a 32-yard field goal atteres thouston again has to punt on its ensuing series. The Oiler defense then force a punt by Bengals' Pat McInally. Houston takes over on the Cincinnati 42. FB Earl Campbell's 15-yard run is the long play prior to PK Toni Fritsch's winning 29-yard field goal at 14:28 of OT.

October 28, 1979 - at Houston 27, N.Y. Jets 24: Oilers win the toss. QB Dan Pastorini's 22-yard completion to FB Rob Carpenter is the long play as Oilers drive 58 yards. PK Toni Fritsch kicks the winning 35-yard field goal at 5:10 of OT.

November 23, 1980 - at N.Y. Jets 31, Houston 28: Jets win the toss. A personal foul on Houston's Guido Merkens on the kickoff gives New York possession at the Jets' 40-yard line. QB Richard Todd's 17-yard screen pass to RB Bobby Harper is the long play prior to PK Pat Leahy's winning 38-yard field goal at 3:58 of OT.

September 4, 1983 - Green Bay 41, at Houston 38: Packers win the toss. RB Eddie Lee Ivery's 12-yard run is the long play as Packers drive 59 yards. PK Jan Stenerud kicks the winning 42-yard field goal at 5:55 of OT.

October 23, 1983 - Kansas City 13, at Houston 10: Chiefs win the toss. QB Bill Kenney's 20-yard completion to WR Stephone Paige is the long play as Chiefs drive 60 yards. PK Nick Lowery kicks the winning 41-yard field goal at 7:41 of OT.

October 30, 1983 - at Cleveland 25, Houston 19: Oilers win the toss. Browns' defense forces a John James punt. Houston defense does the same to Cleveland as Jeff Gossett punts on ensuing series. Oiler QB Gifford Nielsen's pass is intercepted by Cleveland S Mike Whitwell and returned 15 yards to the Houston 20-yard line. On the next play, RB Boyce Green scores a touchdown on a 20-yard run at 6:34 of OT.

December 2, 1984 - at Houston 23, Pittsburgh 20: Oilers win the toss. QB Warren Moon's 19-yard completion to WR Steve Bryant is the long play as Oilers drive 63 yards. PK Joe Cooper kicks the winning 30-yard field goal at 5:53 of OT.

September 28, 1986 - Pittsburgh 22, at Houston 16: Oilers win the toss. Steelers' defense forces a Lee Johnson punt that is returned 41 yards to the Oilers' 15-yard line by Pittsburgh's Rick Woods. Two plays later, RB Walter Abercrombie runs three yards for winning touchdown at 2:35 of OT.

November 30, 1986 - at Cleveland 13, Houston 10: Oilers win the toss but elect to kickoff (18-25 MPH winds). Oilers' defense forces a Jeff Gossett punt. QB Oliver Luck, replacing an injured Warren Moon, leads the Oilers to the Cleveland 31-yard line, but then is intercepted by CB Frank Minnifield at the Browns' 21. Again Houston's defense puts the Browns in a punting situation. Once again, Minnifield picks off a Luck pass, returning it to the Oilers' 37. FB Kevin Mack's seven-yard run and QB Bernie Kosar's seven-yard pass to WR Brian Brennan are the long plays prior to PK Mark Moseley's winning 29-yard field goal at 14:44 of OT.

**January 3, 1988 - at Houston 23, Seattle 20: Seahawks win the toss. Oilers' defense forces a Ruben Rodriguez punt. QB Warren Moon's 15-yard pass to WR Drew Hill is the long play as the Oilers drive 61 yards. PK Tony Zendejas kicks the winning 42-yard field goal at 8:05 of OT.

ξ

September 4, 1988 - Houston 17, at Indianapolis 14: Colts win the toss. On the opening series, QB Gary Hogeboom completes a screen pass to RB Eric Dickerson, but Oiler LB John Grimsley forces a fumble which is recovered by LB Robert Lyles on the Colts' 42-yard line. QB Cody Carlson, subbing for the injured Warren Moon, completes a 21-yard pass to WR Ernest Givins for the long play prior to PK Tony Zendejas' 35-yard field goal at 3:51 of OT.

September 24, 1989 - Buffalo 47, at Houston 41: Oilers win the toss. Houston takes over on its own 19-yard line and advances to the Buffalo 20 thanks to QB Warren Moon's 32-yard completion to FB Alonzo Highsmith, plus a 17-yard run by Moon and an 11-yarder by Highsmith. Tony Zendejas attempts a 37-yard field goal, but it is wide left. The Bills assume possession on their own 20 and move 80 yards in seven plays. A 21-yard QB Jim Kelly to TE Pete Metzelaars pass precedes the game-winning 28-yard TD catch by WR Andre Reed at 8:42 of OT.

**December 31, 1989 - Pittsburgh 26, at Houston 23: Steelers win the toss. Oilers' defense forces a Harry Newsome punt as Houston takes over on its own 45-yard line. Oiler RB Lorenzo White fumbles on the first play as CB Rod Woodson recovers for the Steelers on the Houston 46. RB Merril Hoge's 11-yard run helps Pittsburgh advance to the Oiler 33 before Gary Anderson kicks a 50-yard field goal (his 4th of the game) to win the game at 3:26 of OT.

December 2, 1990 - at Seattle 13, Houston 10: Seahawks win the toss. Oilers' defense forces a Rick Donnelly punt as Houston takes over on its own 23-yard line. Oiler WR Bernard Ford fumbles on the first play as LB David Wyman recovers for the Seahawks on the Houston 27. Seattle FB John L. Williams rushes twice for a total of three yards before Norm Johnson kicks a 42-

yard field goal to win the game at 4:25 of OT.

November 3, 1991 - at Washington 16, Houston 13: Redskins win the toss. Oilers' defense forces a Kelly Goodburn punt as Houston takes over on its own 31-yard line. Oiler QB Warren Moon is intercepted on the second play by CB Darrell Green with Washington taking over on Houston's 33. RB Earnest Byner carries three times for a total of nine yards before Chip Lohmiller kicks a 41-yard field goal to win the game at 4:01 of OT.

November 10, 1991 - at Houston 26, Dallas 23: Oilers win the toss. Cowboys' defense forces a Greg Montgomery punt as Dallas takes over on its' own 24-yard line. The Cowboys move to the Oiler 24-yard line where they have a first down following a Houston holding penalty. Dallas RB Emmitt Smith gains seven yards but fumbles after a hit by LB Lamar Lathon with Oiler S Bo Orlando recovering at the Houston 15. The Oilers then embark on an 11-play, 80-yard drive in which QB Warren Moon completes all seven of his passes for 70 yards. On second down, PK Al Del Greco kicks a 23-yard field goal at 14:31 of OT.

September 20, 1992 - at Houston 23, Kansas City 20: Chiefs win the toss. On the third play of OT, Kansas City WR J.J. Birden fumbles after a hit by Houston CB Cris Dishman with DT Doug Smith recovering the ball at the Chief's 23-yard line. Oiler RB Lorenzo White runs once for two yards before PK Al Del Greco boots the game-winning 39-yard field goal at 1:55 of OT.

**January 3, 1993 - at Buffalo 41, Houston 38: Oilers win the toss. On third-and-three from Houston's 27-yard line, QB Warren Moon is intercepted by Buffalo CB Nate Odomes who returns the ball to the Oiler 35. On the return, Houston WR Haywood Jeffires is penalized for a face mask infraction which moves the ball to the Oilers' 20. After a pair of Kenneth Davis runs net six yards, PK Steve Christie kicks a 32-yard field goal to win the game at 3:06 of OT.

* AFL Championship Game ** Wild Card Playoff Game

TOTALS—Won/Loss Record: 7-13 (5-6 home, 2-7 road) Coin Toss Record: 9-11 (5-6 home, 4-5 road)



DT Doug Smith's fumble recovery in overtime helped set up PK Al Del Greco's game-winning 39-yard field goal versus Kansas City (9/20/92).

THE LAST TIME

(Regular Season Only, as of 1/3/94)

INDIVIDUAL

KICKOFF RETURNED FOR TOUCHDOWN

By Ollers—Lorenzo White vs. Pittsburgh (90 yards), 12/4/88
By Opponents—Eric Metcalf, Cleveland (101 yards), 12/9/90
PUNT RETURNED FOR TOUCHDOWN

By Oilers—Billy Johnson at Cleveland (72 yards), 12/11/77 By Opponents—Rod Woodson, Pittsburgh (52 yards), 9/16/90
INTERCEPTION RETURNED FOR TOUCHDOWN

By Ollers—Bo Orlando at Pittsburgh (38 yards), 12/19/93
By Opponents—David Johnson, Pittsburgh (26 yards), 9/16/90
FUMBLE RETURNED FOR TOUCHDOWN

By Oilers—Ray Childress vs. Atlanta (recovered in end zone), 12/5/93 By Opponents—Frank Warren, New Orleans (47 yards), 9/5/93
FIELD GOAL BLOCKED

By Oilers—Eddie Robinson at San Francisco (Mike Cofer), 12/25/93 By Opponents—Darryl Talley, Buffalo (Tony Zendejas), 9/24/89
FIELD GOAL BLOCKED AND RETURNED FOR TD

By Oilers—Ken Houston (71 yards) at N.Y. Jets (Jim Turner's FG blocked by Pat Holmes), 10/15/67

By Opponents—Mark Kelso (76 yards), Buffalo (Tony Zendejas' FG blocked by Darryl Talley), 9/24/89

PUNT BLOCKED

By Ollers—Bubba McDowell at Cleveland (Brian Hansen), 11/21/93
By Opponents—Bruce Alexander, Miami (Greg Montgomery), 11/22/92
PUNT BLOCKED AND RETURN FOR TD

By Oilers—Bubba McDowell (12 yards) vs. Denver (Mike Horan's punt blocked by Bo Orlando), 10/6/91

By Opponents—Robert Williams (18 yards), Dallas (Greg Montgomery's

punt block by Robert Williams), 11/10/91

MISSED PAT

By Oilers—Al Del Greco vs. Seattle (hit right upright), 11/7/93 By Opponents Doug Pelfrey, Cincinnati (wide left), 10/24/93 SAFÉTY SCORED

By Oilers—Team safety vs. Seattle (QB Rick Mirer intensionally grounds ball in end zone under pressure from Lamar Lathon), 11/7/93 —Team Safety, Cincinnati (Warren Moon fumbled out of end zone), 10/23/88 By Opponents

200 YARDS RUSHING

By Oilers—Earl Campbell vs. Minnesota (203 yards), 12/21/80 By Opponents—James Brooks, Cincinnati (201 yards), 12/23/90 150 YARDS RUSHING

By Ollers—Gary Brown at Cleveland (194 yards), 11/21/93
By Opponents—James Brooks, Cincinnati (201 yards), 12/23/90
100 YARDS RUSHING

By Oilers—Gary Brown at San Francisco (114 yards), 12/25/93 **By Opponents**—Barry Foster, Pittsburgh (118 yards), 11/1/92 **400 YARDS PASSING**

By Oilers—Warren Moon vs. Dallas (432 yards), 11/10/91 By Opponents—Tom Flores, Oakland (407 yards), 12/22/63 **300 YARDS PASSING**

By Oilers-Warren Moon vs. Atlanta (342 yards), 12/5/93

By Opponents—Vinny Testaverde, Cleveland (319 yards), 12/12/93
200 YARDS RECEIVING

By Ollers—Haywood Jeffires vs. Kansas City (245 yards), 12/16/90 By Opponents—Don Maynard, N.Y. Jets (212 yards), 10/20/69 **150 YARDS RECEIVING**

By Oilers—Haywood Jeffires vs. N.Y. Jets (186 yards), 10/13/91 By Opponents—Jeff Graham, Pittsburgh (192 yards), 12/19/93

100 YARDS RECEIVING

By Ollers—Gary Wellman vs. N.Y. Jets (106 yards), 1/2/94 By Opponents—Jeff Graham, Pittsburgh (192 yards), 12/19/93 FIVE TOUCHDOWN PASSES

By Oilers-Warren Moon at Cincinnati, 10/11/92 By Opponents -Jim Kelly, Buflalo, 9/24/89

FOUR TOUCHDOWN PASSES

By Oilers—Warren Moon at Cincinnati, 11/14/93

By Opponents—Boomer Esiason, Cincinnati, 12/17/89 THREE TOUCHDOWN RECEPTIONS

By Oilers—Haywood Jeffires at Cincinnati, 11/14/93 By Opponents—Wesley Walker, N.Y Jets, 9/18/88
TWO TOUCHDOWN RECEPTIONS

By Oilers—Haywood Jeffires (3) at Cincinnati, 11/14/93

By Opponents—Andre Reed, Buffalo, 10/11/93

THREE TOUCHDOWNS RUSHING

By Oilers-Lorenzo White (4) vs. Cleveland, 12/9/90 By Opponents—James Brooks, Cincinnati, 10/23/88

TWO TOUCHDOWNS RUSHING

By Oilers-Allen Pinkett vs. Pittsburgh, 12/8/91 By Opponents-Merril Hoge, Pittsburgh, 12/30/90

FOUR FIELD GOALS

By Oilers—Al Del Greco at Pittsburgh, 12/19/93 By Opponents—John Carney (6), San Diego, 9/19/93 THREE FIELD GOALS

By Oilers-Al Del Greco (4) at Pittsburgh, 12/19/93 By Opponents—John Carney (6), San Diego, 9/19/93 TWO INTERCEPTIONS

By Oilers—Bo Orlando at Pittsburgh, 12/19/93

By Opponents—Mike McGruder, San Francisco, 12/25/93

TEAM

SCORED 50 POINTS

By Oilers—Houston 58, Cleveland 14, 12/9/90 By Opponents—Cincinnati 61, Houston 7, 12/17/88 **SCORED 40 POINTS**

By Oilers-Houston 42, Denver 14, 10/6/91

By Opponents—Cincinnati 40, Houston 20, 12/23/90 WON OVERTIME GAME

By Oilers—Houston 23, Kansas City 20, 9/20/92 By Opponents—Washington 16, Houston 13, 11/3/91 SHUTOUT

By Oilers-Houston 24, N.Y. Jets 0, 1/2/94

By Opponents—Kansas City 34, Houston 0, 11/26/88 500 TOTAL NET YARDS

By Oilers—vs. Dallas (583 yards), 11/10/91 By Opponents—at Cincinnati (584 yards), 12/17/89 400 TOTAL NET YARDS

By Oilers-at Cincinnati (462 yards), 11/14/93 By Opponents—vs. Cleveland (410 yards), 12/12/93



OILER CAREER TOP TENS

								_
RUSHING	•	~	N/O			_		_
PLAYER		EARS	NO.				LG	TD
Earl Campbell Hoyle Granger		978-84 966-70,	1979 773			.3 .5	81t 69t	73 18
3. Mike Rozier	1	1972 985-90	910	3420	6 3	.8	41	27
4. Lorenzo White		988-93	809			-1	44	26
Charles Tolar	1	960-66	908	328	в 3	.6	40	20
Ronnie Coleman		974-81	695			.9	46t	16
7. Allen Pinkett		986-91	561			.1	60	21
8. Fred Willis		972-77	645			.5	44	11
Billy Cannon Larry Moriarty		960-63 983-86	512 415			.1 .9	64 80	14 13
PASSING								
PLAYER	YEARS	ATT.		YDS.			. TD	INT
Warren Moon	1984-93	4546		33,685	57.9	7.4	196	166
2. George Blanda	1960-66	2784	1347	19,149	48.4	6.9	165	189
 Dan Pastorini Ken Stabler 	1971-79 1980-81	2767 739	1426 458	16,846	51.5 62.0	6.1	96 27	139 46
4. Nen Stabler 5. Pete Beathard	1967-69	824	456 379	5190 5128	46.0	7.0 6.2	26	51
5. Cody Carlson	1987-93	527	311	3742	59.0	7.1	20	24
7. Don Trull	1964-69	555	249	3538	44.9	6.4	29	21
B. Jacky Lee	1960-63, 1966-67	409	210	3291	51.3	8.0	25	30
), Gifford Nielsen	1978-83	498	273	3252	54.8	6.5	20	22
). Oliver Luck	1982-86	413	233	2544	56.4	6.2	13	21
ECEIVING PLAYER		EARS	NO.	YDS.	AVC	3.	LG	TD
l. Ernest Givins		986-93	506	7414			83t	45
2. Drew Hill		985-91	480	7477			81t	47
. Charlie Henniga:		960-66	410	6823			80t	51
. Ken Burrough		971-81	408	6907			85t	47
. Haywood Jeffire		987-93	386	4652			87t	33
. Curtis Duncan	1	987-93	322	3935	12.	.2	72	20
. Tim Smith		980-86	206	3107			75t	12
. Alvin Reed		967-72	199	2818			60	11
). Fred Willis). Charles Frazier		972-77 962-68	179 177	1157 3027			50 80t	5 22
CORING								
PLAYER	YEARS	TD	TDR	TDP	TDR	r FG	PAT	TP
l. George Blanda	1960-66	4	4	0	0	91		596
2. Tony Zendejas	1985-90	0	0	0	0	117		548
3. Earl Campbell	1978-84	73	73	0	0	0		438
1. Toni Fritsch	1977-81	0	0	0	0	81		392
5. Skip Butler	1972-77	0 51	0	0 51	0	70 0		330 306
5. Charlie Henniga: 7. Ken Burrough	1971-81	48	1	47	0	0		288
8. Drew Hill	1985-91	47	Ô	47	0	Ö		282
9. Ernest Givins	1986-93	46	1	45	ŏ	ŏ		276
Al Del Greco	1991-93	0	ō	0	ō	60		276
KICKOFF I	ETU	RNS						
PLAYER	Y	EARS	NO.	. YDS	. A	VG.	LG	TD
 Bobby Jancik 	1	962-67	158			26.5	61	0
2. Carl Roaches		980-84	150			21.8	97t	2
3. Billy Johnson		974-80	121			24.0	81t	2
4. Zeke Moore 5. Willie Drewrey		967-77 985-88,	64 75			25.3 21.1	92t 50	1 0
6. Allen Pinkett	1	1993 986-91	80) 157	7 1	19.7	48	0
7. Jerry LeVias		969-70	64			24.0	87	ő
8. Billy Cannon		960-63	46			25.8	88t	1
9. Willie Tullis		981-84	38			23.3	95t	1
0. Steve Brown		983-90	36			23.8	93t	1

PUNT	RETU	IRNS
------	------	------

Puni Reiui						
PLAYER	YEARS	NO.	YDS.	AVG.	LG	TD
1. Billy Johnson	1974-80	155	2040	13.2	87t	5
2. Carl Roaches	1980-84	151	1095	7.3	68	.0
3. Willie Drewrey	1985-88, 1993	104	771	7.4	25	0
4. Bobby Jancik	1962-67	67	695	10.4	82t	1
Jerry LeVias	1969-70	60	505	8.4	38	0
Kenny Johnson	1986-89	73	488	6.7	26	0
7. Larry Carwell	1967-68	36	381	10.6	54	0
8. Freddy Glick	1961-66	44	326	7.4	13	0
9. Ken Houston	1967-72	46	272	5.9	33	0
Ronnie Coleman	1974-81	25	228	9.1	69t	1
INTERCEPTI	ONS					
PLAYER	YEARS	NO.	YDS.	AVG.	LG	TD
1. Jim Norton	1960-68	45	592	13.2	56	1
2. Freddy Glick	1961-66	30	379	12.6	41	1
3. Tony Banfield	1960-65	27	224	8.3	58	0
W.K. Hicks	1964-69	27	457	16.9	62	0
Mike Reinfeldt	1976-83	26	375	14.4	39	0
6. Ken Houston	1967-72	25	650	26.0	78	9
7. Zeke Moore	1967-77	24	444	18.5	74	2
8. Cris Dishman	1988-93	23	250	10.9	43	0
9. Willie Alexander	1971-79	21	352	16.8	95t	1
Grega Bingham	1973-84	21	279	13.3	54	0



OILER SEASON TOP TENS

RUSHING

PLAYER	YEAR	ATT.	YDS.	AVG.	LG	TD
1. Earl Campbell	1980	373	1934	5.2	55t	13
Earl Campbell	1979	368	1697	4.6	61t	19
Earl Campbell	1978	302	1450	4.8	81t	13
 Earl Campbell 	1981	361	1376	3.9	43	10
Earl Campbell	1983	322	1301	4.0	42	12
6. Lorenzo White	1992	265	1226	4.6	44	7
Hoyle Granger	1967	236	1194	5.1	67t	6
8. Charles Tolar	1962	244	1012	4.1	25	7
Mike Rozier	1988	251	1002	4.0	28	10
Gary Brown	1993	195	1002	5.1	26	6

PASSING

<u>PLAYE</u> R	YEAR	YDS.	ATT.	COMP.	TD	INT.
 Warren Moon 	1991	4690	655	404	23	21
Warren Moon	1990	4689	584	362	33	13
Warren Moon	1989	3631	464	280	23	14
Warren Moon	1986	3489	488	256	13	26
Warren Moon	1993	3485	520	303	21	21
Warren Moon	1984	3338	450	259	12	14
George Blanda	1961	3330	362	187	36	22
George Blanda	1964	3282	505	262	17	27
Ken Stabler	1980	3202	454	293	13	28
George Blanda	1963	3003	423	224	24	25

RECEPTIONS

PLAYER	YEAR	NO.	
 Charles Hennigan 	1964	101	
Haywood Jeffires	1991	100	
3. Drew Hill	1991	90	
Haywood Jeffires	1992	90	
5. Tim Smith	1983	83	
Charles Hennigan	1 961	82	
Curtis Duncan	1992	82	
Butch Woolfolk	1985	80	
Webster Slaughter	1993	<i>7</i> 7	
Haywood Jeffires	1990	74	
Drew Hill	1990	74	

RECEIVING YARDS

PLAYER	YEAR	YDS.	
Charles Hennigan	1961	1746	
2. Charles Hennigan	1964	1561	
3. Bill Groman	1960	1473	
Haywood Jeffires	1991	1181	
Tim Smith	1983	1176	
Tim Smith	1984	1141	
Drew Hill	1988	1141	
Charles Frazier	1966	1129	
Drew Hill	1986	1112	
10. Drew Hill	1991	1109	

SCORING

PLAYER	YEAR	TD	PAT	FG	TP
1. Al Del Greco	1993		39	29	126
George Blanda	1960	4	46	15	115
Tony Zendejas	1989	0	40	25	115
4. Earl Campbell	1979	19	0	0	114
Tony Zendejas	1988	0	48	22	114
George Blanda	1961	0	64	16	112
Al Del Greco	1992	0	41	21	104
Tony Zendejas	1986	0	28	22	94
Tony Zendejas	1985	0	29	21	92
Tony Zendeias	1987	0	32	20	92

KICKOFF RETURNS (AVG.)

PLAYER	YEAR	NO.	`YDS.	AVG.	LG	TD
1. Ken Hall	1960	19	594	31.3	104t	1
Bobby Jancik	1962	24	726	30.3	61	0
3. Bobby Jancik	1963	45	1315	29.3	53	0
4. Zeke Moore	1967	14	405	28.9	92	1
Carl Roaches	1981	28	769	27.5	96t	1
Billy Johnson	1974	29	785	27.1	67	0
7. Bob Gresham	1973	27	723	26.8	103t	1
Ode Burrell	1964	17	449	26.4	93t	1
Linzy Cole	1971	32	834	26.1	45	0
Bobby Jancik	1966	34	875	25.7	53	0

PUNT RETURNS (AVG.)

PLAYER	YEAR	ΝO.	ÝDS.	AVG.	LG	TD
1. Billy Johnson	1977	35	539	15.4	87t	2
Billy Johnson	1975	40	612	15.3	83t	3
Billy Johnson	1974	30	409	13.6	49	0
4. Billy Johnson	1976	38	403	10.6	46	0
Fred Glick	1963	19	171	9.0	22	0
Willie Drewrey	1985	24	215	9.0	23	0
7. Jerry LeVias	1970	25	213	8.5	33	0
8. Jerry LeVias	1969	35	292	8.3	46	0
Carl Roaches	1980	47	384	8.2	68	0
Kenny Johnson	1987	24	196	8.2	26	0

INTERCEPTIONS

PLAYER	YEAR	NO.	YDS.	AVG.	TD
1. Mike Reinfeldt	1979	12	205	17.1	0
Fred Glick	1963	12	180	15.0	0
3. Miller Farr	1967	10	264	26.4	3
Ken Houston	1971	9	220	24.4	4
W.K. Hicks	1965	9	156	17.3	0
Jim Norton	1961	9	150	16.7	0
7. Pete Jacquess	1964	8	141	17.6	1
Richard Johnson	1990	8	100	12.5	1
Jim Norton	1961	8	75	9.4	0
10. Marcus Robertson	1993	7	137	19.6	0
Jack Tatum	1980	7	100	14.3	0

QB SACKS

PLAYER	YEAR	NO.	
1. Jesse Baker	1979	15.5	
William Fuller	1991	15.0	-
3. Elvin Bethea	1976	14.5	
4. Ray Childress	1992	13.0	
Sean Jones	1993	13.0	
Sean Jones	1990	12.5	
7. Curly Culp	1975	11.5	
8. Ted Washington	1974	11.0	
Jesse Baker	1984	11.0	
Lee Williams	1992	11.0	

PUNTING (AVG.)

PLAYER	YEAR	NO.	YDS.	AVG.	LG	BLK
1. Greg Montgomery	1992	53	2487	46.9	66	2
Greg Montgomery	1993	54	2462	45.6	77	0
Greg Montgomery	1990	34	1530	45.0	60	0
4. Jim Norton	1965	84	3711	44.2	65	0
Greg Montgomery	1991	48	2105	43.9	60	2
Greg Montgomery	1989	56	2422	43.3	63	2
7. Jim Norton	1963	65	2792	43.0	68	0
8. Jim Norton	1967	71	3025	42.6	58	1
Spike Jones	1970	84	3559	42.4	73	1
10. Jim Norton	1966	69	2908	42.2	65	0

LENGTH OF SERVICE

TOTAL YEARS	NAME AND YEARS PLAYED
16	Elvin Bethea 1968-83
12	Gregg Bingham 1973-84; Mike Munchak 1982-93
11.	Ken Burrough 1971-81; Bruce Matthews 1983-93; Zeke Moore 1967-77
10	Robert Brazile 1975-84; Warren Moon 1984-93; Walt Suggs 1962-71; Ted Thompson 1975-84; Ted Washington 1973-82
9	Jesse Baker 1979-87; Ray Childress 1985-93; Elbert Drungo 1969-77; Ed Fisher 1974-82; Don Floyd 1960-68; Johnny Meads 1984-92; Jim Norton 1960-1968; Dan Pastorini 1971-79
8	Willie Alexander 1971-79; Jim Bierne 1968-1973, 1975-76; Steve Brown 1983-90; David Carter 1977-84; Ronnie Coleman 1974-81; William Fuller 1986-93; Ernest Givins 1986-93; Richard Johnson 1985-92; Mike Reinfeldt 1976-83; John Schuhmacher 1978-85; Doug Smith 1985-92; Dean Steinkuhler 1984-91; Greg Stemrick 1975-82; Bob Talamini 1960-67
7	George Blanda 1960-66; Garland Boyette 1966-72; Earl Campbell 1978-84; Cody Carlson 1987-93; Doug Cline 1960-66; Curley Culp 1974-80; Gary Cutsinger 1962-68; Joe Dawkins 1970-76; Curtis Duncan 1987-93; Charles Frazier 1962-68; Willie Frazier 1964-65, 1971-75; John Grimsley 1984-90; Charles Hennigan 1960-66; Drew Hill 1985-91; Pat Holmes 1966-72; Haywood Jeffires 1987-93; Al Johnson 1972-78; Billy Johnson 1974-80; Ken Kennard 1977-83; Robert Lyles 1984-90; Carl Mauck 1975-81; Rich Michael 1960-66; Greg Sampson 1972-78; Al Smith 1987-93; Tim Smith 1980-86; Mike Stensrud 1979-85; Charles Tolar 1960-66; Morris Towns 1977-83



YEAR-BY-YEAR LEADERS

RUSHING							
Year	Player	Att.	Yds.	Avg.	LG	TD	
1960	Billy Cannon	152	644	4.2	39	1	
1961	Billy Cannon	200	948	4.7	61t	6	
1962	Charles Tolar	244	1012	4.1	25	7	
1963	Charles Tolar	194	659	3.4	33	3	
1964	Sid Blanks	145	756	5.2	91t	6	
1965	Ode Burrell	130	528	4.1	63	3	
1966	Ode Burrell	122	406	3.3	45	0	
1967	Hoyle Granger	236	1194	5.1	67t	6	
1968	Hoyle Granger	202	848	4.2	47	7	
1969	Hoyle Granger	186	740	4.0	23	3	
1970	Joe Dawkins	124	517	4.2	49t	2	
1971	Robert Holmes	112	323	2.9	31	4	
1972	Fred Willis	134	461	3.4	43	0	
1973	Fred Willis	171	579	3.4	25	4	
1974	Willie Rodgers	122	413	3.4	20	5	
1975	Ronnie Coleman	175	790	4.5	46t	5	
1976	Ronnie Coleman	171	684	4.0	39	2	
1977	Ronnie Coleman	185	660	3.6	22	5	
1978	Earl Campbell	302	1450	4.8	81t	13	
1979	Earl Campbell	368	1697	4.6	61t	19	
1980	Earl Campbell	373	1934	5.2	55t	13	
1981	Earl Campbell	361	1376	3.9	43	10	
1982	Earl Campbell	157	538	3.4	22	2	
1983	Earl Campbell	322	1301	4.0	42	12	
1984	Larry Moriarty	189	785	4.2	51	6	
1985	Mike Rozier	133	462	3.5	30	8	
1986	Mike Rozier	199	662	3.3	19t	4	
1987	Mike Rozier	229	957	4.2	41	3	
1988	Mike Rozier	251	1002	4.0	28	10	
1989	Alonzo Highsmith	128	531	4.1	25	4	
1990	Lorenzo White	168	702	4.2	22	8	
1991	Allen Pinkett	171	720	4.2	32	9	
1992	Lorenzo White	265	1226	4.6	44	7	
1993	Gary Brown	195	1002	5.1	26	6	

PASSING									
								Avg.	
Year	Player	Att.	Comp.	Yds.	Pct.	Int.	TD	Att.	
1960	George Blanda	363	169	2413	46.6	22	25	6.7	
1961	George Blanda	362	187	3330	51.7	22	36	9.2	
1962	George Blanda	418	197	2810	47.1	42	27	6.7	
1963	George Blanda	423	224	3003	52.9	25	24	7.0	
1964	George Blanda	505	262	3282	51.9	27	17	6.4	
1965	George Blanda	442	186	2542	42.1	30	20	5.8	
1966	George Blanda	271	122	1764	45.0	21	17	6.4	
1967	Pete Beathard	231	94	1114	40.7	14	9	4.8	
1968	Pete Beathard	223	105	1559	47.1	16	7	6.9	
1969	Pete Beathard	370	180	2455	48.6	21	10	6.4	
1970	Charles Johnson	281	144	1652	51.2	12	7	5.9	
1971	Dan Pastorini	270	127	1702	47.0	21	7	6.3	
1972	Dan Pastorini	299	144	1711	48.2	11	7	5.7	
1973	Dan Pastorini	290	154	1482	53.1	17	5	5.1	
1974	Dan Pastorini	247	140	1571	56.7	10	10	6.4	
1975	Dan Pastorini	342	163	2053	47.7	16	14	6.0	
1976	Dan Pastorini	309	167	1785	53.5	10	10	5.7	
1977	Dan Pastorini	319	169	1987	53.0	18	13	6.2	
1978	Dan Pastorini	368	199	2473	54.1	17	16	6.7	
1979	Dan Pastorini	324	163	2090	50.3	18	14	6.5	
1980	Ken Stabler	454	293	3202	64.5	28	13	7.0	
1981	Ken Stabler	285	165	1988	57.9	18	14	6.9	
1982	Archie Manning	125	66	877	52.8	6	6	7.0	
1983	Oliver Luck	217	124	1375	57.1	13	8	6.3	
1984	Warren Moon	450	259	3338	57.6	14	12	7.4	
1985	Warren Moon	377	200	2709	53.1	19	15	7.2	
1986	Warren Moon	488	256	3489	52.5	26	13	7.2	
1987	Warren Moon	368	184	2806	50.0	18	21	7.6	
1988	Warren Moon	294	160	2327	54.4	8	17	7.9	
1989	Warren Moon	464	280	3631	60.3	14	23	7.8	

262

1990	Warren Moon	584	362	4689	62.0		8.0
1991 1992	Warren Moon Warren Moon	655 346	404 224	4690 2521	61.7 64.7	_	23 7.2 18 7.3
1993	Warren Moon	520	303	3485	58.3		21 6.7
Year	Player	RE	CEIVING Rec.	G Yds	Δ	LG	
1960	Bill Groman		72	1473	Avg. 20.5	80	
1961	Charles Hennigan		82	1746	21.3	80	
1962 1963	Charles Hennigan Charles Hennigan		54 61	867 1051	16.1 17.2	751 831	
1964	Charles Hennigan		101	1561	15.5	531	
1965	Ode Burrell		55	650	11.8	52	t 4
1966 1967	Charles Frazier		57 31	1129 300	19.8	791	
1968	Hoyle Granger Alvin Reed		46	747	9.6 16.2	43 60	
1969	Alvin Reed		51	664	13.0	43	2
1970	Alvin Reed		47	604	12.9	34	
1971 1972	Jim Beirne Fred Willis		38 45	550 297	14.5 6.6	40 27	
1973	Fred Willis		57	371	6.5	50	
1974	Ken Burrough		36	492	13.7	51	
1975 1976	Ken Burrough Ken Burrough		53 51	1063 932	20.1 18.2	771 69	
1977	Ken Burrough		43	816	19.0	851	
1978	Ken Burrough		47	624	13.3	44	
1979 1980	Ken Burrough Mike Barber		40 59	752 712	18.8 12.1	55t 79t	
1981	Ken Burrough		40	668	16.7	711	
1982	Dave Casper		36	573	15.9	38	
1983 1984	Tim Smith Tim Smith		83 69	1176 1141	14.2 16.5	471 751	
1985	Butch Woolfolk		80	814	10.2	80t	
1986	Drew Hill		65	1112	17.1	811	: 5
1987 1988	Ernest Givins Drew Hill		53 72	933 1141	17.6	83t	
1989	Drew Hill		66	938	15.8 14.2	57t 50	
1990	Haywood Jeffires		74	1048	14.2	87t	. 8
1991	Drew Hill Haywood Jeffires		74 100	1019 1181	13.8 11.8	57 44	
1992	Haywood Jeffires		90	913	10.1	47	
1993	Webster Slaughte	r	77	904	11.7	41	
Year	Player	S	ORING TD	PAT	•	FG	TP
1960	George Blanda		4	46		15	115
1961 1962	George Blanda George Blanda		0 0	64 48		16 11	112
1963	George Blanda		0	37		9	81 64
1964	George Blanda		0	38	3	13	76
1965 1966	George Blanda George Blanda		0	28 39		11 16	61 87
1967	John Wittenborn		ő	30		14	72
1968	Wayne Walker		0	26	;	8	50
1969 1970	Roy Gerela Roy Gerela		0 0	29 23		19 18	86 77
1971	Mark Moseley		ő	25		16	73
1972	Skip Butler		0	12	2	16	51
1973 1974	Skip Butler Skip Butler		0 0	15 29		21 9	66 56
1975	Skip Butler		ő	31		18	85
1976	Skip Butler		0	24	ļ	16	72
1977 1978	Toni Fritsch		0 13	19 C		12	55 78
1978 1979	Earl Campbell Earl Campbell		19	0		0 0	78 114
1980	Toni Fritsch		0	26	;	19	83
1981 1982	Toni Fritsch Dave Casper		0 6	32 0		15 0	77 36
1982	Florian Kempf		0	33		17	36 84
1984	Joe Cooper		0	13	;	11	46
1985 1987	Tony Zendejas Tony Zendejas		0 0	29 32		21 20	92 92
1988	Tony Zendejas Tony Zendejas		0	48		22	114

1989	Tony Zendejas	0	40		25	115
1990	Lorenzo White	12	0		0	72
1991	lan Howfield	0	25		13	64
1992 1993	Al Del Greco Al Del Greco	0	41 39		21 29	104 126
1333	7 Ber Greeo	v	33		23	120
		CKOFF RET				
Year	Player	No.	Yds 594	Avg.	LG 104t	TD
1960 1961	Ken Hall Billy Cannon	19 18	439	31.3 24.4	47	1 0
1962	Bobby Jancik	24	726	30.3	61	Ŏ
1963	Bobby Jancik	45	1315	29.3	53	0
1964 1965	Ode Burrell Bobby Jancik	17 18	449 430	26.4 23.9	93t 43	1 0
1966	Bobby Jancik	34	875	25.7	53	ő
1967	Zeke Moore	14	405	28.9	92	1
1968	Zeke Moore	32	787	24.6	45	0
1969 1970	Jerry LeVias Jerry LeVias	38 26	940 598	24.7 23.0	87 37	0 0
1971	Linzy Cole	32	834	26.1	45	ŏ
1972	Willie Rodgers	17	335	19.7	31	0
1973	Bob Gresham	27	723	26.8 27.1	103t	1
1974 1975	Billy Johnson Billy Johnson	29 33	785 798	24.2	67 81t	0 1
1976	Billy Johnson	26	579	22.2	53	ô
1977	Billy Johnson	25	630	25.2	76t	1
1978	Johnnie Dirden	32	780	24.4	60	0
1979 1980	Richard Ellender Carl Roaches	24 37	514 746	21.4 20.2	35 46	0
1981	Carl Roaches	28	769	27.5	96t	1
1982	Carl Roaches	21	441	21.0	45	0
1983	Steve Brown	31 30	795 679	25.6 22.6	93t 49	1 0
1984 1985	Carl Roaches Willie Drewrey	26	642	24.7	52	Ö
1986	Willie Drewrey	25	500	20.0	32	ō
1007	Allen Pinkett	26	519	20.0	48	0
1987 1988	Curtis Duncan Leonard Harris	28 34	546 678	19.5 19.9	62 56	0 0
1989	Kenny Johnson	21	372	17.7	39	ŏ
1990	Gerald McNeil	27	551	20.4	64	0
1991	Allen Pinkett	26 14	508 290	19.5 20.7	41 28	0
1992 1993	Pat Coleman Willie Drewrey	15	293	19.5	34	Ö
Year	Player	PUNT RETUI No.	RNS Yds	Avg.	LG	TD
1960	Billy Cannon	4	96	24.0	51	0
1961	Billy Cannon	9 14	70 164	7.8 11.7	20 21	0
1962 1963	Bobby Jancik Bobby Jancik	13	145	11.7	56	0
1964	Bobby Jancik	14	220	15.7	82t	1
1965	Bobby Jancik	12	85	7.1	25	0
1966 1967	Ode Burrell Larry Carwell	8 9	76 154	9.5 17.1	29 54	0 0
1968	Sid Blanks	22	179	8.1	39	ő
1969	Jerry LeVias	35	292	8.3	46	0
1970 1971	Jerry LeVias Linzy Cole	25 14	213 107	8.5 7.6	33 31	0 0
1971	Ken Houston	25	148	5.9	33	ő
1973	Jeff Severson	16	126	7.9	74	0
1974	Billy Johnson	30	309	10.3	49	0 3
1975 1976	Billy Johnson Billy Johnson	40 39	612 397	15.3 10.2	83t 46	0
1977	Billy Johnson	35	539	15.4	87t	2
1978	Ronnie Coleman	16	142	8.9	32	0
1979 1980	Richard Ellender Carl Roaches	31 47	203 384	6.5 8.2	36 68	0
1981	Carl Roaches	39	296	7.6	40	0
1982	Carl Roaches	19	104	5.5	25	0
1983 1984	Carl Roaches Carl Roaches	20 26	159 152	8.0 5.8	23 18	0
1985	Willie Drewrey	24	215	9.0	23	0
1986	Willie Drewrey	25	262	7.7	25	0

1987	Kenny Johnson	24	196	8.2	26	0
1988	Kenny Johnson	30	170	5.7	16	0
1989	Kenny Johnson	19	122	6.4	19	0
1990	Gerald McNeil	30	172	5.7	26	0
1991	Pat Coleman	22	138	6.3	24	0
1992	Webster Slaughter	20	142	7.1	20	0
1993	Willie Drewrey	41	275	6.7	18	0

INTERCEPTIONS						
Year	Player	No.	Yds	Avg.	LG	TD
1960	Mark Johnston	4	42	10.5	33	0
	Dennit Morris	4	32	8.0	26	0
	Julian Spence	4	5	1.3	5	0
1961	Jim Norton	9	150	16.7	36	0
1962	Jim Norton	8	75	9.4	36	0
1963	Fred Glick	12	180	15.0	40	1
1964	Pete Jaquess	8	141	17.6	98t	1
1965	W.K. Hicks	9	156	17.3	31	0
1966	Jim Norton	4	125	31.3	56	0
	Fred Glick	4	47	11.8	41	0
1967	Miller Farr	10	264	26.4	67	3
1968	Ken Houston	5	160	32.0	66t	2
1969	Miller Farr	6	48	8.0	35	0
1970	Zeke Moore	6	85	14.2	32	0
1971	Ken Houston	9	220	24.4	48t	4
1972	Bob Atkins	2	37	18.5	34	0
	John Charles	2	6	3.0	6	0
1973	Guy Roberts	4	55	13.8	27	0
	Jeff Severson	4	24	6.0	19	0
1974	Bob Atkins	6	85	14.2	36	0
1975	Zeke Moore	5	137	27.4	74	0
1976	C.L. Whittington	5	103	20.6	50	0
1977	Mike Reinfeldt	5	78	15.6	30	0
1978	Willie Alexander	5	51	10.2	29	0
1979	Mike Reinfeldt	12	205	17.1	39	0
1980	Jack Tatum	7	100	14.3	35	0
1981	Greg Stemrick	3	94	31.3	38	0
	Carter Hartwig	3	78	26.0	36	0
1982	Robert Brazile	1	31	31.0	31	0
	Gregg Bingham	1	8	8.0	8	0
	Vernon Perry	1	8	8.0	8	0
1983	Willie Tullis	5	65	13.0	44	0
1984	Willie Tullis	4	48	12.0	22	0
1985	Steve Brown	5	41	8.2	22	0
1986	Allen Lyday	3	24	8.0	24	0
	Patrick Allen	3	20	6.7	18	0
1987	Keith Bostic	6	-14	-2.3	7	0
1988	Jeff Donaldson	4	29	7.3	23	0
1989	Steve Brown	5	54	10.8	41	0
1990	Richard Johnson	8	100	12.5	35	1
1991	Cris Dishman	6	61	10.2	43	0
1992	Jerry Gray	6	24	4.0	22	. 0
1993	Marcus Robertson	7	137	19.6	69	0

TACKLE/SACK LEADERS

(Individual tackles and sacks were not kept prior to 1974)

1974

¢

Ì

Tackles: LB Gregg Bingham 206 (128,78), LB Ted Washington 142 (89,53), LB Steve Kiner 141 (92,49)

Sacks: LB Ted Washington 11

1975

Tackles: LB Gregg Bingham 185 (110,75), LB Steve Kiner 138 (93,45), LB Robert Brazile 138 (75,63)

Sacks: DT Curly Culp 11.5

1976

Tackles: LB Gregg Bingham 191 (100,91), LB Steve Kiner 157 (87,70), LB Robert Brazile 157 (82,75)

Sacks: DE Elvin Bethea 14.5

1977

Tackles: LB Gregg Bingham 190 (95,95) LB Robert Brazile 169 (92,77), LB Steve Kiner 143 (68,75)

1

1

ĺ

_1

4

1

1

ل

ď

٦

1

1

7

널

1

4

Sacks: DE James Young 7.5 1978

Tackles: LB Gregg Bingham 223 (109,114), LB Robert Brazile 185 (94,91), LB Steve Kiner 159 (90,69)

Sacks: DE Elvin Bethea 8

Tackles: LB Gregg Bingham 203 (100,103), LB Robert Brazile 144 (86,58), S Vernon Perry 111 (55,56)

Sacks: DE Jesse Baker 15.5

1980

Tackles: LB Gregg Bingham 212 (112,100), LB Robert Brazile 141 (73,68), S Vernon Perry 111 (55,56)

Sacks: DE Mike Stensrud 7

1981

Tackles: LB Gregg Bingham 172 (112,60), LB Daryl Hunt 127 (81,46), LB Robert Brazile 112 (72,40)

Sacks: DE Jesse Baker 10

1982

Tackles: LB Daryl Hunt 85 (61,24), LB Gregg Bingham 84 (63,21), LB Robert Brazile 66 (46,20)

Sacks: DE Jesse Baker 9.5

Tackles: LB Gregg Bingham 135 (87,48), LB Robert Abraham 117 (83,34), S Keith Bostic 91 (70,21)

Sacks: DE Jesse Baker 5

1984

Tackles: LB Robert Abraham 198 (106,92), LB Gregg Bingham 169 (89,80), S Keith Bostic 152 (101,51)

Sacks: DE Jesse Baker 11

1985

Tackles: LB Avon Riley 147 (80,67), DE Ray Childress 135 (71,64), S Bo Eason 131 (87,44)

Sacks: DE Jesse Baker, S Rod Kush, S Keith Bostic, 5.5

1986

Tackles: LB John Grimsley 199 (112,87), DE Ray Childress 172 (67,105), LB Robert Abraham 136 (77,59)

Sacks: DE Ray Childress 5

1987

Tackles: LB Al Smith 102 (46,56), LB John Grimsley 100 (59,41), S Jeff Donaldson 95 (52,43)

Sacks: DE Ray Childress 6

Tackles: LB John Grimsley 115 (70,45), LB Al Smith 98 (59,39), LB Robert Lyles 92 (58,34)

Sacks: DE Ray Childress, DE William Fuller 8.5

Tackles: LB John Grimsley 103 (73,30), S Bubba McDowell 97 (72,25), LB Al Smith 76 (51,25)

Sacks: DE Ray Childress 8.5

1990

Tackles: LB Al Smith 104 (78,26), LB Johnny Meads 95 (65,30), DT Ray Childress 85 (65,20)

Sacks: DE Sean Jones 12.5

1991

Tackles: LB Al Smith 146 (101,45), LB Lamar Lathon 116 (86,30), S Bubba McDowell 95 (68,27)

Sacks: DE William Fuller 15 1992

Tackles: LB Al Smith 122 (70,52), DT Ray Childress 90 (64,26), S Marcus Robertson 79 (44,35)

Sacks: DT Ray Childress 13

1993

Tackles: LB Al Smith 95 (67,28), S Marcus Robertson 83 (63,20), CB Cris Dishman 78 (68,10)

Sacks: DE Sean Jones 13

TOP PERFORMANCES

100-YARD RUSHERS

Player	Att.	Yards	Opponent	Date			
Dave Smith	19	104 107	Oakland New York	9/11/60 10/30/60			
Dave Smith Billy Cannon	12 16	107	Denver	11/6/60			
Charlie Tolar	18	103	Oakland	9/9/61			
Billy Cannon	11	118	Denver	11/5/61			
Billy Cannon	25	216	New York	12/10/61			
Billy Cannon	21	145	Oakland	12/17/61			
Charlie Tolar	17	109	Buffalo	9/9/62			
Charlie Tolar	18	142	San Diego	9/23/62			
Dave Smith	20 24	114 110	New York Dallas	10/14/62 11/4/62			
Charlie Tolar Charlie Tolar	24 28	105	Oakland	11/11/62			
Billy Cannon	9	103	New York	12/15/62			
Charlie Tolar	29	107	New York	12/15/62			
Sid Blanks	6	127	Oakland	9/19/64			
Sid Blanks	21	179	New York	12/13/64			
Ode Burrell	14	112	Kansas City	12/28/65			
Hoyle Granger	19	183	San Diego	12/4/66			
Hoyle Granger Hoyle Granger	13 20	101 138	Kansas City Denver	9/9/67 10/1/67			
Woody Campbell	16	101	Denver	11/12/67			
Hoyle Granger	22	142	Denver	11/12/67			
Hoyle Granger	22	124	Boston	11/26/67			
Woody Campbell	18	141	Miami	12/2/67			
Hoyle Granger	25	111	Miami	12/2/67			
Hoyle Granger	27	107	San Diego	12/16/67			
Hoyle Granger	21	160 104	Miami	12/23/67			
Hoyle Granger Roy Hopkins	18 14	104	Boston Denver	12/15/68 10/26/69			
Hoyle Granger	15	104	Cincinnati	11/9/69			
Hoyle Granger	25	139	Boston	12/14/69			
Joe Dawkins	22	143	Cleveland	11/22/70			
Fred Willis	21	119	Philadelphia	11/12/72			
Paul Robinson	20	100	Cincinnati	12/16/73			
Ronnie Coleman	21	123	San Diego	9/15/74			
Ronnie Coleman Don Hardeman	16 27	112 107	San Diego San Diego	9/21/75 9/21/75			
Ronnie Coleman	14	110	Cleveland	10/12/75			
Ronnie Coleman	25	142	Tampa Bay	9/12/76			
Ronnie Coleman	26	114	Pittsburgh	10/23/77			
Rob Carpenter	19	120	Oakland	11/13/77			
Rob Carpenter	14	149	Kansas City	11/27/77			
Ronnie Coleman	15 15	101 137	Kansas City	11/27/77			
Earl Campbell Earl Campbell	22	107	Atlanta Kansas City	9/3/78 9/10/78			
Earl Campbell	26	103	Oakland	10/8/78			
Earl Campbell	19	105	Buffalo	10/15/78			
Earl Campbell	18	102	Cincinnati	10/29/78			
Earl Campbell	28	199	Miami	11/20/78			
Earl Campbell	27	122	Cincinnati	11/25/78			
Earl Campbell Earl Campbell	27 32	118 166	New England Washington	12/31/78* 9/2/79			
Earl Campbell	32	131	Kansas City	9/16/79			
Earl Campbell	34	158	Cincinnati	9/23/79			
Earl Campbell	22	149	Baltimore	10/14/79			
Earl Campbell	32	120	Miami	11/5/79			
Earl Campbell	32	107	Oakland	11/11/79			
Earl Campbell	19 33	112 195	Cincinnati Dallas	11/18/79 11/22/79			
Earl Campbell Earl Campbell	22	193	Cleveland	12/2/79			
Earl Campbell	33	109	Pittsburgh	12/10/79			
Earl Campbell	16	134	Philadelphia	12/16/79			
Earl Campbell	15	106	Cleveland	9/15/80			
Rob Carpenter	24	114	Baltimore	9/21/80			
Earl Campbell	38	178	Kansas City	10/12/80			
Earl Campbell	33 27	203 202	Tampa Bay Cincinnati	10/19/80 10/26/80			
Earl Campbell Earl Campbell	36	202 1 57	Denver	11/2/80			
Lan Campbell	50	1.01	Delite	11,2,00			

Earl Campbell	30	130	New England	11/10/80
Earl Campbell	31	206	Chicago	11/16/80
Earl Campbell	27	109	Cleveland	11/30/80
Earl Campbell	36	181	Green Bay	12/14/80
Earl Campbell	29	203	Minnesota	12/21/80
Earl Campbell	27	122	Los Angeles	9/6/81
Earl Campbell	37	182	Cincinnati	10/4/81
Earl Campbell	39	186	Seattle	10/11/81
Earl Campbell	30	142	Seattle	9/17/82
Earl Campbell	27	123	Green Bay	9/4/83
Earl Campbell	30	142	Buffalo	9/25/83
Earl Campbell	19	101	Denver	10/9/83
Earl Campbell	29	130	Minnesota	10/16/83
Earl Campbell	28	107	Detroit	11/13/83
Earl Campbell	28	138	Miami	12/4/83
Earl Campbell	32	130	Cleveland	12/11/83
Larry Moriarty	29	117	Kansas City	11/11/84
Larry Moriarty	23	138	N.Y. Jets	11/18/84
Larry Moriarty	24	102	L.A. Rams	12/9/84
Butch Woolfolk	14	101	Kansas City	11/3/85
Mike Rozier	29	150	Buffalo	9/20/87
Mike Rozier	29	144	Atlanta	10/25/87
Mike Rozier	29	112	Pittsburgh	11/15/87
Mike Rozier	26	122	Indianapolis	11/29/87
Mike Rozier	20	103	Cincinnati	12/27/87
Mike Rozier	25	100	Indianapolis	9/4/88
Mike Rozier	27	141	Kansas City	10/9/88
Mike Rozier	22	126	Cincinnati	12/11/88
Lorenzo White	23	115	Pittsburgh	12/3/89
Lorenzo White	18	125	Buffalo	11/26/90
Lorenzo White	18	116	Cleveland	12/9/90
Allen Pinkett	26	144	L.A. Raiders	9/1/91
Allen Pinkett	21	101	Cincinnati	9/8/91
Lorenzo White	13	100	Pittsburgh	9/6/92
Lorenzo White	25	149	Cincinnati	10/11/92
Lorenzo White	21	116	Chicago	12/7/92
Gary Brown	26	166	Cincinnati	11/14/93
Gary Brown	34	194	Cleveland	11/21/93
Gary Brown	23	109	Cleveland	12/12/93
Gary Brown	20	100	Pittsburgh	12/19/93
Gary Brown	19	114	San Francisco	12/25/93

^{*}Denotes playoff game

100-YARD RUSHERS SUMMARY

Earl Campbell (40*), Hoyle Granger (11), Mike Rozier (8), Charlie Tolar (6), Ronnie Coleman (6), Lorenzo White (6), Billy Cannon (5), Gary Brown (5), Dave Smith (3), Rob Carpenter (3), Larry Moriarty (3), Sid Blanks (2), Woody Campbell (2), Allen Pinkett (2), Ode Burrell (1), Roy Hopkins (1), Joe Dawkins (1), Fred Willis (1), Paul Robinson (1), Don Hardeman (1), Butch Woolfolk (1)

300-YARD PASSERS

Player	Att.	Comp.	Yards	TD	Opponent	Date
George Blanda	55	31	366	3	Los Ängeles	11/13/60
Jacky Lee	38	21	331	1	Boston	11/25/60
George Blanda	32	16	301	3	Los Angeles	1/1/61*
Jacky Lee	41	27	457	2	Boston	10/13/61
George Blanda	32	18	464	4	Buffalo	10/29/61
George Blanda	32	20	418	7	New York	11/19/61
George Blanda	33	20	351	4	San Diego	12/3/61
George Blanda	31	18	350	4	Oakland	12/17/61
George Blanda	36	20	386	3	Boston	9/16/62
George Blanda	37	25	308	1	New York	9/22/63
George Blanda	32	20	342	5	Oakland	12/22/63
George Blanda	37	22	312	1	San Diego	10/25/64
George Blanda	68	37	393	1	Buffalo	11/1/64
George Blanda	44	20	328	2	Boston	11/6/64
George Blanda	33	19	304	5	Kansas City	10/24/65
George Blanda	60	27	308	2	Oakland	11/7/65
George Blanda	54	23	303	2	Buffalo	9/25/66
George Blanda	37	15	300	5	Denver	10/2/66
Don Trull	45	23	329	3	Boston	11/13/66

^{*}Includes one playoff game

D . D .! .!	41	20	220	_	D	11/16/60
Pete Beathard	41	20	338	2	Denver	11/16/69
Lynn Dickey	32	22	340	_	Baltimore	11/4/73
Dan Pastorini	36	22	343	0	Oakland	12/2/73
Dan Pastorini	40	26	354	1	St. Louis	10/20/74
Dan Pastorini	39	25	329	3	San Diego	10/17/76
Ken Stabler	51	33	338	4	New York	11/23/80
Gifford Nielsen	37	24	376	3	Pittsburgh	12/20/81
Archie Manning	34	22	348	1	Green Bay	9/4/83
Archie Manning	35	16 23	300	1 0	Pittsburgh	9/18/83
Warren Moon	43 33	23 25	365 356	2	Indianapolis	9/9/84
Warren Moon	33 45	25 27	303	1	San Francisco	10/21/84 12/2/84
Warren Moon	45 31	27 19	305 306	0	Pittsburgh Cleveland	12/2/64
Warren Moon Warren Moon	31 47	26	330	2	N.Y. Giants	12/10/84
	48	22	339	2	Cleveland	12/15/85
Warren Moon Warren Moon	40 40	22	364	2	Indianapolis	12/13/65
	38	21	398	1	Detroit	10/5/86
Warren Moon	36 46	18	396 304	0	L.A. Raiders	10/26/86
Warren Moon Warren Moon	46	25	310	1	Cincinnati	11/9/86
Warren Moon	43	23 21	310	2	L.A. Rams	9/13/87
Warren Moon	43 44	24	327	3	Indianapolis	11/29/87
Warren Moon	42	28	338	1	Buffalo	9/24/89
Warren Moon	26	16	317	2	Chicago	10/15/89
Warren Moon	38	30	345	2	Detroit	11/5/89
Warren Moon	50 51	32	414	2	Cleveland	12/23/89
Warren Moon	48	29	315	2	Pittsburgh	12/31/89*
Warren Moon	52	31	397	4	Atlanta	9/9/90
Warren Moon	39	29	308	3	Indianapolis	9/23/90
Warren Moon	46	27	355	2	San Diego	9/30/90
Warren Moon	33	21	369	5	Cincinnati	10/14/90
Warren Moon	43	30	381	1	N.Y. Jets	10/28/90
Warren Moon	43	26	343	î	L.A. Rams	11/4/90
Warren Moon	32	24	322	5	Cleveland	11/18/90
Warren Moon	22	16	300	2	Buffalo	11/26/90
Warren Moon	45	27	527	3	Kansas City	12/16/90
Warren Moon	37	22	315	1	Cincinnati	9/8/91
Warren Moon	31	19	334	2	Denver	10/6/91
Warren Moon	50	35	423	2	N.Y. Jets	10/13/91
Warren Moon	56	41	432	0	Dallas	11/10/91
Warren Moon	44	31	399	3	Cleveland	11/17/91
Warren Moon	48	24	324	2	Pittsburgh	11/24/91
Warren Moon	36	27	325	3	Denver	1/4/92*
Warren Moon	45	29	330	2	Pittsburgh	9/6/92
Warren Moon	39	29	361	2	Indianapolis	9/13/92
Warren Moon	39	23	321	2	Denver	10/18/92
Warren Moon	40	27	342	2	Cincinnati	10/25/92
Cody Carlson	33	24	338	1	Detroit	11/26/92
Cody Carlson	36	25	330	0	Green Bay	12/13/92
Warren Moon	50	36	371	4	Buffalo	1/3/93*
Warren Moon	42	19	310	1	L.A. Rams	9/26/93
Warren Moon	55	36	369	2	Seattle	11/7/93
Warren Moon	42	24	342	1	Atlanta	12/5/93
Warren Moon	43	32	306	1	Kansas City	1/16/94*
•						

^{*}Denotes playoff game

•

300-YARD PASSERS SUMMARY

Warren Moon (42*), George Blanda (16*), Dan Pastorini (3), Jacky Lee (2), Archie Manning (2), Cody Carlson (2), Don Trull (1), Pete Beathard (1), Lynn Dickey (1), Ken Stabler (1), Gifford Nielsen (1)

100-YARD RECEIVERS

Plaver	Rec.	Yards	Opponent	Date
Bill Groman	6	115	Oakland	9/11/60
Bill Groman	10	140	Dallas	10/16/60
Charlie Hennigan	8	110	L.A. Chargers	11/13/60
Bill Groman	9	171	Boston	11/25/60
Charlie Hennigan	7	113	Boston	11/25/60
Bill Groman	3	101	Buffalo	12/11/60
Bill Groman	7	150	Boston	12/18/60
Billy Cannon	3	128	L.A. Chargers	1/1/61*
John White	6	112	San Diego	9/24/61
		269	_	

^{*}Includes four playoff games for Moon and one for Blanda

Charlie Hennigan	6	109	San Diego	9/24/61
Charlie Hennigan	3	101	Dallas	10/1/61
Charlie Hennigan	4	109	Buffalo	10/8/61
Charlie Hennigan	13	272	Boston	10/13/61
Bill Groman	8 4	148	Boston	10/13/61
Bill Groman Charlie Hennigan	4	123 108	Dailas Dailas	10/22/61
Charlie Hennigan	9	232	Buffalo	10/22/61 10/29/61
Bill Groman	6	117	Boston	11/12/61
Charlie Hennigan	10	214	San Diego	12/3/61
Charlie Hennigan	10	145	Buffalo	9/9/62
Charlie Hennigan	8	202	Boston	9/16/62
Willard Dewveall	3	139	San Diego	11/25/62
Charlie Hennigan Charlie Hennigan	7 4	101 133	Oakland Denver	9/7/63 9/14/63
Charlie Hennigan	9	186	N.Y. Jets	9/22/63
Charlie Hennigan	8	123	Buffalo	9/28/63
Charles Frazier	3	106	Buffalo	10/20/63
Charlie Hennigan	9	122	Boston	12/8/63
Willard Dewveall	7	137	Oakiand	12/22/63
Sid Banks	12	131	San Diego	9/12/64
Charlie Hennigan	7 7	104 134	San Diego	9/12/64
Charlie Hennigan Charlie Hennigan	11	188	Oakland Denver	9/19/64 9/27/64
Charlie Hennigan	8	138	N.Y. Jets	10/17/64
Charlie Hennigan	8	145	San Diego	10/25/64
Charlie Hennigan	12	160	Buffalo	11/1/64
Charles Frazier	9	143	Boston	11/6/64
Willie Frazier	2	102	Boston	11/6/64
Charlie Hennigan	6	104	Oakland	11/15/64
Charlie Hennigan Charlie Hennigan	8 12	111 181	Kansas City Boston	11/22/64 11/29/64
Charles Frazier	6	182	Boston	9/19/65
Charlie Hennigan	7	130	Denver	10/17/65
Charles Frazier	6	128	Buffalo	9125/66
Charles Frazier	6	158	Boston	11/13/66
Alvin Reed	4	107	Kansas City	9/9/68
Alvin Reed	8	122	Oakland	9/29/68
Alvin Reed Jim Bierne	4 4	132 103	Buffalo	10/27/68
Mac Haik	6	129	Kansas City Buffalo	11/28/68 12/7/68
Alvin Reed	7	119	New York	10/19/69
Jerry LeVias	4	122	Denver	10/26/69
Jim Bierne	6	114	Cincinnati	11/9/69
Jerry LeVias	7	150	Denver	11/16/69
Jerry LeVias	4	101	Miami	11/23/69
Jerry LeVias Charlie Joiner	9 5	110 100	N.Y. Jets San Diego	12/6/69 10/25/70
Roy Hopkins	6	101	Kansas City	11/8/70
Jerry LeVias	3	101	Denver	11/29/70
Charlie Joiner	6	143	Cincinnati	12/13/70
Ken Burrough	4	122	San Diego	12/19/71
Ken Burrough	4	106	Atlanta	12/3/72
Dave Parks	5	127	Baltimore	11/4/73
Ken Burrough Mike Montgomery	7 9	117 179	Baltimore St. Louis	11/4/73 10/20/74
Ken Burrough	7	145	N.Y. Jets	11/3/74
Ken Burrough	3	111	Detroit	10/26/75
Ken Burrough	7	177	Kansas City	11/2/75
Ken Burrough	4	112	Oakland	12/14/75
Ken Burrough	5	129	Cleveland	12/21/75
Ken Burrough Ken Burrough	5 5	107 136	Denver San Diego	10/10/76 10/17/76
Billy Johnson	5	104	Atlanta	11/28/76
Ken Burrough	6	180	Chicago	11/6/77
Billy Johnson	6	138	Cincinnati	12/18/77
Ken Burrough	6	103	Miami	11/20/78
Mike Barber	4	112	Miami	11/20/78
Ken Burrough	3	109	Oakland	11/11/79
Ken Burrough Mike Barber	6 3	123 105	Cincinnati	11/18/79
Dave Casper	6	130	New England Cleveland	11/10/80 11/30/80
Dave Casper	7	120	Minnesota	12/21/80
Mike Holston	8	102	Atlanta	11/29/81
Dave Casper	6	139	Pittsburgh	12/20/81
		270		

Dave Casper	6	100	New England	11/28/82
Dave Casper	5	102	Philadelphia	12/19/82
Tim Smith	8	197	Green Bay	9/4/83
Tim Smith	11	147	Buffalo	9/25/83
Tim Smith	7	150	Cleveland	12/11/83
Tim Smith	6	102	Indianapolis	9/9/84
Tim Smith	5	159	San Diego	9/16/84
Tim Smith	6	101	San Francisco	10/21/84
Tim Smith	8	107	Kansas City	11/11/84
Tim Smith	7	108	Pittsburgh	12/2/84
Tim Smith	7	167	Cleveland	12/16/84
Butch Woolfolk	3	120	Miami	9/8/85
Butch Woolfolk	8	124	Denver	10/6/85
Drew Hill	6	132	St. Louis	10/27/85
Drew Hill	7	129	Cincinnati	12/1/85
	6	103		
Drew Hill	_		N.Y. Giants	12/8/85
Tim Smith	7	125	Cleveland	12/15/85
Drew Hill	9	210	Indianapolis	12/22/85
Ernest Givins	5	155	Detroit	10/5/86
Drew Hill	7	138	L.A. Raiders	10/26/86
Drew Hill	10	185	Cincinnati	11/9/86
Ernest Givins	8	156	Pittsburgh	11/16/86
Ernest Givins	7	102	Indianapolis	11/23/86
Ernest Givins	6	108	Minnesota	12/14/86
Drew Hill	5	114	Buffalo	12/21/86
	6	117		
Ernest Givins			L.A. Rams	9/13/87
Leonard Harris	6	104	Cleveland	10/4/87
Oliver Williams	9	124	New England	10/18/87
Drew Hill	4	101	San Francisco	11/8/87
Drew Hill	4	107	Pittsburgh	11/15/87
Ernest Givins	3	126	Cleveland	11/22/87
Drew Hill	7	134	Indianapolis	11/29/87
Drew Hill	4	102	New Orleans	12/13/87
Drew Hill	4	109	Pittsburgh	12/20/87
Drew Hill	6	109	Cincinnati	12/27/87
Ernest Givins	9	108	L.A. Raiders	9/11/88
Ernest Givins	5	104	Pittsburgh	10/16/88
	9	148		
Drew Hill			Washington	10/30/88
Drew Hill	8	139	Seattle	11/13/88
Ernest Givins	5	118	Phoenix	11/20/88
Drew Hill	5	100	Phoenix	11/20/88
Drew Hill	9	113	Dallas	11/24/88
Ernest Givins	6	119	Cleveland	12/18/88
Ernest Givins	5	128	New England	10/8/89
Drew Hill	5	128	Chicago	10/15/89
Drew Hill	9	101	Detroit	11/5/89
Drew Hill	10	141	Cleveland	12/23/89
Ernest Givins	11	136	Pittsburgh	12/31/89*
Ernest Givins	4	109	Atlanta	9/9/90
	10	123		
Drew Hill			Indianapolis	9/23/90
Ernest Givins	6	101	Cincinnati	10/14/90
Curtis Duncan	7	130	Cleveland	11/18/90
Drew Hill	6	102	Buffalo	11/26/90
Haywood Jeffires	9	245	Kansas City	12/16/90
Ernest Givins	5	151	Denver	10/6/91
Haywood Jeffires	13	186	N.Y. Jets	10/13/91
Drew Hill	6	129	Cincinnati	10/27/91
Drew Hill	11	144	Cleveland	11/17/91
Haywood Jeffires	8	122	Pittsburgh	11/24/91
Ernest Givins	6	111	Denver	1/4/92*
Haywood Jeffires	7	117	Pittsburgh	9/6/92
Lorenzo White	4	106	Indianapolis	9/13/92
	5	133	Denver	10/18/92
Curtis Duncan Ernest Givins	8	100	Cincinnati	10/16/92
Ernest Givins	4	100	Detroit	11/26/92
Curtis Duncan	6	100	Green Bay	12/13/92
Lorenzo White	6	105	Cleveland	12/20/92
Ernest Givins	9	117	Buffalo	1/3/93*
Ernest Givins	3	107	L.A. Rams	9/26/93
Webster Slaughter	9	135	Seattle	11/7/93
Haywood Jeffires	7	139	Pittsburgh	11/28/93
Webster Slaughter	8	108	Atlanta	12/5/93
Gary Wellman	8	106	N.Y. Jets	1/2/94

^{*}Denotes playoff game

100-YARD RECEIVERS SUMMARY

Charlie Hennigan (26), Drew Hill (24), Ernest Givins (20*), Ken Burrough (14), Tim Smith (10), Bill Groman (8), Charles Frazier (5), Jerry LeVias (5), Dave Casper (5), Haywood Jeffires (5), Alvin Reed (4), Curtis Duncan (3), Willard Dewveall (2), Jim Beirne (2), Charlie Joiner (2), Billy Johnson (2), Mike Barber (2), Butch Woolfolk (2), Lorenzo White (2), Webster Slaughter (2), Billy Cannon (1), John White (1), Sid Blanks (1), Willie Frazier (1), Mac Haik (1), Roy Hopkins (1), Dave Parks (1), Mike Montgomery (1), Mike Holston (1), Leonard Harris (1), Oliver Williams (1), Gary Wellman (1)

(1), Da	(1), John White (1), Sid Blanks (1), Willie Frazier (1), Mac Haik (1), Roy Hopkins (1), Dave Parks (1), Mike Montgomery (1), Mike Holston (1), Leonard Harris (1), Oliver Williams (1), Gary Wellman (1)									
*Inclu	*Includes two playoff games									
LON- Rushi	GEST PLAYS	Distance	Punt	Returns	Distance					
1960	Dave Smith	65	1960	Billy Cannon	51					
1961	Billy Cannon	61	1961	Mark Johnson	62					
1962	Billy Cannon	64	1962	Tony Banfield	50					
1963	Charles Tolar	33	1963	Bobby Jancik	56					
1964	Sid Blanks	91	1964	Bobby Jancik	82					
1965	Ode Burrell	63	1965	Ode Burrell	33					
1966	Hoyle Granger	69	1966	Ode Burrell	29					
1967	Hoyle Granger	67	1967	Larry Carwell	54					
1968	Hoyle Granger	47	1968	Sid Blanks	39					
1969	Roy Hopkins	43	1969	Jerry LeVias	46					
1970	Joe Dawkins	49	1970	Jerry LeVias	33					
1971	Robert Holmes	31	1971	Linzy Cole	31					
1972	Fred Willis	43	1972	Ken Houston	33					
1973	Bob Gresham	52	1973	Jeff Severson	74					
1974	Ronnie Coleman	37	1974	Billy Johnson	49					
1975	Ronnie Coleman	46	1975	Billy Johnson	83					
1976	Fred Willis	44	1976	Ronnie Coleman	69					
1977	Rob Carpenter	77	1977	Billy Johnson	76					
1978	Earl Campbell	81	1978	Guido Merkens	42					
1979	Earl Campbell	61	1979	Rich Ellender	36					
1980	Earl Campbell	55	1980	Carl Roaches	68					
1981	Earl Campbell	43	1981	Carl Roaches	40					
1982	Archie Manning	24	1982	Carl Roaches	25					
1983	Larry Moriarty	80	1983	Carl Roaches	23					
1984	Larry Moriarty	51	1984	Carl Roaches	18					
1985	Butch Woolfolk	43	1985	Willie Drewrey	23					
1986	Ernest Givins	43	1986	Willie Drewrey	25					
1987	Mike Rozier	41	1987	Kenny Johnson	26					
1988	Alonzo Highsmith		1988	Kenny Johnson	16					
1989	Allen Pinkett	60	1989	Kenny Johnson	19					
1990	Ernest Givins	31	1990	Gerald McNeil	26					
1991	Gary Brown	39	1991	Ernest Givins	29					
1992	Lorenzo White	44	1992	Webster Slaughter	20					
1993	Warren Moon	35	1993	Willie Drewrey	18					
Punti	ing	Distance	Field	Goal	Distance					
1960	Charlie Milstead	59	1960	George Blanda	53					
1961	Jim Norton	64	1961	George Blanda	55					
1962	Jim Norton	64	1962	George Blanda	54					
1963	Jim Norton	68	1963	George Blanda	48					
1964	Jim Norton	79	1964	George Blanda	49					
1965	Jim Norton	65	1965	George Blanda	45					
1966	Jim Norton	65	1966	George Blanda	50					

	,				
1992	Lorenzo White	44	1992	Webster Slaughter	20
1993	Warren Moon	35	1993	Willie Drewrey	18
Punti	ng	Distance	Field	Goal	Distance
1960	Charlie Milstead	59	1960	George Blanda	53
1961	Jim Norton	64	1961	George Blanda	55
1962	Jim Norton	64	1962	George Blanda	54
1963	Jim Norton	68	1963	George Blanda	48
1964	Jim Norton	79	1964	George Blanda	49
1965	Jim Norton	65	1965	George Blanda	45
1966	Jim Norton	65	1966	George Blanda	50
1967	Jim Norton	58	1967	John Wittenborn	47
1968	Jim Norton	64	1968	John Wittenborn	44
1969	Roy Gerela	70	1969	Roy Gerela	50
1970	Spike Jones	73	1970	Roy Gerela	48
1971	Dan Pastorini	62	1971	Mark Moseley	44
1972	Dan Pastorini	63	1972	Skip Butler	47
1973	Dave Green	61	1973	Skip Butler	49
1974	David Beverly	69	1974	Skip Butler	46
1975	Dan Pastorini	68	1975	Skip Butler	48
1976	Dan Pastorini	74	1976	Skip Butler	54
1977	Cliff Parsley	55	1977	Toni Fritsch	46
1978	Cliff Parsley	59	1978	Toni Fritsch	49
1979	Cliff Parsley	57	1979	Toni Fritsch	52
1980	Cliff Parsley	57	1980	Toni Fritsch	46
1981	Cliff Parsley	62	1981	Toni Fritsch	50
1982	John James	56	1982	Florian Kempf	37
1983	John James	53	1983	Florian Kempf	51

1984 Florian Kempf


49

55

1984 John James

1985	Lee Johnson	65	1985	To	ny Zendejas	52
1986	Lee Johnson	66	1986		ny Zendejas	51
1987	Lee Johnson	59	1987		ny Zendejas	52
1988	Greg Montgomery	61	1988		ny Zendejas	52
1989	Greg Montgomery	63 60	1989 1990		ny Zendejas	52 49
1990 1991	Greg Montgomery Greg Montgomery	61	1990		ddy Garcia Del Greco	52
1992	Greg Montgomery	66	1992		Del Greco	54
1993	Greg Montgomery	77	1993		Del Greco	52
Kicko 1960		tance			tion Returns	Distance 33
1960	Ken Hall Billy Cannon	104 47	1960 1961		rk Johnston ny Banfield	58
1962	Bobby Jancik	61	1962		n Norton	36
1963	Bobby Jancik	53	1963		rk Johnston	90
1964	Ode Burrell	93	1964		te Jaquess	98
1965	Pete Jaquess	69	1965		ry Cutsinger	72
1966	Bobby Jancik	53	1966		n Norton	56
1967	Zeke Moore Zeke Moore	92 45	1967 1968		ller Farr n Houston	67 66
1968 1969	Jerry LeVias	45 87	1969		n Houston n Houston	00
1970	Zeke Moore	45	1505		ke Moore	51
1971	Linzy Cole	45	1970		roy Mitchell	35
1972	Lewis Jolley	43	1971	Jo	hn Charles	51
1973	Bob Gresham	103	1972		b Atkins	
1974	Billy Johnson	67	1070		nny Johnson	34
1975 1976	Billy Johnson Billy Johnson	81 53	1973 1974		e Blahak b Atkins	87 36
1977	Billy Johnson	76	1975		ke Moore	74
1978	Johnnie Dirden	60	1976		L. Whittington	50
1979	Carter Hartwig	36	1977		llie Alexander	95
1980	Carl Roaches	46	1978		eg Stemrick	38
1981	Carl Roaches	96	1979		C. Wilson	66
1982	Carl Roaches	45 97	1980 1981		rnon Perry	42 38
1983 1984	Carl Roaches Carl Roaches	49	1982		eg Stemrick bert Brazile	31
1985	Steve Tasker	52	1983		llie Tullis	44
1986	Allen Pinkett	48	1984		eve Brown	26
1987	Curtis Duncan	62	1985	Во	Eason	55
1988	Lorenzo White	90	1986		eve Brown	38
1989	Leonard Harris	63	1987		gerie Seale	73
1990 1991	Gerald McNeil Allen Pinkett	64 41	1988 1989		nny Johnson bert Lyles	51 48
1992	Corey Harris	42	1990		rry Kinard	47
1993	John Henry Mills	37	1991		mar Lathon	52
	•		1992	Ma	rcus Robertson	27
			1993	Ma	rcus Robertson	69
Pass	Dlave		Di	o#	Opponent	Date
1960	Jacky Lee to Bill Gron	man		92t	Denver	11/20/60
1961	Jacky Lee to Bill Gror			30t	Denver	11/5/61
1962	Jacky Lee to Willard I		9	98t	San Diego	11/25/62
1963	George Blanda to Ch			30t	Buffalo	10/20/63
1964	George Blanda to Wil			30t	Boston	11/6/64
1965 1966	George Blanda to Did George Blanda to Wil			95t 79t	Buffalo Denver	12/5/65 10/2/66
1967	Don Trull to Willie Fra			53	Kansas City	9/9/67
1968	Pete Beathard to Jim			56t	Kansas City	11/28/68
1969	Pete Beathard to Jerr	y LeVias	i	36t	Denver	11/16/69
1970	Jerry Rhome to Charl			37t	Cincinnati	12/13/70
1971	Charley Johnson to C			70t	Cincinnati	10/3/71
1972 1973	Dan Pastorini to Char Lynn Dickey to Billy P			32t 56t	Miami Baltimore	9/24/72 11/4/73
1974	Dan Pastorini to Mike			65	St. Louis	10/20/74
1975	Dan Pastorini to Ken			77t	Kansas City	11/2/75
1976	John Hadl to Ken Bu	rrough		59t	Pittsburgh	11/21/76
1977	Dan Pastorini to Ken			35t	Chicago	11/6/77
1978	Dan Pastorini to Robe			30t	New Orleans	12/10/78
1979 1980	Dan Pastorini to Ken Ken Stabler to Mike E			55t 79t	Oakland New England	11/11/79 11/10/80
1980	Ken Stabler to Ken B			79t 71t	Miami	9/20/81
1982	Archie Manning to Mi			54t	Dallas	12/13/82
1983	Oliver Luck to Earl Ca	ampbell		66	Miami	12/4/83
1984	Warren Moon to Herl		.,	76	Cincinnati	10/28/84
1985	Warren Moon to Buto	n Woolfol	lK	80t	Miami	9/8/85

1986	Warren Moon to Drew Hill	81t	Detroit	10/5/86
1987	Warren Moon to Ernest Givins	83t	Cleveland	11/22/87
1988	Warren Moon to Drew Hill	57t	Seattle	11/13/88
1989	Warren Moon to Curtis Duncan	55	Cleveland	10/29/89
1990	Warren Moon to Haywood Jeffires	87t	Kansas City	12/16/90
1991	Cody Carlson to Tony Jones	68t	Cincinnati	10/27/91
1992	Warren Moon to Curtis Duncan	72	Denver	10/18/92
1993	Warren Moon to Ernest Givins	80t	L.A. Rams	9/26/93



YEAR-BY-YEAR OFFENSE

(Regular Season)

	(n	tegulai Seas	son)		
Total	First	Rush	Net Pass	Total	Total
Plays	Downs	Yards	Yards	Yards	Points
929	262	1565	3352	4917	379
959			4392	6288	513
				4971	387
				4404	302
			3576	4874	310
905	229	1175	2813	3988	298
901	246	1515	2897	4412	335
829		2122	1390	3519	258
907		1804	2458	4352	303
966	256	1706	2825	4531	278
922	232	1556	2768	4324	217
815	201	1106	2643	3749	251
817	183	1521	2045	3566	164
840	193	1388	1919	3307	199
817		1354	1983	3337	243
900		2068	1869	3937	293
			2072	3570	222
			1875	3873	299
994		2476	2338	4824	283
			2256	4827	362
			3007	5642	295
					281
				2373	136
			2899	4897	288
			3228	4884	240
			3082	4652	284
1089	299	1700	3449	5149	274
998	294		3300	5223	345
1010	308		2956	5205	424
1028	327	1928	3499	5427	365
1006	376	1417	4805	5955	405
			4621	5987	386
		1626	4029	5655	352
1066	330	1792	3866	5658	368
	91ays 929 959 932 843 942 905 901 829 907 966 922 815 817 840 817 900 839 857 857 1034 1038 945 551 1033 969 998 1089 998 1010 1028	Total Plays First Downs 929 262 959 293 932 255 843 254 942 291 905 229 901 246 829 207 907 240 966 256 922 232 815 201 817 183 840 193 817 200 900 234 839 199 857 226 994 276 1034 268 1034 268 1033 295 945 241 551 138 1033 295 998 270 1089 299 998 270 1006 376 1006 376 1022 353 958 339 <td>Total Plays First Downs Rush Yards 929 262 1565 959 293 1896 932 255 1742 843 254 1194 942 291 1362 905 229 1175 901 246 1515 829 207 2122 907 240 1804 966 256 1706 922 232 1556 815 201 1106 817 183 1521 840 193 1384 900 234 2068 839 199 1498 857 226 1998 994 276 2476 1034 268 2571 1038 329 2635 945 241 1734 551 138 799 1033 295 1998 998<td>Plays Downs Yards 929 262 1565 3352 959 293 1896 4392 932 255 1742 3229 843 254 1194 3210 942 291 1362 3576 905 229 1175 2813 901 246 1515 2897 829 207 2122 1390 907 240 1804 2458 966 256 1706 2825 922 232 1556 2768 815 201 1106 2643 817 183 1521 2045 840 193 1388 1919 817 200 1354 1983 900 234 2068 1869 839 199 1498 2072 857 226 1998 1875 944 276 247</td><td>Total Plays First Downs Rush Yards Net Pass Yards Total Yards 929 262 1565 3352 4917 959 293 1896 4392 6288 932 255 1742 3229 4971 843 254 1194 3210 4404 942 291 1362 3576 4874 905 229 1175 2813 3988 901 246 1515 2897 4412 829 207 2122 1390 3519 907 240 1804 2458 4352 966 256 1706 2825 4531 922 232 1556 2768 4324 815 201 1106 2643 3749 817 183 1521 2045 3566 840 193 1388 1919 3307 817 200 1354 1983</td></td>	Total Plays First Downs Rush Yards 929 262 1565 959 293 1896 932 255 1742 843 254 1194 942 291 1362 905 229 1175 901 246 1515 829 207 2122 907 240 1804 966 256 1706 922 232 1556 815 201 1106 817 183 1521 840 193 1384 900 234 2068 839 199 1498 857 226 1998 994 276 2476 1034 268 2571 1038 329 2635 945 241 1734 551 138 799 1033 295 1998 998 <td>Plays Downs Yards 929 262 1565 3352 959 293 1896 4392 932 255 1742 3229 843 254 1194 3210 942 291 1362 3576 905 229 1175 2813 901 246 1515 2897 829 207 2122 1390 907 240 1804 2458 966 256 1706 2825 922 232 1556 2768 815 201 1106 2643 817 183 1521 2045 840 193 1388 1919 817 200 1354 1983 900 234 2068 1869 839 199 1498 2072 857 226 1998 1875 944 276 247</td> <td>Total Plays First Downs Rush Yards Net Pass Yards Total Yards 929 262 1565 3352 4917 959 293 1896 4392 6288 932 255 1742 3229 4971 843 254 1194 3210 4404 942 291 1362 3576 4874 905 229 1175 2813 3988 901 246 1515 2897 4412 829 207 2122 1390 3519 907 240 1804 2458 4352 966 256 1706 2825 4531 922 232 1556 2768 4324 815 201 1106 2643 3749 817 183 1521 2045 3566 840 193 1388 1919 3307 817 200 1354 1983</td>	Plays Downs Yards 929 262 1565 3352 959 293 1896 4392 932 255 1742 3229 843 254 1194 3210 942 291 1362 3576 905 229 1175 2813 901 246 1515 2897 829 207 2122 1390 907 240 1804 2458 966 256 1706 2825 922 232 1556 2768 815 201 1106 2643 817 183 1521 2045 840 193 1388 1919 817 200 1354 1983 900 234 2068 1869 839 199 1498 2072 857 226 1998 1875 944 276 247	Total Plays First Downs Rush Yards Net Pass Yards Total Yards 929 262 1565 3352 4917 959 293 1896 4392 6288 932 255 1742 3229 4971 843 254 1194 3210 4404 942 291 1362 3576 4874 905 229 1175 2813 3988 901 246 1515 2897 4412 829 207 2122 1390 3519 907 240 1804 2458 4352 966 256 1706 2825 4531 922 232 1556 2768 4324 815 201 1106 2643 3749 817 183 1521 2045 3566 840 193 1388 1919 3307 817 200 1354 1983

YEAR-BY-YEAR DEFENSE

1960 995 282 1027 3874 4891 285 1961 877 235 1634 2392 4026 241 1962 848 217 1569 2561 4130 270 1963 870 256 1981 2600 4581 372 1964 896 267 1989 3315 5241 355 1965 946 271 2683 2470 5153 429 1966 867 244 1778 3162 4940 396 1967 910 233 1637 2455 4051 199 1968 853 198 1704 1671 3375 249 1968 853 198 1704 1671 3375 249 1970 840 227 1793 2851 4644 352 1971 880 237 1684 2207 2891 330	Year	Total Plays	First Downs	Rush Yards	Net Pass Yards	Total Yards	Total Points
1961 877 235 1634 2392 4026 241 1962 848 217 1569 2561 4130 270 1963 870 256 1981 2600 4581 372 1964 896 267 1989 3315 5241 355 1965 946 271 2683 2470 5153 429 1966 867 244 1778 3162 4940 396 1967 910 233 1637 2455 4051 199 1968 853 198 1704 1671 3375 248 1969 843 183 1556 2217 3773 279 1970 840 227 1793 2851 4644 352 1971 880 237 1684 2207 2891 330 1972 894 262 2595 2312 4908 380							
1962 848 217 1569 2561 4130 270 1963 870 256 1981 2600 4581 372 1964 896 267 1989 3315 5241 355 1965 946 271 2683 2470 5153 429 1966 867 244 1778 3162 4940 396 1967 910 233 1637 2455 4051 199 1968 853 198 1704 1671 3375 248 1969 843 183 1556 2217 3773 279 1970 840 227 1793 2851 4644 352 1971 880 237 1684 2207 2891 330 1972 894 262 2595 2312 4908 380 1973 909 274 2410 2237 4647 447							
1963 870 256 1981 2600 4581 372 1964 896 267 1989 3315 5241 355 1965 946 271 2683 2470 5153 429 1966 867 244 1778 3162 4940 396 1967 910 233 1637 2455 4051 199 1968 853 198 1704 1671 3375 248 1968 853 198 1704 1671 3375 248 1968 853 198 1704 1671 3375 248 1970 840 227 1793 2851 4644 352 1971 880 227 1793 2851 4644 352 1971 880 237 1684 2207 2891 330 1973 909 274 2410 2237 4647 447							
1964 896 267 1989 3315 5241 355 1965 946 271 2683 2470 5153 429 1966 867 244 1778 3162 4940 396 1967 910 233 1637 2455 4051 199 1968 853 198 1704 1671 3375 248 1969 843 183 1556 2217 3773 279 1970 840 227 1793 2851 4644 352 1971 880 237 1684 2207 2891 330 1972 894 262 2595 2312 4908 380 1973 909 274 2410 2237 4647 447 1974 919 267 2050 2376 4446 282 1975 952 264 1680 2457 4137 226							
1965 946 271 2683 2470 5153 429 1966 867 244 1778 3162 4940 396 1967 910 233 1637 2455 4051 199 1968 853 198 1704 1671 3375 248 1969 843 183 1556 2217 3773 279 1970 840 227 1793 2851 4644 352 1971 880 237 1684 2207 2891 330 1972 894 262 2595 2312 4908 380 1973 909 274 2410 2237 4647 447 1974 919 267 2050 2376 4446 282 1975 952 264 1680 2457 4137 226 1976 885 226 2072 1915 3986 273							
1966 867 244 1778 3162 4940 396 1967 910 233 1637 2455 4051 199 1968 853 198 1704 1671 3375 248 1969 843 183 1556 2217 3773 279 1970 840 227 1793 2851 4644 352 1971 880 237 1684 2207 2891 330 1972 894 262 2595 2312 4908 380 1973 909 274 2410 2237 4647 447 1974 919 267 2050 2376 4446 282 1975 952 264 1680 2457 4137 226 1976 885 226 2072 1915 3986 273 1977 906 246 1802 2142 3944 230							
1967 910 233 1637 2455 4051 199 1968 853 198 1704 1671 3375 248 1969 843 183 1556 2217 3773 279 1970 840 227 1793 2851 4644 352 1971 880 237 1684 2207 2891 330 1972 894 262 2595 2312 4908 380 1973 909 274 2410 2237 4647 447 1974 919 267 2050 2376 4446 282 1975 952 264 1680 2457 4137 226 1976 885 226 2072 1915 3986 273 1977 906 246 1802 2142 3944 230 1978 1077 292 2072 2842 4914 298		867		1778			
1969 843 183 1556 2217 3773 279 1970 840 227 1793 2851 4644 352 1971 880 237 1684 2207 2891 330 1972 894 262 2595 2312 4908 380 1973 909 274 2410 2237 4647 447 1974 919 267 2050 2376 4446 282 1975 952 264 1680 2457 4137 226 1976 885 226 2072 1915 3986 273 1977 906 246 1802 2142 3944 230 1978 1077 292 2072 2842 4914 298 1979 1040 304 2225 2765 4990 331 1980 932 259 1811 2801 4612 251			233	1637			
1970 840 227 1793 2851 4644 352 1971 880 237 1684 2207 2891 330 1972 894 262 2595 2312 4908 380 1973 909 274 2410 2237 4647 447 1974 919 267 2050 2376 4446 282 1975 952 264 1680 2457 4137 226 1976 885 226 2072 1915 3986 273 1977 906 246 1802 2142 3944 230 1978 1077 292 2072 2842 4914 298 1979 1040 304 2225 2765 4990 331 1980 932 259 1811 2801 4612 251 1981 1084 325 2411 3315 5726 355	1968	853	198	1704	1671	3375	248
1971 880 237 1684 2207 2891 330 1972 894 262 2595 2312 4908 380 1973 909 274 2410 2237 4647 447 1974 919 267 2050 2376 4446 282 1975 952 264 1680 2457 4137 226 1976 885 226 2072 1915 3986 273 1977 906 246 1802 2142 3944 230 1978 1077 292 2072 2842 4914 298 1979 1040 304 2225 2765 4990 331 1980 932 259 1811 2801 4612 251 1981 1084 325 2411 3315 5726 355 1982 610 187 1255 2213 3438 245	1969	843	183	1556	2217	3773	279
1972 894 262 2595 2312 4908 380 1973 909 274 2410 2237 4647 447 1974 919 267 2050 2376 4446 282 1975 952 264 1680 2457 4137 226 1976 885 226 2072 1915 3986 273 1977 906 246 1802 2142 3944 230 1978 1077 292 2072 2842 4914 298 1979 1040 304 2225 2765 4990 331 1980 932 259 1811 2801 4612 251 1981 1084 325 2411 3315 5726 355 1982 610 187 1255 2213 3438 245 1983 1031 332 2787 2845 5632 460	1970	840	227	1793	2851	4644	352
1973 909 274 2410 2237 4647 447 1974 919 267 2050 2376 4446 282 1975 952 264 1680 2457 4137 226 1976 885 226 2072 1915 3986 273 1977 906 246 1802 2142 3944 230 1978 1077 292 2072 2842 4914 298 1979 1040 304 2225 2765 4990 331 1980 932 259 1811 2801 4612 251 1981 1084 325 2411 3315 5726 355 1982 610 187 1255 2213 3438 245 1983 1031 332 2787 2845 5632 460 1984 1075 345 2789 3179 5968 437						2891	330
1974 919 267 2050 2376 4446 282 1975 952 264 1680 2457 4137 226 1976 885 226 2072 1915 3986 273 1977 906 246 1802 2142 3944 230 1978 1077 292 2072 2842 4914 298 1979 1040 304 2225 2765 4990 331 1980 932 259 1811 2801 4612 251 1981 1084 325 2411 3315 5726 355 1982 610 187 1255 2213 3438 245 1983 1031 332 2787 2845 5632 460 1984 1075 345 2789 3179 5968 437 1985 1091 356 2814 3341 6155 412 <td></td> <td></td> <td></td> <td></td> <td></td> <td></td> <td></td>							
1975 952 264 1680 2457 4137 226 1976 885 226 2072 1915 3986 273 1977 906 246 1802 2142 3944 230 1978 1077 292 2072 2842 4914 298 1979 1040 304 2225 2765 4990 331 1980 932 259 1811 2801 4612 251 1981 1084 325 2411 3315 5726 355 1982 610 187 1255 2213 3438 245 1983 1031 332 2787 2845 5632 460 1984 1075 345 2789 3179 5968 437 1985 1091 356 2814 3341 6155 412 1986 1054 285 2035 2999 5034 329 <td></td> <td></td> <td></td> <td></td> <td></td> <td></td> <td></td>							
1976 885 226 2072 1915 3986 273 1977 906 246 1802 2142 3944 230 1978 1077 292 2072 2842 4914 298 1979 1040 304 2225 2765 4990 331 1980 932 259 1811 2801 4612 251 1981 1084 325 2411 3315 5726 355 1982 610 187 1255 2213 3438 245 1983 1031 332 2787 2845 5632 460 1984 1075 345 2789 3179 5968 437 1986 1054 285 2035 2999 5034 329 1987 976 287 1848 3145 4993 349 1988 985 304 1592 3266 4858 365 <td></td> <td></td> <td></td> <td></td> <td></td> <td></td> <td></td>							
1977 906 246 1802 2142 3944 230 1978 1077 292 2072 2842 4914 298 1979 1040 304 2225 2765 4990 331 1980 932 259 1811 2801 4612 251 1981 1084 325 2411 3315 5726 355 1982 610 187 1255 2213 3438 245 1983 1031 332 2787 2845 5632 460 1984 1075 345 2789 3179 5968 437 1985 1091 356 2814 3341 6155 412 1986 1054 285 2035 2999 5034 329 1987 976 287 1848 3145 4993 349 1988 985 304 1592 3266 4858 365 <td></td> <td></td> <td></td> <td></td> <td></td> <td></td> <td></td>							
1978 1077 292 2072 2842 4914 298 1979 1040 304 2225 2765 4990 331 1980 932 259 1811 2801 4612 251 1981 1084 325 2411 3315 5726 355 1982 610 187 1255 2213 3438 245 1983 1031 332 2787 2845 5632 460 1984 1075 345 2789 3179 5968 437 1985 1091 356 2814 3341 6155 412 1986 1054 285 2035 2999 5034 329 1987 976 287 1848 3145 4993 349 1988 985 304 1592 3266 4858 365 1989 940 314 1669 3542 5211 412 <td></td> <td></td> <td></td> <td></td> <td></td> <td></td> <td></td>							
1979 1040 304 2225 2765 4990 331 1980 932 259 1811 2801 4612 251 1981 1084 325 2411 3315 5726 355 1982 610 187 1255 2213 3438 245 1983 1031 332 2787 2845 5632 460 1984 1075 345 2789 3179 5968 437 1985 1091 356 2814 3341 6155 412 1986 1054 285 2035 2999 5034 329 1987 976 287 1848 3145 4993 349 1988 985 304 1592 3266 4858 365 1989 940 314 1669 3542 5211 412 1990 890 279 1575 3060 4635 307 <td></td> <td></td> <td></td> <td></td> <td></td> <td></td> <td></td>							
1980 932 259 1811 2801 4612 251 1981 1084 325 2411 3315 5726 355 1982 610 187 1255 2213 3438 245 1983 1031 332 2787 2845 5632 460 1984 1075 345 2789 3179 5968 437 1985 1091 356 2814 3341 6155 412 1986 1054 285 2035 2999 5034 329 1987 976 287 1848 3145 4993 349 1988 985 304 1592 3266 4858 365 1989 940 314 1669 3542 5211 412 1990 890 279 1575 3060 4635 307 1991 984 280 1540 3208 4748 251							
1981 1084 325 2411 3315 5726 355 1982 610 187 1255 2213 3438 245 1983 1031 332 2787 2845 5632 460 1984 1075 345 2789 3179 5968 437 1985 1091 356 2814 3341 6155 412 1986 1054 285 2035 2999 5034 329 1987 976 287 1848 3145 4993 349 1988 985 304 1592 3266 4858 365 1989 940 314 1669 3542 5211 412 1990 890 279 1575 3060 4635 307 1991 984 280 1540 3208 4748 251 1992 907 254 1634 2577 4211 258 <td></td> <td></td> <td></td> <td></td> <td></td> <td></td> <td></td>							
1982 610 187 1255 2213 3438 245 1983 1031 332 2787 2845 5632 460 1984 1075 345 2789 3179 5968 437 1985 1091 356 2814 3341 6155 412 1986 1054 285 2035 2999 5034 329 1987 976 287 1848 3145 4993 349 1988 985 304 1592 3266 4858 365 1989 940 314 1669 3542 5211 412 1990 890 279 1575 3060 4635 307 1991 984 280 1540 3208 4748 251 1992 907 254 1634 2577 4211 258							
1983 1031 332 2787 2845 5632 460 1984 1075 345 2789 3179 5968 437 1985 1091 356 2814 3341 6155 412 1986 1054 285 2035 2999 5034 329 1987 976 287 1848 3145 4993 349 1988 985 304 1592 3266 4858 365 1989 940 314 1669 3542 5211 412 1990 890 279 1575 3060 4635 307 1991 984 280 1540 3208 4748 251 1992 907 254 1634 2577 4211 258							
1984 1075 345 2789 3179 5968 437 1985 1091 356 2814 3341 6155 412 1986 1054 285 2035 2999 5034 329 1987 976 287 1848 3145 4993 349 1988 985 304 1592 3266 4858 365 1989 940 314 1669 3542 5211 412 1990 890 279 1575 3060 4635 307 1991 984 280 1540 3208 4748 251 1992 907 254 1634 2577 4211 258							
1985 1091 356 2814 3341 6155 412 1986 1054 285 2035 2999 5034 329 1987 976 287 1848 3145 4993 349 1988 985 304 1592 3266 4858 365 1989 940 314 1669 3542 5211 412 1990 890 279 1575 3060 4635 307 1991 984 280 1540 3208 4748 251 1992 907 254 1634 2577 4211 258							
1986 1054 285 2035 2999 5034 329 1987 976 287 1848 3145 4993 349 1988 985 304 1592 3266 4858 365 1989 940 314 1669 3542 5211 412 1990 890 279 1575 3060 4635 307 1991 984 280 1540 3208 4748 251 1992 907 254 1634 2577 4211 258							
1987 976 287 1848 3145 4993 349 1988 985 304 1592 3266 4858 365 1989 940 314 1669 3542 5211 412 1990 890 279 1575 3060 4635 307 1991 984 280 1540 3208 4748 251 1992 907 254 1634 2577 4211 258							
1988 985 304 1592 3266 4858 365 1989 940 314 1669 3542 5211 412 1990 890 279 1575 3060 4635 307 1991 984 280 1540 3208 4748 251 1992 907 254 1634 2577 4211 258							
1989 940 314 1669 3542 5211 412 1990 890 279 1575 3060 4635 307 1991 984 280 1540 3208 4748 251 1992 907 254 1634 2577 4211 258							
1990 890 279 1575 3060 4635 307 1991 984 280 1540 3208 4748 251 1992 907 254 1634 2577 4211 258							
1991 984 280 1540 3208 4748 251 1992 907 254 1634 2577 4211 258							
1992 907 254 1634 2577 4211 258							
1003 1003 280 1273 3601 4974 239	1992	1003	289	1273	3601	4874	238

Bold Face Denotes Club Record 1960-77—14 games; 1978-81—16 games; 1982—9 games; 1983-86—16 games; 1987—15 games; 1988-92—16 games

HOME/AWAY RECORDS

	HOM	E REC	ORD			ROA	D REC	ORD	
Year	W	L	T	Pct.	Year	W	L	T	Pct.
1960	6	1	0	.857	1960	4	3	0	.571
1961	6	1	0	.857	1961	4	3 2 2 5 6	1	.643
1962	6	1	0	.857	1962	5 2	2	0	.714
1963	4	3	0	.571	1963		5	0	.286
1964	3	4	0	.429	1964	1	6	0	.143
1965	3 3 3	4	0	.429	1965	1	6 7 2 3	0	.143
1966	3	4	0	.429	1966	0	7	0	.000
1967	5 3	2 4	0	.714	1967	4	2	1	.643
1968		4	0	.429	1968	4		0	.571
1969	4	2 6 3 6	1	.643	1969	2 2	4	1	.357
1970	1	6	0	.143	1970	2	4 6	1	.357
1971	3	3	1	.500	1971	1	6	0	.143
1972	1	6	0	.143	1972	0	7	0	.000
1973	0	7	0	.000	1973	1	6 3 2 5 4 3 3 6	0	.143
1974	3 5 3 5 5	4	0	.429	1974	4	3	0	.571
.1975	5	2 4 2 3 2 2 3	0	.714	1975	5 2 3 5 5 5 2	2	0	.714
1976	3	4	0	.429	1976	2	5	0	.286
1977	5	2	0	.714	1977	3	4	0	.429
1978	5	3	0	.625	1978	5	3	0	.625
1979	6	2	0	.750	1979	5	3	0	.625
1980	6	2	0	.750	1980	5	3	0	.625
1981	5		0	.625	1981	2		0	.250
1982	1	4	0	.200	1982	0	4	0	.000
1983	2 2	6	0	.250	1983	0	8	0	.000
1984	2	6	0	.250	1984	1	7	0	.125
1985	4	4	0	.500	1985	1	7	0	.125
1986	4	4	0	.500	1986	1	7	0	.125
1987	5	2	0	.714	1987	4	4	0	.500
1988	7	1	0	.875	1988	3 3	5 5 5	0	.375
1989	6	2 2	0	.750	1989	3	5	0	.375
1990	6	2	0	.750	1990	3	5	0	.375
1991	7	1	0	.875	1991	4	4	0	.500
1992	5 7	3	0	.625	1992	5	3 3	0	.625
1992	7	1	0	.875	1992	5	3	0	.625

33-YEAR TOTALS (Regular Season Only)

	W	L	T	Pct.
Home Games	142	106	2	.572
Road Games	92	154	4	.376
Totals	234	260	6	.474

PRIME TIME OILERS

		A-1-0-1-1-1-1-1-1-1-1-1-1-1-1-1-1-1-1-1-	00000		ATTEN-
YEAR	DATE	OPPONENT	SCORE		DANCE
1970	Mon., Dec. 7	CLEVELAND	10-21	Ļ	50,528
1972	Mon., Oct. 9	OAKLAND	0-34	L	51,378
1975	Mon., Nov. 24	PITTSBURGH	9-32	L	51,851
1976	Mon., Nov. I	at Baltimore	14-38	L	60,020
1978	Mon., Oct. 23	at Pittsburgh	24-17	W	48,021
1978	Mon., Nov. 20	MIAMI	35-30	W	51,874
1979	Mon., Nov. 5	at Miami	9-6	W	70,273
1979	Mon., Dec. 10	PITTSBURGH	20-17	W	55,293
1980	Mon., Sept. 15	at Cleveland	16-7	W	80,243
1980	Mon., Nov. 10	NEW ENGLAND	38-34	W	51,524
1980	Thur., Dec. 4	PITTSBURGH	6-0	W	53,960
1981	Mon., Oct. 26	at Pittsburgh	13-26	L	52,372
1981	Thur., Dec. 3	CLEVELAND	17-13	W	44,502
1982	Mon., Dec. 13	DALLAS	7-37	L	51,808
1988	Sun., Oct. 30	WASHINGTON	41-17	W	48,781
1988	Mon., Nov. 7	CLEVELAND	24-17	W	51,467
1988	Sun., Dec. 4	PITTSBURGH	34-37	L	47,791
1989	Mon., Nov. 13	CINCINNATI	26-24	W	60,694
1989	Sat., Dec. 23	CLEVELAND	20-24	L	58,852
1990	Sun., Sept. 16	at Pittsburgh	9-20	L	54,814
1990	Mon., Nov. 26	BUFFALO	27-24	W	60,130
1990	Sun., Dec. 30	PITTSBURGH	34-14	W	56,906
1991	Sun., Sept. 8	at Cincinnati	30-7	W	56,463
1991	Mon., Sept. 16	KANSAS CITY	17-7	W	61,058
1991	Sun., Nov. 17	CLEVELAND	28-24	W	58,155
1991	Mon., Dec. 2	PHILADELPHIA	6-13	L	62,141
1992	Mon., Dec. 7	CHICAGO	24-7	W	62,193
1992	Sun., Dec 13	GREEN BAY	14-16	L	57,285
1992	Sun., Dec. 27	BUFFALO	27-3	W	61,742

1993	Sun., Sept. 5	at New Orleans	21-33	L	69,029
1993	Mon., Oct. 11	at Buffalo	7-35	L	79,613
1993	Sun., Nov. 28	PITTSBURGH	23-3	W	61,238
1994	Sun., Jan. 2	NEW YORK JETS	24-0	W	61,040

TOTALS: 11-8 Monday Night (8-5 home, 3-3 road) 2-0 Thursday Night (2-0 home) 0-1 Saturday Night (0-1 home) 7-4 Sunday Night (7-2 home, 0-2 road)

OILERS MONTH-BY-MONTH

(Regular Season)

YEAR	SEPT.	OCT.	NOV.	DEC.	RECORD
1960	2-1	3-1	3-1	2-1	10-4
1961	1-1	2-2-1	4-0	3-0	10-3-1
1962	2-1	2-2-1	4-0	3-0	11-3
1963	2-1	3-1	1-2	0-3	6-8
1964	2-1	0-4	0-5	2-0	4-10
1965	2-1	2-2	0-3	0-3	4-10
1966	2-1	1-3	0-3	0-3	3-11
1967	1-2	3-0-1	2-1	3-1	9-4-1
	1-2	2-2	2-1	2-0	9-4-1 7-7
1968	2-1	2-2 2-2	2-2 1-2-2	2-0 1-1	6-6-2
1969	2-1 1-1	2-2 1-2-1	1-2-2	0-3	3-10-1
1970			0-4	0-3 3-0	3-10-1 4-9-1
1971	0-2 0-2	1-3-1		3-0 0-3	
1972		1-4	0-4	0-3 0-3	1-13
1973	0-3	0-4	1-3		1-13
1974	1-2	1-3	3-1	2-1	7-7
1975	2-0	3-1	2-3	3-0	10-4
1976	2-1	2-2	1-4	0-2	5-9
1977	2-0	1-4	3-1	2-1	8-6
1978	2-2	3-2	4-0	1-2	10-6
1979	4-1	2-2	4-0	1-2	11-5
1980	3-1	2-2	3-2	3-0	11-5
1981	2-2	2-2	1-4	2-1	7-9
1982	1-1	0-0	0-2	0-4	1-8*
1983	0-4	0-5	1-3	1-2	2-14
1984	0-5	0-4	2-2	1-2	3-13
1985	1-3	2-2	2-2	0-4	5-11
1986	1-3	0-4	2-3	2-1	5-11
1987	1-1	3-1	2-3	3-1	9-6
1988	3-1	3-2	3-1	1-2	10-6
1989	1-2	3-2	3-1	2-2	9-7
1990	2-2	2-2	2-1	3-2	9-7
1991	3-1	4-0	2-2	2-2	11-5
1992	3-1	2-1	2-3	3-1	10-6
1993	1-3	2-1	4-0	4-0	12-4**
TOTALS	53-59	60-74-4	65-73-2	55-53	234-260-6

HOT 'N' COLD OILERS

FIVE WARMEST GAMES

DATE	OPPONENT	SCORE	WEATHER
9/1 1/83	at L.A. Raiders	6-20 L	96°, clear
9/9/90	at Atlanta	27-47 L	94°, partly cloudy
10/7/62	BUFFALO	17-14 W	93°, showers
9/14/65	N.Y. JETS	27-21 W	93°, sunny
10/6/63	at Kansas City	7-28 L	92°. sunny

DATE	OPPONENT	SCORE	WEATHER
12/11/77 12/17/89 12/14/80 *1/6/80 12/15/85 12/18/88 *Playoff game	at Cleveland at Cincinnati at Green Bay at Pittsburgh at Cleveland at Cleveland	19-15 W 7-61 L 22-3 W 13-27 L 21-28 L 23-28 L	7°, clear 7°, overcast 20°, clear 22°, partly cloudy 22°, overcast 22°, overcast

^{*}Includes January 2, 1983 35-27 loss vs. Cincinnati **Includes January 2, 1994 24-0 win vs. New York Jets

TEN LARGEST MARGINS...

F VICTORY			
RGIN	SCORE	DATE	OPPONENT
55 points	55-0	9/9/61	OAKLAND
47 points	47-0	11/6/77	CHICAGO
44 points	58-14	12/9/90	CLEVELAND
42 points	55-13	11/5/61	at Denver
39 points	56-17	10/14/62	N.Y. TITANS
38 points	45-7	9/3/66	DENVER
36 points	49-13	11/19/61	N.Y. TITANS
		12/11/88	CINCINNATI
		11/14/93	at Cincinnati
34 points	44-10	12/15/62	at N.Y. Titans
54 ponts		14 15,02	
,	,,,,,	13,02	
F DEFEAT	SCORE	DATE	OPPONENT
F DEFEAT RGIN		DATE	OPPONENT
F DEFEAT RGIN 54 points	SCORE	DATE 12/17/89	OPPONENT at Cincinnati
F DEFEAT RGIN	SCORE 61-7	DATE	OPPONENT
F DEFEAT RGIN 54 points 44 points	SCORE 61-7 44-0	DATE 12/17/89 11/1/70	OPPONENT at Cincinnati at St. Louis
F DEFEAT RGIN 54 points 44 points 44 points	SCORE 61-7 44-0 61-17	DATE 12/17/89 11/1/70 12/17/72	OPPONENT at Cincinnati at St. Louis CINCINNATI
F DEFEAT RGIN 54 points 44 points 44 points 42 points	SCORE 61-7 44-0 61-17 45-3	DATE 12/17/89 11/1/70 12/17/72 11/1/63	OPPONENT at Cincinnati at St. Louis CINCINNATI at Boston
F DEFEAT RGIN 54 points 44 points 44 points 42 points 42 points	SCORE 61-7 44-0 61-17 45-3 52-10	DATE 12/17/89 11/1/70 12/17/72 11/1/63 12/20/70	at Cincinnati at St. Louis CINCINNATI at Boston at Dallas
F DEFEAT RGIN 54 points 44 points 42 points 42 points 42 points 42 points	61-7 44-0 61-17 45-3 52-10 45-3	DATE 12/17/89 11/1/70 12/17/72 11/1/63 12/20/70 9/18/88	at Cincinnati at St. Louis CINCINNATI at Boston at Dallas at N.Y. Jets
F DEFEAT RGIN 54 points 44 points 42 points 42 points 42 points 42 points 41 points	61-7 44-0 61-17 45-3 52-10 45-3 51-10	DATE 12/17/89 11/1/70 12/17/72 11/1/63 12/20/70 9/18/88 10/13/74	at Cincinnati at St. Louis CINCINNATI at Boston at Dallas at N.Y. Jets at Minnesota
	Figure 155 points 47 points 44 points 42 points 42 points 38 points 36 points 35 points 35 points 35 points 35 points	RGIN SCORE 55 points 55-0 47 points 47-0 44 points 58-14 42 points 55-13 39 points 56-17 38 points 45-7 36 points 49-13 35 points 41-6 35 points 38-3	RGIN SCORE DATE 55 points 55-0 9/9/61 47 points 47-0 11/6/77 44 points 58-14 12/9/90 42 points 55-13 11/5/61 39 points 56-17 10/14/62 38 points 45-7 9/3/66 36 points 49-13 11/19/61 35 points 41-6 12/11/88 35 points 38-3 11/14/93

CONSECUTIVE VICTORIES

	AND L	OSSES	
	CONSECUTI	VE VICTO	RIES
	MOST OVERALL		ON ROAD
11	10/17/93-1/2/94	5	10/17/93-12/25/93
10	10/22/61-9/9/62	5	10/29/61-9/9/62
7	11/4/62-12/15/62	4	10/27/74-12/1/74
5	10/28/79-11/22/79	4	12/7/75-10/3/76
5	10/29/80-11/16/80	3	11/4/62-12/15/62
4	10/12/75-11/2/75	3	11/12/67-9/14/68
4	10/6/91-10/27/91	3	11/23/68-10/4/69
4	9/13/92-10/11/92	3	11/12/78-9/2/79
	AT HOME	ST	ART OF SEASON
9	12/6/87-11/20/88	3	9/1/91-9/16/91
9	11/18/90-11/17/91	2	9/11/60-9/19/65
7	10/22/61-10/14/62	2	9/12/65-9/19/65
6	10/9/60-9/9/61	2	9/3/66-9/10/66
6	11/17/68-10/26/69	2	9/21/75-9/28/75
6	10/24/93-1/2/94	2	9/12/76-9/19/76

_	11,5,00 5,15,01	_	3/10/11-3/23/11
		2	9/6/81-9/13/81
		2	9/4/88-9/11/88
	CONSECU	TIVE LOSS	ES
	MOST OVERALL		ON ROAD
18	10/9/72-10/28/73	*23	9/27/81-11/4/84
17	11/21/82-11/6/83	11	9/17/72-10/28/73
10	9/2/84-11/4/84	10	11/21/65-12/18/86
9	9/14/64-11/2/64	10	11/1/70-11/21/71
8	9/14/86-11/2/86	8	9/21/86-9/20/87
	AT HOME	ST	ART OF SEASON
13	10/9/72-12/16/73	10	9/4/83-11/6/83
9	11/21/82-11/6/83	10	9/2/84-11/4/84

11/9/86-9/13/87

- 9/2/84-10/28/84 5 12/8/85-10/26/86
- 4 9/9/68-10/20/68

- - 9/16/73-10/28/73
 - 9/17/72-9/24/72 2
 - 9/9/90-9/16/90

9/18/77-9/25/77

5

TOP TEN ATTENDANCE

	DATE	OPPONENT	SCORE	CROWD
Hom	e Games - Tic	kets Distributed		
1. 2. 3. 4. 5. 6. 7. 8. 9.	9/6/92 1/16/94* 1/2/94 12/27/92 11/28/93 12/8/91 9/20/92 12/2/91 11/10/91 12/7/92	Pittsburgh Kansas City N.Y. Jets Buffalo Pittsburgh Pittsburgh San Diego Philadelphia Dallas Chicago	24-29 L 20-28 L 24-0 W 27-3 W 23-3 W 31-6 W 27-0 W 6-13 L 26-23 W 24-7 W	64,934 64,184 64,174 64,105 64,082 63,971 63,793 63,760 63,721 63,630
Hom	e Games - Anı	nounced		
1. 2. 3. 4. 5. 6. 7. 8. 9.	1/16/94* 9/6/92 11/10/91 12/7/92 12/2/91 12/27/92 12/29/91* 9/1/91 11/28/93 9/17/91	Kansas City Pittsburgh Dallas Chicago Philadelphia Buffalo N.Y. Jets L.A. Raiders Pittsburgh Kansas City	20-28 L 24-29 L 26-23 W 24-7 W 6-13 L 27-3 W 17-10 W 47-17 W 23-3 W 17-7 W	64,011 63,713 63,001 62,193 62,141 61,742 61,485 61,367 61,238 61,058
Road	Games - Tick	ets Distributed		
1. 2. 3. 4. 5. 6. 7. 8. 9.	9/15/80 9/13/81 1/1/89* 11/10/74 10/29/89 10/11/93 12/18/88 12/24/88* 11/18/90 11/18/73	Cleveland Cleveland Buffalo Buffalo Cleveland Buffalo Cleveland Cleveland Cleveland Cleveland	16-7 W 9-3 W 10-17 L 21-9 W 17-28 L 7-35 L 23-28 L 24-23 W 35-23 W 14-39 L	81,047 80,142 80,023 80,020 79,939 79,928 79,873 79,508 78,155 78,000
Road	Games - Ann	ounced		
1. 2. 3. 4. 5. 6. 7. 8. 9.	9/15/80 10/11/93 1/1/89* 9/13/81 11/10/74 10/29/89 9/24/72 11/18/90 1/10/88* 1/4/92*	Cleveland Buffalo Buffalo Cleveland Buffalo Cleveland Miami Cleveland Denver	16-7 W 7-35 L 10-17 L 9-3 W 21-9 W 17-28 L 13-34 L 35-23 W 10-34 L 24-26 L	80,243 79,613 79,532 79,483 79,223 78,765 77,821 76,726 75,968 75,301

^{*}Playoff game

1969

1970

ALL-TIME ATTENDANCE

(Regular Season Games Only) <u>Attendance</u> Year **Home Games** Average Stadium 1960 140,136 20,019 Jeppesen 77777777777 1961 195,024 27,861 Jeppesen 200,285 163,372 141,777 1962 28,612 Jeppesen 23,339 20,254 1963 Jeppesen 1964 Jeppesen 1965 240,857 34,408 Rice 177,896 25,414 Rice 1966 185,129 283,383 1967 26,447 Rice 40,483 Astrodome 1968

44,203

42,061

Astrodome

Astrodome

1971	7	200.054	41 422	A
1971	7 7	289,954	41,422	Astrodome
1972	7	285,851 219,386	40,836	Astrodome Astrodome
1974	7	237,403	31,341 33,915	Astrodome
1975	7	336,458	48,065	Astrodome
1976	7	331,895	47,414	Astrodome
1977	7	345,820	49,403	Astrodome
1978	8	411,652	51,457	Astrodome
1979	8	396,580	49,573	Astrodome
1980	8	398,699	49,837	Astrodome
1981	8	355,259	44,407	Astrodome
1982	5	200,340	40,068	Astrodome
1983	8	321,440	40,180	Astrodome
1984	8	323,533	40,442	Astrodome
1985	8	329,445	41,181	Astrodome
1986	8	303,786	37,973	Astrodome
1987	7	259,875	37,125	Astrodome
1988	8	365,981	45,748	Astrodome
1989	8	451,027	56,378	Astrodome
1990	8	449,275	56,159	Astrodome
1991	8	482,726	60,341	Astrodome
1992	8	479,428	59,928	Astrodome
1993	8	452,522	56,565	Astrodome
Totals	250	10,360,039	41,440	
Year	Road Games	Attendance	Average	
1960	7	132,804	18,972	
1961	7	121,355	17,336	
1962	7	94,823	13,546	
1963	7	173,863	24,838	
1963 1964	7	185,507	24,838 26,501	
1964 1965	7 7	185,507 209,392	26,501 29,913	
1964 1965 1966	7 7 7	185,507 209,392 233,659	26,501	
1964 1965 1966 1967	7 7 7 7	185,507 209,392 233,659 262,256	26,501 29,913 33,380 37,465	
1964 1965 1966 1967 1968	7 7 7 7	185,507 209,392 233,659 262,256 285,872	26,501 29,913 33,380 37,465 40,839	
1964 1965 1966 1967 1968 1969	7 7 7 7	185,507 209,392 233,659 262,256 285,872 290,442	26,501 29,913 33,380 37,465 40,839 41,492	
1964 1965 1966 1967 1968 1969 1970	7 7 7 7 7 7	185,507 209,392 233,659 262,256 285,872 290,442 365,007	26,501 29,913 33,380 37,465 40,839 41,492 52,144	
1964 1965 1966 1967 1968 1969 1970	7 7 7 7 7 7	185,507 209,392 233,659 262,256 285,872 290,442 365,007 368,657	26,501 29,913 33,380 37,465 40,839 41,492 52,144 52,665	
1964 1965 1966 1967 1968 1969 1970 1971	7 7 7 7 7 7 7	185,507 209,392 233,659 262,256 285,872 290,442 365,007 368,657 398,939	26,501 29,913 33,380 37,465 40,839 41,492 52,144 52,665 56,991	
1964 1965 1966 1967 1968 1969 1970 1971 1972 1973	7 7 7 7 7 7 7 7	185,507 209,392 233,659 262,256 285,872 290,442 365,007 368,657 398,939 373,858	26,501 29,913 33,380 37,465 40,839 41,492 52,144 52,665 56,991 53,408	
1964 1965 1966 1967 1968 1969 1970 1971 1972 1973 1974	7 7 7 7 7 7 7 7	185,507 209,392 233,659 262,256 285,872 290,442 365,007 368,657 398,939 373,858 377,206	26,501 29,913 33,380 37,465 40,839 41,492 52,144 52,665 56,991 53,408 53,887	
1964 1965 1966 1967 1968 1969 1970 1971 1972 1973 1974 1975	7 7 7 7 7 7 7 7 7	185,507 209,392 233,659 262,256 285,872 290,442 365,007 368,657 398,939 373,858 377,206 382,317	26,501 29,913 33,380 37,465 40,839 41,492 52,144 52,665 56,991 53,408 53,887 54,617	
1964 1965 1966 1967 1968 1969 1970 1971 1972 1973 1974	7 7 7 7 7 7 7 7	185,507 209,392 233,659 262,256 285,872 290,442 365,007 368,657 398,939 373,858 377,206	26,501 29,913 33,380 37,465 40,839 41,492 52,144 52,665 56,991 53,408 53,887 54,617 54,475	
1964 1965 1966 1967 1968 1969 1970 1971 1972 1973 1974 1975 1976	7 7 7 7 7 7 7 7 7	185,507 209,392 233,659 262,256 285,872 290,442 365,007 368,657 398,939 373,858 377,206 382,317 381,322	26,501 29,913 33,380 37,465 40,839 41,492 52,144 52,665 56,991 53,408 53,887 54,617	
1964 1965 1966 1967 1968 1969 1970 1971 1972 1973 1974 1975 1976	7 7 7 7 7 7 7 7 7 7	185,507 209,392 233,659 262,256 285,872 290,442 365,007 368,657 398,939 373,858 377,206 382,317 381,322 375,514	26,501 29,913 33,380 37,465 40,839 41,492 52,144 52,665 56,991 53,408 53,887 54,475 53,645	
1964 1965 1966 1967 1968 1969 1970 1971 1972 1973 1974 1975 1976 1977	7 7 7 7 7 7 7 7 7 7 7 8 8	185,507 209,392 233,659 262,256 285,872 290,442 365,007 368,657 398,939 373,858 377,206 382,317 381,322 375,514 461,075	26,501 29,913 33,380 37,465 40,839 41,492 52,144 52,665 56,991 53,408 53,887 54,617 54,475 53,645 57,634	
1964 1965 1966 1967 1968 1969 1970 1971 1972 1973 1974 1975 1976 1977 1978 1978 1979	7 7 7 7 7 7 7 7 7 7 8 8 8 8	185,507 209,392 233,659 262,256 285,872 290,442 365,007 368,657 398,939 373,858 377,206 382,317 381,322 375,514 461,075 458,934 499,926 489,853	26,501 29,913 33,380 37,465 40,839 41,492 52,144 52,665 56,991 53,408 53,887 54,617 54,475 53,645 57,634 57,634 57,634 57,6367 62,491 61,232	
1964 1965 1966 1967 1968 1969 1970 1971 1972 1973 1974 1975 1976 1977 1978 1979 1980 1981	7 7 7 7 7 7 7 7 7 7 8 8 8 8	185,507 209,392 233,659 262,256 285,872 290,442 365,007 368,657 398,939 373,858 377,206 382,317 381,322 375,514 461,075 458,934 499,926 489,853 202,173	26,501 29,913 33,380 37,465 40,839 41,492 52,144 52,665 56,991 53,408 53,887 54,617 54,475 53,645 57,634 57,367 62,491 61,232 50,543	
1964 1965 1966 1967 1968 1969 1970 1971 1972 1973 1974 1975 1976 1977 1978 1979 1980 1981 1982 1983	7 7 7 7 7 7 7 7 7 7 7 8 8 8 8 8	185,507 209,392 233,659 262,256 285,872 290,442 365,007 368,657 398,939 373,858 377,206 382,317 381,322 375,514 461,075 458,934 499,926 489,853 202,173 385,775	26,501 29,913 33,380 37,465 40,839 41,492 52,144 52,665 56,991 53,408 53,887 54,617 54,475 53,645 57,367 62,491 61,232 50,543 48,222	
1964 1965 1966 1967 1968 1969 1970 1971 1972 1973 1974 1975 1976 1977 1978 1980 1981 1982 1983 1984	7 7 7 7 7 7 7 7 7 7 8 8 8 8 8 4 8	185,507 209,392 233,659 262,256 285,872 290,442 365,007 368,657 398,939 373,858 377,206 382,317 381,322 375,514 461,075 458,934 499,926 489,853 202,173 385,775 384,111	26,501 29,913 33,380 37,465 40,839 41,492 52,665 56,991 53,408 53,887 54,617 54,475 53,645 57,367 62,491 61,232 50,543 48,222 48,014	
1964 1965 1966 1967 1968 1969 1970 1971 1972 1973 1974 1975 1976 1977 1978 1979 1980 1981 1982 1983 1984 1985	7 7 7 7 7 7 7 7 7 7 8 8 8 8 8 8 8 8 8 8	185,507 209,392 233,659 262,256 285,872 290,442 365,007 368,657 398,939 373,858 377,206 382,317 381,322 375,514 461,075 458,934 499,926 489,853 202,173 385,775 384,111 404,596	26,501 29,913 33,380 37,465 40,839 41,492 52,144 52,665 56,991 53,408 53,887 54,617 54,475 53,645 57,634 57	
1964 1965 1966 1967 1968 1969 1970 1971 1972 1973 1974 1975 1976 1977 1978 1979 1980 1981 1982 1983 1984 1985	7 7 7 7 7 7 7 7 7 7 7 7 7 8 8 8 8 8 8 8	185,507 209,392 233,659 262,256 285,872 290,442 365,007 368,657 398,939 373,858 377,206 382,317 381,322 375,514 461,075 458,934 499,926 489,853 202,173 385,775 384,111 404,596 389,508	26,501 29,913 33,380 37,465 40,839 41,492 52,144 52,665 56,991 53,408 53,887 54,475 53,645 57,634 57,367 62,491 61,232 50,543 48,222 48,014 50,575 48,689	
1964 1965 1966 1967 1968 1969 1970 1971 1972 1973 1974 1975 1976 1977 1978 1979 1980 1981 1982 1983 1984 1985 1986 1987	7 7 7 7 7 7 7 7 7 7 7 7 7 7 7 7 7 7 7	185,507 209,392 233,659 262,256 285,872 290,442 365,007 368,657 398,939 373,858 377,206 382,317 381,322 375,514 461,075 458,934 499,926 489,853 202,173 385,775 384,111 404,596 389,508 425,828	26,501 29,913 33,380 37,465 40,839 41,492 52,144 52,665 56,991 53,408 53,887 54,617 54,475 53,645 57,367 62,491 61,232 50,543 48,222 48,014 50,575 48,689 53,229	
1964 1965 1966 1967 1968 1969 1970 1971 1972 1973 1974 1975 1976 1977 1978 1980 1981 1982 1983 1984 1985 1986 1987	7 7 7 7 7 7 7 7 7 7 7 7 7 8 8 8 8 8 8 8	185,507 209,392 233,659 262,256 285,872 290,442 365,007 368,657 398,939 373,858 377,206 382,317 381,322 375,514 461,075 458,934 499,926 489,853 202,173 385,775 384,111 404,596 389,508 425,828 479,415	26,501 29,913 33,380 37,465 40,839 41,492 52,1665 56,991 53,408 53,887 54,617 54,475 53,645 57,367 62,491 61,232 50,575 48,622 48,014 50,575 48,689 53,229 59,927	
1964 1965 1966 1967 1968 1969 1970 1971 1972 1973 1974 1975 1976 1977 1978 1979 1980 1981 1982 1983 1984 1985 1986 1987 1988	7 7 7 7 7 7 7 7 7 7 7 7 7 8 8 8 8 8 8 8	185,507 209,392 233,659 262,256 285,872 290,442 365,007 368,657 398,939 373,858 377,206 382,317 381,322 375,514 461,075 458,934 499,926 489,853 202,173 385,775 384,111 404,596 389,508 425,828 479,415 438,397	26,501 29,913 33,380 37,465 40,839 41,492 52,144 52,665 56,991 53,408 53,887 54,617 54,475 53,645 57,634 57,634 57,367 62,491 61,232 50,543 48,022 48,014 50,575 48,689 53,229 59,927 54,800	
1964 1965 1966 1967 1968 1969 1970 1971 1972 1973 1974 1975 1976 1977 1978 1979 1980 1981 1982 1983 1984 1985 1986 1987 1988	7 7 7 7 7 7 7 7 7 7 7 7 7 7 7 7 7 7 7	185,507 209,392 233,659 262,256 285,872 290,442 365,007 368,657 398,939 373,858 377,206 382,317 381,322 375,514 461,075 458,934 499,926 489,853 202,173 385,775 384,111 404,596 389,508 425,628 479,415 438,397 468,544	26,501 29,913 33,380 37,465 40,839 41,492 52,144 52,665 56,991 53,408 53,887 54,475 53,645 57,634 57,367 62,491 61,232 50,543 48,222 48,014 50,575 48,689 53,229 59,927 54,800 58,568	
1964 1965 1966 1967 1968 1969 1970 1971 1972 1973 1974 1975 1976 1977 1978 1979 1980 1981 1982 1983 1984 1985 1986 1987 1988 1988 1988 1989 1990 1991	7 7 7 7 7 7 7 7 7 7 7 7 7 7 7 7 7 7 7	185,507 209,392 233,659 262,256 285,872 290,442 365,007 368,657 398,939 373,858 377,206 382,317 381,322 375,514 461,075 458,934 499,926 489,853 202,173 385,775 384,111 404,596 389,508 425,828 479,415 438,397 468,544 438,620	26,501 29,913 33,380 37,465 40,839 41,492 52,144 52,665 56,991 53,408 53,887 54,617 54,475 53,645 57,367 62,491 61,232 50,543 48,222 48,014 50,575 48,689 53,229 59,927 54,800 58,568 54,828	
1964 1965 1966 1967 1968 1969 1970 1971 1972 1973 1974 1975 1976 1977 1978 1979 1980 1981 1982 1983 1984 1985 1986 1987 1988	7 7 7 7 7 7 7 7 7 7 7 7 7 7 7 7 7 7 7	185,507 209,392 233,659 262,256 285,872 290,442 365,007 368,657 398,939 373,858 377,206 382,317 381,322 375,514 461,075 458,934 499,926 489,853 202,173 385,775 384,111 404,596 389,508 425,628 479,415 438,397 468,544	26,501 29,913 33,380 37,465 40,839 41,492 52,144 52,665 56,991 53,408 53,887 54,475 53,645 57,634 57,367 62,491 61,232 50,543 48,222 48,014 50,575 48,689 53,229 59,927 54,800 58,568	

11,917,035

47,668

Totals

250

INDIVIDUAL RECORDS

SERVIC		IS
Сагеег	16	Elvin Bethea (1968-83)
Curcu	12	
	12	Gregg Bingham (1973-84)
		Mike Munchak (1982-93)
	11	Zeke Moore (1967-77)
		Ken Burrough (1971-81)
	10	Bruce Matthews (1983-93)
Active	12	Mike Munchak (1982-93)
		(Regular Season Only)
Career	210	Elvin Bethea (1968-83)
	173	Gregg Bingham (1973-84)
	168	Bruce Matthews (1983-93)
	159	Mike Munchak (1982-93)
	147	Robert Brazile (1975-84)
Active	168	Bruce Matthews (1983-93)
Most C	onsec	cutive Games Played (Regular Season Only)
	147	Robert Brazile (1975-84)
	135	Elvin Bethea (1968-77)
	134	Gregg Bingham (1973-81)
Active	104	Bruce Matthews (1983-93)
Most C	onsec	cutive Starts (Regular Season Only)
	147	Robert Brazile (1975-84)
	135	Elvin Bethea (1968-77)
	134	Gregg Bingham (1973-81)
Active	101	Bruce Matthews (1983-93)
SCORI	NG	
Most To	otal P	oints
Career	596	George Blanda (1960-66) 4 TD, 299 PAT, 91 FG
	548	Tony Zendejas (1985-90) 197 PAT, 117 FG
	438	Earl Campbell (1978-84) 73 TD
	392	Toni Fritsch (1977-81) 149 PAT, 81 FG
	330	Skip Butler (1972-77) 120 PAT, 70 FG
Season	126	Al Del Greco (1993) 39 PAT, 29 FG
	115	George Blanda (1960) 4 TD, 46 PAT, 15 FG
		Tony Zendejas (1989) 40 PAT, 25 FG
	114	Earl Campbell (1979) 19 TD
		Tony Zendejas (1988) 48 PAT, 22 FG
Game	30	Billy Cannon (12/10/61 vs. N.Y. Titans) 5 TD
dunic	26	George Blanda (9/18/60 vs. L.A. Chargers) 3 TD, 5
		PAT, 1 FG
Most To	otal P	oints—Rookie
	92	Tony Zendejas (1985) 29 PAT, 21 FG
	86	Roy Gerela (1969) 29 PAT, 19 FG
	72	Bill Groman (1960) 12 TD
Most S		is, 100 or More Points
1-1036 0	2	George Blanda (1960, 1961)
	_	Tony Zendejas (1988, 1989)
		Al Del Greco (1992, 1993)
Most C	onee	cutive Games Scoring Points
riost C	40	George Blanda (1960-63)
	39	Al Del Greco (1991-93)
Most To		
Career	73	Earl Campbell (1978-84)
Careci	51	
	48	Charles Hennigan (1960-66)
		Kenny Burrough (1971-81) Drew Hill (1985-91)
	47	
_	46	Emest Givins (1986-93)
Season	19	Earl Campbell (1979)
_	18	Bill Groman (1961)
Game	. 5	Billy Cannon (12/10/61 vs. N.Y. Titans)
Most C		cutive Games Scoring TD
	8	Bill Groman (1961)
	5	Hoyle Granger (1967)
Mact F	1014 C	Earl Campbell (1979)
Most F		
Career	117	Tony Zendejas (1985-90)
	91	George Blanda (1960-66)
	81	Toni Fritsch (1977-81)
	70	Skip Butler (1972-77)
	60	Al Del Greco (1991-93)

```
Season
           29
                   Al Del Greco (1993)
           25
                   Tony Zendejas (1989)
           22
                   Tony Zendejas (1986, 1988)
Game
            6
                   Skip Butler (10/12/75 vs. Cleveland)
Longest Field Goal
           55
                   George Blanda (12/3/61 vs. San Diego)
           54
                   George Blanda (11/12/62 vs. Oakland)
                   Skip Butler (9/19/76 vs. Buffalo)
                   Al Del Greco (9/20/92 vs. Kansas City)
Most Field Goal Attempts
                   George Blanda (1960-66)
Сагеег
          189
          163
                   Tony Zendejas (1985-90)
          121
                   Skip Butler (1972-77)
          105
                   Toni Fritsch (1977-81)
           74
                   Al Del Greco (1991-93)
           40
                   Roy Gerela (1969)
Season
           37
                   Tony Zendejas (1989)
           34
                   George Blanda (1960)
                   Tony Zendejas (1988)
                   Al Del Greco (1993)
            6
                   George Blanda (9/14/63 vs. Denver)
Game
                   Skip Butler (10/12/75 vs. Cleveland)
                   Al Del Greco (12/5/93 vs. Atlanta)
Most Consecutive Field Goals
           11
                   Florian Kempf (1983)
Most Consecutive Games With Field Goal
                   George Blanda (1964-65)
                   George Blanda (1966)
Highest Field Goal Pct.
                   Al Del Greco (1991-93) 60 of 74
Career
         81.1
(Min.
         77.1
                   Toni Fritsch (1977-81) 81 of 105
50 att.)
         71.8
                   Tony Zendejas (1985-90) 117 of 163
                   Skip Butler (1972-77) 70 of 121
Roy Gerela (1969-70) 37 of 72
         57.9
         51.4
Season
         85.3
                   Al Del Greco (1993) 29 of 34
(Min.
         85.0
                   Florian Kempf (1983) 17 of 20
                   Toni Fritsch (1979) 21 of 25
20 att.)
         84.0
Most Extra Points
Career
          299
                   George Blanda (1960-66)
          197
                   Tony Zendejas (1985-90)
          149
                   Toni Fritsch (1977-81)
          120
                   Skip Butler (1972-77)
           96
                   Al Del Greco (1991-93)
           64
Season
                   George Blanda (1961)
           48
                   George Blanda (1962)
                   Tony Zendejas (1988)
Game
            8
                   George Blanda (10/14/62 vs. N.Y. Titans)
            7
                   George Blanda (11/5/61 vs. Denver)
                   George Blanda (11/19/61 vs. N.Y. Titans)
                   George Blanda (12/22/63 vs. Oakland)
                   Teddy Garcia (12/9/90 vs. Cleveland)
Most Consecutive PATs
           76
                   Al Del Greco (1991-93)
           75
                   Skip Butler (1972-76)
           64
                   George Blanda (1961-62)
           63
                   George Blanda (1960-61)
MISCELLANEOUS SCORING
Most Fumbles Recovered for TD
            3
Career
                   Doug Cline (1960-66)
            2
                   Johnny Peacock (1969-70)
                   Robert Lyles (1984-90)
                   Ray Childress (1985-93)
                   Cris Dishman (1988-93)
Season
            2
                   Doug Cline (1961)
Game
            1
                   33 times, last by Ray Childress (12/5/93 vs. Atlanta)
Longest Fumble Return for TD
                   C.L. Whittington (10/3/76 vs. New Orleans)
Game
           96
           93
                   Robert Lyles (10/19/86 vs. Cincinnati)
Blocked Punts Returned for TD
Career
            2
                   Cris Dishman (1988-93)
Game
            1
                   10 times, last by Bubba McDowell (10/6/91
                   vs. Denver)
Blocked Flelds Goal Returned for TD
Game
            1
                   Mark Johnston, 62 yards (11/26/61 vs. Denver)
```

		Tony Banfield, 50 yards (12/9/62 vs. Oakland)
		Ken Houston, 71 yards (10/15/67 vs. N.Y. Jets)
Most S	afeties	, , (,,,,,,
Career	2	Elvin Bethea (1968-83)
		James Young (1977-79)
Game	1	23 times, last was team safety (11/7/93 vs. Seattle,
		QB Rick Mirer grounded ball in end zone)
RUSH		
	ards Ru	
Career	8574 3514	Earl Campbell (1978-84)
	3426	Hoyle Granger (1966-70, 72) Mike Rozier (1985-90)
	3322	Lorenzo White (1988-93)
	3288	Charles Tolar (1960-66)
Season	1934	Earl Campbell (1980)
	1697	Earl Campbell (1979)
	1450	Earl Campbell (1978)
Game	216	Billy Cannon (12/10/61 vs. N.Y. Titans)
	206	Earl Campbell (11/16/80 vs. Chicago)
		Attempts
Career	1979	Earl Campbell (1978-84)
	910	Mike Rozier (1985-90)
	908 809	Charles Tolar (1960-66)
	773	Lorenzo White (1988-93) Hoyle Granger (1966-70, 72)
Season	373	Earl Campbell (1980)
Occason	368	Earl Campbell (1979)
	361	Earl Campbell (1981)
Game	39	Earl Campbell (10/11/81 vs. Seattle)
	38	Earl Campbell (10/12/80 vs. Denver)
	37	Earl Campbell (10/4/81 vs. Cincinnati)
		wns Rushing
Career	73	Earl Campbell (1978-84)
	27 26	Mike Rozier (1985-90)
	20	Lorenzo White (1988-93) Allen Pinkett (1986-91)
	20	Charles Tolar (1960-66)
Season	19	Earl Campbell (1979)
	13	Earl Campbell (1978, 1980)
Game	4	Earl Campbell (11/20/78 vs. Miami)
		Lorenzo White (12/9/90 vs. Cleveland)
Most C		tive Games Touchdowns Rushing
	5	Earl Campbell (1979)
	4	Earl Campbell (1981)
		Alonzo Highsmith (1989)
	3	Gary Brown (1993) Robert Holmes (1971)
	,	Willie Rodgers (1974)
		Earl Campbell (1980, 1981)
		Allen Pinkett (1991)
		Lorenzo White (1992)
Best R		Average
Сагеег	4.56	Hoyle Granger (1966-70, 1972)
(Min.	4.33	Earl Campbell (1978-84)
1500 yd.	4.12	Allen Pinkett (1986-91) Billy Cannon (1960-63)
	4.11	Lorenzo White (1988-93)
Season	5.21	Sid Blanks (1964)
0000011	5.18	Earl Campbell (1980)
	5.14	Gary Brown (1993)
	5.05	Hoyle Granger (1967)
Longes		ng Plays
	91t	Sid Blanks (12/13/64 vs. N.Y. Jets)
	81t	Earl Campbell (11/20/78 vs. Miami)
	80 77	Larry Moriarty (9/11/83 vs. Raiders)
Most V		Rob Carpenter (11/27/77 vs. Kansas City) shing (Rookie Season)
. wot I	1450	Earl Campbell (1978)
	756	Sid Blanks (1964)
	652	Rob Carpenter (1977)
	648	Don Hardeman (1975)
Most S		, 1000 Yards
	5	Earl Campbell (1978-81, 1983)
	1	Five players, last by Gary Brown (1993)
		283

_		d Games
Career	39 11	Earl Campbell (1978-84) Hoyle Granger (1966-70, 1972)
	8	Mike Rozier (1985-90)
Season	11	Earl Campbell (1979)
	10	Earl Campbell (1980)
	7	Hoyle Granger (1967)
		Earl Campbell (1978, 1983)
	00-Yar 4	d Games
Season Most C	-	Earl Campbell (1980) Itive 100-Yard Games
1-1001 0	7	Earl Campbell (1979)
	6	Earl Campbell (1980)
PASSE Mast B		Vando
Most P Career 3		Warren Moon (1984-93)
	19149	George Blanda (1960-66)
:	16846	Dan Pastorini (1971-79)
	5190	Ken Stabler (1980-81)
	5128	Pete Beathard (1967-69)
Season	4690 4689	Warren Moon (1991) Warren Moon (1990)
	3631	Warren Moon (1989)
	3489	Warren Moon (1986)
	3485	Warren Moon (1993)
Game	527	Warren Moon (12/16/90 vs. Kansas City)
	464	George Blanda (10/29/61 vs. Buffalo)
Career	'assing 4546	Attempts Warren Moon (1984-93)
Curcu	2784	George Blanda (1960-66)
	2767	Dan Pastonni (1971-79)
	824	Pete Beathard (1967-69)
c	739	Ken Stabler (1980-81)
Season	655 584	Warren Moon (1991) Warren Moon (1990)
	520	Warren Moon (1993)
	505	George Blanda (1964)
	488	Warren Moon (1986)
Game	68	George Blanda (11/1/64 vs. Buffalo)
Mast D	60	George Blanda (11/7/65 vs. N.Y. Jets)
Career	2632	Completed Warren Moon (1984-93)
	1426	Dan Pastorini (1971-79)
	1347	George Blanda (1960-66)
	458	Ken Stabler (1980-81)
Season	379 404	Pete Beathard (1967-69) Warren Moon (1991)
Season	362	Warren Moon (1990)
	303	Warren Moon (1993)
	293	Ken Stabler (1980)
_	280	Warren Moon (1989)
Game	41	Warren Moon (11/10/91 vs. Dallas)
	37 36	George Blanda (11/1/64 vs. Buffalo) Warren Moon (11/7/93 vs. Seattle)
	35	Warren Moon (10/13/91 vs. N.Y. Jets)
Most T	ouchd	own Passes
Career	196	Warren Moon (1984-93)
	165 96	George Blanda (1960-66)
Season	36	Dan Pastorini (1971-79) George Blanda (1961)
0000077	33	Warren Moon (1990)
	27	George Blanda (1962)
_	24	George Blanda (1960, 1963)
Game	7 6	George Blanda (11/19/61 vs. N.Y. Titans) George Blanda (10/14/62 vs. N.Y. Titans)
Most C		itive Games With TD Pass
	21	Warren Moon (1990-91)
	17	Warren Moon (1992-93)
	14	George Blanda (1964-65)
Most P Career	asses . 189	Had Intercepted George Blanda (1960-66)
Calcei	166	Warren Moon (1984-93)
	139	Dan Pastorini (1971-79)
Season	42	George Blanda (1962)

	28	Ken Stabler (1980)
	26	Warren Moon (1986)
Game	6	George Blanda (9/9/62 vs. Buffalo)
Most C	ensec	George Blanda (11/14/65 vs. Denver) utive Attempts Without Interception
	130	Warren Moon (1984)
Longe		sing Plays
	98t	Jacky Lee to Willard Dewveall (1/25/62 vs. San Diego)
	95t	George Blanda to Dick Compton
	92t	(12/5/65 vs. Buffalo)
	921	Jacky Lee to Bill Groman (11/20/60 vs. Denver)
		sing Percentage
Career	60.2 59.0	Ken Stabler (1980-81)
(Min. 400	57.9	Cody Carlson (1987-93) Warren Moon (1984-93)
attempt		Oliver Luck (1982-86)
0	54.8	Gifford Nielsen (1978-83)
Season	65.6 64.7	Cody Carlson (1992) Warren Moon (1992)
	64.5	Ken Stabler (1980)
	62.0	Warren Moon (1990)
	61.7	Warren Moon (1991)
Most 3	00-Ya	rd Games
Career	38	Warren Moon (1984-93)
Connon	15	George Blanda (1960-66)
Season	9 6	Warren Moon (1990) Warren Moon (1991)
Most 4		rd Games
Career	4	Warren Moon (1984-93)
Season Most C	2 Consec	Warren Moon (1991) utive 300-Yard Games
Season	4	Warren Moon (1990)
PASS Most R		
Career	506	Ernest Givins (1986-93)
	480	Drew Hill (1985-1991)
	410 408	Charles Hennigan (1960-66) Ken Burrough (1971-81)
	386	Haywood Jeffires (1987-1993)
Season	101	Charles Hennigan (1964)
	100	Haywood Jeffires (1991)
	90	Drew Hill (1991) Haywood Jeffires (1992)
	83	Tim Smith (1983)
	82	Charles Hennigan (1961)
Game	13	Curtis Duncan (1992) Charles Hennigan (10/13/61 vs. Boston)
Game	15	Haywood Jeffires (10/13/91 vs. N.Y. Jets)
	12	Sid Blanks (9/12/64 vs. San Diego)
		Charles Hennigan (11/1/64 vs. Buffalo)
Most C	onsec	Charles Hennigan (11/29/64 vs. Boston) utive Games With Reception
	82	Ernest Givins (1988-93)
	76	Drew Hill (1986-91)
	53 52	Haywood Jeffires (1990-92) Ken Burrough (1973-77)
Most Y		teceiving
Career	7477	Drew Hill (1985-1991)
	7414 6907	Ernest Givins (1986-93) Ken Burrough (1971-81)
	6823	Charles Hennigan (1960-66)
	4652	Haywood Jeffires (1987-93)
Season	1746 1561	Charles Hennigan (1961) Charles Hennigan (1964)
Game	272	Charles Hennigan (1904) Charles Hennigan (10/13/61 vs. Boston)
	245	Haywood Jeffires (12/16/90 vs. Kansas City)
	232 210	Charles Hennigan (10/29/61 vs. Buffalo)
Most T		Drew Hill (12/22/85 vs. Indianapolis) lowns Receiving
Career	51	Charles Hennigan (1960-66)
	47	Ken Burrough (1971-81)

		Drew Hill (1985-91)
	45	Ernest Givins (1986-93)
Season	17	Bill Groman (1961)
	12	Bill Groman (1960)
		Charles Hennigan (1961)
Game	3	Charles Frazier (1966) 13 times, last by Haywood Jeffires (11/14/93 vs.
Garne	3	Cincinnati)
Most C	onsecu	tive Games Catching TD Pass
	8	Bill Groman (1961)
	4	Bill Groman (1960)
		Charles Hennigan (1961) Dave Casper (1982)
Most S	esenne	, 50 or More Receptions
1-1036 0	8	Ernest Givins (1986-93)
	6	Drew Hill (1985-86, 1988-91)
	5	Charles Hennigan (1961-64)
	4	Haywood Jeffires (1990-93)
	3 2	Curtis Duncan (1990-92) Bill Groman (1960-61)
	2	Tim Smith (1983-84)
Most 1	00-Yard	I Games
Career	26	Charles Hennigan (1960-66)
	24	Drew Hill (1985-1991)
	18	Ernest Givins (1986-93)
Season	9	Charles Hennigan (1964)
PUNTI	NG	
Most P		
Career	519	Jim Norton (1960-68)
	429	Cliff Parsley (1977-82)
	316 310	Dan Pastorini (1971-79) Greg Montgomery (1988-93)
Season	93	Cliff Parsley (1979)
Ccason	91	Cliff Parsley (1978)
Game	10	Jim Norton (10/20/63 vs. Buffalo)
		Dan Pastorini (10/15/72 vs. Pittsburgh)
		Dan Pastorini (10/3/76 vs. New Orleans)
		Le Roy Clark (12/11/76 vs. Pittsburgh) John James (10/30/83 vs. Cleveland, 9/2/84 vs.
Highes	t Punti	Raiders, 11/11/84 vs. Kansas City) ng Average
Career	43.6	ng Average Greg Montgomery (1988-93)
Career (Min.	43.6 42.3	ng Average
Career (Min. 100 pur	43.6 42.3 ats)	ng Average Greg Montgomery (1988-93) Jim Norton (1960-68)
Career (Min.	43.6 42.3 its) 46.9	ng Average Greg Montgomery (1988-93) Jim Norton (1960-68) Greg Montgomery (1992)
Career (Min. 100 pur	43.6 42.3 ats)	ng Average Greg Montgomery (1988-93) Jim Norton (1960-68) Greg Montgomery (1992) Greg Montgomery (1993)
Career (Min. 100 pur	43.6 42.3 ats) 46.9 45.6	ng Average Greg Montgomery (1988-93) Jim Norton (1960-68) Greg Montgomery (1992)
Career (Min. 100 pun Season	43.6 42.3 ats) 46.9 45.6 45.0 44.2 59.2	ring Average Greg Montgomery (1988-93) Jim Norton (1960-68) Greg Montgomery (1992) Greg Montgomery (1993) Greg Montgomery (1990) Jim Norton (1965) Greg Montgomery (12/27/92 vs. Buffalo)
Career (Min. 100 pun Season	43.6 42.3 its) 46.9 45.6 45.0 44.2 59.2 st Punt	Greg Montgomery (1988-93) Jim Norton (1960-68) Greg Montgomery (1992) Greg Montgomery (1993) Greg Montgomery (1990) Jim Norton (1965) Greg Montgomery (12/27/92 vs. Buffalo)
Career (Min. 100 pun Season	43.6 42.3 45.9 45.6 45.0 44.2 59.2 st Punt :	Greg Montgomery (1988-93) Jim Norton (1960-68) Greg Montgomery (1992) Greg Montgomery (1993) Greg Montgomery (1990) Jim Norton (1965) Greg Montgomery (12/27/92 vs. Buffalo) Jim Norton (11/22/64 vs. Kansas City)
Career (Min. 100 pun Season	43.6 42.3 its) 46.9 45.6 45.0 44.2 59.2 st Punt	Greg Montgomery (1988-93) Jim Norton (1960-68) Greg Montgomery (1992) Greg Montgomery (1993) Greg Montgomery (1990) Jim Norton (1965) Greg Montgomery (12/27/92 vs. Buffalo)
Career (Min. 100 pun Season	43.6 42.3 ts) 46.9 45.6 45.0 44.2 59.2 st Punts 79 77	ring Average Greg Montgomery (1988-93) Jim Norton (1960-68) Greg Montgomery (1992) Greg Montgomery (1993) Greg Montgomery (1990) Jim Norton (1965) Greg Montgomery (12/27/92 vs. Buffalo) Jim Norton (11/22/64 vs. Kansas City) Greg Montgomery (9/19/93 vs. San Diego)
Career (Min. 100 pun Season Game Longer	43.6 42.3 its) 46.9 45.6 45.0 44.2 59.2 st Punte 79 77 74	Greg Montgomery (1988-93) Jim Norton (1960-68) Greg Montgomery (1992) Greg Montgomery (1993) Greg Montgomery (1990) Jim Norton (1965) Greg Montgomery (12/27/92 vs. Buffalo) Jim Norton (11/22/64 vs. Kansas City) Greg Montgomery (9/19/93 vs. San Diego) Dan Pastorini (10/24/76 vs. Cincinnati)
Career (Min. 100 pur Season Game Longer PUNT Most P	43.6 42.3 its) 46.9 45.6 45.0 44.2 59.2 st Punt 79 77 74 RETUR i	Greg Montgomery (1988-93) Jim Norton (1960-68) Greg Montgomery (1992) Greg Montgomery (1993) Greg Montgomery (1990) Jim Norton (1965) Greg Montgomery (12/27/92 vs. Buffalo) Jim Norton (11/22/64 vs. Kansas City) Greg Montgomery (9/19/93 vs. San Diego) Dan Pastorini (10/24/76 vs. Cincinnati)
Career (Min. 100 pun Season Game Longer	43.6 42.3 its) 46.9 45.6 45.0 44.2 59.2 st Punt 79 77 74 RETUR 155	Greg Montgomery (1988-93) Jim Norton (1960-68) Greg Montgomery (1992) Greg Montgomery (1993) Greg Montgomery (1990) Jim Norton (1965) Greg Montgomery (12/27/92 vs. Buffalo) Jim Norton (11/22/64 vs. Kansas City) Greg Montgomery (9/19/93 vs. San Diego) Dan Pastorini (10/24/76 vs. Cincinnati) NS turns Billy Johnson (1974-80)
Career (Min. 100 pur Season Game Longer PUNT Most P	43.6 42.3 tts) 46.9 45.6 45.0 44.2 59.2 st Punts 79 77 74 RETUR 155 151	Greg Montgomery (1988-93) Jim Norton (1960-68) Greg Montgomery (1992) Greg Montgomery (1993) Greg Montgomery (1990) Jim Norton (1965) Greg Montgomery (12/27/92 vs. Buffalo) Jim Norton (11/22/64 vs. Kansas City) Greg Montgomery (9/19/93 vs. San Diego) Dan Pastorini (10/24/76 vs. Cincinnati) NS Lurns Billy Johnson (1974-80) Carl Roaches (1980-84)
Career (Min. 100 pur Season Game Longer PUNT Most P	43.6 42.3 its) 46.9 45.6 45.0 44.2 59.2 st Punt 79 77 74 RETUR 155	Greg Montgomery (1988-93) Jim Norton (1960-68) Greg Montgomery (1992) Greg Montgomery (1993) Greg Montgomery (1990) Jim Norton (1965) Greg Montgomery (12/27/92 vs. Buffalo) Jim Norton (11/22/64 vs. Kansas City) Greg Montgomery (9/19/93 vs. San Diego) Dan Pastorini (10/24/76 vs. Cincinnati) NS turns Billy Johnson (1974-80)
Career (Min. 100 pur Season Game Longer PUNT Most P Career	43.6 42.3 its) 46.9 45.6 45.0 44.2 59.2 59.2 77 74 RETUR 155 151 104 47 41	Greg Montgomery (1988-93) Jim Norton (1960-68) Greg Montgomery (1992) Greg Montgomery (1993) Greg Montgomery (1990) Jim Norton (1965) Greg Montgomery (12/27/92 vs. Buffalo) Jim Norton (11/22/64 vs. Kansas City) Greg Montgomery (9/19/93 vs. San Diego) Dan Pastorini (10/24/76 vs. Cincinnati) NS Burns Billy Johnson (1974-80) Carl Roaches (1980-84) Willie Drewrey (1985-88, 1993) Carl Roaches (1980) Willie Drewrey (1993)
Career (Min. 100 pur Season Game Longer PUNT Most P Career	43.6 42.3 tts) 46.9 45.6 45.0 44.2 59.2 st Punte 79 77 74 RETURI 155 151 104 47 41 40	Greg Montgomery (1988-93) Jim Norton (1960-68) Greg Montgomery (1992) Greg Montgomery (1993) Greg Montgomery (1990) Jim Norton (1965) Greg Montgomery (12/27/92 vs. Buffalo) Jim Norton (11/22/64 vs. Kansas City) Greg Montgomery (9/19/93 vs. San Diego) Dan Pastorini (10/24/76 vs. Cincinnati) NS Burns Billy Johnson (1974-80) Carl Roaches (1980-84) Willie Drewrey (1985-88, 1993) Carl Roaches (1980) Willie Drewrey (1993) Billy Johnson (1975)
Career (Min. 100 pur Season Game Longer PUNT Most P Career	43.6 42.3 its) 46.9 45.6 45.0 44.2 59.2 st Punt: 79 77 74 RETUR! 155 151 104 47 41 40 39	Greg Montgomery (1988-93) Jim Norton (1960-68) Greg Montgomery (1992) Greg Montgomery (1993) Greg Montgomery (1990) Jim Norton (1965) Greg Montgomery (12/27/92 vs. Buffalo) Jim Norton (11/22/64 vs. Kansas City) Greg Montgomery (9/19/93 vs. San Diego) Dan Pastorini (10/24/76 vs. Cincinnati) NS Lurns Billy Johnson (1974-80) Carl Roaches (1980-84) Willie Drewrey (1985-88, 1993) Carl Roaches (1980) Willie Drewrey (1993) Billy Johnson (1975) Carl Roaches (1981)
Career (Min. 100 pur Season Game Longer PUNT Most F Career Season	43.6 42.3 tts) 46.9 45.6 45.0 44.2 59.2 59.2 79 77 74 RETUR! 155 151 104 47 41 40 39 38	Greg Montgomery (1988-93) Jim Norton (1960-68) Greg Montgomery (1992) Greg Montgomery (1993) Greg Montgomery (1990) Jim Norton (1965) Greg Montgomery (12/27/92 vs. Buffalo) Jim Norton (11/22/64 vs. Kansas City) Greg Montgomery (9/19/93 vs. San Diego) Dan Pastorini (10/24/76 vs. Cincinnati) NS Burns Billy Johnson (1974-80) Carl Roaches (1980-84) Willie Drewrey (1985-88, 1993) Carl Roaches (1980) Willie Drewrey (1993) Billy Johnson (1975) Carl Roaches (1981) Billy Johnson (1976)
Career (Min. 100 pur Season Game Longer PUNT Most P Career	43.6 42.3 its) 46.9 45.6 45.0 44.2 59.2 st Punt: 79 77 74 RETUR! 155 151 104 47 41 40 39	Greg Montgomery (1988-93) Jim Norton (1960-68) Greg Montgomery (1992) Greg Montgomery (1993) Greg Montgomery (1990) Jim Norton (1965) Greg Montgomery (12/27/92 vs. Buffalo) Jim Norton (11/22/64 vs. Kansas City) Greg Montgomery (9/19/93 vs. San Diego) Dan Pastorini (10/24/76 vs. Cincinnati) NS Lurns Billy Johnson (1974-80) Carl Roaches (1980-84) Willie Drewrey (1985-88, 1993) Carl Roaches (1980) Willie Drewrey (1993) Billy Johnson (1975) Carl Roaches (1981)
Career (Min. 100 pun Season Game Longer PUNT : Most P Career Season Game	43.6 42.3 ts.) 46.9 45.6 45.0 44.2 59.2 st Punts 79 77 74 RETURI 155 151 104 47 41 40 39 38 7	Greg Montgomery (1988-93) Jim Norton (1960-68) Greg Montgomery (1992) Greg Montgomery (1993) Greg Montgomery (1990) Jim Norton (1965) Greg Montgomery (12/27/92 vs. Buffalo) Jim Norton (1965) Greg Montgomery (12/27/92 vs. Buffalo) Jim Norton (11/22/64 vs. Kansas City) Greg Montgomery (9/19/93 vs. San Diego) Dan Pastorini (10/24/76 vs. Cincinnati) NS Billy Johnson (1974-80) Carl Roaches (1980-84) Willie Drewrey (1985-88, 1993) Carl Roaches (1980) Willie Drewrey (1993) Billy Johnson (1975) Carl Roaches (1981) Billy Johnson (1976) Silly Johnson (1976) Billy Johnson (1976) Silly Johnson (1976) Billy Johnson (1976) Silly Johnson (1976)
Career (Min. 100 pun Season Game Longer PUNT: Most P Career Season	43.6 42.3 tts) 46.9 45.6 45.0 44.2 59.2 st Punt : 79 77 74 RETUR ! 155 151 104 47 41 40 39 38 7	Greg Montgomery (1988-93) Jim Norton (1960-68) Greg Montgomery (1992) Greg Montgomery (1993) Greg Montgomery (1990) Jim Norton (1965) Greg Montgomery (12/27/92 vs. Buffalo) Jim Norton (11/22/64 vs. Kansas City) Greg Montgomery (9/19/93 vs. San Diego) Dan Pastorini (10/24/76 vs. Cincinnati) NS Lurns Billy Johnson (1974-80) Carl Roaches (1980-84) Willie Drewrey (1985-88, 1993) Carl Roaches (1980) Willie Drewrey (1993) Billy Johnson (1975) Carl Roaches (1981) Billy Johnson (1976) Billy Johnson (1976) Billy Johnson (9/12/76 vs. Tampa Bay) Willie Drewrey (11/28/86 vs. Indianapolis) Int Returns Billy Johnson (1974-80)
Career (Min. 100 pun Season Game Longer PUNT : Most P Career Season Game	43.6 42.3 tts) 46.9 45.6 45.0 44.2 59.2 59.2 77 74 RETURI 155 151 104 47 41 40 39 38 7	Greg Montgomery (1988-93) Jim Norton (1960-68) Greg Montgomery (1992) Greg Montgomery (1993) Greg Montgomery (1990) Jim Norton (1965) Greg Montgomery (12/27/92 vs. Buffalo) Jim Norton (11/22/64 vs. Kansas City) Greg Montgomery (9/19/93 vs. San Diego) Dan Pastorini (10/24/76 vs. Cincinnati) N8 turns Billy Johnson (1974-80) Carl Roaches (1980-84) Willie Drewrey (1985-88, 1993) Carl Roaches (1980) Willie Drewrey (1993) Billy Johnson (1975) Carl Roaches (1981) Billy Johnson (1976) Billy Johnson (9/12/76 vs. Tampa Bay) Willie Drewrey (11/28/86 vs. Indianapolis) unt Returns Billy Johnson (1974-80) Carl Roaches (1980-84)
Career (Min. 100 pun Season Game Longer PUNT : Most P Career Season Game	43.6 42.3 its) 46.9 45.6 45.0 44.2 59.2 59.2 77 74 RETUR 155 151 104 47 41 40 39 38 7 7 Cards Pu 2040 1095 771	Greg Montgomery (1988-93) Jim Norton (1960-68) Greg Montgomery (1992) Greg Montgomery (1993) Greg Montgomery (1990) Jim Norton (1965) Greg Montgomery (12/27/92 vs. Buffalo) Jim Norton (11/22/64 vs. Kansas City) Greg Montgomery (9/19/93 vs. San Diego) Dan Pastorini (10/24/76 vs. Cincinnati) NS Eturns Billy Johnson (1974-80) Carl Roaches (1980-84) Willie Drewrey (1985-88, 1993) Carl Roaches (1980) Willie Drewrey (1993) Billy Johnson (1975) Carl Roaches (1981) Billy Johnson (9/12/76 vs. Tampa Bay) Willie Drewrey (11/28/86 vs. Indianapolis) Int Returns Billy Johnson (1974-80) Carl Roaches (1980-84) Willie Drewrey (1985-88, 1993)
Career (Min. 100 pun Season Game Longer PUNT : Most P Career Season Game	43.6 42.3 tts) 46.9 45.6 45.0 44.2 59.2 59.2 77 74 RETURI 155 151 104 47 41 40 39 38 7	Greg Montgomery (1988-93) Jim Norton (1960-68) Greg Montgomery (1992) Greg Montgomery (1993) Greg Montgomery (1990) Jim Norton (1965) Greg Montgomery (12/27/92 vs. Buffalo) Jim Norton (11/22/64 vs. Kansas City) Greg Montgomery (9/19/93 vs. San Diego) Dan Pastorini (10/24/76 vs. Cincinnati) N8 turns Billy Johnson (1974-80) Carl Roaches (1980-84) Willie Drewrey (1985-88, 1993) Carl Roaches (1980) Willie Drewrey (1993) Billy Johnson (1975) Carl Roaches (1981) Billy Johnson (1976) Billy Johnson (9/12/76 vs. Tampa Bay) Willie Drewrey (11/28/86 vs. Indianapolis) unt Returns Billy Johnson (1974-80) Carl Roaches (1980-84)
Career (Min. 100 pur Season Game Longer PUNT: Most F Career Season Game	43.6 42.3 tts) 46.9 45.6 45.0 44.2 59.2 79 77 74 RETURI 155 151 104 47 41 40 39 38 7 7 'ards Pt 2040 1095 771 695 612 539	Greg Montgomery (1988-93) Jim Norton (1960-68) Greg Montgomery (1992) Greg Montgomery (1993) Greg Montgomery (1990) Jim Norton (1965) Greg Montgomery (12/27/92 vs. Buffalo) Jim Norton (11/22/64 vs. Kansas City) Greg Montgomery (9/19/93 vs. San Diego) Dan Pastorini (10/24/76 vs. Cincinnati) NS Burns Billy Johnson (1974-80) Carl Roaches (1980-84) Willie Drewrey (1985-88, 1993) Carl Roaches (1980) Willie Drewrey (1985) Billy Johnson (1975) Carl Roaches (1981) Billy Johnson (1976) Billy Johnson (1974-80) Carl Roaches (1980-84) Willie Drewrey (1985-88, 1993) Billy Johnson (1974-80) Carl Roaches (1980-84) Willie Drewrey (1985-88, 1993) Bobby Jancik (1962-67) Billy Johnson (1975) Billy Johnson (1977)
Career (Min. 100 pun Season Game Longer PUNT: Most P Career Season Game Most Y Career	43.6 42.3 tts) 46.9 45.6 45.0 44.2 59.2 59.2 77 74 RETUR 155 151 104 47 41 40 39 38 7 Yards Pu 2040 1095 771 695 612	Greg Montgomery (1988-93) Jim Norton (1960-68) Greg Montgomery (1992) Greg Montgomery (1993) Greg Montgomery (1990) Jim Norton (1965) Greg Montgomery (12/27/92 vs. Buffalo) Jim Norton (11/22/64 vs. Kansas City) Greg Montgomery (9/19/93 vs. San Diego) Dan Pastorini (10/24/76 vs. Cincinnati) NS Lurns Billy Johnson (1974-80) Carl Roaches (1980-84) Willie Drewrey (1985-88, 1993) Carl Roaches (1980) Willie Drewrey (1993) Billy Johnson (1975) Carl Roaches (1981) Billy Johnson (1976) Billy Johnson (9/12/76 vs. Tampa Bay) Willie Drewrey (11/28/86 vs. Indianapolis) INT Returns Billy Johnson (1974-80) Carl Roaches (1980-84) Willie Drewrey (1985-88, 1993) Bobby Jancik (1962-67) Billy Johnson (1975)

	104	Billy Johnson (9/22/74 vs. Cleveland)
Most 1		owns Punt Returns
Career	5	Billy Johnson (1974-80)
Season	3	Billy Johnson (1975)
Game	1	8 times, last time Billy Johnson (12/11/77 vs. Cleveland)
Career	13.2	Punt Returns Billy Johnson (1974-80)
Season	15.4	Billy Johnson (1977)
		Returns
	87t	Billy Johnson (10/16/77 vs. Cleveland)
	83t	Billy Johnson (11/16/75 vs. Miami)
RICKO	FF RE	TIDNE
		Returns
Career	158	Bobby Jancik (1962-67)
	150	Carl Roaches (1980-84)
	121	Billy Johnson (1974-80)
Season	45	Bobby Jancik (1963)
_	38	Jerry LeVias (1969)
Game	8	Bobby Jancik (12/8/63 vs. Boston)
Most I	rial-er i	Bobby Jancik (12/22/63 vs. Oakland) Return Yards
Career	4185	Bobby Jancik (1962-67)
Guicei	3276	Carl Roaches (1980-84)
	2902	Billy Johnson (1974-80)
Season	1317	Bobby Jancik (1963)
	940	Jerry LeVias (1969)
Game	240	Bobby Jancik (12/22/63 vs. Oakland)
M 4 7	221	Bobby Jancik (12/8/63 vs. Boston)
Career	. оисла с	wns Kickoff Returns Billy Johnson (1974-80)
Career	2	Carl Roaches (1980-84)
Season a	and 1	12 times, last by Lorenzo White (12/4/88 vs.
Game (sa		Pittsburgh)
Best A	verage	Kickoff Returns
Career	26.5	Bobby Jancik (1962-67)
	24.0	Billy Johnson (1974-80)
Season	21.8 31.3	Carl Roaches (1980-84)
Jeason	30.3	Ken Hall (1960) Bobby Jancik (1962)
Longes		off Returns
•	104t	
	1041	Ken Hall (10/23/60 vs. N.Y. Titans)
	104t	Ren Hall (10/23/60 vs. N.Y. Titans) Bob Gresham (9/23/73 vs. Cincinnati)
	103t 97t	Bob Gresham (9/23/73 vs. Cincinnati) Carl Roaches (9/18/83 vs. Pittsburgh)
	103t 97t 96t	Bob Gresham (9/23/73 vs. Cincinnati) Carl Roaches (9/18/83 vs. Pittsburgh) Carl Roaches (10/4/81 vs. Cincinnati)
	103t 97t	Bob Gresham (9/23/73 vs. Cincinnati) Carl Roaches (9/18/83 vs. Pittsburgh)
INTER	103t 97t 96t 95t	Bob Gresham (9/23/73 vs. Cincinnati) Carl Roaches (9/18/83 vs. Pittsburgh) Carl Roaches (10/4/81 vs. Cincinnati) Willie Tullis (9/6/81 vs. Los Angeles Rams)
	103t 97t 96t 95t	Bob Gresham (9/23/73 vs. Cincinnati) Carl Roaches (9/18/83 vs. Pittsburgh) Carl Roaches (10/4/81 vs. Cincinnati) Willie Tullis (9/6/81 vs. Los Angeles Rams)
	103t 97t 96t 95t	Bob Gresham (9/23/73 vs. Cincinnati) Carl Roaches (9/18/83 vs. Pittsburgh) Carl Roaches (10/4/81 vs. Cincinnati) Willie Tullis (9/6/81 vs. Los Angeles Rams)
Most b	103t 97t 96t 95t CEPTIC atercep 45 30	Bob Gresham (9/23/73 vs. Cincinnati) Carl Roaches (9/18/83 vs. Pittsburgh) Carl Roaches (10/4/81 vs. Cincinnati) Willie Tullis (9/6/81 vs. Los Angeles Rams) PNS tions Jim Norton (1960-68) Freddy Glick (1961-66)
Most b	103t 97t 96t 95t CEPTIC otercep 45	Bob Gresham (9/23/73 vs. Cincinnati) Carl Roaches (9/18/83 vs. Pittsburgh) Carl Roaches (10/4/81 vs. Cincinnati) Willie Tullis (9/6/81 vs. Los Angeles Rams) PNS tions Jim Norton (1960-68) Freddy Click (1961-66) Tony Banfield (1960-65)
Most b	103t 97t 96t 95t CEPTIC ntercep 45 30 27	Bob Gresham (9/23/73 vs. Cincinnati) Carl Roaches (9/18/83 vs. Pittsburgh) Carl Roaches (10/4/81 vs. Cincinnati) Willie Tullis (9/6/81 vs. Los Angeles Rams) PNS tions Jim Norton (1960-68) Freddy Glick (1961-66) Tony Banfield (1960-65) W.K. Hicks (1964-69)
Most In Career	103t 97t 96t 95t CEPTIC atercep 45 30 27	Bob Gresham (9/23/73 vs. Cincinnati) Carl Roaches (9/18/83 vs. Pittsburgh) Carl Roaches (10/4/81 vs. Cincinnati) Willie Tullis (9/6/81 vs. Los Angeles Rams) PNS tions Jim Norton (1960-68) Freddy Glick (1961-66) Tony Banfield (1960-65) W.K. Hicks (1964-69) Mike Reinfeldt (1976-83)
Most b	103t 97t 96t 95t CEPTIC ntercep 45 30 27	Bob Gresham (9/23/73 vs. Cincinnati) Carl Roaches (9/18/83 vs. Pittsburgh) Carl Roaches (10/4/81 vs. Cincinnati) Willie Tullis (9/6/81 vs. Los Angeles Rams) PNS tions Jim Norton (1960-68) Freddy Glick (1961-66) Tony Banfield (1960-65) W.K. Hicks (1964-69) Mike Reinfeldt (1976-83) Freddy Glick (1963)
Most In Career	103t 97t 96t 95t CEPTIC atercep 45 30 27	Bob Gresham (9/23/73 vs. Cincinnati) Carl Roaches (9/18/83 vs. Pittsburgh) Carl Roaches (10/4/81 vs. Cincinnati) Willie Tullis (9/6/81 vs. Los Angeles Rams) PNS tions Jim Norton (1960-68) Freddy Glick (1961-66) Tony Banfield (1960-65) W.K. Hicks (1964-69) Mike Reinfeldt (1976-83) Freddy Glick (1963) Mike Reinfeldt (1979)
Most In Career	103t 97t 96t 95t CEPTIC ntercep 45 30 27 26 12	Bob Gresham (9/23/73 vs. Cincinnati) Carl Roaches (9/18/83 vs. Pittsburgh) Carl Roaches (10/4/81 vs. Cincinnati) Willie Tullis (9/6/81 vs. Los Angeles Rams) PNS tions Jim Norton (1960-68) Freddy Glick (1961-66) Tony Banfield (1960-65) W.K. Hicks (1964-69) Mike Reinfeldt (1976-83) Freddy Glick (1963)
Most In Career Season Game	103t 97t 96t 95t CEPTIO atercep 45 30 27 26 12	Bob Gresham (9/23/73 vs. Cincinnati) Carl Roaches (9/18/83 vs. Pittsburgh) Carl Roaches (10/4/81 vs. Cincinnati) Willie Tullis (9/6/81 vs. Los Angeles Rams) PNS tions Jim Norton (1960-68) Freddy Glick (1961-66) Tony Banfield (1960-65) W.K. Hicks (1964-69) Mike Reinfeldt (1976-83) Freddy Glick (1963) Mike Reinfeldt (1979) Miller Farr (1967) Six players, last by Marcus Robertson (11/21/93 vs. Cleveland)
Most In Career Season Game Most In	103t 97t 96t 95t CEPTIC otercep 45 30 27 26 12 10 3	Bob Gresham (9/23/73 vs. Cincinnati) Carl Roaches (9/18/83 vs. Pittsburgh) Carl Roaches (10/4/81 vs. Cincinnati) Willie Tullis (9/6/81 vs. Los Angeles Rams) PNS tions Jim Norton (1960-68) Freddy Glick (1961-66) Tony Banfield (1960-65) W.K. Hicks (1964-69) Mike Reinfeldt (1976-83) Freddy Glick (1963) Mike Reinfeldt (1979) Miller Farr (1967) Six players, last by Marcus Robertson (11/21/93 vs. Cleveland) tion Returns For Touchdown
Most In Career Season Game	103t 97t 96t 95t CEPTIC ntercep 45 30 27 26 12 10 3	Bob Gresham (9/23/73 vs. Cincinnati) Carl Roaches (9/18/83 vs. Pittsburgh) Carl Roaches (10/4/81 vs. Cincinnati) Willie Tullis (9/6/81 vs. Los Angeles Rams) PNS Ions Jim Norton (1960-68) Freddy Click (1961-66) Tony Banfield (1960-65) W.K. Hicks (1964-69) Mike Reinfeldt (1976-83) Freddy Glick (1963) Mike Reinfeldt (1979) Miller Farr (1967) Six players, last by Marcus Robertson (11/21/93 vs. Cleveland) tion Returns For Touchdown Ken Houston (1967-72)
Most In Career Season Game Most In Career	103t 97t 96t 95t CEPTIC ntercep 45 30 27 26 12 10 3	Bob Gresham (9/23/73 vs. Cincinnati) Carl Roaches (9/18/83 vs. Pittsburgh) Carl Roaches (10/4/81 vs. Cincinnati) Willie Tullis (9/6/81 vs. Los Angeles Rams) PNS tions Jim Norton (1960-68) Freddy Glick (1961-66) Tony Banfield (1960-65) W.K. Hicks (1964-69) Mike Reinfeldt (1976-83) Freddy Glick (1963) Mike Reinfeldt (1979) Miller Farr (1967) Six players, last by Marcus Robertson (11/21/93 vs. Cleveland) tion Returns For Touchdown Ken Houston (1967-72) Miller Farr (1967-69)
Most In Career Season Game Most In Career Season	103t 97t 96t 95t CEPTIC ntercep 45 30 27 26 12 10 3	Bob Gresham (9/23/73 vs. Cincinnati) Carl Roaches (9/18/83 vs. Pittsburgh) Carl Roaches (10/4/81 vs. Cincinnati) Willie Tullis (9/6/81 vs. Los Angeles Rams) PNS tions Jim Norton (1960-68) Freddy Glick (1961-66) Tony Banfield (1960-65) W.K. Hicks (1964-69) Mike Reinfeldt (1976-83) Freddy Glick (1963) Mike Reinfeldt (1979) Miller Farr (1967) Six players, last by Marcus Robertson (11/21/93 vs. Cleveland) tion Returns For Touchdown Ken Houston (1967-69) Ken Houston (1971)
Most In Career Season Game Most In Career	103t 97t 96t 95t CEPTIC ntercep 45 30 27 26 12 10 3	Bob Gresham (9/23/73 vs. Cincinnati) Carl Roaches (9/18/83 vs. Pittsburgh) Carl Roaches (10/4/81 vs. Cincinnati) Willie Tullis (9/6/81 vs. Los Angeles Rams) PNS tions Jim Norton (1960-68) Freddy Glick (1961-66) Tony Banfield (1960-65) W.K. Hicks (1964-69) Mike Reinfeldt (1976-83) Freddy Glick (1963) Mike Reinfeldt (1979) Miller Farr (1967) Six players, last by Marcus Robertson (11/21/93 vs. Cleveland) tion Returns For Touchdown Ken Houston (1967-72) Miller Farr (1967-69) Ken Houston (1971) Miller Farr (12/7/68 vs. Buffalo)
Most In Career Season Game Most In Career Season Game	103t 97t 96t 95t 95t 10 27 26 12 10 3 10 3 10 45 27	Bob Gresham (9/23/73 vs. Cincinnati) Carl Roaches (9/18/83 vs. Pittsburgh) Carl Roaches (10/4/81 vs. Cincinnati) Willie Tullis (9/6/81 vs. Los Angeles Rams) PNS tions Jim Norton (1960-68) Freddy Glick (1961-66) Tony Banfield (1960-65) W.K. Hicks (1964-69) Mike Reinfeldt (1976-83) Freddy Glick (1963) Mike Reinfeldt (1979) Miller Farr (1967) Six players, last by Marcus Robertson (11/21/93 vs. Cleveland) tion Returns For Touchdown Ken Houston (1967-69) Ken Houston (1971)
Most In Career Season Game Most In Career Season Game	103t 97t 96t 95t CEPTIC ntercep 45 30 27 26 12 10 3 ntercep 9 5 4 2	Bob Gresham (9/23/73 vs. Cincinnati) Carl Roaches (9/18/83 vs. Pittsburgh) Carl Roaches (10/4/81 vs. Cincinnati) Willie Tullis (9/6/81 vs. Los Angeles Rams) PNS tions Jim Norton (1960-68) Freddy Glick (1961-66) Tony Banfield (1960-65) W.K. Hicks (1964-69) Mike Reinfeldt (1976-83) Freddy Glick (1963) Mike Reinfeldt (1979) Miller Farr (1967) Six players, last by Marcus Robertson (11/21/93 vs. Cleveland) tion Returns For Touchdown Ken Houston (1967-72) Miller Farr (12/7/68 vs. Buffalo) Ken Houston (12/19/71 vs. San Diego) tion Return Yards Ken Houston (1967-72)
Most In Career Season Game Most In Career Season Game Most In Most In Career	103t 97t 96t 95t CEPTIC ntercep 45 30 27 26 12 10 3 ntercep 9 5 4 2	Bob Gresham (9/23/73 vs. Cincinnati) Carl Roaches (9/18/83 vs. Pittsburgh) Carl Roaches (10/4/81 vs. Cincinnati) Willie Tullis (9/6/81 vs. Los Angeles Rams) PNS tions Jim Norton (1960-68) Freddy Glick (1961-66) Tony Banfield (1960-65) W.K. Hicks (1964-69) Mike Reinfeldt (1976-83) Freddy Glick (1963) Mike Reinfeldt (1979) Miller Farr (1967) Six players, last by Marcus Robertson (11/21/93 vs. Cleveland) tion Returns For Touchdown Ken Houston (1967-72) Miller Farr (12/7/68 vs. Buffalo) Ken Houston (12/19/71 vs. San Diego) tion Return Yards Ken Houston (1967-72) Jim Norton (1960-68)
Most In Career Season Game Most In Career Season Game Most In Career	103t 97t 96t 95t 95t 27 26 12 10 3 ntercep 650 592 457	Bob Gresham (9/23/73 vs. Cincinnati) Carl Roaches (9/18/83 vs. Pittsburgh) Carl Roaches (10/4/81 vs. Cincinnati) Willie Tullis (9/6/81 vs. Los Angeles Rams) PNS tions Jim Norton (1960-68) Freddy Glick (1961-66) Tony Banfield (1960-65) W.K. Hicks (1964-69) Mike Reinfeldt (1976-83) Freddy Glick (1963) Mike Reinfeldt (1979) Miller Farr (1967) Six players, last by Marcus Robertson (11/21/93 vs. Cleveland) tion Returns For Touchdown Ken Houston (1967-72) Miller Farr (12/7/68 vs. Buffalo) Ken Houston (12/19/71 vs. San Diego) tion Return Yards Ken Houston (1967-72) Jim Norton (1960-68) W.K. Hicks (1964-69)
Most In Career Season Game Most In Career Season Game Most In Most In Career	103t 97t 96t 95t CEPTIC ntercep 45 30 27 26 12 10 3 ntercep 9 5 4 2 2	Bob Gresham (9/23/73 vs. Cincinnati) Carl Roaches (9/18/83 vs. Pittsburgh) Carl Roaches (10/4/81 vs. Cincinnati) Willie Tullis (9/6/81 vs. Los Angeles Rams) PNS Ions Jim Norton (1960-68) Freddy Click (1961-66) Tony Banfield (1960-65) W.K. Hicks (1964-69) Mike Reinfeldt (1976-83) Freddy Glick (1963) Mike Reinfeldt (1979) Miller Farr (1967) Six players, last by Marcus Robertson (11/21/93 vs. Cleveland) Ion Returns For Touchdown Ken Houston (1967-72) Miller Farr (1967-69) Ken Houston (12/19/71 vs. San Diego) Ion Return Yards Ken Houston (1967-72) Jim Norton (1960-68) W.K. Hicks (1964-69) Miller Farr (1967)
Most In Career Season Game Most In Career Season Game Most In Career	103t 97t 96t 95t CEPTIC ntercep 45 30 27 26 12 10 3 ntercep 9 5 4 2 2 ntercep 45 30 27 26 12 10 3	Bob Gresham (9/23/73 vs. Cincinnati) Carl Roaches (9/18/83 vs. Pittsburgh) Carl Roaches (10/4/81 vs. Cincinnati) Willie Tullis (9/6/81 vs. Los Angeles Rams) PNS tions Jim Norton (1960-68) Freddy Glick (1961-66) Tony Banfield (1960-65) W.K. Hicks (1964-69) Mike Reinfeldt (1976-83) Freddy Glick (1963) Mike Reinfeldt (1979) Miller Farr (1967) Six players, last by Marcus Robertson (11/21/93 vs. Cleveland) tion Returns For Touchdown Ken Houston (1967-72) Miller Farr (12/7/68 vs. Buffalo) Ken Houston (12/19/71 vs. San Diego) tion Return Yards Ken Houston (1967-72) Jim Norton (1960-68) W.K. Hicks (1964-69) Miller Farr (1967) Ken Houston (1971)
Most In Career Season Game Most In Career Season Game Most In Career	103t 97t 96t 95t CEPTIC ntercep 45 30 27 26 12 10 3 ntercep 9 5 4 2 2	Bob Gresham (9/23/73 vs. Cincinnati) Carl Roaches (9/18/83 vs. Pittsburgh) Carl Roaches (10/4/81 vs. Cincinnati) Willie Tullis (9/6/81 vs. Los Angeles Rams) Image: Willie Tullis (1960-68) Freddy Glick (1961-66) Tony Banfield (1960-65) W.K. Hicks (1964-69) Mike Reinfeldt (1976-83) Freddy Glick (1963) Mike Reinfeldt (1979) Miller Farr (1967) Six players, last by Marcus Robertson (11/21/93 vs. Cleveland) Image: Willier Farr (1967-69) Ken Houston (1967-72) Miller Farr (12/7/68 vs. Buffalo) Ken Houston (1971) Miller Farr (12/7/68 vs. Buffalo) Ken Houston (1967-72) Jim Norton (1960-68) W.K. Hicks (1964-69) Miller Farr (1967) Ken Houston (1971) Mike Reinfeldt (1979)
Season Game Most Is Career Season Game Season Game Game Game Game Game Game	103t 97t 96t 95t 20 10 30 27 26 12 10 3 10 3 10 3 10 45 27 26 12 10 3 10 45 45 27 26 12 27 26 12 27 26 27 26 27 26 27 26 27 26 27 26 27 26 27 27 26 27 27 26 27 27 27 27 27 27 27 27 27 27 27 27 27	Bob Gresham (9/23/73 vs. Cincinnati) Carl Roaches (9/18/83 vs. Pittsburgh) Carl Roaches (10/4/81 vs. Cincinnati) Willie Tullis (9/6/81 vs. Los Angeles Rams) PNS tions Jim Norton (1960-68) Freddy Glick (1961-66) Tony Banfield (1960-65) W.K. Hicks (1964-69) Mike Reinfeldt (1976-83) Freddy Glick (1963) Mike Reinfeldt (1979) Miller Farr (1967) Six players, last by Marcus Robertson (11/21/93 vs. Cleveland) tion Returns For Touchdown Ken Houston (1967-72) Miller Farr (12/7/68 vs. Buffalo) Ken Houston (12/19/71 vs. San Diego) tion Return Yards Ken Houston (1967-72) Jim Norton (1960-68) W.K. Hicks (1964-69) Miller Farr (1967) Ken Houston (1971)
Season Game Most Is Career Season Game Season Game Game Game Game Game Game	103t 97t 96t 95t 20 10 30 27 26 12 10 3 10 3 10 3 10 45 27 26 12 10 3 10 45 45 27 26 12 27 26 12 27 26 27 26 27 26 27 26 27 26 27 26 27 26 27 27 26 27 27 26 27 27 27 27 27 27 27 27 27 27 27 27 27	Bob Gresham (9/23/73 vs. Cincinnati) Carl Roaches (9/18/83 vs. Pittsburgh) Carl Roaches (10/4/81 vs. Cincinnati) Willie Tullis (9/6/81 vs. Los Angeles Rams) Image: Willie Tullis (9/6/81 vs. Los Angeles Rams) Image: Jim Norton (1960-68) Freddy Glick (1961-66) Tony Banfield (1960-65) W.K. Hicks (1964-69) Mike Reinfeldt (1976-83) Freddy Glick (1963) Mike Reinfeldt (1979) Miller Farr (1967) Six players, last by Marcus Robertson (11/21/93 vs. Cleveland) Iton Returns For Touchdown Ken Houston (1967-72) Miller Farr (12/7/68 vs. Buffalo) Ken Houston (1971) Miller Farr (12/7/68 vs. Buffalo) Ken Houston (1967-72) Jim Norton (1960-68) W.K. Hicks (1964-69) Miller Farr (1967) Ken Houston (1971) Mike Reinfeldt (1979) Miller Farr (10/15/67 vs. N.Y. Jets)

ţ

į

7

95t Willie Alexander (10/25/77 vs. Green Bay) 90t Mark Johnston (10/27/63 vs. Kansas City)

Most Consecutive Games Intercepting A Pass

5 Pete Jaquess (1964) 4 Freddy Glick (1963)

Jim Norton (1967) Miller Farr (1967)

Cris Dishman (1991, 1993) Bo Orlando (1991)

COMBINED YARDS

373

Game

Career	9292	Earl Campbell (1978-84) (8574 rushing, 718 receiving)
	7951	Ernest Givins (1986-1993) (7414 receiving, 350 rushing,
		187 punt ret.)
	7421	Ken Burrough (1971-81) (6907 receiving, 455 kickoff ret.,
		59 rushing)
Season	2043	Billy Cannon (1961) (948 rushing, 586 receiving, 70
		punt ret., 439 kickoff ret.)
	1981	Earl Campbell (1980) (1934 rushing, 47 receiving)
	1867	Lorenzo White (1992) (1226 rushing, 641 receiving)

Billy Cannon (12/10/61 vs. N.Y. Titans)



TEAM RECORDS

-		-			
GAMES	3 W	ON	Fewest	Touch	idowns
Most Con	seci	utive Games Won	Season	18	(1967)
		(1993)	Most T	ouchd	owns Rushing
		(1962-1963)	Season		(1988)
W C			Game		(9/18/60 vs. L.A. Chargers)
Most Gan		Won, One Season			owns Passing
		(1993)			
		(1962, 1979, 1980, 1991)	Season		(1961)
Most Con	sect	utive Games Won,	_	37	(1990)
Start of	Sea	ason	Game	7	(11/19/61 vs. N.Y. Titans)
	3	(1991)			(10/14/62 vs. N.Y. Titans)
Most Hon		iames Won, One Season	Most T	ouchde	owns Passing,
		(1988, 1991, 1993)	Both To		•
Most Con		utive Home Games Won	Game	11	(12/22/63, Houston 5,
Most Con					@ Oakland 6)
		(1987-88, 1990-91)	Formost	Touch	downs Passing
Most Con		utive Road Games Won			
	5	(1961-1962, 1993)	Season		(1972)
	_				ifter Touchdowns
GAMES	i L	DST	Season	65	(1961)
Most Con	seci	utive Games Lost	Game	8	(10/14/62 vs. N.Y. Titans)
		(1972-1973)		7	(11/5/61 vs. Denver)
		(1982-1983)			(11/19/61 vs. N.Y. Titans)
Mast Com		Lost, One Season			(12/22/63 vs. Oakland)
Most dan					(12/9/90 vs. Cleveland)
		(1983)	Mant D	_1_4	
		utive Games Lost, Start			ifter Touchdowns,
of Seas	son		Both To		
	10	(1983, 1984)	Game	14	(12/22/63, Houston 7,
Most Con	sect	utive Home Games Lost			@ Oakland 7)
		(1972 -73)	Most F	ield Go	pals
Most Con		utive Road Games Lost	Season	29	(1993)
		(1981-1984)		26	(1987)
	23	(1901-1904)		25	(1989)
OFFE	M	CE.	Game	5	(9/28/69 vs. Miami)
SCORI					oals, Both Teams
Most Poir	rts		Game	7	(10/10/71, Houston 2,
Season	513	(1961)			@ Washington 5)
	424	(1988)			(10/25/87, @ Houston 3,
Game	58	(12/9/90 vs. Cleveland)			Atlanta 4)
dame		(10/14/62 vs. N.Y. Titans)			(11/10/91, @ Houston 4,
					Dallas 3, OT)
Fewest P					
	136	(1982, 9 games)			(11/22/92, Houston 3,
•	199	(1967)			@ Miami 4)
Game	0	Done 15 times (last, 0-34			(9/19/93, Houston 1,
		11/26/89 vs. Kansas City)			@ San Diego 6)
Most Poir	rts.	Both Teams	Most F	ield Go	oal Attempts
	101	(12/22/63, Houston 49	Season	40	(1969)
dame		@ Oakland 52)		37	(1989)
	88		Game	6	(9/14/63 vs. Denver)
	00	(9/24/89, @ Houston 41,	Guine	·	(10/12/75 vs. Cleveland)
_		Buffalo 47, OT)			
Fewest P	oint	s, Both Teams			(12/5/93 vs. Atlanta)
Game	6	(12/14/80, Houston 6,			oal Attempts,
		Pittsburgh 0)	Both To	eams	
Number o	f Ti		Game	10	(12/5/65, @ Houston 3,
Games	6				Buffalo 7)
Garries	•	New Orleans 13)			(10/10/71, Houston 3,
Y					@ Washington 7)
		in of Victory	Fewest	Piold	
Game	55	, , , ,	Season		
		Oakland 0)			(1968)
Largest N	larg	in of Defeat			ach Quarter
Game	54	(12/17/89, Houston 7,	First	21	(11/19/61 vs. N.Y. Titans)
		@ Cincinnati 61)	Second	31	(12/9/90 vs. Cleveland)
Smallest	Mar	gin of Victory	Third	28	(12/19/61 vs. San Diego)
Game	1	Done six times (last,			(10/24/65 vs. Kansas City)
dame	•	10/9/88, @ Houston 7,	Fourth	24	(11/26/61 vs. Denver)
					n a Half
		Oakland 6)	MOSt P		
		gin of Defeat	O		(12/9/90 vs. Cleveland)
Game	1	Done 10 times (last,	Overti		is, Regular Season
		9/19/93, Houston 17,		30-27	(9/23/79 vs. Cincinnati)
		@ San Diego 18)		27-24	(10/28/79 vs. N.Y. Jets)
Largest D	efic	it Overcome to Win		23-20	(12/2/84 vs. Pittsburgh)
Game		(10/12/78 vs. New England)		17-14	
		utive Games Scoring		26-23	(11/10/91 vs. Dallas)
varat COII				23-20	(9/20/92 vs. Kansas City)
		(1977-1985)		العادي	(J, EU/JE va. Marisas City)
		(1963-1969)	FIRS'	TDO	WNC
		(1989-93)			
Most Tou	chd	owns	Most F		
Season	66	(1961)	Season		(1990)
Game		(10/14/62 vs. N.Y. Titans)	Game	34	(12/9/90 vs. Cleveland)
		(12/9/90 vs. Cleveland)	Most F	irst Do	wns, Both Teams
Most To-	ch J		Game	56	(9/24/89, @ Houston 33,
		owns, Both Teams			Buffalo 23, OT)
Game	14	(12/22/63, Houston 7,	Mest P	lant D -	
		@ Oakland 7)			wns Rushing
			Season	155	(1980)

17 (9/23/72 vs. San Diego) **Fewest Passes Had Intercepted** Game (12/14/80 vs. Green Season 15 (1984, 1990) 16 (1989) Bay) **Most Passes Had Intercepted Most First Downs Passing** Season 48 (1962) 6 Done six times (last, Season 251 (1990) Game 24 (11/1/64 vs. Bufffalo) Game **Most First Down Penalties** 11/30/86 vs. Cleveland) **Fewest Times Sacked** Season 30 (1989) 7 (9/9/90 vs. Atlanta) Season 11 (1962) 14 (1961) **Fewest First Downs** 138 (1982, 9 games) Most Times Sacked Season 199 (1976) 58 (1985) Season 49 (1983, 1984) 12 (9/29/85 vs. Dallas) Game 4 (10/21/73 vs. Cleveland) 5 (12/9/73 vs. Pittsburgh) Game Most Times Sacked. Both Teams **Fewest First Downs Rushing** 52 (1982, 9 games) Game 14 (9/29/85, @ Houston 12, Season 62 (1971)Dallas 2) 0 Done four times (last, PUNTING 11/1/63 vs. Boston) **Fewest First Downs Passing Most Punts** 81 (1982, 9 games) 86 (1967) 93 (1979) Season Season Game 11 (12/11/76 vs. Pittsburgh) 0 (10/14/81 vs. Cincinnati) **Fewest Punts** 34 (1990) 0 (9/9/62 vs. Buffalo) (11/10/85 vs. Buffalo) Season **Fewest First Down Penalties** Game 5 (1982, 9 games) 10 (1967) (11/5/89 vs. Detroit) (10/14/90 vs. Cincinnati) (11/26/90 vs. Buffalo) **YARDS** (10/27/91 vs. Cincinnati) Most Net Yards Gained **Highest Punting Average** Season 6288 (1961) Season 45.3 (1993) 5987 (1991) 583 (11/10/91 vs. Dallas, OT) 45.2 (1992) 59.2 (12/27/92 vs. Buffalo) 5987 Game Game **Fewest Net Yards Gained PUNT RETURNS** 2373 (1982, 9 games) Season 3191 (1972) **Most Punt Returns** 83 (12/9/73 vs. Pittsburgh) 52 (1968) 10 (9/12/76 vs. Tampa Bay) Game Season Game RUSHING **Most Yards** Most Yards Gained Rushing Season 620 (1975) 2635 (1980) **Most Touchdowns** Season 3 (1975) 1 Done seven times (last, 2571 (1979) Season 279 (12/3/67 vs. Miami) Game **Fewest Yards Gained Rushing** 12/11/77 vs. Cleveland) Season 799 (1982, 9 games) **Fewest Punt Returns** 1106 (1971) 15 (1960) Season Game 19 (11/1/63 vs. Boston) **Fewest Yards** 104 (1982, 9 games) 118 (1961) (12/12/65 vs. San Diego) Season **Most Rushing Attempts** Highest Average Season 616 (1979) 605 (1978) Season 15.4 (1977) (9/28/75 vs. N.Y. Giants) Game 56 **KICKOFF RETURNS** 55 (9/9/61 vs. Oakland) **Fewest Rushing Attempts** Most Kickoff Returns 225 (1982, 9 games) Season 83 (1983) Season 324 (1965) Game 10 (12/22/63 vs. Oakland) (12/8/85 vs. N.Y. Giants) (12/17/89 vs.Cincinnati) Game 9 (10/24/76 vs. Cincinnati) **Most Yards** Season 1721 (1981) Highest Average Gain 4.6 (1980, 1992) **Most Touchdowns** Season 2 (1960,1981,1983) Season **PASSING** Game 1 Done 12 times (last, 12/4/88 vs. Pittsburgh) **Most Yards Gained Passing** 4805 (1990) 527 (12/16/90 vs. Kansas City) Season **Fewest Kickoff Returns** 31 (1993) 43 (1961) Season Fewest Yards Gained Passing Fewest Yards Season 1390 (1967) -14 (10/23/77 vs. Pittsburgh) 589 (1993) 835 (1991) Game Season **Most Passes Attempted** Season 667 (1991) Highest Average 68 (11/1/64 vs. Buffalo, 37 25.9 (1962) Game Season completed) **PENALTIES Fewest Passes Attempted** 287 (1982, 9 games) 333 (1967) **Most Penalties** Season Season 148 (1989) 6 (10/4/81 vs. Cincinnati) Game 16 (11/26/89 vs. Kansas City) Game Most Passes Attempted, Both Teams **Most Penalty Yards** Season 1150 (1985, 1988) Game 97 (12/2/62, Houston 44 vs. Denver 53) Game 188 (10/6/85 vs. Denver) **Most Passes Completed Fewest Penalties** 411 (1991) 41 (11/10/91 vs. Dallas, OT) 52 (1982, 9 games) 58 (1963) Season Season Game Fewest Passes Completed Game 0 (3 times, last 11/1/64

vs. Buffalo)

Season

144 (1967)

1 (10/4/81 vs. Cincinnati)

ŧ

7

7

¢

į

1

Fewest Penalty Yards RUSHING Season 424 (1982) Fewest Yards Allowed Rushing Season 1027 (1960) Game -14 (11/25/60 vs. Boston) **FUMBLES** Most Fumbles 5 (12/7/75 vs. San Francisco) Season 41 (1985) Game 8 (12/9/73 vs. Pittsburgh) Most Yard Allowed Rushing Season 2814 (1985) 398 (10/1/61 vs. Dallas Texans) 302 (10/24/65 vs. Kansas City) **Most Fumbles Lost** Game 24 (1963) Season Game 5 (12/9/73 vs. Pittsburgh) **Fewest Rushing Attempts** (12/2/91 vs. Philadelphia) Season 298 (1982, 9 games) **Fewest Fumbles** 362 (1962) 11 (10/1/89 vs. Miami) 14 (1982, 9 games) 17 (1962) Season Game **Most Rushing Attempts Fewest Fumbles Lost** Season 596 (1984) 56 (10/1/61 vs. Dallas Texans) Season 7 (1968) Game **Most Opponents' Fumbles** Recovered **PASSING** 28 (1977) Season **Fewest Yards Allowed Passing** Game 7 (10/12/69 vs. Kansas Season 1671 (1968) Game -52 (10/31/71 vs. Cincinnati) -16 (11/6/77 vs. Chicago) City) **Fewest Opponents' Fumbles** Recovered Most Yards Allowed Passing 8 (1964, 1970) Season Season 3784 (1960) Game 407 (12/22/63 vs. Oakland) 405 (10/11/64 vs. Buffalo) **DEFENSE** SCORING Fewest Passes Attempted **Fewest Points Allowed** 284 (1982, 9 games) 324 (1972) Season 199 (1967) Season 226 (1975) 12 (10/6/68 vs. Miami) Game 0 13 shutouts (last, 24-0 (11/15/81 vs. Kansas City) 1/2/94 vs. N.Y. Jets) (10/2/83 vs. Pittsburgh) Most Points Allowed **Most Passes Attempted** 460 (1983) Most Season 582 (1993) Game 57 (12/19/93 vs. Pittsburgh) 447 (1973) 61 (12/17/72 vs. Cincinnati) **Fewest Passes Completed** (12/17/89 vs. Cincinnati) Season 158 (1968) Touchdowns Allowed-Season Game 2 (9/3/66 vs. Denver) Fewest 18 (1967) Most 53 (1983) **Most Passes Completed** 310 (1991) Season **Touchdowns Allowed Rushing-Season** Game 35 (12/20/64 vs. Denver) 6 (1960, 1992) 27 (1984) Fewest Most **PUNTING Touchdowns Allowed Passing-Season Most Punts Forced** Fewest 10 (1967) Season 96 (1976) 35 (1966) Most 11 (9/11/60 vs. Oakland) Game (12/7/68 vs. Buffalo) (9/12/76 vs. Tampa Bay) **SHUTOUTS Most Shutouts** (11/6/77 vs. Chicago) Season 2 (1966, 1977, 1993) **Fewest Punts Forced** Most Shutouts Against Season 38 (1982, 9 games) 2 (1972, 1985) Season 56 (1964, 1989) Game 0 (11/12/78 vs. New England) **FIRST DOWNS Lowest Punting Average Allowed** First Downs Allowed-Season Season 37.1 (1960) Fewest 183 (1969) Most 356 (1985) INTERCEPTIONS First Downs Allowed Rushing-Season Most Interceptions Fewest 67 (1982) 147 (1972) Season 36 (1963)

Most

First Downs Allowed Passing-Season

Fewest 89 (1976) 184 (1993)

Most

First Downs Allowed By Penalty-

Season

Fewest

13 (1968, 1969) 48 (1985)

Most

YARDS

ŧ

ŗ

ı

Ì

Fewest Net Yards Allowed

Season 3375 (1968) Game 26 (9/3/66 vs. Denver)

Most Net Yards Allowed

Season 6155 (1985) Game 588 (12/22/63 vs. Oakland)

Fewest Total Plays

Season

610 (1982, 9 games)

840 (1970)

36 (9/3/66 vs. Denver) **Most Total Plays**

Season 1091 (1985) Game

85 (10/3/76 vs. New Orleans) (10/7/79 vs. St. Louis)

(11/30/86 vs. Cleveland,

35 (1962)

Game 6 (6 times, last 12/5/93 vs.

Atlanta)

Fewest Interceptions

Season

3 (1982, 9 games) 6 (1972)

Most Interception Return Yards

Season 676 (1962) Game 245 (10/15/67 vs. N. Y. Jets)

Most Touchdowns by Interception

Season

7 (1967) 3 (12/19/71 vs. San Diego) Game

Most Passes Intercepted, Both Teams

Game 13 (12/2/62, @ Houston 5, Denver 8)

SACKS

Most Sacks

Season 52 (1993)

51 (1979)

Game 9 (10/14/62 vs. N.Y. Titans) (10/31/71 vs. Cincinnati)

Fewest Sacks

Season 21 (1966)

PUNT RETURNS

Fewest Punt Returns Allowed

Season 20 (1961) 23 (1990)

Most Punt Returns Allowed

Season 64 (1979) 60 (1976, 1984)

Fewest Yards Allowed Season 186 (1990) 191 (1989)

Most Yards Allowed

Season 748 (1979) 668 (1976)

Most Touchdowns Allowed Season 2 (1962, 1965)

Lowest Average Allowed Season 5.3 (1969) **Highest Average Allowed**

Season 13.6 (1961)

KICKOFF RETURNS

Fewest Kickoff Returns Allowed Season 26 (1982, 9 games)

32 (1970, 1986)

Most Kickoff Returns Allowed

Season 71 (1990) 69 (1979, 1988)

Fewest Yards Allowed

Season 564 (1982, 9 games) 695 (1986)

Most Yards Allowed

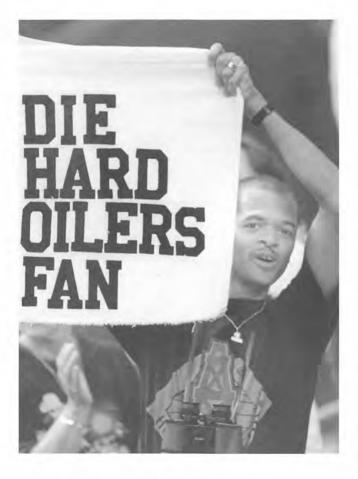
Season 1481 (1961) 1362 (1988)

Most Touchdowns Allowed

2 (1966) Lowest Average Allowed

Season 15.7 (1992) **Highest Average Allowed**

Season 24.9 (1985)



OPPONENT INDIVIDUAL RECORDS

(All records are single game performances)

SCORING

Most Total Points

- 24 Art Powell (12/22/63, Oakland)
- 19 Horst Muhlmann (12/17/72, Cincinnati)
- 9 times, last by James Brooks (10/23/88, Cincinnati) 18

Most Touchdowns

- Art Powell (12/22/63, Oakland) 4
- 3 6 times, last by James Brooks (10/23/88, Cincinnati)

Most Field Goals

- Tom Dempsey (11/12/72, Philadelphia) John Carney (9/19/93, San Diego) Jim Breech (11/1/87, Cincinnati) 6
- 8 times, last by Morten Andersen (9/5/93, New Orleans) 4

Most Field Goal Attempts

- 7
- Tom Dempsey (11/12/72, Philadelphia) Roy Gerela (12/9/73, Pittsburgh) Jim Breech (11/1/87, Cincinnati) John Carney (9/19/93, San Diego) 6

Longest Field Goal

- Chris Bahr (9/23/79, Cincinnati)
- Matt Stover (11/17/91, Cleveland) Jan Stenerud (9/9/67, Kansas City) 54 Gary Anderson (12/8/91, Pittsburgh) Matt Bahr (12/16/91, N.Y Giants)

Most PATs

Cotton Davidson (12/22/63, Oakland) Horst Muhlmann (12/17/72, Cincinnati) Jim Breech (12/17/89, Cincinnati)

Most PAT Attempts

Cotton Davidson (12/22/63, Oakland) Horst Muhlmann (12/17/72, Cincinnati) Jim Breech (12/17/89, Cincinnati)

RUSHING Most Yards

- 215
 - Eric Dickerson (12/9/84, L.A. Rams) James Brooks (12/23/90, Cincinnati) 201

 - 193 Joe Delaney (11/15/81, Kansas City)

Most Attempts

- Greg Pruitt (12/3/81, Cleveland) 32
- Tony Collins (11/28/82, New England) 31
 - Matt Snell (10/17/64, N.Y. Jets) Otis Armstrong (12/8/74, Denver) Barry Foster (11/1/92, Pittsburgh)

Most Touchdowns Rushing

6 times, last by James Brooks (10/23/88, Cincinnati)

Longest Rushing Plays

- Wilbert Montgomery (12/19/82, Philadelphia) Wray Carlton (12/5/65, Buffalo) 90t
- 80t
 - Bill Mathis (11/21/65, N.Y. Jets) 79

PASSING **Most Yards**

- - 407 Tom Flores (12/22/63, Oakland)
 - 389 Jim McMahon (9/17/89, San Diego)
 - Boomer Esiason (11/1/87, Cincinnati) 387

- Most Attempts
 53 Mickey Slaughter (12/20/64, Denver)
 Tommy Kramer (12/20/80, Minnesota)
 - Brian Sipe (9/13/81, Cleveland) 4 times, last by Bobby Hebert (12/5/93, Atlanta) 52

- Most Passes Completed
 34 Mickey Slaughter (12/20/64, Denver)
 30 4 times, last by Bobby Hebert (12/5/93, Atlanta)

Most Touchdowns

- Tom Flores (12/22/63, Oakland)
- Joe Namath (9/18/66, N.Y. Jets) Craig Morton (12/20/70, Dallas) Jim Kelly (9/24/89, Buffalo)
- 5 times, last by Boomer Esiason (12/17/89, Cincinnati)

- Most Passes Had Intercepted
 6 Joe Namath (10/15/67, N.Y. Jets)
 - Bobby Hebert (12/5/93, Atlanta)
 - Rick Norton (11/23/69, Miami) 3 times, last by Tommy Kramer (12/20/80, Minnesota)

Longest Passing Plays

- 94t Jack Kemp to Glenn Bass (10/11/64, Buffalo)
- 90t John McCormick to Bob Scarpitto (10/17/65, Denver)
- R7t Bobby Douglas to George Farmer (9/4/71, Chicago)

PASS RECEIVING

Most Receptions

- Robert Scarpitto (12/20/64, Denver) Don Maynard (10/9/60, N.Y. Titans)
- 10 16 times, last by Jerry Rice (12/25/93, San Francisco)

Most Yards Receiving

- 247
- Art Powell (12/22/63, Oakland) Don Maynard (10/20/69, N.Y. Jets) 212
- 210 Bake Turner (10/10/63, N.Y. Jets)

Most Touchdowns Receiving

- Art Powell (12/22/63, Oakland) 4
 - Bob Hayes (12/20/70, Dallas) 3 times, last by Wesley Walker (9/18/88, N.Y. Jets)

PUNTING

Most Punts

- Wayne Crow (9/11/60, Oakland) 11
 - Bob Parsons (11/6/77, Chicago)
- 10 3 times, last by Johnny Evans (11/5/78, Cleveland)

Most Yards

- 476 Bob Parsons (11/6/77, Chicago)
 - Johnny Evans (11/5/78, Cleveland) 407
 - 398 Jim Arnold (11/11/84, Kansas City)

Highest Average (5 punts minimum)

- Paul Maguire (9/21/69, Buffalo) 55.1 53.8
- Lee Johnson (10/27/91, Cincinnati) Rick Tuten (11/7/93, Seattle) 51.4

Longest Punts

- 78 Paul Maguire (9/21/69, Buffalo)
 - Mary Bateman (9/19/76, Buffalo)
- 72 Ray Guy (12/2/73, Oakland)

PUNT RETURNS

Most Returns

- Mike Fuller (12/17/78, San Diego)
 - Ron Fellows (12/13/82, Dallas)
- Eric Metcalf (11/8/92, Cleveland)
- 6 4 times, last by Rick Upchurch (12/4/77, Denver)

Most Yards

- 93 Bill Baird (10/10/63, N.Y. Jets)
- 87 Eric Metcalf (11/8/92, Cleveland)
- Jon Staggers (11/19/72, Green Bay) 85

Longest Returns 93t

- Bill Baird (11/10/63, N.Y. Jets) Jon Staggers (11/19/72, Green Bay) 85t
- 82t Keith Moody (10/15/78, Buffalo)
- Most Touchdowns

1 4 times, last by Rod Woodson (9/16/90, Pittsburgh) **KICKOFF RETURNS**

Most Returns

- Brian Baschnagel (11/6/77, Chicago) Bo Roberson (12/22/63, Oakland) 8
- 6 8 times, last by Eric Ball (11/14/93, Cincinnati)

Į

ζ

7

γ

7

,

ø

Most Yards

- 185 Brian Baschnagel (11/6/77, Chicago)
- 165
- Eric Metcalf (12/9/90, Cleveland) Mike Martin (10/20/85, Cincinnati) 145

Longest Returns

- Eric Metcalf (12/9/90, Cleveland) 101t
- 100t Art Baker (9/9/62, Buffalo) Goldie Sellers (10/2/66, Denver)
- 97t Marc Logan (10/1/89, Miami)

Most Touchdowns

6 times, last by Eric Metcalf (12/9/90, Cleveland)

INTERCEPTIONS

Most Interceptions

- Bobby Hunt (10/4/64, Kansas City) 3
- 4 times, last by David Fulcher (12/17/89, Cincinnati)

Most Interception Return Yards

- Charlie McNeil (9/24/61, San Diego) 177
- 108 Bobby Hunt (10/4/64, Kansas City)

Longest Interception Returns

- Bob Suci (11/1/63, Boston) 98t
- 91t Booker Edgerson (11/1/64, Buffalo)
- 86t Glen Edwards (9/30/73, Pittsburgh)

 Most Interception Returns for Touchdowns

- Lemar Parrish (12/17/72, Cincinnati)
- 20 times, last by David Johnson (9/16/90, Pittsburgh)

PLAYOFF INDIVIDUAL RECORDS

SCORING

Most To	ING otal Point	ts
Career	48	Ernest Givins (8 TDs receiving)
	35	Toni Fritsch (11 PAT, 8 FG)
	33	Tony Zendejas (9 PAT, 8 FG)
	27	Al Del Greco (12 PAT, 5 FG)
	24	Earl Campbell (4 TDs rushing)
Game	12	Mike Barber (12/31/78 vs. New England)
		Allen Pinkett (12/24/88 vs. Cleveland)
		Ernest Givins (12/31/89 vs. Pittsburgh)
		Ernest Givins (1/6/91 vs. Cincinnati)
		Ernest Givins (12/29/91 vs. N.Y. Jets)
		Haywood Jeffires (1/3/93 vs. Buffalo)
Most T	ouchdown	ac.
Career	8	Ernest Givins (all receiving)
Curcu	4	Earl Campbell (all rushing)
	3	Haywood Jeffires (all receiving)
Game	2	Mike Barber (12/31/78 vs. New England)
	_	Allen Pinkett (12/24/88 vs. Cleveland)
		Ernest Givins (12/31/89 vs. Pittsburgh)
		Ernest Givins (1/6/91 vs. Cincinnati)
		Haywood Jeffires (1/3/93 vs. Buffalo)
	ield Goals	
Career	8	Toni Fritsch
	_	Tony Zendejas
	5	Al Del Greco
	3	George Blanda
Game	3	Tony Zendejas (1/3/88 vs. Seattle, 12/3l/89 vs.
	2	Pittsburgh)
	2	Toni Fritsch (12/23/79 vs. Denver, 1/6/80 vs. Pittsburgh)
		Al Del Greco (1/16/94 vs. Kansas City)
Most Fi	ield Goal	Attempts
Career	14	Toni Fritsch
		Tony Zendejas
	7	Al Del Greco
	4	George Blanda
Game	5	Tony Zendejas (1/3/88 vs. Seattle)
	4	Tony Zendejas (12/31/89 vs. Pittsburgh)
	3	Tony Zendejas (1/1/89 vs. Buffalo)
_	ertra Poir	
Career	12 11	Al Del Greco Toni Fritsch
	9	
Game	5	Tony Zendejas Al Del Greco (1/3/93 vs. Buffalo)
dame	4	Toni Fritsch (12/31/78 vs. New England)
	3	George Blanda (1/1/61 vs. Los Angeles)
		Tony Zendejas (12/24/88 vs. Cleveland)
		Al Del Greco (1/4/92 vs. Denver)
B.11011	-	
RUSH	ING ards Rush	ina
Career	420	Earl Campbell
uu. 00 ,	264	Lorenzo White
	213	Allen Pinkett
Game	118	Earl Campbell (12/24/78 vs. Miami)
	91	Earl Campbell (12/28/80 vs. Oakland)
	84	Earl Campbell (12/31/78 vs. New England)
	ushing At	
Career	135 76	Earl Campbell (6 games)
	53	Lorenzo White (7 games) Tim Wilson (6 games)
Game	27	Earl Campbell (12/31/78 vs. New England)
34.7.0		Earl Campbell (12/28/80 vs. Oakland)
	26	Earl Campbell (12/24/78 vs. Miami)
Most To	ouchdown	ns .
Career	4	Earl Campbell
	2	Mike Rozier

Five players (Charles Tolar, Boobie Clark, Allen

		Pinkett, Lorenzo White, Gary Brown)
Game	1	11 different times
	verage	Allen Pinkett
Career	4.5 3.5	Lorenzo White
	3.3	Tim Wilson
Game	4.4	Earl Campbell (12/31/78 vs. New England, 27-118)
(15 or	3.9	Lorenzo White (1/3/93 vs. Buffalo, 19-75)
more at	t.) 3.7	Rob Carpenter (12/29/79 vs. San Diego, 18-67)
Longe	st Plays	
	35	Earl Campbell (12/31/78 vs. New England)
	31	Alonzo Highsmith (1/1/89 vs. Buffalo)
	27	Allen Pinkett (12/24/88 vs. Cleveland)
PASS	ING	
Most Y		
Career	2578	Warren Moon
	954	Dan Pastorini
_	722	George Blanda
Game	371	Warren Moon (1/3/93 vs. Buffalo)
	325	Warren Moon (1/4/92 vs. Denver)
	315 306	Warren Moon (12/31/89 vs. Pittsburgh) Dan Pastorini (12/24/78 vs. Miami)
	300	Warren Moon (1/16/94 vs. Kansas City)
Most A	ttempts	Warren Floor (1) 10/01 Vo. Harload City
Career	351	Warren Moon (9 games)
	117	George Blanda (3 games)
_	116	Dan Pastorini (5 games)
Game	50	Warren Moon (1/3/93 vs. Buffalo)
	48 46	Warren Moon (12/31/89 vs. Pittsburgh)
	40	George Blanda (12/23/62 vs. Dallas) Pete Beathard (12/21/69 vs. Oakland)
Most C	Completio	· · · · · · · · · · · · · · · · · · ·
Career	230	Warren Moon (9 games)
	71	Dan Pastorini (5 games)
	57	George Blanda (3 qames)
Game	36	Warren Moon (1/3/93 vs. Buffalo)
	32 29	Warren Moon (1/16/94 vs. Kansas City)
Most T	29 Couchdow	Warren Moon (12/31/89 vs. Pittsburgh)
Career	15	Warren Moon
	5	George Blanda
	4	Dan Pastorini
Game	4	Warren Moon (1/3/93 vs. Buffalo)
Game		George Blanda (1/1/61 vs. Los Angeles)
Game	4	George Blanda (1/1/61 vs. Los Angeles) Dan Pastorini (12/31/78 vs. New England)
Game	4 3	George Blanda (1/1/61 vs. Los Angeles) Dan Pastorini (12/31/78 vs. New England) Warren Moon (1/4/92 vs. Denver),
Game	4	George Blanda (1/1/61 vs. Los Angeles) Dan Pastorini (12/31/78 vs. New England) Warren Moon (1/4/92 vs. Denver), Warren Moon (12/31/89 vs. Pittsburgh)
	2	George Blanda (1/1/61 vs. Los Angeles) Dan Pastorini (12/31/78 vs. New England) Warren Moon (1/4/92 vs. Denver), Warren Moon (12/31/89 vs. Pittsburgh) Cody Carlson (1/6/91 vs. Cincinnati) Warren Moon (12/29/91 vs. N.Y. Jets)
Most F	2 Passes Ha	George Blanda (1/1/61 vs. Los Angeles) Dan Pastorini (12/31/78 vs. New England) Warren Moon (1/4/92 vs. Denver), Warren Moon (12/31/89 vs. Pittsburgh) Cody Carlson (1/6/91 vs. Cincinnati) Warren Moon (12/29/91 vs. N.Y. Jets) d Intercepted
	4 3 2 Passes Hac 12	George Blanda (1/1/61 vs. Los Angeles) Dan Pastorini (12/31/78 vs. New England) Warren Moon (1/4/92 vs. Denver), Warren Moon (12/31/89 vs. Pittsburgh) Cody Carlson (1/6/91 vs. Cincinnati) Warren Moon (12/29/91 vs. N.Y. Jets) d Intercepted Warren Moon
Most F	2 Passes Hac 12 10	George Blanda (1/1/61 vs. Los Angeles) Dan Pastorini (12/31/78 vs. New England) Warren Moon (1/4/92 vs. Denver), Warren Moon (12/31/89 vs. Pittsburgh) Cody Carlson (1/6/91 vs. Cincinnati) Warren Moon (12/29/91 vs. N.Y. Jets) d Intercepted Warren Moon George Blanda
Most F Career	4 3 2 Passes Hac 12 10 8	George Blanda (1/1/61 vs. Los Angeles) Dan Pastorini (12/31/78 vs. New England) Warren Moon (1/4/92 vs. Denver), Warren Moon (12/31/89 vs. Pittsburgh) Cody Carlson (1/6/91 vs. Cincinnati) Warren Moon (12/29/91 vs. N.Y. Jets) 4 Intercepted Warren Moon George Blanda Dan Pastorini
Most F	2 Passes Hac 12 10	George Blanda (1/1/61 vs. Los Angeles) Dan Pastorini (12/31/78 vs. New England) Warren Moon (1/4/92 vs. Denver), Warren Moon (12/31/89 vs. Pittsburgh) Cody Carlson (1/6/91 vs. Cincinnati) Warren Moon (12/29/91 vs. N.Y. Jets) d Intercepted Warren Moon George Blanda Dan Pastorini George Blanda (12/24/61 vs. San Diego)
Most F Career	4 3 2 Passes Hac 12 10 8	George Blanda (1/1/61 vs. Los Angeles) Dan Pastorini (12/31/78 vs. New England) Warren Moon (1/4/92 vs. Denver), Warren Moon (12/31/89 vs. Pittsburgh) Cody Carlson (1/6/91 vs. Cincinnati) Warren Moon (12/29/91 vs. N.Y. Jets) 4 Intercepted Warren Moon George Blanda Dan Pastorini
Most F Career Game	4 3 2 Passes Had 12 10 8 5	George Blanda (1/1/61 vs. Los Angeles) Dan Pastorini (12/31/78 vs. New England) Warren Moon (1/4/92 vs. Denver), Warren Moon (12/31/89 vs. Pittsburgh) Cody Carlson (1/6/91 vs. Cincinnati) Warren Moon (12/29/91 vs. N.Y. Jets) 4 Intercepted Warren Moon George Blanda Dan Pastorini George Blanda (12/24/61 vs. San Diego) George Blanda (12/23/62 vs. Dallas) Dan Pastorini (1/7/79 vs. Pittsburgh) I Plays
Most F Career Game	4 3 2 Passes Had 12 10 8 5 st Passing 88t	George Blanda (1/1/61 vs. Los Angeles) Dan Pastorini (12/31/78 vs. New England) Warren Moon (1/4/92 vs. Denver), Warren Moon (12/31/89 vs. Pittsburgh) Cody Carlson (1/6/91 vs. Cincinnati) Warren Moon (12/29/91 vs. N.Y. Jets) d Intercepted Warren Moon George Blanda Dan Pastorini George Blanda (12/24/61 vs. San Diego) George Blanda (12/23/62 vs. Dallas) Dan Pastorini (1/7/79 vs. Pittsburgh) Plays George Blanda to Billy Cannon (1/1/61 vs. Los Angeles)
Most F Career Game	4 3 2 Passes Had 12 10 8 5	George Blanda (1/1/61 vs. Los Angeles) Dan Pastorini (12/31/78 vs. New England) Warren Moon (1/4/92 vs. Denver), Warren Moon (12/31/89 vs. Pittsburgh) Cody Carlson (1/6/91 vs. Cincinnati) Warren Moon (12/29/91 vs. N.Y. Jets) d Intercepted Warren Moon George Blanda Dan Pastorini George Blanda (12/24/61 vs. San Diego) George Blanda (12/23/62 vs. Dallas) Dan Pastorini (1/7/79 vs. Pittsburgh) I Plays George Blanda to Billy Cannon (1/1/61 vs. Los Angeles) Dan Pastorini to Ken Burrough (12/31/78 vs. New
Most F Career Game	4 3 2 Passes Had 12 10 8 5 st Passing 88t 71t	George Blanda (1/1/61 vs. Los Angeles) Dan Pastorini (12/31/78 vs. New England) Warren Moon (1/4/92 vs. Denver), Warren Moon (12/31/89 vs. Pittsburgh) Cody Carlson (1/6/91 vs. Cincinnati) Warren Moon (12/29/91 vs. N.Y. Jets) d Intercepted Warren Moon George Blanda Dan Pastorini George Blanda (12/24/61 vs. San Diego) George Blanda (12/23/62 vs. Dallas) Dan Pastorini (1/7/79 vs. Pittsburgh) Plays George Blanda to Billy Cannon (1/1/61 vs. Los Angeles) Dan Pastorini to Ken Burrough (12/31/78 vs. New England)
Most F Career Game	4 3 2 Passes Had 12 10 8 5 st Passing 88t 71t	George Blanda (1/1/61 vs. Los Angeles) Dan Pastorini (12/31/78 vs. New England) Warren Moon (1/4/92 vs. Denver), Warren Moon (12/31/89 vs. Pittsburgh) Cody Carlson (1/6/91 vs. Cincinnati) Warren Moon (12/29/91 vs. N.Y. Jets) d Intercepted Warren Moon George Blanda Dan Pastorini George Blanda (12/24/61 vs. San Diego) George Blanda (12/23/62 vs. Dallas) Dan Pastorini (1/7/79 vs. Pittsburgh) I Plays George Blanda to Billy Cannon (1/1/61 vs. Los Angeles) Dan Pastorini to Ken Burrough (12/31/78 vs. New
Most F Career Game	4 3 2 Passes Had 12 10 8 5 5 st Passing 88t 71t 55 st Passing 65.5%	George Blanda (1/1/61 vs. Los Angeles) Dan Pastorini (12/31/78 vs. New England) Warren Moon (1/4/92 vs. Denver), Warren Moon (12/31/89 vs. Pittsburgh) Cody Carlson (1/6/91 vs. Cincinnati) Warren Moon (12/29/91 vs. N.Y. Jets) d Intercepted Warren Moon George Blanda Dan Pastorini George Blanda (12/24/61 vs. San Diego) George Blanda (12/23/62 vs. Dallas) Dan Pastorini (1/7/79 vs. Pittsburgh) 1 Plays George Blanda to Billy Cannon (1/1/61 vs. Los Angeles) Dan Pastorini to Ken Burrough (12/31/78 vs. New England) Dan Pastorini to Mike Barber (12/24/78 vs. Miami) Percentage Warren Moon
Most F Career Game Longer	4 3 2 Passes Had 12 10 8 5 st Passing 88t 71t 55 st Passing 65.5% 61.2%	George Blanda (1/1/61 vs. Los Angeles) Dan Pastorini (12/31/78 vs. New England) Warren Moon (1/4/92 vs. Denver), Warren Moon (12/31/89 vs. Pittsburgh) Cody Carlson (1/6/91 vs. Cincinnati) Warren Moon (12/29/91 vs. N.Y. Jets) d Intercepted Warren Moon George Blanda Dan Pastorini George Blanda (12/24/61 vs. San Diego) George Blanda (12/23/62 vs. Dallas) Dan Pastorini (1/7/79 vs. Pittsburgh) Plays George Blanda to Billy Cannon (1/1/61 vs. Los Angeles) Dan Pastorini to Ken Burrough (12/31/78 vs. New England) Dan Pastorini to Mike Barber (12/24/78 vs. Miami) Percentage Warren Moon Dan Pastorini
Most F Career Game Longer Highes Career	4 3 2 Passes Had 12 10 8 5 st Passing 88t 71t 55 st Passing 61.2% 48.7%	George Blanda (1/1/61 vs. Los Angeles) Dan Pastorini (12/31/78 vs. New England) Warren Moon (1/4/92 vs. Denver), Warren Moon (12/31/89 vs. Pittsburgh) Cody Carlson (1/6/91 vs. Cincinnati) Warren Moon (12/29/91 vs. N.Y. Jets) d Intercepted Warren Moon George Blanda Dan Pastorini George Blanda (12/24/61 vs. San Diego) George Blanda (12/23/62 vs. Dallas) Dan Pastorini (1/7/79 vs. Pittsburgh) I Plays George Blanda to Billy Cannon (1/1/61 vs. Los Angeles) Dan Pastorini to Ken Burrough (12/31/78 vs. New England) Dan Pastorini to Mike Barber (12/24/78 vs. Miami) Percentage Warren Moon Dan Pastorini George Blanda
Most F Career Game Longer	4 3 2 Passes Had 12 10 8 5 st Passing 88t 71t 55 Fassing 65.5% 648.7% 80.0%	George Blanda (1/1/61 vs. Los Angeles) Dan Pastorini (12/31/78 vs. New England) Warren Moon (1/4/92 vs. Denver), Warren Moon (12/31/89 vs. Pittsburgh) Cody Carlson (1/6/91 vs. Cincinnati) Warren Moon (12/29/91 vs. N.Y. Jets) d Intercepted Warren Moon George Blanda Dan Pastorini George Blanda (12/24/61 vs. San Diego) George Blanda (12/23/62 vs. Dallas) Dan Pastorini (1/7/79 vs. Pittsburgh) I Plays George Blanda to Billy Cannon (1/1/61 vs. Los Angeles) Dan Pastorini to Ken Burrough (12/31/78 vs. New Erigland) Dan Pastorini to Mike Barber (12/24/78 vs. Miami) Percentage Warren Moon Dan Pastorini George Blanda Dan Pastorini (12/31/78 vs. New England, 12-15)
Most F Career Game Longer Highes Career	4 3 2 Passes Had 12 10 8 5 st Passing 65.5% 61.2% 48.7% 80.0% 75.0%	George Blanda (1/1/61 vs. Los Angeles) Dan Pastorini (12/31/78 vs. New England) Warren Moon (1/4/92 vs. Denver), Warren Moon (12/31/89 vs. Pittsburgh) Cody Carlson (1/6/91 vs. Cincinnati) Warren Moon (12/29/91 vs. N.Y. Jets) d Intercepted Warren Moon George Blanda Dan Pastorini George Blanda (12/24/61 vs. San Diego) George Blanda (12/23/62 vs. Dallas) Dan Pastorini (1/7/79 vs. Pittsburgh) Plays George Blanda to Billy Cannon (1/1/61 vs. Los Angeles) Dan Pastorini to Ken Burrough (12/31/78 vs. New England) Dan Pastorini to Mike Barber (12/24/78 vs. Miami) Percentage Warren Moon Dan Pastorini George Blanda Dan Pastorini (12/31/78 vs. New England, 12-15) Warren Moon (1/4/92 vs. Denver, 27-36)
Most F Career Game Longer Highes Career	4 3 2 Passes Had 12 10 8 5 st Passing 88t 71t 55 Fassing 65.5% 648.7% 80.0%	George Blanda (1/1/61 vs. Los Angeles) Dan Pastorini (12/31/78 vs. New England) Warren Moon (1/4/92 vs. Denver), Warren Moon (12/31/89 vs. Pittsburgh) Cody Carlson (1/6/91 vs. Cincinnati) Warren Moon (12/29/91 vs. N.Y. Jets) d Intercepted Warren Moon George Blanda Dan Pastorini George Blanda (12/24/61 vs. San Diego) George Blanda (12/23/62 vs. Dallas) Dan Pastorini (1/7/79 vs. Pittsburgh) I Plays George Blanda to Billy Cannon (1/1/61 vs. Los Angeles) Dan Pastorini to Ken Burrough (12/31/78 vs. New Erigland) Dan Pastorini to Mike Barber (12/24/78 vs. Miami) Percentage Warren Moon Dan Pastorini George Blanda Dan Pastorini (12/31/78 vs. New England, 12-15)
Most F Career Game Longer Highes Career	4 3 2 Passes Had 12 10 8 5 st Passing 88t 71t 55 st Passing 65.5% 61.2% 48.7% 80.0% 75.0% 74.4% 72.0%	George Blanda (1/1/61 vs. Los Angeles) Dan Pastorini (12/31/78 vs. New England) Warren Moon (1/4/92 vs. Denver), Warren Moon (12/31/89 vs. Pittsburgh) Cody Carlson (1/6/91 vs. Cincinnati) Warren Moon (12/29/91 vs. N.Y. Jets) d Intercepted Warren Moon George Blanda Dan Pastorini George Blanda (12/24/61 vs. San Diego) George Blanda (12/23/62 vs. Dallas) Dan Pastorini (1/7/79 vs. Pittsburgh) I Plays George Blanda to Billy Cannon (1/1/61 vs. Los Angeles) Dan Pastorini to Ken Burrough (12/31/78 vs. New Erigland) Dan Pastorini to Mike Barber (12/24/78 vs. Miami) Percentage Warren Moon Dan Pastorini George Blanda Dan Pastorini (12/31/78 vs. New England, 12-15) Warren Moon (1/4/92 vs. Denver, 27-36) Warren Moon (1/16/94 vs. Kansas City, 32-43) Warren Moon (1/3/93 vs. Buffalo, 36-50)
Most F Career Game Longer Higher Career Game	4 3 2 2 Passes Had 12 10 8 5 5 5 12 Passing 65.5% 61.2% 48.7% 80.0% 75.0% 74.4% 72.0% SECEIV	George Blanda (1/1/61 vs. Los Angeles) Dan Pastorini (12/31/78 vs. New England) Warren Moon (1/4/92 vs. Denver), Warren Moon (12/31/89 vs. Pittsburgh) Cody Carlson (1/6/91 vs. Cincinnati) Warren Moon (12/29/91 vs. N.Y. Jets) d Intercepted Warren Moon George Blanda Dan Pastorini George Blanda (12/24/61 vs. San Diego) George Blanda (12/23/62 vs. Dallas) Dan Pastorini (1/7/79 vs. Pittsburgh) Plays George Blanda to Billy Cannon (1/1/61 vs. Los Angeles) Dan Pastorini to Ken Burrough (12/31/78 vs. New Erigland) Dan Pastorini to Mike Barber (12/24/78 vs. Miami) Percentage Warren Moon Dan Pastorini (12/31/78 vs. New England, 12-15) Warren Moon (1/4/92 vs. Denver, 27-36) Warren Moon (1/16/94 vs. Kansas City, 32-43) Warren Moon (1/3/93 vs. Buffalo, 36-50)
Most F Career Game Longer Higher Career Game	4 3 2 2 Passes Had 12 10 8 5 5 5 5 Passing 65.5% 61.2% 48.7% 80.0% 75.0% 74.4% 72.0% RECEIV Receptions	George Blanda (1/1/61 vs. Los Angeles) Dan Pastorini (12/31/78 vs. New England) Warren Moon (1/4/92 vs. Denver), Warren Moon (12/31/89 vs. Pittsburgh) Cody Carlson (1/6/91 vs. Cincinnati) Warren Moon (12/29/91 vs. N.Y. Jets) d Intercepted Warren Moon George Blanda Dan Pastorini George Blanda (12/24/61 vs. San Diego) George Blanda (12/23/62 vs. Dallas) Dan Pastorini (1/7/79 vs. Pittsburgh) Plays George Blanda to Billy Cannon (1/1/61 vs. Los Angeles) Dan Pastorini to Ken Burrough (12/31/78 vs. New England) Dan Pastorini to Mike Barber (12/24/78 vs. Miami) Percentage Warren Moon Dan Pastorini George Blanda Dan Pastorini (12/31/78 vs. New England, 12-15) Warren Moon (1/4/92 vs. Denver, 27-36) Warren Moon (1/16/94 vs. Kansas City, 32-43) Warren Moon (1/3/93 vs. Buffalo, 36-50)
Most F Career Game Longer Higher Career Game	4 3 2 2 Passes Had 12 10 8 5 5 5 12 Passing 65.5% 61.2% 48.7% 80.0% 75.0% 74.4% 72.0% SECEIV	George Blanda (1/1/61 vs. Los Angeles) Dan Pastorini (12/31/78 vs. New England) Warren Moon (1/4/92 vs. Denver), Warren Moon (12/31/89 vs. Pittsburgh) Cody Carlson (1/6/91 vs. Cincinnati) Warren Moon (12/29/91 vs. N.Y. Jets) d Intercepted Warren Moon George Blanda Dan Pastorini George Blanda (12/24/61 vs. San Diego) George Blanda (12/23/62 vs. Dallas) Dan Pastorini (1/7/79 vs. Pittsburgh) Plays George Blanda to Billy Cannon (1/1/61 vs. Los Angeles) Dan Pastorini to Ken Burrough (12/31/78 vs. New England) Dan Pastorini to Mike Barber (12/24/78 vs. Miami) Percentage Warren Moon Dan Pastorini George Blanda Dan Pastorini (12/31/78 vs. New England, 12-15) Warren Moon (1/4/92 vs. Denver, 27-36) Warren Moon (1/16/94 vs. Kansas City, 32-43) Warren Moon (1/3/93 vs. Buffalo, 36-50) ING Ernest Givins
Most F Career Game Longer Higher Career Game	4 3 2 Passes Had 12 10 8 5 st Passing 88t 71t 55 st Passing 61.2% 48.7% 80.0% 75.0% 74.4% 72.0% 8 RECEIV Receptions 60	George Blanda (1/1/61 vs. Los Angeles) Dan Pastorini (12/31/78 vs. New England) Warren Moon (1/4/92 vs. Denver), Warren Moon (12/31/89 vs. Pittsburgh) Cody Carlson (1/6/91 vs. Cincinnati) Warren Moon (12/29/91 vs. N.Y. Jets) d Intercepted Warren Moon George Blanda Dan Pastorini George Blanda (12/24/61 vs. San Diego) George Blanda (12/23/62 vs. Dallas) Dan Pastorini (1/7/79 vs. Pittsburgh) Plays George Blanda to Billy Cannon (1/1/61 vs. Los Angeles) Dan Pastorini to Ken Burrough (12/31/78 vs. New England) Dan Pastorini to Mike Barber (12/24/78 vs. Miami) Percentage Warren Moon Dan Pastorini George Blanda Dan Pastorini (12/31/78 vs. New England, 12-15) Warren Moon (1/4/92 vs. Denver, 27-36) Warren Moon (1/16/94 vs. Kansas City, 32-43) Warren Moon (1/3/93 vs. Buffalo, 36-50)

ć

7

296

	34	Curtis Duncan
Game	11	Ernest Givins (12/31/89 vs. Pittsburgh)
	9	Drew Hill (12/29/91 vs. N.Y. Jets)
	3	Ernest Givins (1/3/93 vs. Buffalo)
		Haywood Jeffires (1/16/94 vs. Kansas City)
	8	
	U	Haywood Jeffires (1/3/93 vs. Buffalo)
		Webster Slaughter (1/3/93 vs. Buffalo)
Most Y	arde	Curtis Duncan (1/3/93 vs. Buffalo)
Career	774	Ernest Givins
Curcu	513	Drew Hill
	515	Haywood Jeffires
	309	Mike Barber
Game	136	Ernest Givins (12/31/89 vs. Pittsburgh)
Quine	117	Ernest Givins (1/3/93 vs. Fittsburgh) Ernest Givins (1/3/93 vs. Buffalo)
	112	Mike Barber (12/24/78 vs. Miami)
	111	Ernest Givins (1/4/92 vs. Denver)
Most T	ouchdow	Effect Givins (1/4/32 vs. Deliver)
Career	8	Ernest Givins
Curcu	3	Haywood Jeffires
	2	Mike Barber
	2	Billy Cannon
		Curtis Duncan
Game	2	Mike Barber (12/31/78 vs. New England)
danie	2	Ernest Givins (12/31/89 vs. Pittsburgh)
		Ernest Givins (1/6/91 vs. Cincinnati)
		Ernest Givins (12/29/91 vs. N.Y. Jets)
		Haywood Jeffires (1/3/93 vs. Buffalo)
Longes	t Recepti	
Longes	88t	Billy Cannon (1/1/61 vs. Los Angeles)
	71t	Ken Burrough (12/24/78 vs. Miami)
	55	Mike Barber (12/31/78 vs. New England)
Best Av	verage Pe	
Career	22.1	Mike Barber (14-309)
(14 or	13.5	Drew Hill (38-513)
more rec		Ernest Givins (60-774)
	12.5	Haywood Jeffires (41-513)
Game	18.6	Drew Hill (1/10/88 vs. Denver, 5-93)
(5 or	18.5	Ernest Givins (1/4/92 vs. Denver, 6-111)
more rec		Ken Burrough (12/24/78 vs. Miami, 6-103)
11101010		11011 Dailtough (12/21/10 1011 Mailin, 0 105)
	•	
PUNT		
PUNTI Most P	ING	
	ING	Cliff Parsley (6 games)
Most P	ING unts	Cliff Parsley (6 games) Greg Montgomery (8 games)
Most P	ING unts 31	
Most P	ING unts 31 27	Greg Montgomery (8 games)
Most P Career	ING unts 31 27 18	Greg Montgomery (8 games) Jim Norton (3 games) Jim Norton (12/31/67 vs. Oakland) Ode Burrell (12/21/69 vs. Oakland)
Most P Career	ING unts 31 27 18	Greg Montgomery (8 games) Jim Norton (3 games) Jim Norton (12/31/67 vs. Oakland)
Most P Career	ING unts 31 27 18 11	Greg Montgomery (8 games) Jim Norton (3 games) Jim Norton (12/31/67 vs. Oakland) Ode Burrell (12/21/69 vs. Oakland) Cliff Parsley (12/31/78 vs. New England, 12/29/79 vs. San Diego)
Most Pr Career Game	ING unts 31 27 18 11	Greg Montgomery (8 games) Jim Norton (3 games) Jim Norton (12/31/67 vs. Oakland) Ode Burrell (12/21/69 vs. Oakland) Cliff Parsley (12/31/78 vs. New England, 12/29/79 vs. San Diego) Greg Montgomery (1/6/91 vs. Cincinnati)
Most Page Career Game Most Ya	ING unts 31 27 18 11 6	Greg Montgomery (8 games) Jim Norton (3 games) Jim Norton (12/31/67 vs. Oakland) Ode Burrell (12/21/69 vs. Oakland) Cliff Parsley (12/31/78 vs. New England, 12/29/79 vs. San Diego) Greg Montgomery (1/6/91 vs. Cincinnati)
Most Pr Career Game	ING unts 31 27 18 11 6	Greg Montgomery (8 games) Jim Norton (3 games) Jim Norton (12/31/67 vs. Oakland) Ode Burrell (12/21/69 vs. Oakland) Cliff Parsley (12/31/78 vs. New England, 12/29/79 vs. San Diego) Greg Montgomery (1/6/91 vs. Cincinnati)
Most Page Career Game Most Ya	31 27 18 11 6 ards Punt 1215 1149	Greg Montgomery (8 games) Jim Norton (3 games) Jim Norton (12/31/67 vs. Oakland) Ode Burrell (12/21/69 vs. Oakland) Cliff Parsley (12/31/78 vs. New England, 12/29/79 vs. San Diego) Greg Montgomery (1/6/91 vs. Cincinnati) ing Cliff Parsley Greg Montgomery
Most Page Career	31 27 18 11 6 ards Punt 1215 1149 707	Greg Montgomery (8 games) Jim Norton (3 games) Jim Norton (12/31/67 vs. Oakland) Ode Burrell (12/21/69 vs. Oakland) Cliff Parsley (12/31/78 vs. New England, 12/29/79 vs. San Diego) Greg Montgomery (1/6/91 vs. Cincinnati) ing Cliff Parsley Greg Montgomery Jim Norton
Most Page Career Game Most Ya	1NG unts 31 27 18 11 6 ards Punt 1215 1149 707 465	Greg Montgomery (8 games) Jim Norton (3 games) Jim Norton (12/31/67 vs. Oakland) Ode Burrell (12/21/69 vs. Oakland) Cliff Parsley (12/31/78 vs. New England, 12/29/79 vs. San Diego) Greg Montgomery (1/6/91 vs. Cincinnati) ing Cliff Parsley Greg Montgomery Jim Norton Ode Burrell (12/21/69 vs. Oakland)
Most Page Career	31 27 18 11 6 ards Punt 1215 1149 707 465 423	Greg Montgomery (8 games) Jim Norton (3 games) Jim Norton (12/31/67 vs. Oakland) Ode Burrell (12/21/69 vs. Oakland) Cliff Parsley (12/31/78 vs. New England, 12/29/79 vs. San Diego) Greg Montgomery (1/6/91 vs. Cincinnati) ing Cliff Parsley Greg Montgomery Jim Norton Ode Burrell (12/21/69 vs. Oakland) Jim Norton (12/31/67 vs. Oakland)
Most Yacareer Most Yacareer Game	31 27 18 11 6 ards Punt 1215 1149 707 465 423 256	Greg Montgomery (8 games) Jim Norton (3 games) Jim Norton (12/31/67 vs. Oakland) Ode Burrell (12/21/69 vs. Oakland) Cliff Parsley (12/31/78 vs. New England, 12/29/79 vs. San Diego) Greg Montgomery (1/6/91 vs. Cincinnati) ing Cliff Parsley Greg Montgomery Jim Norton Ode Burrell (12/21/69 vs. Oakland)
Most Yacareer Most Yacareer Game Best Av	1NG unts 31 27 18 11 6 ards Punt 1215 1149 707 465 423 256 verage	Greg Montgomery (8 games) Jim Norton (3 games) Jim Norton (12/31/67 vs. Oakland) Ode Burrell (12/21/69 vs. Oakland) Cliff Parsley (12/31/78 vs. New England, 12/29/79 vs. San Diego) Greg Montgomery (1/6/91 vs. Cincinnati) ing Cliff Parsley Greg Montgomery Jim Norton Ode Burrell (12/21/69 vs. Oakland) Jim Norton (12/31/67 vs. Oakland) Greg Montgomery (1/6/91 vs. Cincinnati)
Most Yacareer Game Most Yacareer Game Best Avacareer (5)	31 27 18 11 6 ards Punt 1215 1149 707 465 423 256 verage 5 42.6	Greg Montgomery (8 games) Jim Norton (3 games) Jim Norton (12/31/67 vs. Oakland) Ode Burrell (12/21/69 vs. Oakland) Cliff Parsley (12/31/78 vs. New England, 12/29/79 vs. San Diego) Greg Montgomery (1/6/91 vs. Cincinnati) ing Cliff Parsley Greg Montgomery Jim Norton Ode Burrell (12/21/69 vs. Oakland) Jim Norton (12/31/67 vs. Oakland) Greg Montgomery (1/6/91 vs. Cincinnati) Greg Montgomery (27-1149)
Most Yacarer Game Best An Career (For more	31 27 18 11 6 ards Punt 1215 1149 707 465 423 256 verage 5 42.6 42.3	Greg Montgomery (8 games) Jim Norton (3 games) Jim Norton (12/31/67 vs. Oakland) Ode Burrell (12/21/69 vs. Oakland) Cliff Parsley (12/31/78 vs. New England, 12/29/79 vs. San Diego) Greg Montgomery (1/6/91 vs. Cincinnati) ing Cliff Parsley Greg Montgomery Jim Norton Ode Burrell (12/21/69 vs. Oakland) Jim Norton (12/31/67 vs. Oakland) Greg Montgomery (1/6/91 vs. Cincinnati) Greg Montgomery (27-1149) Ode Burrell (11-465)
Game Most Y. Career Game Best Ar Career (E or more punts)	31 27 18 11 6 ards Punt 1215 1149 707 465 423 256 verage 5 42.6 42.3 39.8	Greg Montgomery (8 games) Jim Norton (3 games) Jim Norton (12/31/67 vs. Oakland) Ode Burrell (12/21/69 vs. Oakland) Cliff Parsley (12/31/78 vs. New England, 12/29/79 vs. San Diego) Greg Montgomery (1/6/91 vs. Cincinnati) ing Cliff Parsley Greg Montgomery Jim Norton Ode Burrell (12/21/69 vs. Oakland) Jim Norton (12/31/67 vs. Oakland) Greg Montgomery (1/6/91 vs. Cincinnati) Greg Montgomery (27-1149) Ode Burrell (11-465) Jeff Gossett (6-239)
Most Y: Career Game Best A: Career (5 or more punts) Game (5	31 27 18 11 6 ards Punt 1215 1149 707 465 423 256 verage 5 42.6 42.3 39.8 48.6	Greg Montgomery (8 games) Jim Norton (3 games) Jim Norton (12/31/67 vs. Oakland) Ode Burrell (12/21/69 vs. Oakland) Cliff Parsley (12/31/78 vs. New England, 12/29/79 vs. San Diego) Greg Montgomery (1/6/91 vs. Cincinnati) ing Cliff Parsley Greg Montgomery Jim Norton Ode Burrell (12/21/69 vs. Oakland) Jim Norton (12/31/67 vs. Oakland) Greg Montgomery (1/6/91 vs. Cincinnati) Greg Montgomery (27-1149) Ode Burrell (11-465) Jeff Cossett (6-239) Greg Montgomery (5-243, 1/16/94 vs. Kansas City)
Most Ya Game Most Ya Career Game Best Av Career (E or more punts) Game (5 or more	31 27 18 11 6 ards Punt 1215 1149 707 465 423 256 423 39.8 48.6 44.6	Greg Montgomery (8 games) Jim Norton (3 games) Jim Norton (12/31/67 vs. Oakland) Ode Burrell (12/21/69 vs. Oakland) Cliff Parsley (12/31/78 vs. New England, 12/29/79 vs. San Diego) Greg Montgomery (1/6/91 vs. Cincinnati) ing Cliff Parsley Greg Montgomery Jim Norton Ode Burrell (12/21/69 vs. Oakland) Jim Norton (12/31/67 vs. Oakland) Greg Montgomery (1/6/91 vs. Cincinnati) Greg Montgomery (27-1149) Ode Burrell (11-465) Jeff Gossett (6-239) Greg Montgomery (5-243, 1/16/94 vs. Kansas City) Greg Montgomery (5-223, 1/1/89 vs. Buffalo)
Most Yacareer Game Most Yacareer Game Best An Career (5 or more punts) Game (5 or more punts)	31 27 18 11 6 ards Punt 1215 1149 707 465 423 256 423 256 42.3 39.8 48.6 44.6 44.0	Greg Montgomery (8 games) Jim Norton (3 games) Jim Norton (12/31/67 vs. Oakland) Ode Burrell (12/21/69 vs. Oakland) Cliff Parsley (12/31/78 vs. New England, 12/29/79 vs. San Diego) Greg Montgomery (1/6/91 vs. Cincinnati) ing Cliff Parsley Greg Montgomery Jim Norton Ode Burrell (12/21/69 vs. Oakland) Jim Norton (12/31/67 vs. Oakland) Greg Montgomery (1/6/91 vs. Cincinnati) Greg Montgomery (27-1149) Ode Burrell (11-465) Jeff Cossett (6-239) Greg Montgomery (5-243, 1/16/94 vs. Kansas City)
Most Yacareer Game Most Yacareer Game Best An Career (5 or more punts) Game (5 or more punts)	1NG unts 31 27 18 11 6 ards Punt 1215 1149 707 465 423 256 verage 5 42.6 42.3 39.8 48.6 44.0 44.0 4t Punts	Greg Montgomery (8 games) Jim Norton (3 games) Jim Norton (12/31/67 vs. Oakland) Ode Burrell (12/21/69 vs. Oakland) Cliff Parsley (12/31/78 vs. New England, 12/29/79 vs. San Diego) Greg Montgomery (1/6/91 vs. Cincinnati) ing Cliff Parsley Greg Montgomery Jim Norton Ode Burrell (12/21/69 vs. Oakland) Jim Norton (12/31/67 vs. Oakland) Greg Montgomery (1/6/91 vs. Cincinnati) Greg Montgomery (27-1149) Ode Burrell (11-465) Jeff Gossett (6-239) Greg Montgomery (5-243, 1/16/94 vs. Kansas City) Greg Montgomery (5-223, 1/1/89 vs. Buffalo) Cliff Parsley (5-220, 12/24/78 vs. Miami)
Most Yacareer Game Most Yacareer Game Best An Career (5 or more punts) Game (5 or more punts)	31 27 18 11 6 41 12 15 11 49 707 465 423 256 42.6 42.3 39.8 48.6 44.0 4t Punts 59	Greg Montgomery (8 games) Jim Norton (3 games) Jim Norton (12/31/67 vs. Oakland) Ode Burrell (12/21/69 vs. Oakland) Cliff Parsley (12/31/78 vs. New England, 12/29/79 vs. San Diego) Greg Montgomery (1/6/91 vs. Cincinnati) ing Cliff Parsley Greg Montgomery Jim Norton Ode Burrell (12/21/69 vs. Oakland) Jim Norton (12/31/67 vs. Oakland) Greg Montgomery (1/6/91 vs. Cincinnati) Greg Montgomery (27-1149) Ode Burrell (11-465) Jeff Cossett (6-239) Greg Montgomery (5-243, 1/16/94 vs. Kansas City) Greg Montgomery (5-223, 1/1/89 vs. Buffalo) Cliff Parsley (5-220, 12/24/78 vs. Miami) Greg Montgomery (1/16/94 vs. Kansas City)
Most Yacareer Game Most Yacareer Game Best An Career (5 or more punts) Game (5 or more punts)	1NG unts 31 27 18 11 6 ards Punt 1215 1149 707 465 423 256 verage 5 42.6 42.3 39.8 48.6 44.0 44.0 4t Punts	Greg Montgomery (8 games) Jim Norton (3 games) Jim Norton (12/31/67 vs. Oakland) Ode Burrell (12/21/69 vs. Oakland) Cliff Parsley (12/31/78 vs. New England, 12/29/79 vs. San Diego) Greg Montgomery (1/6/91 vs. Cincinnati) ing Cliff Parsley Greg Montgomery Jim Norton Ode Burrell (12/21/69 vs. Oakland) Jim Norton (12/31/67 vs. Oakland) Greg Montgomery (1/6/91 vs. Cincinnati) Greg Montgomery (27-1149) Ode Burrell (11-465) Jeff Gossett (6-239) Greg Montgomery (5-243, 1/16/94 vs. Kansas City) Greg Montgomery (5-220, 12/24/78 vs. Miami) Greg Montgomery (1/16/94 vs. Kansas City) Ode Burrell (12/21/69 vs. Oakland)
Most Yacareer Game Most Yacareer Game Best An Career (5 or more punts) Game (5 or more punts)	31 27 18 11 6 41 12 15 11 49 707 465 423 256 42.6 42.3 39.8 48.6 44.0 4t Punts 59	Greg Montgomery (8 games) Jim Norton (3 games) Jim Norton (12/31/67 vs. Oakland) Ode Burrell (12/21/69 vs. Oakland) Cliff Parsley (12/31/78 vs. New England, 12/29/79 vs. San Diego) Greg Montgomery (1/6/91 vs. Cincinnati) ing Cliff Parsley Greg Montgomery Jim Norton Ode Burrell (12/21/69 vs. Oakland) Jim Norton (12/31/67 vs. Oakland) Greg Montgomery (1/6/91 vs. Cincinnati) Greg Montgomery (27-1149) Ode Burrell (11-465) Jeff Cossett (6-239) Greg Montgomery (5-243, 1/16/94 vs. Kansas City) Greg Montgomery (5-223, 1/1/89 vs. Buffalo) Cliff Parsley (5-220, 12/24/78 vs. Miami) Greg Montgomery (1/16/94 vs. Kansas City)
Most Y. Career Game Most Y. Career Game Best Av Career (E or more punts) Game (5 or more punts) Longes	31 27 18 11 6 41 12 15 11 49 707 465 423 256 42.6 42.3 39.8 48.6 44.0 4t Punts 59	Greg Montgomery (8 games) Jim Norton (3 games) Jim Norton (12/31/67 vs. Oakland) Ode Burrell (12/21/69 vs. Oakland) Cliff Parsley (12/31/78 vs. New England, 12/29/79 vs. San Diego) Greg Montgomery (1/6/91 vs. Cincinnati) ing Cliff Parsley Greg Montgomery Jim Norton Ode Burrell (12/21/69 vs. Oakland) Jim Norton (12/31/67 vs. Oakland) Greg Montgomery (1/6/91 vs. Cincinnati) Greg Montgomery (27-1149) Ode Burrell (11-465) Jeff Gossett (6-239) Greg Montgomery (5-243, 1/16/94 vs. Kansas City) Greg Montgomery (5-220, 12/24/78 vs. Miami) Greg Montgomery (1/16/94 vs. Kansas City) Ode Burrell (12/21/69 vs. Oakland) Jeff Gossett (1/10/88 vs. Denver)
Most P: Game Most Y: Career Game Best Ar Career (5 or more punts) Game (5 or more punts) Longes	31 27 18 11 6 41.15 11.49 707 465 42.3 256 42.6 42.3 39.8 48.6 44.0 4t Punts 59 57	Greg Montgomery (8 games) Jim Norton (3 games) Jim Norton (12/31/67 vs. Oakland) Ode Burrell (12/21/69 vs. Oakland) Cliff Parsley (12/31/78 vs. New England, 12/29/79 vs. San Diego) Greg Montgomery (1/6/91 vs. Cincinnati) ing Cliff Parsley Greg Montgomery Jim Norton Ode Burrell (12/21/69 vs. Oakland) Jim Norton (12/31/67 vs. Oakland) Greg Montgomery (1/6/91 vs. Cincinnati) Greg Montgomery (27-1149) Ode Burrell (11-465) Jeff Cossett (6-239) Greg Montgomery (5-243, 1/16/94 vs. Kansas City) Greg Montgomery (5-223, 1/1/89 vs. Buffalo) Cliff Parsley (5-220, 12/24/78 vs. Miami) Greg Montgomery (1/16/94 vs. Kansas City) Ode Burrell (12/21/69 vs. Oakland) Jeff Gossett (1/10/88 vs. Denver)
Most P: Game Most Y: Career Game Best Ar Career (5 or more punts) Game (5 or more punts) Longes	1NG unts 31 27 18 11 6 ards Punt 1215 1149 707 465 423 256 verage 5 42.6 42.3 39.8 48.6 44.6 44.0 t Punts 59 57 RETURI	Greg Montgomery (8 games) Jim Norton (3 games) Jim Norton (12/31/67 vs. Oakland) Ode Burrell (12/21/69 vs. Oakland) Cliff Parsley (12/31/78 vs. New England, 12/29/79 vs. San Diego) Greg Montgomery (1/6/91 vs. Cincinnati) ing Cliff Parsley Greg Montgomery Jim Norton Ode Burrell (12/21/69 vs. Oakland) Jim Norton (12/31/67 vs. Oakland) Greg Montgomery (1/6/91 vs. Cincinnati) Greg Montgomery (27-1149) Ode Burrell (11-465) Jeff Cossett (6-239) Greg Montgomery (5-243, 1/16/94 vs. Kansas City) Greg Montgomery (5-223, 1/1/89 vs. Buffalo) Cliff Parsley (5-220, 12/24/78 vs. Miami) Greg Montgomery (1/16/94 vs. Kansas City) Ode Burrell (12/21/69 vs. Oakland) Jeff Gossett (1/10/88 vs. Denver)
Most Yacareer (Game Best An Career (Gome (Game (Gome (Gome (Dometer))) Longes	1NG unts 31 27 18 11 6 ards Punt 1215 1149 707 465 423 256 42.6 42.3 39.8 48.6 44.6 44.0 44.0 45 59 57 RETURI	Greg Montgomery (8 games) Jim Norton (3 games) Jim Norton (12/31/67 vs. Oakland) Ode Burrell (12/21/69 vs. Oakland) Cliff Parsley (12/31/78 vs. New England, 12/29/79 vs. San Diego) Greg Montgomery (1/6/91 vs. Cincinnati) ing Cliff Parsley Greg Montgomery Jim Norton Ode Burrell (12/21/69 vs. Oakland) Jim Norton (12/31/67 vs. Oakland) Greg Montgomery (1/6/91 vs. Cincinnati) Greg Montgomery (27-1149) Ode Burrell (11-465) Jeff Gossett (6-239) Greg Montgomery (5-243, 1/16/94 vs. Kansas City) Greg Montgomery (5-223, 1/1/89 vs. Miami) Greg Montgomery (1/16/94 vs. Kansas City) Ode Burrell (12/21/69 vs. Oakland) Jeff Gossett (1/10/88 vs. Denver) ISS Richard Ellender (3 games) Robert Woods (2 games)
Most Yacareer (Game Best An Career (Gome (Game (Gome (Gome (Dometer))) Longes	1NG unts 31 27 18 11 6 ards Punt 1215 1149 707 465 423 256 verage 5 42.6 42.3 39.8 48.6 44.6 44.0 t Punts 59 57 RETURI	Greg Montgomery (8 games) Jim Norton (3 games) Jim Norton (12/31/67 vs. Oakland) Ode Burrell (12/21/69 vs. Oakland) Cliff Parsley (12/31/78 vs. New England, 12/29/79 vs. San Diego) Greg Montgomery (1/6/91 vs. Cincinnati) ing Cliff Parsley Greg Montgomery Jim Norton Ode Burrell (12/21/69 vs. Oakland) Jim Norton (12/31/67 vs. Oakland) Greg Montgomery (1/6/91 vs. Cincinnati) Greg Montgomery (27-1149) Ode Burrell (11-465) Jeff Gossett (6-239) Greg Montgomery (5-243, 1/16/94 vs. Kansas City) Greg Montgomery (5-223, 1/1/89 vs. Buffalo) Cliff Parsley (5-220, 12/24/78 vs. Miami) Greg Montgomery (1/16/94 vs. Cansas City) Ode Burrell (12/21/69 vs. Oakland) Jeff Gossett (1/10/88 vs. Denver)

Game	5	Richard Ellender (42 yds., 12/23/79 vs. Denver)
	4	Kenny Johnson (27 yds., 1/3/88 vs. Seattle)
	3	Richard Ellender (8 yds., 1/6/80 vs. Pittsburgh)
Most Y	ards	
Career	75	Richard Ellender
	27	Kenny Johnson
		Bobby Gordon
Game	42	Richard Ellender (12/23/79 vs. Denver)
	27	Kenny Johnson (1/3/88 vs. Seattle)
		Bobby Gordon (1/1/61 vs. Los Angeles)
Most T	ouchdow	
	None	
Best A	verage	
Career	8.3	Richard Ellender (9-75)
(5 or	5.4	Kenny Johnson (5-27)
more ret	t.) 3.6	Robert Woods (5-18)
Game	8.5	Richard Ellender (5-42, 12/23/79 vs. Denver)
(3 ог	6.8	Kenny Johnson (4-27, 1/3/88 vs. Seattle)
more ret	t.) 3.7	Robert Woods (3-11, 12/24/78 vs. Miami)
	st Return	s
_	27	Bobby Gordon (1/1/61 vs. Los Angeles)
	25	Richard Ellender (12/29/79 vs. San Diego)
	19	Gerald McNeil (1/6/91 vs. Cincinnati)
		,
KICKO	OFF RET	iurns
Most K	ickoff Re	turns
Career	13	Allen Pinkett (8 games)
	9	Bobby Jancik (3 games)
	7	Lorenzo White (6 games)
Game	5	Bobby Jancik (12/23/62 vs. Dallas)
	4	Five players
Most Y	ards	
Career	239	Bobby Jancik
	221	Allen Pinkett
	108	Lorenzo White
Game	100	Bobby Jancik (12/31/67 vs. Oakland)
	87	Zeke Moore (12/31/67 vs. Oakland)
	O1	Zeke Modie (12/31/67 vs. Cakland)
	81	Billy Cannon (1/1/61 vs. Los Angeles)
Most T		Billy Cannon (1/1/61 vs. Los Angeles)
	81 'ouchdow None	Billy Cannon (1/1/61 vs. Los Angeles)
	81 'ouchdow	Billy Cannon (1/1/61 vs. Los Angeles) TS Returns
	81 'ouchdow None	Billy Cannon (1/1/61 vs. Los Angeles)
	81 'ouchdow None st Kickoff 48 42	Billy Cannon (1/1/61 vs. Los Angeles) This Freturns Bobby Jancik (12/23/62 vs. Dallas) Billy Cannon (1/1/61 vs. Los Angeles)
	81 'ouchdow None st Kickoff 48	Billy Cannon (1/1/61 vs. Los Angeles) TS FReturns Bobby Jancik (12/23/62 vs. Dallas)
Longes	81 Couchdow None St Kickoff 48 42 40 Verage	Billy Cannon (1/1/61 vs. Los Angeles) The starts Bobby Jancik (12/23/62 vs. Dallas) Billy Cannon (1/1/61 vs. Los Angeles) Robert Woods (12/24/78 vs. Miami)
Longes	81 ouchdow None Kickoff 48 42 40 verage 26.6	Billy Cannon (1/1/61 vs. Los Angeles) The second of the s
Best A Career (5 or	81 Fouchdow None St Kickoff 48 42 40 Verage 26.6 20.8	Billy Cannon (1/1/61 vs. Los Angeles) The start of Returns Bobby Jancik (12/23/62 vs. Dallas) Billy Cannon (1/1/61 vs. Los Angeles) Robert Woods (12/24/78 vs. Miami) Bobby Jancik Robert Woods
Best A Career (5 or more ref	81 Fouchdow None St Kickoff 48 42 40 verage 26.6 20.8 t.) 17.0	Billy Cannon (1/1/61 vs. Los Angeles) This Freturns Bobby Jancik (12/23/62 vs. Dallas) Billy Cannon (1/1/61 vs. Los Angeles) Robert Woods (12/24/78 vs. Miami) Bobby Jancik Robert Woods Allen Pinkett
Best A Career (5 or more ref Game	81 Fouchdow None St Kickoff 48 42 40 Verage 26.6 20.8 t.) 17.0 29.0	Billy Cannon (1/1/61 vs. Los Angeles) The starms Bobby Jancik (12/23/62 vs. Dallas) Billy Cannon (1/1/61 vs. Los Angeles) Robert Woods (12/24/78 vs. Miami) Bobby Jancik Robert Woods Allen Pinkett Zeke Moore (3-87, 12/31/67 vs. Oakland)
Best A Career (5 or more ref Game (3 or	81 Fouchdow None st Kickoff 48 42 40 verage 26.6 20.8 t.) 17.0 29.0 27.8	Billy Cannon (1/1/61 vs. Los Angeles) The starms Bobby Jancik (12/23/62 vs. Dallas) Billy Cannon (1/1/61 vs. Los Angeles) Robert Woods (12/24/78 vs. Miami) Bobby Jancik Robert Woods Allen Pinkett Zeke Moore (3-87, 12/31/67 vs. Oakland) Bobby Jancik (5-139, 12/23/62 vs. Dallas)
Best A Career (5 or more ref Game	81 Fouchdow None st Kickoff 48 42 40 verage 26.6 20.8 t.) 17.0 29.0 27.8	Billy Cannon (1/1/61 vs. Los Angeles) The starts Bobby Jancik (12/23/62 vs. Dallas) Billy Cannon (1/1/61 vs. Los Angeles) Robert Woods (12/24/78 vs. Miami) Bobby Jancik Robert Woods Allen Pinkett Zeke Moore (3-87, 12/31/67 vs. Oakland)
Best A Career (5 or more ref Game (3 or more ref	81 Fouchdow None St Kickoff 48 42 40 Verage 26.6 20.8 t.) 17.0 29.0 27.8 t.) 27.0	Billy Cannon (1/1/61 vs. Los Angeles) The starts Bobby Jancik (12/23/62 vs. Dallas) Billy Cannon (1/1/61 vs. Los Angeles) Robert Woods (12/24/78 vs. Miami) Bobby Jancik Robert Woods Allen Pinkett Zeke Moore (3-87, 12/31/67 vs. Oakland) Bobby Jancik (5-139, 12/23/62 vs. Dallas) Billy Cannon (3-81, 1/1/61 vs. Los Angeles)
Best A Career (5 or more ref Game (3 or more ref	81 Couchdow None St Kickoff 48 42 40 Verage 26.6 20.8 t.) 17.0 29.0 27.8 t.) 27.0 RCEPTIC	Billy Cannon (1/1/61 vs. Los Angeles) The starms Bobby Jancik (12/23/62 vs. Dallas) Billy Cannon (1/1/61 vs. Los Angeles) Robert Woods (12/24/78 vs. Miami) Bobby Jancik Robert Woods Allen Pinkett Zeke Moore (3-87, 12/31/67 vs. Oakland) Bobby Jancik (5-139, 12/23/62 vs. Dallas) Billy Cannon (3-81, 1/1/61 vs. Los Angeles)
Best A Career (5 or more ret Game (3 or more ret	81 Couchdow None St Kickoff 48 42 40 Verage 26.6 20.8 t.) 17.0 29.0 27.8 t.) 27.0 CCEPTIC	Billy Cannon (1/1/61 vs. Los Angeles) The sturns Bobby Jancik (12/23/62 vs. Dallas) Billy Cannon (1/1/61 vs. Los Angeles) Robert Woods (12/24/78 vs. Miami) Bobby Jancik Robert Woods Allen Pinkett Zeke Moore (3-87, 12/31/67 vs. Oakland) Bobby Jancik (5-139, 12/23/62 vs. Dallas) Billy Cannon (3-81, 1/1/61 vs. Los Angeles) DNS Ons
Best A Career (5 or more ref Game (3 or more ref	81 Ouchdow None St Kickoff 48 42 40 Verage 26.6 20.8 t.) 17.0 29.0 27.8 t.) 27.0 RCEPTIC ntercepti 5	Billy Cannon (1/1/61 vs. Los Angeles) This Fracturns Bobby Jancik (12/23/62 vs. Dallas) Billy Cannon (1/1/61 vs. Los Angeles) Robert Woods (12/24/78 vs. Miami) Bobby Jancik Robert Woods Allen Pinkett Zeke Moore (3-87, 12/31/67 vs. Oakland) Bobby Jancik (5-139, 12/23/62 vs. Dallas) Billy Cannon (3-81, 1/1/61 vs. Los Angeles) DNS ons Vernon Perry
Best A Career (5 or more ret Game (3 or more ret	81 Fouchdow None St Kickoff 48 42 40 Verage 26.6 20.8 t.) 17.0 29.0 29.0 27.8 t.) 27.0 RCEPTIC Intercepti 5 4	Billy Cannon (1/1/61 vs. Los Angeles) This Returns Bobby Jancik (12/23/62 vs. Dallas) Billy Cannon (1/1/61 vs. Los Angeles) Robert Woods (12/24/78 vs. Miami) Bobby Jancik Robert Woods Allen Pinkett Zeke Moore (3-87, 12/31/67 vs. Oakland) Bobby Jancik (5-139, 12/23/62 vs. Dallas) Billy Cannon (3-81, 1/1/61 vs. Los Angeles) DNS ons Vernon Perry Mike Reinfeldt
Best A Career (5 or more ret Game (3 or more ret INTER Most II Career	81 Couchdow None St Kickoff 48 42 40 Verage 26.6 20.8 t.) 17.0 29.0 27.8 t.) 27.0 RCEPTIC ntercepti 5 4 3	Billy Cannon (1/1/61 vs. Los Angeles) The starms Bobby Jancik (12/23/62 vs. Dallas) Billy Cannon (1/1/61 vs. Los Angeles) Robert Woods (12/24/78 vs. Miami) Bobby Jancik Robert Woods Allen Pinkett Zeke Moore (3-87, 12/31/67 vs. Oakland) Bobby Jancik (5-139, 12/23/62 vs. Dallas) Billy Cannon (3-81, 1/1/61 vs. Los Angeles) DNS ons Vernon Perry Mike Reinfeldt Bubba McDowell
Best A Career (5 or more ret Game (3 or more ret	81 Couchdow None St Kickoff 48 42 40 Verage 26.6 20.8 t.) 17.0 29.0 27.8 t.) 27.0 RCEPTIC ntercepti 5 4 3 4	Billy Cannon (1/1/61 vs. Los Angeles) This Freturns Bobby Jancik (12/23/62 vs. Dallas) Billy Cannon (1/1/61 vs. Los Angeles) Robert Woods (12/24/78 vs. Miami) Bobby Jancik Robert Woods Allen Pinkett Zeke Moore (3-87, 12/31/67 vs. Oakland) Bobby Jancik (5-139, 12/23/62 vs. Dallas) Billy Cannon (3-81, 1/1/61 vs. Los Angeles) DNS ons Vernon Perry Mike Reinfeldt Bubba McDowell Vernon Perry (12/29/79 vs. San Diego, NFL record)
Best A Career (5 or more ret Game (3 or more ret INTER Most II Career	81 Couchdow None St Kickoff 48 42 40 Verage 26.6 20.8 t.) 17.0 29.0 27.8 t.) 27.0 RCEPTIC ntercepti 5 4 3	Billy Cannon (1/1/61 vs. Los Angeles) This Fracturns Bobby Jancik (12/23/62 vs. Dallas) Billy Cannon (1/1/61 vs. Los Angeles) Robert Woods (12/24/78 vs. Miami) Bobby Jancik Robert Woods Allen Pinkett Zeke Moore (3-87, 12/31/67 vs. Oakland) Bobby Jancik (5-139, 12/23/62 vs. Dallas) Billy Cannon (3-81, 1/1/61 vs. Los Angeles) DNS ons Vernon Perry Mike Reinfeldt Bubba McDowell Vernon Perry (12/29/79 vs. San Diego, NFL record) Bubba McDowell (12/29/91 vs. N.Y. Jets)
Best A Career (5 or more ret Game (3 or more ret INTER Most II Career	81 Ouchdow None St Kickoff 48 42 40 Verage 26.6 20.8 t.) 17.0 29.0 27.8 t.) 27.0 RCEPTIC ntercepti 5 4 3 4 2	Billy Cannon (1/1/61 vs. Los Angeles) This Returns Bobby Jancik (12/23/62 vs. Dallas) Billy Cannon (1/1/61 vs. Los Angeles) Robert Woods (12/24/78 vs. Miami) Bobby Jancik Robert Woods Allen Pinkett Zeke Moore (3-87, 12/31/67 vs. Oakland) Bobby Jancik (5-139, 12/23/62 vs. Dallas) Billy Cannon (3-81, 1/1/61 vs. Los Angeles) DNS Ons Vernon Perry Mike Reinfeldt Bubba McDowell Vernon Perry (12/29/79 vs. San Diego, NFL record) Bubba McDowell (12/29/91 vs. N.Y. Jets) Mike Reinfeldt (12/31/78 vs. New England)
Best A Career (5 or more ret Game (3 or more ret INTER Most II Career	81 Pouchdow None St Kickoff 48 42 40 Verage 26.6 20.8 t.) 17.0 29.0 29.0 27.8 t.) 27.0 RCEPTIC ntercepti 5 4 3 4 2	Billy Cannon (1/1/61 vs. Los Angeles) This Returns Bobby Jancik (12/23/62 vs. Dallas) Billy Cannon (1/1/61 vs. Los Angeles) Robert Woods (12/24/78 vs. Miami) Bobby Jancik Robert Woods Allen Pinkett Zeke Moore (3-87, 12/31/67 vs. Oakland) Bobby Jancik (5-139, 12/23/62 vs. Dallas) Billy Cannon (3-81, 1/1/61 vs. Los Angeles) DNS Ons Vernon Perry Mike Reinfeldt Bubba McDowell Vernon Perry (12/29/79 vs. San Diego, NFL record) Bubba McDowell (12/29/91 vs. N.Y. Jets) Mike Reinfeldt (12/31/78 vs. New England) 29 players
Best A Career (5 or more ret Game (3 or more ret INTER Most II Career	81 Couchdow None St Kickoff 48 42 40 Verage 26.6 20.8 t.) 17.0 29.0 27.8 t.) 27.0 RCEPTIC Intercepti 4 3 4 2 1 Return Ya	Billy Cannon (1/1/61 vs. Los Angeles) The starms Bobby Jancik (12/23/62 vs. Dallas) Billy Cannon (1/1/61 vs. Los Angeles) Robert Woods (12/24/78 vs. Miami) Bobby Jancik Robert Woods Allen Pinkett Zeke Moore (3-87, 12/31/67 vs. Oakland) Bobby Jancik (5-139, 12/23/62 vs. Dallas) Billy Cannon (3-81, 1/1/61 vs. Los Angeles) DNS Ons Vernon Perry Mike Reinfeldt Bubba McDowell Vernon Perry (12/29/79 vs. San Diego, NFL record) Bubba McDowell (12/29/91 vs. N.Y. Jets) Mike Reinfeldt (12/31/78 vs. New England) 29 players
Best A Career (5 or more ret Game (3 or more ret INTER Most II Career	81 Ouchdow None \$t Kickoff 48 42 40 Verage 26.6 20.8 t.) 17.0 29.0 27.8 t.) 27.0 RCEPTIC Intercepti 5 4 3 4 2 1 Return Ya 90	Billy Cannon (1/1/61 vs. Los Angeles) This Fracturns Bobby Jancik (12/23/62 vs. Dallas) Billy Cannon (1/1/61 vs. Los Angeles) Robert Woods (12/24/78 vs. Miami) Bobby Jancik Robert Woods Allen Pinkett Zeke Moore (3-87, 12/31/67 vs. Oakland) Bobby Jancik (5-139, 12/23/62 vs. Dallas) Billy Cannon (3-81, 1/1/61 vs. Los Angeles) DNS ons Vernon Perry Mike Reinfeldt Bubba McDowell Vernon Perry (12/29/79 vs. San Diego, NFL record) Bubba McDowell (12/29/91 vs. N.Y. Jets) Mike Reinfeldt (12/31/78 vs. New England) 29 players rds Bubba McDowell
Best A Career (5 or more ret Game (3 or more ret INTER Most II Career	81 Ouchdow None St Kickoff 48 42 40 Verage 26.6 20.8 t.) 17.0 29.0 27.8 t.) 27.0 RCEPTIC ntercepti 5 4 3 4 2 1 Return Ya 90 75	Billy Cannon (1/1/61 vs. Los Angeles) This Returns Bobby Jancik (12/23/62 vs. Dallas) Billy Cannon (1/1/61 vs. Los Angeles) Robert Woods (12/24/78 vs. Miami) Bobby Jancik Robert Woods Allen Pinkett Zeke Moore (3-87, 12/31/67 vs. Oakland) Bobby Jancik (5-139, 12/23/62 vs. Dallas) Billy Cannon (3-81, 1/1/61 vs. Los Angeles) DNS ons Vernon Perry Mike Reinfeldt Bubba McDowell Vernon Perry (12/29/79 vs. San Diego, NFL record) Bubba McDowell (12/29/91 vs. N.Y. Jets) Mike Reinfeldt (12/31/78 vs. New England) 29 players rds Bubba McDowell Vernon Perry
Best A Career (5 or more ret Game (3 or more ret INTER Most II Career Game	81 Fouchdow None St Kickoff 48 42 40 Verage 26.6 20.8 t.) 17.0 29.0 27.8 t.) 27.0 RCEPTIC Intercepti 5 4 3 4 2 1 Return Ya 90 75 35	Billy Cannon (1/1/61 vs. Los Angeles) This Returns Bobby Jancik (12/23/62 vs. Dallas) Billy Cannon (1/1/61 vs. Los Angeles) Robert Woods (12/24/78 vs. Miami) Bobby Jancik Robert Woods Allen Pinkett Zeke Moore (3-87, 12/31/67 vs. Oakland) Bobby Jancik (5-139, 12/23/62 vs. Dallas) Billy Cannon (3-81, 1/1/61 vs. Los Angeles) DNS ons Vernon Perry Mike Reinfeldt Bubba McDowell Vernon Perry (12/29/79 vs. San Diego, NFL record) Bubba McDowell (12/29/91 vs. N.Y. Jets) Mike Reinfeldt (12/31/78 vs. New England) 29 players rds Bubba McDowell Vernon Perry Mike Reinfeldt
Best A Career (5 or more ret Game (3 or more ret INTER Most II Career	81 Pouchdow None St Kickoff 48 42 40 Verage 26.6 20.8 t.) 17.0 29.0 27.8 t.) 27.0 RCEPTIC Intercepti 4 3 4 2 1 Return Ya 90 75 35 75	Billy Cannon (1/1/61 vs. Los Angeles) This Returns Bobby Jancik (12/23/62 vs. Dallas) Billy Cannon (1/1/61 vs. Los Angeles) Robert Woods (12/24/78 vs. Miami) Bobby Jancik Robert Woods Allen Pinkett Zeke Moore (3-87, 12/31/67 vs. Oakland) Bobby Jancik (5-139, 12/23/62 vs. Dallas) Billy Cannon (3-81, 1/1/61 vs. Los Angeles) DNS ONS Vernon Perry Mike Reinfeldt Bubba McDowell Vernon Perry (12/29/79 vs. San Diego, NFL record) Bubba McDowell (12/29/91 vs. N.Y. Jets) Mike Reinfeldt (12/31/78 vs. New England) 29 players rds Bubba McDowell Vernon Perry Mike Reinfeldt Vernon Perry (1/6/80 vs. Pittsburgh)
Best A Career (5 or more ret Game (3 or more ret INTER Most II Career Game	81 Vouchdow None \$t Kickoff 48 42 40 Verage 26.6 20.8 t.) 17.0 29.0 27.8 t.) 27.0 RCEPTIC Intercepti 5 4 3 4 2 1 Return Ya 90 75 35 75 58	Billy Cannon (1/1/61 vs. Los Angeles) This Fracturns Bobby Jancik (12/23/62 vs. Dallas) Billy Cannon (1/1/61 vs. Los Angeles) Robert Woods (12/24/78 vs. Miami) Bobby Jancik Robert Woods Allen Pinkett Zeke Moore (3-87, 12/31/67 vs. Oakland) Bobby Jancik (5-139, 12/23/62 vs. Dallas) Billy Cannon (3-81, 1/1/61 vs. Los Angeles) DNS ons Vernon Perry Mike Reinfeldt Bubba McDowell Vernon Perry (12/29/79 vs. San Diego, NFL record) Bubba McDowell (12/29/91 vs. N.Y. Jets) Mike Reinfeldt (12/31/78 vs. New England) 29 players rds Bubba McDowell Vernon Perry Mike Reinfeldt Vernon Perry Mike Reinfeldt Vernon Perry Mike Reinfeldt Vernon Perry (1/6/80 vs. Pittsburgh) Bubba McDowell (1/3/93 vs. Buffalo)
Best A Career (5 or more ref Game (3 or more ref INTER Most II Career Game Most R Career	81 Ouchdow None St Kickoff 48 42 40 Verage 26.6 20.8 t.) 17.0 29.0 27.8 t.) 27.0 RCEPTIC ntercepti 5 4 3 4 2 1 Return Ya 90 75 35 75 58 32	Billy Cannon (1/1/61 vs. Los Angeles) This Returns Bobby Jancik (12/23/62 vs. Dallas) Billy Cannon (1/1/61 vs. Los Angeles) Robert Woods (12/24/78 vs. Miami) Bobby Jancik Robert Woods Allen Pinkett Zeke Moore (3-87, 12/31/67 vs. Oakland) Bobby Jancik (5-139, 12/23/62 vs. Dallas) Billy Cannon (3-81, 1/1/61 vs. Los Angeles) DNS ONS Vernon Perry Mike Reinfeldt Bubba McDowell Vernon Perry (12/29/79 vs. San Diego, NFL record) Bubba McDowell (12/29/91 vs. N.Y. Jets) Mike Reinfeldt (12/31/78 vs. New England) 29 players rds Bubba McDowell Vernon Perry Mike Reinfeldt Vernon Perry Mike Reinfeldt Vernon Perry (1/6/80 vs. Pittsburgh) Bubba McDowell (1/3/93 vs. Buffalo) Bubba McDowell (12/29/92 vs. N.Y. Jets)
Best A Career (5 or more ret) Game (3 or more ret) INTER Most II Career Game Most R Career	81 ouchdow None st Kickoff 48 42 40 verage 26.6 20.8 t.) 17.0 29.0 27.8 t.) 27.0 RCEPTIC ntercepti 5 4 3 4 2 1 leturn Ya 90 75 35 75 58 32 fouchdow	Billy Cannon (1/1/61 vs. Los Angeles) This Returns Bobby Jancik (12/23/62 vs. Dallas) Billy Cannon (1/1/61 vs. Los Angeles) Robert Woods (12/24/78 vs. Miami) Bobby Jancik Robert Woods Allen Pinkett Zeke Moore (3-87, 12/31/67 vs. Oakland) Bobby Jancik (5-139, 12/23/62 vs. Dallas) Billy Cannon (3-81, 1/1/61 vs. Los Angeles) DNS ONS ONS Vernon Perry Mike Reinfeldt Bubba McDowell Vernon Perry (12/29/79 vs. San Diego, NFL record) Bubba McDowell (12/29/91 vs. N.Y. Jets) Mike Reinfeldt (12/31/78 vs. New England) 29 players Trds Bubba McDowell Vernon Perry Mike Reinfeldt Vernon Perry Mike Reinfeldt Vernon Perry (1/6/80 vs. Pittsburgh) Bubba McDowell (1/3/93 vs. Buffalo) Bubba McDowell (1/2/29/92 vs. N.Y. Jets) TR Returns
Best A Career (5 or more ref Game (3 or more ref INTER Most II Career Game Most R Career	81 Ouchdow None St Kickoff 48 42 40 Verage 26.6 20.8 t.) 17.0 29.0 27.8 t.) 27.0 RCEPTIC ntercepti 5 4 3 4 2 1 Return Ya 90 75 35 75 58 32	Billy Cannon (1/1/61 vs. Los Angeles) This Returns Bobby Jancik (12/23/62 vs. Dallas) Billy Cannon (1/1/61 vs. Los Angeles) Robert Woods (12/24/78 vs. Miami) Bobby Jancik Robert Woods Allen Pinkett Zeke Moore (3-87, 12/31/67 vs. Oakland) Bobby Jancik (5-139, 12/23/62 vs. Dallas) Billy Cannon (3-81, 1/1/61 vs. Los Angeles) DNS ONS ONS Vernon Perry Mike Reinfeldt Bubba McDowell Vernon Perry (12/29/79 vs. San Diego, NFL record) Bubba McDowell (12/29/91 vs. N.Y. Jets) Mike Reinfeldt (12/31/78 vs. New England) 29 players Tots Bubba McDowell Vernon Perry Mike Reinfeldt Vernon Perry (1/6/80 vs. Pittsburgh) Bubba McDowell (1/2/9/92 vs. N.Y. Jets) The Returns Vernon Perry (75 yds., 1/6/80 vs. Pittsburgh)
Best A Career (5 or more ret Game (3 or more ret INTER Most II Career Game Most R Career Game	81 Couchdow None St Kickoff 48 42 40 Verage 26.6 20.8 t.) 17.0 29.0 27.8 t.) 27.0 RCEPTIC Intercepti 4 3 4 2 1 Return Ya 90 75 35 75 58 32 Couchdow	Billy Cannon (1/1/61 vs. Los Angeles) This Fracturns Bobby Jancik (12/23/62 vs. Dallas) Billy Cannon (1/1/61 vs. Los Angeles) Robert Woods (12/24/78 vs. Miami) Bobby Jancik Robert Woods Allen Pinkett Zeke Moore (3-87, 12/31/67 vs. Oakland) Bobby Jancik (5-139, 12/23/62 vs. Dallas) Billy Cannon (3-81, 1/1/61 vs. Los Angeles) DNS ons Vernon Perry Mike Reinfeldt Bubba McDowell Vernon Perry (12/29/79 vs. San Diego, NFL record) Bubba McDowell (12/29/91 vs. N.Y. Jets) Mike Reinfeldt (12/31/78 vs. New England) 29 players rds Bubba McDowell Vernon Perry Mike Reinfeldt Vernon Perry Mike Reinfeldt Vernon Perry (1/6/80 vs. Pittsburgh) Bubba McDowell (1/3/93 vs. Buffalo) Bubba McDowell (12/29/92 vs. N.Y. Jets) The Returns Vernon Perry (75 yds., 1/6/80 vs. Pittsburgh) Bubba McDowell (58 yds., 1/3/93 vs. Buffalo)
Best A Career (5 or more ret Game (3 or more ret INTER Most II Career Game Most R Career Game	81 Ouchdow None St Kickoff 48 42 40 Verage 26.6 20.8 t.) 17.0 29.0 27.8 t.) 27.0 RCEPTIC Intercepti 5 4 3 4 2 1 Return Ya 90 75 35 75 58 32 Ouchdow 1	Billy Cannon (1/1/61 vs. Los Angeles) This Returns Bobby Jancik (12/23/62 vs. Dallas) Billy Cannon (1/1/61 vs. Los Angeles) Robert Woods (12/24/78 vs. Miami) Bobby Jancik Robert Woods Allen Pinkett Zeke Moore (3-87, 12/31/67 vs. Oakland) Bobby Jancik (5-139, 12/23/62 vs. Dallas) Billy Cannon (3-81, 1/1/61 vs. Los Angeles) DNS ons Vernon Perry Mike Reinfeldt Bubba McDowell Vernon Perry (12/29/79 vs. San Diego, NFL record) Bubba McDowell (12/29/91 vs. N.Y. Jets) Mike Reinfeldt (12/31/78 vs. New England) 29 players rds Bubba McDowell Vernon Perry Mike Reinfeldt Vernon Perry (1/6/80 vs. Pittsburgh) Bubba McDowell (1/3/93 vs. Buffalo) Bubba McDowell (12/29/92 vs. N.Y. Jets) The Returns Vernon Perry (75 yds., 1/6/80 vs. Pittsburgh) Bubba McDowell (58 yds., 1/3/93 vs. Buffalo) Bubba McDowell (58 yds., 1/3/93 vs. Buffalo)
Best A Career (5 or more ret Game (3 or more ret INTER Most II Career Game Most R Career Game	81 ouchdow None st Kickoff 48 42 40 verage 26.6 20.8 t.) 17.0 29.0 27.8 t.) 27.0 RCEPTIC ntercepti 5 4 3 4 2 1 leturn Ya 90 75 35 75 58 32 ouchdow 1 st Return 75t	Billy Cannon (1/1/61 vs. Los Angeles) This Returns Bobby Jancik (12/23/62 vs. Dallas) Billy Cannon (1/1/61 vs. Los Angeles) Robert Woods (12/24/78 vs. Miami) Bobby Jancik Robert Woods Allen Pinkett Zeke Moore (3-87, 12/31/67 vs. Oakland) Bobby Jancik (5-139, 12/23/62 vs. Dallas) Billy Cannon (3-81, 1/1/61 vs. Los Angeles) DNS ONS Vernon Perry Mike Reinfeldt Bubba McDowell Vernon Perry (12/29/79 vs. San Diego, NFL record) Bubba McDowell (12/29/91 vs. N.Y. Jets) Mike Reinfeldt (12/31/78 vs. New England) 29 players Tols Bubba McDowell Vernon Perry Mike Reinfeldt Vernon Perry Mike Reinfeldt Vernon Perry Mike Reinfeldt Vernon Perry Mike Reinfeldt Vernon Perry (1/6/80 vs. Pittsburgh) Bubba McDowell (12/29/92 vs. N.Y. Jets) The Returns Vernon Perry (75 yds., 1/6/80 vs. Pittsburgh) Bubba McDowell (58 yds., 1/3/93 vs. Buffalo) Suvernon Perry (1/6/80 vs. Pittsburgh)
Best A Career (5 or more ret Game (3 or more ret INTER Most II Career Game Most R Career Game	81 Ouchdow None St Kickoff 48 42 40 Verage 26.6 20.8 t.) 17.0 29.0 27.8 t.) 27.0 RCEPTIC Intercepti 5 4 3 4 2 1 Return Ya 90 75 35 75 58 32 Ouchdow 1	Billy Cannon (1/1/61 vs. Los Angeles) This Returns Bobby Jancik (12/23/62 vs. Dallas) Billy Cannon (1/1/61 vs. Los Angeles) Robert Woods (12/24/78 vs. Miami) Bobby Jancik Robert Woods Allen Pinkett Zeke Moore (3-87, 12/31/67 vs. Oakland) Bobby Jancik (5-139, 12/23/62 vs. Dallas) Billy Cannon (3-81, 1/1/61 vs. Los Angeles) DNS ons Vernon Perry Mike Reinfeldt Bubba McDowell Vernon Perry (12/29/79 vs. San Diego, NFL record) Bubba McDowell (12/29/91 vs. N.Y. Jets) Mike Reinfeldt (12/31/78 vs. New England) 29 players rds Bubba McDowell Vernon Perry Mike Reinfeldt Vernon Perry (1/6/80 vs. Pittsburgh) Bubba McDowell (1/3/93 vs. Buffalo) Bubba McDowell (12/29/92 vs. N.Y. Jets) The Returns Vernon Perry (75 yds., 1/6/80 vs. Pittsburgh) Bubba McDowell (58 yds., 1/3/93 vs. Buffalo) Bubba McDowell (58 yds., 1/3/93 vs. Buffalo)

PLAYOFF TEAM RECORDS

(All records are single game unless otherwise indicated)

SCORING	ì
---------	---

Most Points

38 (1/3/93 vs. Buffalo)

Most Points by Opponent

56 (12/21/69, Oakland)

Most Points, Both Teams

79 (1/3/93, Buffalo 41,

Houston 38)

Fewest Points, Both Teams

13 (12/24/61, Houston 10,

San Diego 3)

Most Points Each Half

1st Half 28 (1/3/93 vs. Buffalo) 2nd Half 17 (12/23/62 vs. Dallas)

(12/31/89 vs. Pittsburgh)

Most Points Each Half by

Opponent

1st Half 35 (12/21/69, Oakland) 2nd Half 35 (1/3/93, Buffalo)

Most Points Each Quarter

14 (1/4/92 vs. Denver) 21 (12/31/78 vs. New England) 1st

2nd (1/3/93 vs. Buffalo)

7 (6 times last 1/3/93 vs.

Buffalo) 4th 14 (12/31/89 vs. Pittsburgh)

Most Points Each Quarter by

Opponent 1st

2nd

28 (12/21/69, Oakland) 17 (1/7/79, Pittsburgh)

28 (1/3/93, Buffalo) 21 (1/16/94, Kansas City) 3rd

TOUCHDOWNS

Most Touchdowns

5 (1/3/93 vs. Buffalo)

Most Touchdowns by Opponent 8 (12/21/69, Oakland)

Most Touchdowns, Both Teams

10 (1/3/93, Houston 5, Buffalo 5)

Fewest Touchdowns, Both Teams

1 (12/24/61, Houston 1,

San Diego 0)

MOST PATS

Most PATs

P

7

į

>

5 (1/3/93 vs Buffalo)

Most PATs by Opponent 8 (12/21/69, Oakland,

tied NFL record)

Most PATs, Both Teams 10 (1/3/93, Houston 5, Buffalo 5)

Fewest PATs, Both Teams

1 (12/24/61, Houston 1,

San Diego 0)

FIELD GOALS

Most Field Goals

3 (1/3/88 vs. Seattle) (12/31/89 vs. Pittsburgh)

Most Field Goals by Opponent

4 (12/31/67, Oakland) (12/31/89, Pittsburgh)

Most Field Goals, Both Teams

7 (12/31/89, Pittsburgh 4,

Houston 3)

Most Field Goals Attempted

5 (1/3/88 vs. Seattle)

Most Field Goals

Attempted by Opponent

4 (1/7/79, Pittsburgh)

(12/31/89, Pittsburgh)

Most Field Goals Attempted, Both

Teams

8 (12/31/89 vs. Pittsburgh)

SAFETIES

Most Safetier

1 (1/7/79 vs. Pittsburgh)

Most Safeties by Opponent None

FIRST DOWNS

Most First Downs

27 (1/3/88 vs. Seattle)

(1/3/93 vs. Buffalo) Most First Downs by Opponent

26 (1/4/92 vs. Denver)

Most First Downs, Both Teams

49 (1/4/92, Denver 26, Houston 23)

Fewest First Downs

10 (12/31/67 vs. Oakland)

(1/7/79 vs. Pittsburgh)

Fewest First Downs by Opponent

11 (1/3/88, Seattle)

Fewest First Downs, Both Teams 28 (12/31/67, Oakland 18,

Houston 10)

Most First Downs Rushing

11 (12/31/78 vs. New England) Most First Downs Rushing by

Opponent

15 (1/6/91, Cincinnati) Most First Downs Rushing,

Both Teams

19 (1/6/91, Cincinnati 15,

Houston 4) **Fewest First Downs Rushing**

1 (12/21/69 vs. Oakland)

Fewest First Downs Rushing by Opponent

1 (1/3/88, Seattle) **Fewest First Downs Rushing**,

Both Teams

6 (12/21/69, Oakland 5, Houston 1)

Most First Downs Passing 18 (1/3/88 vs. Seattle)

(12/31/89 vs. Pittsburgh)

(1/3/93 vs. Buffalo) Most First Downs Passing by

Opponent

17 (12/29/79, San Diego) Most First Downs Passing.

Both Teams

31 (1/3/93, Houston 18, Buffalo 13)

Fewest First Downs Passing

3 (1/7/79 vs. Pittsburgh) Fewest First Downs Passing by

Opponent

5 (12/23/62, Dallas)

Fewest First Downs Passing, Both Teams

11 (12/31/67, Oakland 6,

Houston 5) **Most First Downs Penalty**

4 (12/24/61 vs. San Diego)

Most First Downs Penalty by

Opponent

4 (12/23/62, Dallas) (12/24/88, Cleveland)

Most First Downs Penalty,

Both Teams 5 (12/24/61, Houston 4,

San Diego 1) (1/1/89, Buffalo 3, Houston 2)

Fewest First Downs Penalty, **Both Teams**

0 (1/3/88 vs. Seattle)

YARDS

Most Net Yards

455 (12/24/78 vs. Miami)

Most Net Yards by Opponent 418 (1/4/92, Denver)

Most Net Yards, Both Teams

840 (1/4/92, Houston 422,

Denver 418)

Fewest Net Yards

142 (1/7/79 vs. Pittsburgh)
Fewest Net Yards by Opponent

209 (12/24/78, Miami)

Fewest Net Yards, Both Teams

498 (12/23/79, Houston 282, Denver 216)

RUSHING

Most Attempts

54 (12/31/78 vs. New England)

Most Attempts by Opponent 54 (12/23/62, Dallas)

Most Attempts, Both Teams 84 (12/23/62, Dallas

54, Houston 30) **Fewest Attempts**

13 (1/6/91 vs. Cincinnati)

Fewest Attempts by Opponent

11 (1/3/88, Seattle) **Fewest Attempts, Both Teams**

32 (1/16/94, Kansas City 18, Houston 14)

Most Yards Gained

178 (1/3/88 vs. Seattle)

Most Yards Gained By Opponent 263 (12/31/67, Oakland)

Most Yards Gained, Both Teams

301 (12/31/67, Oakland 263, Houston 38)

Fewest Yards Gained

24 (1/6/80 vs. Pittsburgh)

Fewest Yards Gained by Opponent 29 (1/3/88, Seattle)

Fewest Yards Gained, Both Teams 110 (1/16/94, Kansas City 71,

Houston 39)

Highest Average Gain

5.2 (1/6/91 vs. Cincinnati) **Highest Average Gain by Opponent**

5.9 (12/31/89, Pittsburgh) **Lowest Average Gain**

1.1 (1/6/80 vs. Pittsburgh)

Lowest Average Gain by Opponent 2.1 (1/10/88, Denver)

Most Touchdowns

2 (12/24/88 vs. Cleveland)

Most Touchdowns by Opponent

3 (1/6/91, Cincinnati)

Most Touchdowns, Both Teams

3 (12/29/79, San Diego 2, Houston 1) (1/1/89, Buffalo 2, Houston 1) (1/6/91 Cincinnati 3,

Houston 0)

PASSING

Most Attempts

50 (1/3/93 vs. Buffalo) **Most Attempts by Opponent**

47 (12/29/79, San Diego)

Most Attempts, Both Teams 84 (1/3/93, Houston 50,

Buffalo 34) **Fewest Attempts**

15 (12/31/78 vs. New

England) **Fewest Attempts by Opponent**

14 (12/23/62, Dallas)

Fewest Attempts, Both Teams 45 (1/7/79, Houston 26, Pittsburgh 19)

Most Completions

36 (1/3/93 vs. Buffalo)

Most Completions by Opponent 25 (12/29/79, San Diego)

Most Completions, Both Teams

57 (1/3/93, Houston 36, Buffalo 21)

Fewest Completions

10 (12/23/79 vs. Denver)

(12/29/79 vs. San Diego)

Fewest Completions by Opponent 8 (12/28/80, Oakland)

Fewest Completions, Both Teams

23 (1/7/79, Houston 12, Pittsburgh 11) (12/28/80, Houston 15,

4

<

ſ

, 1

¢

4

ς

I,

ç

7

۲

Oakland 8) **Highest Completion Percentage** (20 attempts)

75.0 (1/4/92 vs. Denver)

Highest Completion Percentage by Opponent (20 attempts)

67.9 (12/24/88, Cleveland)

Lowest Completion Percentage (20 attempts)

39.1 (12/21/69 vs. Oakland)

Lowest Completion Percentage by Opponent (20 attempts) 34.5 (12/28/80, Oakland)

Most Net Yards Gained

347 (1/3/93 vs. Buffalo)

Most Net Yards Gained by

Opponent

333 (12/29/79, San Diego) **Fewest Net Yards Gained**

96 (1/7/79 vs. Pittsburgh)
Fewest Net Yards Gained by

Opponent

88 (12/23/62, Dallas)

Most Times Sacked

9 (1/16/94 vs. Kansas City) Most Times Opponent Sacked

6 (12/24/61 vs. San Diego) (12/23/62 vs. Dallas)

(12/23/79 vs. Denver)

Most Sacks, Both Teams

11 (1/16/94, Houston 9, Kansas City 2)

Fewest Sacks, Both Teams

0 (1/4/92 vs. Denver)

OILERS ON THE AIR







Gifford Nielsen



Bum Phillips

On May 4, 1994, it was announced that a new five-year agreement had been reached with KTRH to continue broadcasting all Houston Oiler football games. The '94 campaign marks the final year of the current agreement which began in 1990. KTRH had previously broadcast Oiler football from 1976-84. In addition, KTRH also broadcasts the games for basketball's Houston Rockets.

With a 50,000-watt AM signal, KTRH reaches the Louisiana, Texas, and Mexican gulf coasts. KTRH boasts Houston's highest rated news plus the top-rated "SportsBeat" nightly talk show. Their package with the Oilers includes a three-hour pre-game show, "KTRH Countdown to Kickoff," and a two-hour post-game show, including "KTRH Fan Feedback," hosted by Charlie Pallilo and Rich Lord. In addition, KTRH carries Oiler-related shows starring Head Coach Jack Pardee and DT Ray Childress.

Handling the play-by-play chores for his first season will be KTRH Sports Director (and co-host of "SportsBeat") Russ Small who was the Oilers' color analyst from 1992-93. Small joined KTRH in June of 1992 after serving as Sports Director at WXYT Radio in Detroit where he also served as the play-by-play man for Michigan State football and basketball. Serving as the color commentator will be KHOU-TV Sports Director Gifford Nielsen. Nielsen, who previously served in the same capacity for the Oilers from 1985-87, is a former star quarterback at Brigham Young and for the Oilers (1978-83).

The third man in the booth will again be football analyst Bum Phillips, who remains one of the all-time most popular Houston sports figures. He served as the Oilers' head coach from 1975-80 and is the winningest coach in franchise history with a 55-35 record. Phillips also was the head coach for the New Orleans Saints from 1981-85.

Following is a tentative list of radio stations on the Houston Oilers' Network in 1994:

Al-H	WNTS 1470 AM
Abilene	NI113, 1470 AV
Alpine	KVLF, 1240 AM
Amarillo	KPUR, 1140 AM
Austin	KLBJ, 590 AM
Beaumont	
Big Spring	KBST, 1490 AM
Brenha	KWHI, 1280 AM
Bryan/College Station	
Carthage	
Center	KDET, 102.3 FM
Clinton, OK	
Columbus	KULM, 98.3 FM
Corpus Christi	KDAE, 1590 AM
Crockett	KBHT, 93.5 FM
Dallas	KTCK, 1310 AM
El Campo	KULP, 1390 AM
Harlingen	KVJY, 840 AM
Huntsville	

Jasper	KTXJ, 1350 AM
Lake Charles, LA	KEZM, 1310 AM
	KPET, 690 AM
Liberty	
Longview	KFRO, 1370 AM
Midland/Odessa	KCRS, 550 AM
Nacogdoches	
Norman, OK	
	KOGT, 1600 AM
San Angelo	KXQZ, 1260 AM
San Antonio	
San Marcos	KUOL, 1470 AM
Tyler	
Waco	
Wagoner, OK	
Woodville	
Yoakum	

PRE-SEASON TV







Gifford Nielsen

In March of 1990, the Oilers entered into an agreement with Raycom Sports and Entertainment to televise Oiler pre-season games beginning in 1990. As the nation's leading independent sports programmer, Raycom produces and markets college football and basketball packages for the Big Eight, Big Ten, Metro, PAC-10, Southwest, and Atlantic Coast Conferences.

Raycom will televise two of the Oilers' five pre-season games with the additional contests being aired nationally by ABC, ESPN, and NBC. Carrying Raycom's production of Oiler pre-season games will be Houston's KHOU-TV (Channel 11, CBS affiliate). KHOU will air both games on a live basis. The 1994 package kicks off with live coverage of the opener against the Kansas City Chiefs on Sunday, July 31. Houston then hosts the San Diego Chargers in San Antonio's Alamodome on Saturday, August 6. On Monday, August 15 in part of the NFL American Bowl series, the Oilers will travel to Mexico City for their annual pre-season meeting with the Dallas Cowboys in a game that will be nationally televised by ABC. The Oilers return to the Alamodome on Saturday, August 20 to face the defending AFC Champion Buffalo Bills for a nationally televised game on ESPN. Houston will close out their pre-season slate on Saturday, August 27 when the Los Angeles Raiders invade the Astrodome in an NBC match-up.

Raycom's Oiler play-by-play announcer will be Dave Barnett who is very familiar to sports fans around the Southwest. Barnett has done play-by-play for baseball's Texas Rangers and basketball's Dallas Mavericks, plus for SMU, North Texas State, and the Southwest Conference Game of the Week, Joining Barnett in the booth as color analyst is KHOU Sports Director Gifford Nielsen, Nielsen, who also serves in the same capacity for the Oilers' flagship station (KTRH-radio), is a

former star quarterback at BYU and for the Oilers (1978-83).

SPANISH RADIO



Rolando Becerra



Rick Vasquez

For the sixth consecutive season, all Oiler games will be broadcast in Spanish. This season, KLAT (AM 1010), known in the Houston Hispanic community as "La Tremenda," will again carry all of the Oiler action. Joining KLAT on the Oilers' Spanish radio network will be San Antonio's KSAH.

KLAT is considered Houston's leading Spanish radio station and has been broadcasting entirely in Spanish since 1979. KLAT is owned by Tichenor Media System, the largest Spanish station ownership group in the nation. Tichenor also owns stations in Chicago, New York, Miami, San Antonio, El Paso, Corpus Christi, and Rio Grande Valley.

Handling play-by-play chores for his first season will be Rolando Becerra who has been one of Houston's top sports reporters and talk show hosts for KLAT and other Spanish stations since 1980. Becerra has also served as the Spanish play-by-play announcer for the Houston Astros (1986-92) and Houston Rockets (1988-93). Joining Becera in the booth as analyst will be Rick Vasquez who served as the Oilers' Spanish play-by-play man in 1993 and color commentator for the second half of 1992. Vasquez had previously been the play-by-play announcer for Sam Houston State football. Serving as KLAT pre- and post-game host will be KTMD-TV Sports Director Luis Rodriguez.

MEDIA INFORMATION

CREDENTIALS: Media representatives who do not have press credentials for the entire season (but will be working for an accredited media outlet on an immediate deadline) may request them on a single-game basis. Telephone or written requests must be made at least three working days in advance to Dave Pearson, Director of Media Relations and Services, Houston Oilers, 6910 Fannin Street, Houston, Texas 77030 (713/797-9111). Reserved credentials can be picked up at Press Will Call, located at the Astrodome's Loading Dock, on the day of the game.

PHOTOGRAPHERS: Photographers with accredited media outlets on an immediate deadline may request credentials on a single-game basis from the Oilers' Media Relations Department. Due to space limitations, it is not possible to issue credentials to freelance photographers. Field photographers are reminded to remain outside of the bench areas.

PRESS BOX: To get to the Astrodome press box, enter the stadium at the Loading Dock entrance between the West and South gates (where the TV trucks are parked). Take the press elevator to Level 5 and turn right on the concourse. Follow the concourse until it ends and you will be in the working press area. Visiting radio is located in Booth 567 while network TV announcers will be in Booth 571. All broadcasting booths are located on the fifth floor concourse. Only credentials issued by the Houston Oilers will be honored for admittance to the Astrodome.

LOCKER ROOMS: Admission to the home and visiting locker rooms is governed by each individual team. Only media representatives with proper credentials will be admitted into the locker rooms. No one will be admitted into the locker rooms prior to or during the game. Your press credential is good for admittance to both locker rooms. To reach the Oilers' locker room from the press box, take the fifth floor concourse to Aisle 561 and turn left to the elevator. The Oilers' locker room is on Level 2 (on the left as you exit the elevator). To reach the visiting team's locker room, proceed past the Oilers' locker room to the concourse and turn left. Follow the concourse until it ends at Aisle 226. Turn left through the double doors and it will be on the left.

PARKING: Press parking at the Astrodome is very limited. Single game parking requests should be made when requesting your credential and will be processed on a "first come-first served" basis. Media with parking passes should use the main Astrodome entrance at Murworth and Kirby.

TELEPHONES: Pool telephones for credit card or collect calls are available in the Astrodome press box. Any media member desiring to have their own press box telephone must order it directly from Beverly Blankenship, FCI (lines) at (713) 853-8119. Media may rent instru-

ments directly from the Oilers at a per-game rate of \$25 while still ordering lines from FCI.

COPY TRANSMISSION: Copy transmission is available at every Houston Oiler home game. The transmission representative is Tom Moen, 1719 Fairview Avenue, Houston, Texas 77006, (713) 661-3324.

FIELD ACCESS: Only working photographers, TV camera personnel and club/stadium officials are permitted on the field during the game. Media members with press box credentials are allowed on the field with five minutes remaining in the fourth quarter. Your cooperation in this matter is greatly appreciated.

GAME INFORMATION: The Astrodome press box telephone number for all game information inquiries is (713) 791-9118.

INTERVIEWS: Head Coach Jack Pardee will be available to the media daily following practice. The best time to schedule player interviews is immediately following practice. Please contact the Media Relations Department to arrange.

PRACTICE DIRECTIONS: The Oilers' regular season practice facility is located at 2727 El Camino in Houston. To get there from Loop 610, take the Fannin Street exit and turn north. Go to the first light and turn right on Holly Hall. Follow through four-way stop sign. Make first left after railroad tracks on El Rio. At the end of the street, the road will curve to the right and become El Camino. The Oilers' complex will be on the left.

COVERING THE OILERS

WRITERS REGULARLY ASSIGNED TO CLUB

JOHN McCLAIN, Houston Chronicle (AM/PM), 801 Texas (77002), 713/220-7891.

RICHARD DEUTSCH, Houston Post (AM), 4747 Southwest Freeway (77027), 713/840-5869.

MIKE LUTZ, Associated Press, 1100 Milam, Suite 3377 (77002), 713/659-4321; AP Night Number: 800/442-7189.

CLIFFORD BROYLES, San Antonio Express-News (AM), P.O. Box 2171, San Antonio (78297), 210/225-7411.

PAT TURNER, Beaumont Enterprise (AM), P.O. Box 3071, Beaumont

(77704), 409/838-2892.

BOB WEST, Pt. Arthur News (AM), P.O. Box 789, Pt. Arthur (77641), 409/985-5541.

RANDY RIGGS, Austin American-Statesman (AM), P.O. Box 670,

Austin (78767), 512/445-3600.

JIM CARLEY, Oiler News (Weekly), 2743 Ferry Landing, Sugar Land (77478), 713/265-2542.

WRITERS AND COLUMNISTS

HOUSTON CHRONICLE (AMPM), 801 Texas (77002), 713/220-7891. S.E.—Dan Cunningham. Columnists—Ed Fowler, Fran Blinebury, Dale Robertson. NFL Writers—Jody Goldstein, John Lopez, Bill Sullivan. TV Sports-Terry Blount.

HOUSTON POST (AM), 4747 Southwest Freeway (77027), 713/840-5869. S.E.—Rich Luna. Columnists—Mickey Herskowitz, Kenny Hand, Ray Buck. NFL Writer—Melanie Hauser. TV Sports—Jay Frank.

THE DEFENDER, P.O. Box 8005 (77288), 713/663-7716, Ralph Cooper. FORWARD TIMES, P.O. Box 8346 (77288), 713/526-4727, Bud Johnson.

THE INFORMER, P.O. Box 3086 (77253), 713/527-8261, Jerry Gaither.

HOUSTON STAR, P.O. Box 20226, Dept. 3 (77225), 713/660-6430, Joe Booker.

HOUSTON SUN, 1520 Isabella (77004), 713/524-4474, Darrell Simon.

Ç

F

TV AND RADIO SPORTSCASTERS

KPRC-TV (NBC, Channel 2), 8181 Southwest Freeway (77074), 713/771-6837. Sports Dir.—Craig Roberts, Bart Enis, Lisa Malosky.

KHOU-TV (CBS, Channel 11), 1945 Allen Parkway (77019), 713/521-4375. Sports Dir.—Gifford Nielsen, Matt Musil, Butch Alsandor.

KTRK-TV (ABC, Channel 13), 3310 Bissonnet (77005), 713/663-4539.
Sports Dir.—Bob Allen, Tim Melton.

KRIV-TV (Fox, Channel 26), 3935 Westheimer (77027), 713/625-1904. Sports Dir.—Mark Berman, Steve Mark, Keith Calkins.

KXLN-TV (Spanish, Channel 45), 9440 Kirby Drive (77054), 713/662-4545. Sports Dir.—Carlos Arranda.

KTMD-TV (Spanish, Channel 48), 3903 Stoney Brook (77063), 713/789-4939. Sports Dir.—Luis Rodriguez.

KNWS-TV (Independent, Channel 51), 8440 Westpark (77063), 713/974-6397. Sports—John Granato, Todd Freed.

LIBERTY SPORTSCOM PRIME (Cable), 5251 Gulfton (77081), 713/661-0078, Sports Dir.—Bill Worrell.

KTRH (740 AM), 510 Lovett Blvd. (77006), 713/526-0087. Sports Dir.— Russ Small, Tom Franklin, Rich Lord, Charlie Pallilo, Dave Dalati, Tony Ortiz.

KSEV/KPRC (700 AM, 950 AM), 11767 Katy Freeway, Suite 1170 (77079), 713/588-4800. Sports Dir.—Dan Patrick, John O'Reilly, Ed Fowler, Daron Jones, Matt Thomas, Rod Brooks.

KILT (610 AM), 500 Lovett Blvd. (77006), 713/526-3417. Chris Begala, Jim Carola, Pat Hernandez.

KIKK (650 AM), 6306 Gulfton Drive (77081), 713/981-9600. Peggy Tuck. KCOH (1430 AM), 5011 Almeda (77004), 713/522-1001. Sports Dir.— Ralph Cooper.

KNUZ/KQUE (1230 AW103 FM), 4701 Caroline (77004), 713/523-4254. Sports Dir.—Wes Johnson, Glenn Richards, Rod Evans.

KYOK (1590 AM), 24 Greenway Plaza (77046), 713/623-0102. Kim Davis, Max Edison.

TEXAS STATE NETWORK, 7901 Carpenter Frwy., Dallas (75247), 214/631-2408. Sports Dir.—Roger Emrich.



1994 OPPONENTS

ARIZONA CARDINALS

Game #13, Sun., Dec. 4 3:00 P.M., Astrodome

ADDRESS: 8701 S. Hardy, Tempe, AZ 85284

Tempe, AZ 85284 **PHONE:** (602) 379-0101 **PRESIDENT:** Bill Bidwill

GENERAL MANAGER/HEAD COACH: Buddy Ryan DIRECTOR OF PUBLIC RELATIONS: Paul Jensen

CONFERENCE, DIVISION: National, Eastern STADIUM: Sun Devil Stadium (73,521)

TEAM COLORS: Cardinal Red, Black, and White

1993 RECORD: 7-9

1993 RUSHING LEADER: Ron Moore, 263 att., 1018 yards, 9 TDs 1993 PASSING LEADER: Steve Beuerlein, 258 of 418, 3164 yards, 18 TDs, 17 INTs

1993 RECEIVING LEADER: Larry Centers, 66 for 603 yards, 3 TDs

1993 PRO BOWLERS: P Rich Camarillo OILERS VS. CARDINALS: 2-3 PARDEE VS. CARDINALS: 5-3

BUFFALO BILLS

Pre-Season Game #4, Sat., Aug. 20 7:00 P.M., Alamodome Game #3, Sun., Sept. 18 12:00 P.M., Astrodome



PRESIDENT: Ralph C. Wilson, Jr. GENERAL MANAGER: John Butler

HEAD COACH: Mary Levy
MEDIA RELATIONS DIRECTOR: Scott Berchtold

CONFERENCE, DIVISION: American, Eastern STADIUM: Rich Stadium (80.290)

TEAM COLORS: Royal Blue, Scarlet Red, and White 1993 RECORD: 12-4

1993 RUSHING LEADER: Thurman Thomas, 355 att., 1315 yards, 6 TDs 1993 PASSING LEADER: Jim Kelly, 288 of 470, 3382 yards, 18 TDs,

18 INTs.
1993 RECEIVING LEADER: Pete Metzelaars, 68 for 609 yards, 4 TDs.
1993 PRO BOWLERS: T Howard Ballard, LB Cornelius Bennett, CB Nate
Odomes, WR Andre Reed, DE Bruce Smith. ST Steve Tasker, RB Thurman Thomas
OILERS VS. BILLS: 20-12 (0-2, playoffs)

PARDEE VS. BILLS: 20-12 (0-2, playoffs)

CINCINNATI BENGALS

Game #4, Sun., Sept. 25 3:00 P.M., Astrodome Game #10, Sun., Nov. 13 12:00 P.M., Riverfront Stadium

ADDRESS: 200 Riverfront Stadium, Cincinnati, OH 45202

PHONE: (513) 621-3550 PRESIDENT: John Sawyer

VICE PRESIDENT/GENERAL MANAGER: Mike Brown

HEAD COACH: David Shula

PUBLIC RELATIONS DIRECTOR: Jack Brennan CONFERENCE, DIVISION: American, Central

STADIUM: Riverfront (60,389)

TEAM COLORS: Black, Orange, and White

1993 RECORD: 3-13

1993 RUSHING LEADER: Harold Green, 215 att., 589 yards, 0 TD 1993 PASSING LEADER: David Klingler, 190 of 343, 1935 yards, 6 TDs, 9 INTs

1993 RECEIVING LEADER: Jeff Query, 56 for 654 yards, 4 TDs.

1993 PRO BOWLERS: None

OILERS VS. BENGALS: 25-24-1 (0-1, playoffs)
PARDEE VS. BENGALS: 8-1 (0-1, playoffs)







CLEVELAND BROWNS

Game #6, Thur., Oct. 13 7:00 P.M., Astrodome Game #12, Sun., Nov. 27 12:00 P.M., Cleveland Stadium

ADDRESS: 80 First Avenue, Berea, OH 44017-0679 PHONE: (216) 891-5000

OWNER/PRESIDENT: Arthur B. Modell

DIRECTOR OF PLAYER PERSONNEL: Mike Lombardi

HEAD COACH: Bill Belichick

PUBLIC RELATIONS DIRECTOR: Kevin Byrne CONFERENCE, DIVISION: American, Central

STADIUM: Cleveland (78,512)

TEAM COLORS: Seal Brown, Orange, and White

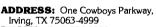
1993 RECORD: 7-9
1993 RUSHING LEADER: Tormmy Vardell, 171 att., 644 yards, 3 TDs
1993 PASSING LEADER: Vinny Testaverde, 130 of 230, 1797 yards, 14 TDs, 9 INTs

1993 RECEIVING LEADER: Eric Metcalf, 63 for 539 yards, 2 TDs 1993 PRO BOWLERS: RB Eric Metcalf, DT Michael Dean Perry OILERS VS. BROWNS: 20-27 (1-0, playoffs)

PARDEE VS. BROWNS: 8-1

DALLAS COWBOYS

Pre-Season Game #3, Sat., Aug. 15 7:00 P.M., Mexico City Game #2, Sun., Sept. 11 3:00 P.M., Texas Štadium



PHONE: (214) 556-9900 OWNER/PRESIDENT: Jerry Jones VICE-PRESIDENT: Stephen Jones

HEAD COACH: Barry Switzer

PUBLIC RELATIONS DIRECTOR: Rich Dalrymple

CONFERENCE, DIVISION: National, Eastern STADIUM: Texas Stadium (65,024)

TEAM COLORS: Royal Blue, Metallic Silver, and White

1993 RECORD: 12-4

1993 RUSHING LEADER: Emmitt Smith, 283 att., 1486 yards, 9 TDs 1993 PASSING LEADER: Troy Aikman, 271 of 392, 3100 yards, 15 TDs, 6 INTs

1993 RECEIVING LEADER: Michael Irvin, 88 for 1330 yards, 7 TDs 1993 PRO BOWLERS: QB Troy Aikman, S Thomas Everett, WR Michael Irvin, FB Daryl Johnston, DT Russell Maryland, G Nate Newton, LB Ken Norton, TE Jay Novacek, RB Emmitt Smith C Mark Stepnoski, T Erik Williams OILERS VS. COWBOYS: 3-4
PARDEE VS. COWBOYS: 3-5 (0-1, playoffs)

INDIANAPOLIS COLTS

Game #1, Sun., Sept. 4 12:00 P.M., Hoosier Dome

ADDRESS: 7001 West 56th Street.

Indianapolis, IN 46254 PHONE: (317) 297-2658

Ð

PRESIDENT/TREASURER: Robert Irsay

VP/GENERAL MANAGER: James Irsay VP/DIRECTOR OF PLAYER OPERATIONS: Bill Tobin

HEAD COACH: Ted Marchibroda

PUBLIC RELATIONS DIRECTOR: Craig Kelley CONFERENCE, DIVISION: American, Eastern

STADIUM: Hoosier Dome (60,129)

TEAM COLORS: Royal Blue and White **1993 RECORD:** 4-12

1993 RUSHING LEADER: Roosevelt Potts, 179 att., 711 yards, 0 TD 1993 PASSING LEADER: Jeff George, 234 of 407, 2526 yards, 8 TDs,

6 INTs 1993 RECEIVING LEADER: Reggie Langhorne, 85 for 1038 yards, 3 TDs 1993 PRO BOWLERS: None

OILERS VS. COLTS: 7-6 PARDEE VS. COLTS: 2-2





KANSAS CITY CHIEFS

Pre-Season Game #1, Sun., July 31 8:00 P.M., Arrowhead Game #15, Sun., Dec. 18 3:00 P.M., Arrowhead

ADDRESS: One Arrowhead Drive,

Kansas City, MO 64129 PHONE: (816) 924-9300 FOUNDER: Lamar Hunt

PRESIDENT/GENERAL MANAGER: Carl Peterson

HEAD COACH: Marty Schottenheimer
PUBLIC RELATIONS DIRECTOR: Bob Moore CONFERENCE, DIVISION: American, Western

STADIUM: Arrowhead (78,067)

TEAM COLORS: Red, Gold, and White

1993 RECORD: 11-5

1993 RUSHING LEADER: Marcus Ailen, 206 att., 764 yards, 12 TDs 1993 PASSING LEADER: Joe Montana, 181 of 298, 2144 yards, 13 TDs, 7 INTs

1993 RECEIVING LEADER: Willie Davis, 52 for 909 yards, 7 TDs 1993 PRO BOWLERS: RB Marcus Allen, T John Alt, QB Joe Montana,

DE Neil Smith, LB Derrick Thomas

OILERS VS. CHIEFS: 17-21 (0-2, playoffs) PARDEE VS. CHIEFS: 5-0 (0-1, playoffs)

LOS ANGELES RAIDERS

Pre-Season Game #5, Sat., Aug. 27 1:00 P.M., Astrodome Game #8, Sun., Oct. 30 3:00 P.M., Memorial Coliseum

ADDRESS: 332 Center Street. El Segundo, CA 90245

PHONE: (310) 322-3451 PRESIDENT: Al Davis

EXECUTIVE ASSISTANT: Al LoCasale

HEAD COACH: Art Shell **PUBLICATIONS:** Mike Taylor

CONFERENCE, DIVISION: American, Western **STADIUM:** Los Angeles Memorial Coliseum (68,000)

TEAM COLORS: Silver and Black

1993 RECORD: 10-6

1993 RUSHING LEADER: Greg Robinson, 156 att., 591 yards, 1 TD 1993 PASSING LEADER: Jeff Hostetler, 236 of 419, 3242 yards, 14 TDs, 10 INTs

1993 RECEIVING LEADER: Tim Brown, 80 for 1180 yards, 7 TDs 1993 PRO BOWLERS: WR Tim Brown, DE Howie Long, CB Terry McDaniel, G Max Montoya, G Steve Wisniewski

OILERS VS. RAIDERS: 13-19 (0-3, playoffs) PARDEE VS. RAIDERS: 1-2

NEW YORK GIANTS

Game #11, Mon., Nov. 21 8:00 P.M., Astrodome

ADDRESS: Giants Stadium, East Rutherford, NJ 07073

PHONE: (201) 935-8111 PRESIDENT/Co-CEO: Wellington T. Mara CHAIRMAN/Co-CEO: Preston Robert Tisch

VICE-PRESIDENT/GENERAL MANAGER: George Young

HEAD COACH: Dan Reeves

PUBLIC RELATIONS DIRECTOR: Pat Hanion CONFERENCE, DIVISION: National, Eastern

STADIUM: Giants Stadium (77,311) TEAM COLORS: Blue, Red, and White

1993 RECORD: 11-5 1993 RUSHING LEADER: Rodney Hampton, 292 att., 1077 yards, 5 TDs 1993 PASSING LEADER: Phil Simms, 247 of 400, 3038 yards, 15 TDs,

9 INTs 1993 RECEIVING LEADER: Mark Jackson, 58 for 708 yards, 4 TDs 1993 PRO BOWLERS: RB Rodney Hampton, C Bart Oates, QB Phil Simms OILERS VS. GIANTS: 0-4

PARDEE VS. GIANTS: 5-3





٩



NEW YORK JETS

Game #16, Sat., Dec. 24 3:00 P.M., Astrodome

ADDRESS: 1000 Fulton Avenue, Hempstead, NY 11550

PHONE: (516) 538-6600

CHAIRMAN OF THE BOARD: Leon Hess

VICE PRESIDENT/GENERAL MANAGER: Dick Steinberg

HEAD COACH: Pete Carroll

PUBLIC RELATIONS DIRECTOR: Frank Ramos CONFERENCE, DIVISION: American, Eastern

STADIUM: Giants Stadium (76,891)

TEAM COLORS: Kelly Green and White

1993 RECORD: 8-8

1993 RUSHING LEADER: Johnny Johnson, 198 att., 821 yards, 3 TDs 1993 PASSING LEADER: Boomer Esiason, 288 of 473, 3421 yards,

16 TDs, 11 INTs

1993 RECEIVING LEADER: Johnny Johnson, 67 for 641 yards, 1 TD

1993 PRO BOWLERS: None

OILERS VS. JETS: 17-12-1 (1-0, playoffs)
PARDEE VS. JETS: 3-1 (1-0, playoffs)

PHILADELPHIA EAGLES

Game #7, Mon., Oct. 24 8:00 P.M., Veterans Stadium

ADDRESS: 3501 South Broad Street,

Philadelphia, PA 19148 **PHONE:** (215) 463-2500

OWNER: Jeffrey Lurie
PRESIDENT/CHIEF OPERATING OFFICER: Harry Gamble

HEAD COACH: Rick Kotite

PUBLIC RELATIONS DIRECTOR: Ron Howard CONFERENCE, DIVISION: National, Eastern STADIUM: Veterans Stadium (65,178)

TEAM COLORS: Kelly Green, Silver, and White

1993 RECORD: 8-8

1993 RUSHING LEADER: Herschel Walker, 174 att., 746 yards, 1 TD 1993 PASSING LEADER: Bubby Brister, 181 of 309, 1905 yards, 14 TDs, 5 INT.

1993 RECEIVING LEADER: Herschel Walker, 75 for 610 yards, 3 TDs

1993 PRO BOWLERS: CB Eric Allen, LB Seth Joyner

OILERS VS. EAGLES: 0-5 PARDEE VS. EAGLES: 3-5

PITTSBURGH STEELERS

Game #5, Mon., Oct. 3 8:00 P.M., Three Rivers Stadium Game #9, Sun., Nov. 6 12:00 P.M., Astrodome

ADDRESS: 300 Stadium Circle, Pittsburgh, PA 15212 **PHONE:** (412) 323-1200

PRESIDENT: Daniel M. Rooney
DIR. OF FOOTBALL OPERATIONS: Tom Donahoe

HEAD COACH: Bill Cowher

PUBLIC RELATIONS DIRECTOR: Rob Boulware CONFERENCE, DIVISION: American, Central

STADIUM: Three Rivers (59,600)
TEAM COLORS: Black and Gold

1993 RECORD: 9-7

6

1993 RUSHING LEADER: Leroy Thompson, 205 att., 763 yards, 3 TDs 1993 PASSING LEADER: Neil O'Donnell, 270 of 486, 3208 yards,

14 TDs, 7 INTs

1993 RECEIVING LEADER: Eric Green, 63 for 942 yards, 5 TDs **1993 PRO BOWLERS:** PK Gary Anderson, C Dermontti Dawson, RB Barry

Foster, LB Kevin Greene, LB Greg Lloyd, CB Rod Woodson

OILERS VS. RAIDERS: 18-29 (0-3, playoffs)

PARDEE VS. RAIDERS: 4-6







SAN DIEGO CHARGERS

Pre-Season Game #2, Sat., Aug. 6 7:00 P.M., Alamodome

ADDRESS: 9449 Friars Road, San Diego, CA 92108 PHONE: (619) 280-2111

CHAIRMAN/PRESIDENT: Alex Spanos

EXEC. VP/GENERAL MANAGER: Bobby Beathard

HEAD COACH: Bobby Ross

PUBLIC RELATIONS DIRECTOR: Bill Johnston CONFERENCE, DIVISION: American, Western

STADIUM: Jack Murphy (60,836)

TEAM COLORS: Navy Blue, White, and Gold

1993 RECORD: 8-8

1993 RUSHING LEADER: Marion Butts, 185 att., 746 yards, 4 TDs 1993 PASSING LEADER: Stan Humphries, 173 of 324, 1981 vards,

12 TDs, 10 INTs

1993 RECEIVING LEADER: Anthony Miller, 84 for 1162 yards, 7 TDs 1993 PRO BOWLERS: RB Marion Butts, WR Anthony Miller, DE Leslie O'Neal, LB Junior Seau

OILERS VS. CHARGERS: 13-18-1 (3-0, playoffs)

PARDEE VS. CHARGERS: 3-1

SEATTLE SEAHAWKS

Game #14, Sun., Dec. 11 3:00 P.M., Astrodome

ADDRESS: 11220 N.E. 53rd Street.

Kirkland, WA 98033 **PHONE:** (206) 827-9777 **OWNER:** Ken Behring

VICE PRESIDENT/FOOTBALL OPERATIONS: Chuck Allen

HEAD COACH: Tom Flores

PUBLIC RELATIONS DIRECTOR: Gary Wright CONFERENCE, DIVISION: American, Western

STADIUM: Kingdome (66,000)

TEAM COLORS: Blue, Green, and Silver 1993 RECORD: 6-10

1993 RUSHING LEADER: Chris Warren, 273 att., 1072 yards, 7 TDs **1993 PASSING LEADER:** Rick Mirer, 274 of 486, 2833 yards, 12 TDs,

17 INTs

1993 RECEIVING LEADER: Brian Blades, 80 for 945 yards, 3 TDs 1993 PRO BOWLERS: DT Cortez Kennedy, S Eugene Robinson OILERS VS. SEAHAWKS: 4-4 (1-0, playoffs)

PARDEE VS. SEAHAWKS: 2-2

1994 HOTEL LISTING

KANSAS CITY (Games--7/31, 8:00 PM CDT; 12/18, 3:00 PM CDT) Hotel: Adam's Mark Hotel (night of 7/30)

(816) 737-0200

Hotel: The Westin Crown Center (night of 12/17)

(816) 474-4400

DALLAS (Games -8/15, 7:00 PM CDT; 9/11, 3:00 PM CDT)

Hotel: Presidente Inter-Continental Hotel (nights of 8/13-14)

011/525/327-7700

Hotel: DFW Hilton (night of 9/10) (817) 481-8444

INDIANAPOLIS (Game—9/4, 1:00 PM EST)
Hotel: The Westin Hotel (night of 9/3)

(317) 262-8100

PITTSBURGH (Game-

-10/3, 9:00 PM EST) Hotel: Pittsburgh Airport Marriott (night of 10/2)

(412) 788-8800 (412)

LOS ANGELES RAIDERS (Game—10/30, 1:00 PM PST)

Hotel: Inter-Continental Los Angeles (night of 10/29)

(213) 617-3002

CINCINNATI (Game—11/13, 1:00 PM EST)

Hotel: The Westin Hotel (night of 11/12) (513) 621-7700

CLEVELAND (Game—11/27, 1:00 PM EST) Hotel: Marriott Society Center (night of 11/26) (216) 696-9200

310

¢

THE ASTRODOME



The Houston Oilers play their home games in the "new and improved" Astrodome. Since 1988, more than 10,000 seats have been added to the Astrodome's capacity, thus making its seating availability now comparable to other domed stadiums. In early 1988, a state-ofthe-art "Magic Carpet" AstroTurf system was installed by AstroTurf Industries, making the Astrodome the only artificial turf stadium in America with entirely separate fields for both football and baseball. In addition, construction has been completed on 65 "Columbia Suite" luxury boxes.

Officially named the Harris County Domed Stadium, the Astrodome was financed by an \$18 million general obligation bond which passed in January of 1961. The cost of the project, including off-site improvements, land acquisition, engineering fees, site roads, and parking lot paving was \$31.6 million.

In 1982, a \$42 million improvement program updated all of the Astrodome Complex. Financed by Harris County's portion of the hotelmotel tax, the renovations included the installation of the first Dia-

mond Vision screen in the Astrodome scoreboard.

The stadium structure itself covers 9 1/2 acres, and the entire complex, including exhibition halls and parking areas, covers 260 acres. The outside diameter of the stadium structure is 710 feet and the floor of the stadium is approximately 25 feet below normal ground level, affording minimum vertical travel by fans.

The permanent roof of the dome, which has a clear span of 642 feet (twice that of any previous structure), has a maximum height of 208 feet above the playing field. This would allow the construction of an 18-story building under the roof. The roof can withstand hurricane

winds of 135 m.p.h. and gusts of 165 m.p.h.

The playing surface of the Astrodome is AstroTurf. Initially only the infield was covered with the man-made turf. On July 19, 1966 the entire surface of the Astrodome was covered with AstroTurf. A new surface was installed in April, 1978, and again in February, 1988.

There are 51,000 cushioned, upholstered theatre seats in the stadium and 4,000 pavilion seats with cushioned, upholstered seats and wooden backs. The seating capacities are 54,313 for baseball, 59,905 for football, 68,000 for conventions and a maximum of 74,000 for boxing and similar events. To convert from baseball to football seating, the stands holding additional seats move around on steel rails un-

til they parallel the football sidelines.

The Astrodome's new scoreboard features pertinent information throughout all events. The 'Dome is one of the only stadiums in the country that now boasts two Diamond Vision screens. Each Diamond Vision is a 26 1/2 by 37 1/2-foot screen that brings field action, including instant replays, up-close for spectators. The screen's clear picture is the product of a 35-mm tube with 43,200 CRT's (a home television set has one CRT). The Diamond Vision's brain is a state-of-the-art computer, operated by a nine-person crew that includes technicians and cameramen.


THE ALAMODOME



Once again this season, the Oilers will play two pre-season games in San Antonio's Alamodome. Houston will take on the San Diego Chargers on August 6 and the defending AFC Champion Buffalo Bills on August 20. It was also announced this past April that the annual Governor's Cup pre-season contest between the Oilers and the Dallas Cowboys will be played in the Alamodome from 1995-97. The Oilers had the privilege of playing the first-ever football game in the Alamodome on August 7, 1993 against the New Orleans Saints.

Already considered one of the nation's premier domed stadiums, the Alamodome hosted its first event in May, 1993. Construction began in November, 1990 and the facility was completed on schedule at a cost of approximately \$186 million. Financed by a 1/2 cent sales tax, the Alamodome is expected to be debt-free in 1994.

The Alamodome's seating capacity for football is 65,000 and for basketball is 21,372 (can increase to 35,000). The stadium, which sits on a site of 57 acres, features 160,000 gross square feet of exhibit space and 16 field level conference rooms. It has 12,000 retractable seats which is the largest retractable seating unit in the world. Additionally, the Alamodome is the only building in North America with two permanent ice rinks. During major events, the Alamodome has the capacity of satellite transmission to countries throughout the world.



TRINITY UNIVERSITY

"The Summer Home of the Houston Oilers"



Trinity's William H. Bell Athletic Center

The summer of 1994 marks the Oilers' fourth training camp at Trinity University in San Antonio. Trinity is a nationally-recognized liberal arts and sciences university that has been consistently ranked as one of the nation's top colleges by U.S. News & World Report.

With an enrollment of approximately 2,500, Trinity's student population includes representation from all 50 states and several foreign countries. Hailing from a diversity of geographic, ethnic (minority enrollment is 18 percent), and socio-economic backgrounds, the one

characteristic Trinity students do share is academic talent.

More than 65 percent of the University's incoming freshmen rank in the top 10 percent of their high school graduating class. Increasingly, Trinity students receive prestigious national awards, including National Science Foundation grants, Truman Scholarships, National Endowment for the Humanities, Young Scholars Awards, Mellon Fellows, and the Goldwater Scholarship in Science. Also active volunteers, Trinity students devote more than 6,000 hours each year to community service in San Antonio nursing homes, homeless shelters, and tutoring in literacy programs.

Athletically, Trinity fields varsity teams in 12 sports, and the University is a member of the Southern Collegiate Athletic Conference. Trinity boasts men's and women's programs in NCAA Division III with participation in sports such as football, basketball, baseball, tennis, volley-

ball, cross country, soccer, track, and golf.

The 117-acre campus, located just north of downtown, offers a panoramic view of the San Antonio skyline. The newly-renovated William H. Bell Athletic Center, a state-of-the-art indoor athletic complex, features a basketball court, a modern weight-training area, an aerobics studio, and a natatorium. Recently, the Bell Center received a national award for indoor facility management. The Oilers will do most of their outdoor training in Trinity's E.M. Stevens Football Stadium.

Founded in 1869 in Tehuacana, Texas, Trinity was moved to Waxahachie, Texas in 1902, and to San Antonio in 1942. In 1952, Trinity moved to its current location, the "Skyline Campus" that overlooks the

city.

NFL PERSONNEL GUIDE

WAIVERS: The waiver system is a procedure by which player contracts or NFL rights to players are made available by a club to other clubs in the League. During the procedure, the 27 other clubs either file claims to obtain the players or waive the opportunity to do so-thus the term "waiver". Claiming clubs are assigned players on a priority based on the inverse of won-and-lost standing. The claiming period normally is 10 days during the off-season and 24 hours from early July through December. In some circumstances, another 24 hours is added on to allow the original club to rescind its action (known as a recall of a waiver request) and/or the claiming club to do the same (known as withdrawal of a claim). If a player passes through waivers unclaimed and is not recalled by the original club, he becomes a free agent. All waivers from July through December are no-recall and no withdrawal. Under the Collective Bargaining Agreement, from the beginning of the waiver system each year through the trading deadline (October 11, 1994), any veteran who has acquired four years of pension credit is not subject to the waiver system if the club desires to release him. After the trading deadline, such players are subject to the waiver system.

ACTIVE LIST: The Active List is the principal status for players participating for a club. It consists of all players under contract, including option, who are eligible for pre-season, regular season, and post-season games. Clubs are allowed to open training camp with 80 players but thereafter must meet two mandatory roster reductions prior to the season opener. Teams will be permitted an active list of 45 players and an inactive list of eight players for each regular and post-season game. Thus, only 45 players plus an emergency quarterback may suit up for each game. Each team may also establish a practice squad of up to five players who are eligible to participate in practice, but remain free agents who may sign with any other team in the league.

RESERVE LIST: The Reserve List is a status for players who, for reasons of injury, retirement, military service, or other circumstances, are not immediately available for participation with a club. Players on Reserve/Injured are not eligible to practice or return to the Active/Inactive list in the same season that they are placed on Reserve.

Players in the category of Reserve/Retired or Reserve/Did Not Report may not be reinstated during the period from 30 days before the end of the regular season through the post-season.

TRADES: Unrestricted trading between the AFC and NFC is allowed until October 11, 1994 after which trading of player contracts/rights will end until February 1, 1995.



1994 RULE CHANGES

At its annual meeting, the NFL took significant measures to strengthen offensive football for 1994. After in-depth study by special meetings of head coaches and the Competition Committee, member clubs adopted several new playing rules. In addition, longstanding policies affecting offensive production were re-emphasized and refined.

Chucking Rules: The policy which governs chucking and other contact by defensive players with offensive receivers will be strictly enforced. Evidence showed that receivers were being unfairly restricted both within the five-yard chucking zone and farther downfield.

Roughing-the-Passer Rules: Like the chucking rules, roughing the passer has been re-defined and will be strictly enforced. Officials will emphasize fouls when defensive players unnecessarily punish a passer (e.g., stuffing him into the ground or driving him down after he has thrown the ball). Formerly the defender was given one step after the passer completed his throwing motion (often with the arm far forward or at his waist). That will be changed to after the pass is released.

Coach to Quarterback Radio: Coaching staffs will send in offensive plays to the quarterback by a radio equipped with a scrambling device. These benefits will result for the offensive team: 1) uniformly easy to understand signals, 2) signals secure from eavesdropping or other observation, 3) ease of communication when the ball is at an extreme end of the field, 4) better time management between plays, 5) better understanding by quarterback in noisy environments.

Deeper Alignment for Offensive Lineman: Offensive linemen now may line up deeper off the ball, provided their helmets pass through an imaginary plane at the center's beltline (formerly the numeral on his jersey). This will promote better protection against pass rushers and allow linemen to easily see the snap of the ball (particularly helpful when crowd noise is high).

Restrictions on Defensive Players: If a defensive player enters the neutral zone and causes the offense to move, a foul will be called on the defense (formerly an offensive foul and only a warning to the defense).

Kickoff from 30: The kickoff spot will be moved back to the 30-yard line, and a tee no higher than one inch may be used. Although this should produce more kickoff returns, often a highly exciting play, the main benefit will be better field position for the offense.

Two-Point Conversion: After a touchdown the ball will be placed on the two-yard line and offensive teams will have the choice of kicking for one point, or running or passing for two. The possibility of an "eight-point touchdown" will help teams behind to catch up.

Spot of Missed Field Goals: Missed field goals attempted from beyond the 20-yard line will be brought back to the spot of the kick (formerly the line of scrimmage). It is expected that this approximately seven-yard difference will affect coaching strategy and keep the emphasis on first downs and touchdowns.

``

1993 NFL STANDINGS

AMERICAN FOOTBALL CONFERENCE

		EAST	ERN DI	ISION		
	W	L	T	Pct.	PF	PA
Buffalo	12		0	.750	329	242
Miami	9	7	0	.563	349	351
N.Y. Jets	8	8	0	.500	270	247
New England	5	11	0	.313	238	286
Indianapolis	4	12	0	.250	189	378
		CENT	RAL DI	ISION		_
	W	L	T	Pct.	PF	PA
Houston	12	4	0	.750	368	238

	W	T.	т	Pct.	PF	PA
Houston	12	4	<u> </u>	.750	368	238
*Pittsburgh	9	7	0	.563	308	281
Cleveland	7	ģ	Ô	.438	304	307
Cincinnati	3	13	Ö	.188	187	319

WESTERN DIVISION								
	W	L	T	Pct.	PF	PA		
Kansas City	11	5	0	.688	328	291		
*L.A. Raiders	10	6	0	.625	306	326		
*Denver	9	7	0	.563	373	284		
San Diego	8	8	0	.500	322	290		
Seattle	6	10	0	.375	280	314		

NATIONAL FOOTBALL CONFERENCE

EASTERN DIVISION								
	W	L	T	Pct.	PF	PA		
Dallas	12	4	0	.750	376	229		
*N.Y. Giants	11	5	0	.688	288	205		
Philadelphia	8	8	0	.500	293	315		
Phoenix	7	9	0	.438	326	269		
Washington	4	12	0	.250	230	345		

CENTRAL DIVISION							
	W	L	T	Pct.	PF	PA	
Detroit	10	6	0	.625	298	292	
*Minnesota	9	7	0	.563	277	290	
*Green Bay	9	7	0	.563	340	282	
Chicago	7	9	0	.438	234	230	
Tampa Bay	5	11	0	.313	237	376	

WESTERN DIVISION						
	W	L	T	Pct.	PF	PA
San Francisco	10	6	0	.625	473	295
New Orleans	8	8	0	.500	317	343
Atlanta	6	10	0	.375	316	385
L.A. Rams	5	11	0	.313	221	367

^{*}Wild Card for Playoffs

1993 POST-SEASON AT A GLANCE

AFC FIRST ROUND

Kansas City 27, Pittsburgh 24 (OT) AFC FIRST ROUND

L.A. Raiders 42, Denver 24

AFC DIVISIONAL PLAYOFF

Buffalo 29, L.A. Raiders 23

AFC DIVISIONAL PLAYOFF Kansas City 28, Houston 20

AFC CHAMPIONSHIP GAME

Buffalo 30, Kansas City 13

NFC FIRST ROUND

Green Bay 28, Detroit 24

NFC FIRST ROUND N.Y. Giants 17, Minnesota 10

NFC DIVISIONAL PLAYOFF

San Francisco 44, N.Y. Giants 3

NFC DIVISIONAL PLAYOFF

Dallas 27, Green Bay 17
NFC CHAMPIONSHIP GAME

Dallas 38, San Francisco 21

SUPER BOWL XXVIII Dallas 30, Buffalo 13 AFC-NFC PRO BOWL

1993 TEAM RANKINGS

AMERICAN FOOTBALL CONFERENCE

		Offense			Defense	е
	Tot.	Rush	Pass	Tot.	Rush	Pass
Buffalo	4	3	7	13	11	11
Cincinnati	14	11	14	8	13	1
Cleveland	11	8	12	5	7	5
Denver	3	9	3	10	4	13
Houston	2	6	2	7	*1	10
Indianapolis	12	14	5	14	14	4
Kansas City	10	10	10	4	6	6
Los Angeles Raiders	8	13	4	3	10	3
Miami	1	12	*1	11	9	9
New England	7	7	8	6	12	2
New York Jets	6	4	6	2	5	8
Pittsburgh	5	2	9	1	3	7
San Diego	9	5	11	9	2	14
Seattle	13	1	13	12	8	12

NATIONAL FOOTBALL CONFERENCE

	Offense				Defense			
	Tot.	Rush	Pass	Tot.	Rush	Pass		
Atianta	5	13	2	13	6	14		
Chicago	14	10	14	3	8	2		
Dallas	2	2	3	7	5	7T		
Detroit	11	5	12	5	4	6		
Green Bay	9	12	7	2	3	4		
Los Angeles Rams	8	4	11	12	9	13		
Minnesota	7	11	5	*1	1	3		
New Orleans	10	7	9	6	13	*1		
New York Giants	4	*1	10	4	2	7T		
Philadelphia	6	8	6	9	12	5		
Phoenix	3	6	4	10	10	11		
San Francisco	*1	3	1	8	7	9		
Tampa Bay	12	14	8	11	11	10		
Washington	13	9	13	14	14	12		

NATIONAL FOOTBALL LEAGUE

	Offense			Defense			
	Tot.	Rush	Pass	Tot.	Rush	Pass	
Atlanta	11	23	6	25	15	25	
Buffalo	6	8	11	27	21	24	
Chicago	28	19	28	4	17	3	
Cincinnati	27	24	27	16	27	2	
Cleveland	20	17	19	12	12	13	
Dallas	4	2	7	10	11	10T	
Denver	5	18	4	19	4	27	
Detroit	24	7	24	6	10	9	
Green Bay	19	22	18	2	8	7	
Houston	3	12	3	14	*1	23	
Indianapolis	22	28	8	28	28	12	
Kansas City	16	20	15	11	9	14	
Los Angeles Raiders	13	26	5	9	20	5	
Los Angeles Rams	18	5	23	24	18	22	
Miami	2	25	*1	20	14	21	
Minnesota	17	21	14	*1	6	6	
New England	12	13	12	13	22	4	
New Orleans	21	14	21	7	25	*1	
New York Giants	10	*1	22	5	7	10T	
New York Jets	9	9	10	8	5	17	
Philadelphia	15	15	16	17	24	8	
Phoenix	8	11	9	21	19	19	
Pittsburgh	7	6	13	3	3	15	
San Diego	14	10	17	18	2	28	
San Francisco	*1	3	2	15	16	16	
Seattle	23	4	25	23	13	26	
Tampa Bay	25	27	20	22	23	18	
Washington	26	16	26	26	26	20	

^{* =} League Leader

T = Tied for Position

1994 NFL SCHEDULE

FIRST WEEK		FIFTH WEEK	
Sunday, September 4		Sunday, October 2	
(FOX-TV National Weekend)		(Open Dates: Denver, Kansas City, I	A.
Arizona at L.A. Rams	1:00	Raiders, San Diego)	
Atlanta at Detroit	1:00	(FOX-TV National Weekend)	
Cleveland at Cincinnati	1:00	Atlanta at L.A. Rams	1:00
Dallas at Pittsburgh	4:00	Buffalo at Chicago	3:00
Houston at Indianapolis	12:00	Dallas at Washington	1:00
Kansas City at New Orleans	12:00	Detroit at Tampa Bay	1:00
Minnesota at Green Bay	12:00	Green Bay at New England	1:00
New England at Miami	4:00 4:00	Minnesota at Arizona	1:00 3:00
New York Jets at Buffalo Philadelphia at New York Giants	1:00	New York Giants at New Orleans New York Jets at Cleveland	1:00
	1:00	Philadelphia at San Francisco	1:00
Seattle at Washington Tampa Bay at Chicago	12:00	Seattle at Indianapolis	12:00
San Diego at Denver	6:00	Miami at Cincinnati	8:00
Monday, September 5	0.00	Monday, October 3	0.00
L.A. Raiders at San Francisco	6:00	Houston at Pittsburgh	9:00
SECOND WEEK		SIXTH WEEK	
Sunday, September 11		Sunday, October 9	
(NBC-TV National Weekend)		(Open Dates: Cincinnati, Clev	eland,
Buffalo at New England	1:00	Houston, Pittsburgh)	
Cincinnati at San Diego	1:00	(NBC-TV National Weekend)	
Denver at New York Jets	4:00	Arizona at Dallas	3:00
Detroit at Minnesota	12:00	Denver at Seattle	1:00
Houston at Dallas	3:00	Indianapolis at New York Jets	1:00
Indianapolis at Tampa Bay	1:00	Kansas City at San Diego	1:00
L.A. Rams at Atlanta	1:00	L.A. Raiders at New England	4:00
Miami vs. Green Bay at Milw.	12:00	L.A. Rams at Green Bay	12:00
Pittsburgh at Cleveland	1:00	Miami at Buffalo	1:00
San Francisco at Kansas City	12:00	New Orleans at Chicago	12:00
Seattle at L.A. Raiders	1:00	San Francisco at Detroit	1:00
Washington at New Orleans	3:00	Tampa Bay at Atlanta	1:00
New York Giants at Arizona Monday, September 12	5:00	Washington at Philadelphia	8:00
Chicago at Philadelphia	9:00	Monday, October 10 Minnesota at New York Giants	9:00
Chicago at Filliadelphia	9.00	Milliesota at new rolk dialits	9.00
THIRD WEEK		SEVENTH WEEK	
THIRD WEEK Sunday, September 18		SEVENTH WEEK Thursday, October 13	
Sunday, September 18		Thursday, October 13	en Bav,
	1:00	Thursday, October 13 (Open Dates: Chicago, Detroit, Gree	en Bay,
Sunday, September 18 (FOX-TV National Weekend)	1:00 12:00	Thursday, October 13	en Bay,
Sunday, September 18 (FOX-TV National Weekend) Arizona at Cleveland		Thursday, October 13 (Open Dates: Chicago, Detroit, Gree Minnesota, Seattle, Tampa Bay)	en Bay, 7:00
Sunday, September 18 (FOX-TV National Weekend) Arizona at Cleveland Buffalo at Houston	12:00	Thursday, October 13 (Open Dates: Chicago, Detroit, Gree Minnesota, Seattle, Tampa Bay) (FOX-TV National Weekend)	-
Sunday, September 18 (FOX-TV National Weekend) Arizona at Cleveland Buffalo at Houston Green Bay at Philadelphia Indianapolis at Pittsburgh L.A. Raiders at Denver	12:00 1:00 1:00 2:00	Thursday, October 13 (Open Dates: Chicago, Detroit, Gree Minnesota, Seattle, Tampa Bay) (FOX-TV National Weekend) Cleveland at Houston Sunday, October 16 Arizona at Washington	-
Sunday, September 18 (FOX-TV National Weekend) Arizona at Cleveland Buffalo at Houston Green Bay at Philadelphia Indianapolis at Pittsburgh L.A. Raiders at Denver Minnesota at Chicago	12:00 1:00 1:00 2:00 12:00	Thursday, October 13 (Open Dates: Chicago, Detroit, Gree Minnesota, Seattle, Tampa Bay) (FOX-TV National Weekend) Cleveland at Houston Sunday, October 16 Arizona at Washington Cincinnati at Pittsburgh	7:00 1:00 1:00
Sunday, September 18 (FOX-TV National Weekend) Arizona at Cleveland Buffalo at Houston Green Bay at Philadelphia Indianapolis at Pittsburgh L.A. Raiders at Denver Minnesota at Chicago New England at Cincinnati	12:00 1:00 1:00 2:00 12:00 1:00	Thursday, October 13 (Open Dates: Chicago, Detroit, Gree Minnesota, Seattle, Tampa Bay) (FOX-TV National Weekend) Cleveland at Houston Sunday, October 16 Arizona at Washington Cincinnati at Pittsburgh Indianapolis at Buffalo	7:00 1:00 1:00 1:00
Sunday, September 18 (FOX-TV National Weekend) Arizona at Cleveland Buffalo at Houston Green Bay at Philadelphia Indianapolis at Pittsburgh L.A. Raiders at Denver Minnesota at Chicago New England at Cincinnati New Orleans at Tampa Bay	12:00 1:00 1:00 2:00 12:00 1:00 1:00	Thursday, October 13 (Open Dates: Chicago, Detroit, Gree Minnesota, Seattle, Tampa Bay) (FOX-TV National Weekend) Cleveland at Houston Sunday, October 16 Arizona at Washington Cincinnati at Pittsburgh Indianapolis at Buffalo L.A. Raiders at Miami	7:00 1:00 1:00 1:00
Sunday, September 18 (FOX-TV National Weekend) Arizona at Cleveland Buffalo at Houston Green Bay at Philadelphia Indianapolis at Pittsburgh L.A. Raiders at Denver Minnesota at Chicago New England at Cincinnati New Orleans at Tampa Bay New York Jets at Miami	12:00 1:00 1:00 2:00 12:00 1:00 1:00	Thursday, October 13 (Open Dates: Chicago, Detroit, Gree Minnesota, Seattle, Tampa Bay) (FOX-TV National Weekend) Cleveland at Houston Sunday, October 16 Arizona at Washington Cincinnati at Pittsburgh Indianapolis at Buffalo L.A. Raiders at Miami New England at New York Jets	7:00 1:00 1:00 1:00 1:00
Sunday, September 18 (FOX-TV National Weekend) Arizona at Cleveland Buffalo at Houston Green Bay at Philadelphia Indianapolis at Pittsburgh L.A. Raiders at Denver Minnesota at Chicago New England at Cincinnati New Orleans at Tampa Bay New York Jets at Miami San Diego at Seattle	12:00 1:00 1:00 2:00 12:00 1:00 1:00 1:0	Thursday, October 13 (Open Dates: Chicago, Detroit, Gree Minnesota, Seattle, Tampa Bay) (FOX-TV National Weekend) Cleveland at Houston Sunday, October 16 Arizona at Washington Cincinnati at Pittsburgh Indianapolis at Buffalo L.A. Raiders at Miami New England at New York Jets New York Giants at L.A. Rams	7:00 1:00 1:00 1:00 1:00 1:00
Sunday, September 18 (FOX-TV National Weekend) Arizona at Cleveland Buffalo at Houston Green Bay at Philadelphia Indianapolis at Pittsburgh L.A. Raiders at Denver Minnesota at Chicago New England at Cincinnati New Orleans at Tampa Bay New York Jets at Miami San Diego at Seattle San Francisco at L.A. Rams	12:00 1:00 1:00 2:00 12:00 1:00 1:00 1:00 1:00	Thursday, October 13 (Open Dates: Chicago, Detroit, Gree Minnesota, Seattle, Tampa Bay) (FOX-TV National Weekend) Cleveland at Houston Sunday, October 16 Arizona at Washington Cincinnati at Pittsburgh Indianapolis at Buffalo L.A. Raiders at Miarni New England at New York Jets New York Giants at L.A. Rams Philadelphia at Dallas	7:00 1:00 1:00 1:00 1:00 1:00 1:00 3:00
Sunday, September 18 (FOX-TV National Weekend) Arizona at Cleveland Buffalo at Houston Green Bay at Philadelphia Indianapolis at Pittsburgh L.A. Raiders at Denver Minnesota at Chicago New England at Cincinnati New Orleans at Tampa Bay New York Jets at Miami San Diego at Seattle San Francisco at L.A. Rams Washington at New York Giants	12:00 1:00 1:00 2:00 12:00 1:00 1:00 1:00 1:00 4:00	Thursday, October 13 (Open Dates: Chicago, Detroit, Gree Minnesota, Seattle, Tampa Bay) (FOX-TV National Weekend) Cleveland at Houston Sunday, October 16 Arizona at Washington Cincinnati at Pittsburgh Indianapolis at Buffalo L.A. Raiders at Miami New England at New York Jets New York Giants at L.A. Rams Philadelphia at Dallas San Diego at New Orleans	7:00 1:00 1:00 1:00 1:00 1:00 1:00 3:00 3
Sunday, September 18 (FOX-TV National Weekend) Arizona at Cleveland Buffalo at Houston Green Bay at Philadelphia Indianapolis at Pittsburgh L.A. Raiders at Denver Minnesota at Chicago New England at Cincinnati New Orleans at Tampa Bay New York Jets at Miami San Diego at Seattle San Francisco at L.A. Rams Washington at New York Giants Kansas City at Atlanta	12:00 1:00 1:00 2:00 12:00 1:00 1:00 1:00 1:00	Thursday, October 13 (Open Dates: Chicago, Detroit, Gree Minnesota, Seattle, Tampa Bay) (FOX-TV National Weekend) Cleveland at Houston Sunday, October 16 Arizona at Washington Cincinnati at Pittsburgh Indianapolis at Buffalo L.A. Raiders at Miarni New England at New York Jets New York Giants at L.A. Rams Philadelphia at Dallas San Diego at New Orleans San Francisco at Atlanta	7:00 1:00 1:00 1:00 1:00 1:00 1:00 3:00
Sunday, September 18 (FOX-TV National Weekend) Arizona at Cleveland Buffalo at Houston Green Bay at Philadelphia Indianapolis at Pittsburgh L.A. Raiders at Denver Minnesota at Chicago New England at Cincinnati New Orleans at Tampa Bay New York Jets at Miami San Diego at Seattle San Francisco at L.A. Rams Washington at New York Giants Kansas City at Atlanta Monday, September 19	12:00 1:00 1:00 2:00 12:00 1:00 1:00 1:00 1:00 4:00 8:00	Thursday, October 13 (Open Dates: Chicago, Detroit, Gree Minnesota, Seattle, Tampa Bay) (FOX-TV National Weekend) Cleveland at Houston Sunday, October 16 Arizona at Washington Cincinnati at Pittsburgh Indianapolis at Buffalo L.A. Raiders at Miarni New England at New York Jets New York Giants at L.A. Rams Philadelphia at Dallas San Diego at New Orleans San Francisco at Atlanta Monday, October 17	7:00 1:00 1:00 1:00 1:00 1:00 1:00 3:00 3
Sunday, September 18 (FOX-TV National Weekend) Arizona at Cleveland Buffalo at Houston Green Bay at Philadelphia Indianapolis at Pittsburgh L.A. Raiders at Denver Minnesota at Chicago New England at Cincinnati New Orleans at Tampa Bay New York Jets at Miami San Diego at Seattle San Francisco at L.A. Rams Washington at New York Giants Kansas City at Atlanta	12:00 1:00 1:00 2:00 12:00 1:00 1:00 1:00 1:00 4:00	Thursday, October 13 (Open Dates: Chicago, Detroit, Gree Minnesota, Seattle, Tampa Bay) (FOX-TV National Weekend) Cleveland at Houston Sunday, October 16 Arizona at Washington Cincinnati at Pittsburgh Indianapolis at Buffalo L.A. Raiders at Miarni New England at New York Jets New York Giants at L.A. Rams Philadelphia at Dallas San Diego at New Orleans San Francisco at Atlanta	7:00 1:00 1:00 1:00 1:00 1:00 1:00 3:00 3
Sunday, September 18 (FOX-TV National Weekend) Arizona at Cleveland Buffalo at Houston Green Bay at Philadelphia Indianapolis at Pittsburgh L.A. Raiders at Denver Minnesota at Chicago New England at Cincinnati New Orleans at Tampa Bay New York Jets at Miami San Diego at Seattle San Francisco at L.A. Rams Washington at New York Giants Kansas City at Atlanta Monday, September 19 Detroit at Dallas	12:00 1:00 1:00 2:00 12:00 1:00 1:00 1:00 1:00 4:00 8:00	Thursday, October 13 (Open Dates: Chicago, Detroit, Gree Minnesota, Seattle, Tampa Bay) (FOX-TV National Weekend) Cleveland at Houston Sunday, October 16 Arizona at Washington Cincinnati at Pittsburgh Indianapolis at Buffalo L.A. Raiders at Miami New England at New York Jets New York Giants at L.A. Rams Philadelphia at Dallas San Diego at New Orleans San Francisco at Atlanta Monday, October 17 Kansas City at Denver	7:00 1:00 1:00 1:00 1:00 1:00 1:00 3:00 3
Sunday, September 18 (FOX-TV National Weekend) Arizona at Cleveland Buffalo at Houston Green Bay at Philadelphia Indianapolis at Pittsburgh L.A. Raiders at Denver Minnesota at Chicago New England at Cincinnati New Orleans at Tampa Bay New York Jets at Miami San Diego at Seattle San Francisco at L.A. Rams Washington at New York Giants Kansas City at Atlanta Monday, September 19 Detroit at Dallas FOURTH WEEK	12:00 1:00 1:00 2:00 12:00 1:00 1:00 1:00 1:00 4:00 8:00	Thursday, October 13 (Open Dates: Chicago, Detroit, Gree Minnesota, Seattle, Tampa Bay) (FOX-TV National Weekend) Cleveland at Houston Sunday, October 16 Arizona at Washington Cincinnati at Pittsburgh Indianapolis at Buffalo L.A. Raiders at Miarni New England at New York Jets New York Giants at L.A. Rams Philadelphia at Dallas San Diego at New Orleans San Francisco at Atlanta Monday, October 17 Kansas City at Denver	7:00 1:00 1:00 1:00 1:00 1:00 1:00 3:00 3
Sunday, September 18 (FOX-TV National Weekend) Arizona at Cleveland Buffalo at Houston Green Bay at Philadelphia Indianapolis at Pittsburgh L.A. Raiders at Denver Minnesota at Chicago New England at Cincinnati New Orleans at Tampa Bay New York Jets at Miami San Diego at Seattle San Francisco at L.A. Rams Washington at New York Giants Kansas City at Atlanta Monday, September 19 Detroit at Dallas FOURTH WEEK Sunday, September 25	12:00 1:00 1:00 2:00 12:00 1:00 1:00 1:00 1:00 4:00 8:00	Thursday, October 13 (Open Dates: Chicago, Detroit, Gree Minnesota, Seattle, Tampa Bay) (FOX-TV National Weekend) Cleveland at Houston Sunday, October 16 Arizona at Washington Cincinnati at Pittsburgh Indianapolis at Buffalo L.A. Raiders at Miami New England at New York Jets New York Giants at L.A. Rams Philadelphia at Dallas San Diego at New Orleans San Francisco at Atlanta Monday, October 17 Kansas City at Denver EIGHTH WEEK Thursday, October 20	7:00 1:00 1:00 1:00 1:00 1:00 1:00 3:00 3
Sunday, September 18 (FOX-TV National Weekend) Arizona at Cleveland Buffalo at Houston Green Bay at Philadelphia Indianapolis at Pittsburgh L.A. Raiders at Denver Minnesota at Chicago New England at Cincinnati New Orleans at Tampa Bay New York Jets at Miami San Diego at Seattle San Francisco at L.A. Rams Washington at New York Giants Kansas City at Atlanta Monday, September 19 Detroit at Dallas FOURTH WEEK Sunday, September 25 (Open Dates: Arizona, Dallas, New'	12:00 1:00 1:00 2:00 12:00 1:00 1:00 1:00 1:00 4:00 8:00	Thursday, October 13 (Open Dates: Chicago, Detroit, Gree Minnesota, Seattle, Tampa Bay) (FOX-TV National Weekend) Cleveland at Houston Sunday, October 16 Arizona at Washington Cincinnati at Pittsburgh Indianapolis at Buffalo L.A. Raiders at Miami New England at New York Jets New York Giants at L.A. Rams Philadelphia at Dallas San Diego at New Orleans San Francisco at Atlanta Monday, October 17 Kansas City at Denver EIGHTH WEEK Thursday, October 20 (Open Dates: Buffalo, Miami, New E	7:00 1:00 1:00 1:00 1:00 1:00 1:00 3:00 3
Sunday, September 18 (FOX-TV National Weekend) Arizona at Cleveland Buffalo at Houston Green Bay at Philadelphia Indianapolis at Pittsburgh L.A. Raiders at Denver Minnesota at Chicago New England at Cincinnati New Orleans at Tampa Bay New York Jets at Miami San Diego at Seattle San Francisco at L.A. Rams Washington at New York Giants Kansas City at Atlanta Monday, September 19 Detroit at Dallas FOURTH WEEK Sunday, September 25	12:00 1:00 1:00 2:00 12:00 1:00 1:00 1:00 1:00 4:00 8:00	Thursday, October 13 (Open Dates: Chicago, Detroit, Gree Minnesota, Seattle, Tampa Bay) (FOX-TV National Weekend) Cleveland at Houston Sunday, October 16 Arizona at Washington Cincinnati at Pittsburgh Indianapolis at Buffalo L.A. Raiders at Miami New England at New York Jets New York Giants at L.A. Rams Philadelphia at Dallas San Diego at New Orleans San Francisco at Atlanta Monday, October 17 Kansas City at Denver EIGHTH WEEK Thursday, October 20	7:00 1:00 1:00 1:00 1:00 1:00 1:00 3:00 3
Sunday, September 18 (FOX-TV National Weekend) Arizona at Cleveland Buffalo at Houston Green Bay at Philadelphia Indianapolis at Pittsburgh L.A. Raiders at Denver Minnesota at Chicago New England at Cincinnati New Orleans at Tampa Bay New York Jets at Miami San Diego at Seattle San Francisco at L.A. Rams Washington at New York Giants Kansas City at Atlanta Monday, September 19 Detroit at Dallas FOURTH WEEK Sunday, September 25 (Open Dates: Arizona, Dallas, New'ants, Philadelphia)	12:00 1:00 1:00 2:00 12:00 1:00 1:00 1:00 1:00 4:00 8:00	Thursday, October 13 (Open Dates: Chicago, Detroit, Gree Minnesota, Seattle, Tampa Bay) (FOX-TV National Weekend) Cleveland at Houston Sunday, October 16 Arizona at Washington Cincinnati at Pittsburgh Indianapolis at Buffalo L.A. Raiders at Miarni New England at New York Jets New York Giants at L.A. Rams Philadelphia at Dallas San Diego at New Orleans San Francisco at Atlanta Monday, October 17 Kansas City at Denver EIGHTH WEEK Thursday, October 20 (Open Dates: Buffalo, Miami, New E New York Jets)	7:00 1:00 1:00 1:00 1:00 1:00 1:00 3:00 3
Sunday, September 18 (FOX-TV National Weekend) Arizona at Cleveland Buffalo at Houston Green Bay at Philadelphia Indianapolis at Pittsburgh L.A. Raiders at Denver Minnesota at Chicago New England at Cincinnati New Orleans at Tampa Bay New York Jets at Miami San Diego at Seattle San Francisco at L.A. Rams Washington at New York Giants Kansas City at Atlanta Monday, September 19 Detroit at Dallas FOURTH WEEK Sunday, September 25 (Open Dates: Arizona, Dallas, New'ants, Philadelphia) (NBC-TV National Weekend)	12:00 1:00 1:00 2:00 12:00 1:00 1:00 1:0	Thursday, October 13 (Open Dates: Chicago, Detroit, Gree Minnesota, Seattle, Tampa Bay) (FOX-TV National Weekend) Cleveland at Houston Sunday, October 16 Arizona at Washington Cincinnati at Pittsburgh Indianapolis at Buffalo L.A. Raiders at Miami New England at New York Jets New York Giants at L.A. Rams Philadelphia at Dallas San Diego at New Orleans San Francisco at Atlanta Monday, October 17 Kansas City at Denver EIGHTH WEEK Thursday, October 20 (Open Dates: Bulfalo, Miami, New E New York Jets) (FOX-TV National Weekend)	7:00 1:00 1:00 1:00 1:00 1:00 1:00 3:00 1:00 7:00
Sunday, September 18 (FOX-TV National Weekend) Arizona at Cleveland Buffalo at Houston Green Bay at Philadelphia Indianapolis at Pittsburgh L.A. Raiders at Denver Minnesota at Chicago New England at Cincinnati New Orleans at Tampa Bay New York Jets at Miami San Diego at Seattle San Francisco at L.A. Rams Washington at New York Giants Kansas City at Atlanta Monday, September 19 Detroit at Dallas FOURTH WEEK Sunday, September 25 (Open Dates: Arizona, Dallas, New'ants, Philadelphia) (NBC-TV National Weekend) Atlanta at Washington Cincinnati at Houston Cleveland at Indianapolis	12:00 1:00 1:00 1:00 1:00 1:00 1:00 1:00	Thursday, October 13 (Open Dates: Chicago, Detroit, Gree Minnesota, Seattle, Tampa Bay) (FOX-TV National Weekend) Cleveland at Houston Sunday, October 16 Arizona at Washington Cincinnati at Pittsburgh Indianapolis at Buffalo L.A. Raiders at Miami New England at New York Jets New York Giants at L.A. Rams Philadelphia at Dallas San Diego at New Orleans San Francisco at Atlanta Monday, October 17 Kansas City at Denver EIGHTH WEEK Thursday, October 20 (Open Dates: Buffalo, Miami, New E New York Jets) (FOX-TV National Weekend) Green Bay at Minnesota Sunday, October 23 Atlanta at L.A. Raiders	7:00 1:00 1:00 1:00 1:00 1:00 1:00 3:00 3
Sunday, September 18 (FOX-TV National Weekend) Arizona at Cleveland Buffalo at Houston Green Bay at Philadelphia Indianapolis at Pittsburgh L.A. Raiders at Denver Minnesota at Chicago New England at Cincinnati New Orleans at Tampa Bay New York Jets at Miami San Diego at Seattle San Francisco at L.A. Rams Washington at New York Giants Kansas City at Atlanta Monday, September 19 Detroit at Dallas FOURTH WEEK Sunday, September 25 (Open Dates: Arizona, Dallas, New' ants, Philadelphia) (NBC-TV National Weekend) Atlanta at Washington Cincinnati at Houston Cleveland at Indianapolis L.A. Rams at Kansas City	12:00 1:00 1:00 1:00 1:00 1:00 1:00 1:00	Thursday, October 13 (Open Dates: Chicago, Detroit, Gree Minnesota, Seattle, Tampa Bay) (FOX-TV National Weekend) Cleveland at Houston Sunday, October 16 Arizona at Washington Cincinnati at Pittsburgh Indianapolis at Buffalo L.A. Raiders at Miami New England at New York Jets New York Giants at L.A. Rams Philadelphia at Dallas San Diego at New Orleans San Francisco at Atlanta Monday, October 17 Kansas City at Denver EIGHTH WEEK Thursday, October 20 (Open Dates: Buffalo, Miami, New E New York Jets) (FOX-TV National Weekend) Green Bay at Minnesota Sunday, October 23 Atlanta at L.A. Raiders Chicago at Detroit	7:00 1:00 1:00 1:00 1:00 1:00 1:00 3:00 3
Sunday, September 18 (FOX-TV National Weekend) Arizona at Cleveland Buffalo at Houston Green Bay at Philadelphia Indianapolis at Pittsburgh L.A. Raiders at Denver Minnesota at Chicago New England at Cincinnati New Orleans at Tampa Bay New York Jets at Miami San Diego at Seattle San Francisco at L.A. Rams Washington at New York Giants Kansas City at Atlanta Monday, September 19 Detroit at Dallas FOURTH WEEK Sunday, September 25 (Open Dates: Arizona, Dallas, New'ants, Philadelphia) (NBC-TV National Weekend) Atlanta at Washington Cincinnati at Houston Cleveland at Indianapolis L.A. Rams at Kansas City Miami at Minnesota	12:00 1:00 2:00 1:00 2:00 1:00 1:00 1:00	Thursday, October 13 (Open Dates: Chicago, Detroit, Gree Minnesota, Seattle, Tampa Bay) (FOX-TV National Weekend) Cleveland at Houston Sunday, October 16 Arizona at Washington Cincinnati at Pittsburgh Indianapolis at Buffalo L.A. Raiders at Miarni New England at New York Jets New York Giants at L.A. Rams Philadelphia at Dallas San Diego at New Orleans San Francisco at Atlanta Monday, October 17 Kansas City at Denver EIGHTH WEEK Thursday, October 20 (Open Dates: Buffalo, Miami, New E New York Jets) (FOX-TV National Weekend) Green Bay at Minnesota Sunday, October 23 Atlanta at L.A. Raiders Chicago at Detroit Cincinnati at Cleveland	7:00 1:00 1:00 1:00 1:00 1:00 3:00 3:00
Sunday, September 18 (FOX-TV National Weekend) Arizona at Cleveland Buffalo at Houston Green Bay at Philadelphia Indianapolis at Pittsburgh L.A. Raiders at Denver Minnesota at Chicago New England at Cincinnati New Orleans at Tampa Bay New York Jets at Miami San Diego at Seattle San Francisco at L.A. Rams Washington at New York Giants Kansas City at Atlanta Monday, September 19 Detroit at Dallas FOURTH WEEK Sunday, September 25 (Open Dates: Arizona, Dallas, New'ants, Philadelphia) (NBC-TV National Weekend) Atlanta at Washington Cincinnati at Houston Cleveland at Indianapolis L.A. Rams at Kansas City Miami at Minnesota New England at Detroit	12:00 1:00 1:00 1:00 1:00 1:00 1:00 1:00	Thursday, October 13 (Open Dates: Chicago, Detroit, Gree Minnesota, Seattle, Tampa Bay) (FOX-TV National Weekend) Cleveland at Houston Sunday, October 16 Arizona at Washington Cincinnati at Pittsburgh Indianapolis at Buffalo L.A. Raiders at Miami New England at New York Jets New York Giants at L.A. Rams Philadelphia at Dallas San Diego at New Orleans San Francisco at Atlanta Monday, October 17 Kansas City at Denver EIGHTH WEEK Thursday, October 20 (Open Dates: Buffalo, Miami, New E New York Jets) (FOX-TV National Weekend) Green Bay at Minnesota Sunday, October 23 Atlanta at L.A. Raiders Chicago at Detroit Cincinnati at Cleveland Dallas at Arizona	7:00 1:00 1:00 1:00 1:00 1:00 3:00 3:00
Sunday, September 18 (FOX-TV National Weekend) Arizona at Cleveland Buffalo at Houston Green Bay at Philadelphia Indianapolis at Pittsburgh L.A. Raiders at Denver Minnesota at Chicago New England at Cincinnati New Orleans at Tarnpa Bay New York Jets at Miami San Diego at Seattle San Francisco at L.A. Rams Washington at New York Giants Kansas City at Atlanta Monday, September 19 Detroit at Dallas FOURTH WEEK Sunday, September 25 (Open Dates: Arizona, Dallas, New'ants, Philadelphia) (NBC-TV National Weekend) Atlanta at Washington Cincinnati at Houston Cleveland at Indianapolis L.A. Rams at Kansas City Miami at Minnesota New England at Detroit New Orleans at San Francisco	12:00 1:00 1:00 1:00 1:00 1:00 1:00 1:00	Thursday, October 13 (Open Dates: Chicago, Detroit, Gree Minnesota, Seattle, Tampa Bay) (FOX-TV National Weekend) Cleveland at Houston Sunday, October 16 Arizona at Washington Cincinnati at Pittsburgh Indianapolis at Buffalo L.A. Raiders at Miami New England at New York Jets New York Giants at L.A. Rams Philadelphia at Dallas San Diego at New Orleans San Francisco at Atlanta Monday, October 17 Kansas City at Denver EIGHTH WEEK Thursday, October 20 (Open Dates: Buffalo, Miami, New E New York Jets) (FOX-TV National Weekend) Green Bay at Minnesota Sunday, October 23 Atlanta at L.A. Raiders Chicago at Detroit Cincinnati at Cleveland Dallas at Arizona Denver at San Diego	7:00 1:00 1:00 1:00 1:00 1:00 3:00 3:00
Sunday, September 18 (FOX-TV National Weekend) Arizona at Cleveland Buffalo at Houston Green Bay at Philadelphia Indianapolis at Pittsburgh L.A. Raiders at Denver Minnesota at Chicago New England at Cincinnati New Orleans at Tampa Bay New York Jets at Miami San Diego at Seattle San Francisco at L.A. Rams Washington at New York Giants Kansas City at Atlanta Monday, September 19 Detroit at Dallas FOURTH WEEK Sunday, September 25 (Open Dates: Arizona, Dallas, New'ants, Philadelphia) (NBC-TV National Weekend) Atlanta at Washington Cincinnati at Houston Cleveland at Indianapolis L.A. Rams at Kansas City Miami at Minnesota New England at Detroit New Orleans at San Francisco Pittsburgh at Seattle	12:00 1:00 2:00 1:00 2:00 1:00 1:00 1:00	Thursday, October 13 (Open Dates: Chicago, Detroit, Gree Minnesota, Seattle, Tampa Bay) (FOX-TV National Weekend) Cleveland at Houston Sunday, October 16 Arizona at Washington Cincinnati at Pittsburgh Indianapolis at Buffalo L.A. Raiders at Miarni New England at New York Jets New York Giants at L.A. Rams Philadelphia at Dallas San Diego at New Orleans San Francisco at Atlanta Monday, October 17 Kansas City at Denver EIGHTH WEEK Thursday, October 20 (Open Dates: Buffalo, Miami, New E New York Jets) (FOX-TV National Weekend) Green Bay at Minnesota Sunday, October 23 Atlanta at L.A. Raiders Chicago at Detroit Cincinnati at Cleveland Dallas at Arizona Denver at San Diego L.A. Rams at New Orleans	7:00 1:00 1:00 1:00 1:00 1:00 3:00 3:00
Sunday, September 18 (FOX-TV National Weekend) Arizona at Cleveland Buffalo at Houston Green Bay at Philadelphia Indianapolis at Pittsburgh L.A. Raiders at Denver Minnesota at Chicago New England at Cincinnati New Orleans at Tampa Bay New York Jets at Miami San Diego at Seattle San Francisco at L.A. Rams Washington at New York Giants Kansas City at Atlanta Monday, September 19 Detroit at Dallas FOURTH WEEK Sunday, September 25 (Open Dates: Arizona, Dallas, New'ants, Philadelphia) (NBC-TV National Weekend) Atlanta at Washington Cincinnati at Houston Cleveland at Indianapolis L.A. Rams at Kansas City Miami at Minnesota New England at Detroit New Orleans at San Francisco Pittsburgh at Seattle San Diego at L.A. Raiders	12:00 1:00 1:00 1:00 1:00 1:00 1:00 1:00	Thursday, October 13 (Open Dates: Chicago, Detroit, Gree Minnesota, Seattle, Tampa Bay) (FOX-TV National Weekend) Cleveland at Houston Sunday, October 16 Arizona at Washington Cincinnati at Pittsburgh Indianapolis at Buffalo L.A. Raiders at Miami New England at New York Jets New York Giants at L.A. Rams Philadelphia at Dallas San Diego at New Orleans San Francisco at Atlanta Monday, October 17 Kansas City at Denver EIGHTH WEEK Thursday, October 20 (Open Dates: Bulfalo, Miami, New E New York Jets) (FOX-TV National Weekend) Green Bay at Minnesota Sunday, October 23 Atlanta at L.A. Raiders Chicago at Detroit Cincinnati at Cleveland Dallas at Arizona Denver at San Diego L.A. Rams at New Orleans Pittsburgh at New York Giants	7:00 1:00 1:00 1:00 1:00 1:00 3:00 3:00
Sunday, September 18 (FOX-TV National Weekend) Arizona at Cleveland Buffalo at Houston Green Bay at Philadelphia Indianapolis at Pittsburgh L.A. Raiders at Denver Minnesota at Chicago New England at Cincinnati New Orleans at Tarnpa Bay New York Jets at Miami San Diego at Seattle San Francisco at L.A. Rams Washington at New York Giants Kansas City at Atlanta Monday, September 19 Detroit at Dallas FOURTH WEEK Sunday, September 25 (Open Dates: Arizona, Dallas, New'ants, Philadelphia) (NBC-TV National Weekend) Atlanta at Washington Cincinnati at Houston Cleveland at Indianapolis L.A. Rams at Kansas City Miami at Minnesota New England at Detroit New Orleans at San Francisco Pittsburgh at Seattle San Diego at L.A. Raiders Tampa Bay at Green Bay	12:00 1:00 1:00 1:00 1:00 1:00 1:00 1:00	Thursday, October 13 (Open Dates: Chicago, Detroit, Gree Minnesota, Seattle, Tampa Bay) (FOX-TV National Weekend) Cleveland at Houston Sunday, October 16 Arizona at Washington Cincinnati at Pittsburgh Indianapolis at Buffalo L.A. Raiders at Miami New England at New York Jets New York Giants at L.A. Rams Philadelphia at Dallas San Diego at New Orleans San Francisco at Atlanta Monday, October 17 Kansas City at Denver EIGHTH WEEK Thursday, October 20 (Open Dates: Buffalo, Miami, New E New York Jets) (FOX-TV National Weekend) Green Bay at Minnesota Sunday, October 23 Atlanta at L.A. Raiders Chicago at Detroit Cincinnati at Cleveland Dallas at Arizona Denver at San Diego L.A. Rams at New Orleans Pittsburgh at New York Giants Seattle at Kansas City	7:00 1:00 1:00 1:00 1:00 1:00 3:00 1:00 7:00 1:00 1:00 1:00 1:00 1:00
Sunday, September 18 (FOX-TV National Weekend) Arizona at Cleveland Buffalo at Houston Green Bay at Philadelphia Indianapolis at Pittsburgh L.A. Raiders at Denver Minnesota at Chicago New England at Cincinnati New Orleans at Tampa Bay New York Jets at Miami San Diego at Seattle San Francisco at L.A. Rams Washington at New York Giants Kansas City at Atlanta Monday, September 19 Detroit at Dallas FOURTH WEEK Sunday, September 25 (Open Dates: Arizona, Dallas, New'ants, Philadelphia) (NBC-TV National Weekend) Atlanta at Washington Cincinnati at Houston Cleveland at Indianapolis L.A. Rams at Kansas City Miami at Minnesota New England at Detroit New Orleans at San Francisco Pittsburgh at Seattle San Diego at L.A. Raiders Tampa Bay at Green Bay Chicago at New York Jets	12:00 1:00 1:00 1:00 1:00 1:00 1:00 1:00	Thursday, October 13 (Open Dates: Chicago, Detroit, Gree Minnesota, Seattle, Tampa Bay) (FOX-TV National Weekend) Cleveland at Houston Sunday, October 16 Arizona at Washington Cincinnati at Pittsburgh Indianapolis at Buffalo L.A. Raiders at Miarni New England at New York Jets New York Giants at L.A. Rams Philadelphia at Dallas San Diego at New Orleans San Francisco at Atlanta Monday, October 17 Kansas City at Denver EIGHTH WEEK Thursday, October 20 (Open Dates: Buffalo, Miami, New E New York Jets) (FOX-TV National Weekend) Green Bay at Minnesota Sunday, October 23 Atlanta at L.A. Raiders Chicago at Detroit Cincinnati at Cleveland Dallas at Arizona Denver at San Diego L.A. Rams at New Orleans Pittsburgh at New York Giants Seattle at Kansas City Tampa Bay at An Francisco	7:00 1:00 1:00 1:00 1:00 1:00 3:00 3:00
Sunday, September 18 (FOX-TV National Weekend) Arizona at Cleveland Buffalo at Houston Green Bay at Philadelphia Indianapolis at Pittsburgh L.A. Raiders at Denver Minnesota at Chicago New England at Cincinnati New Orleans at Tampa Bay New York Jets at Miami San Diego at Seattle San Francisco at L.A. Rams Washington at New York Giants Kansas City at Atlanta Monday, September 19 Detroit at Dallas FOURTH WEEK Sunday, September 25 (Open Dates: Arizona, Dallas, New'ants, Philadelphia) (NBC-TV National Weekend) Atlanta at Washington Cincinnati at Houston Cleveland at Indianapolis L.A. Rams at Kansas City Miami at Minnesota New England at Detroit New Orleans at San Francisco Pittsburgh at Seattle San Diego at L.A. Raiders Tampa Bay at Green Bay Chicago at New York Jets Monday, September 26	12:00 1:00 1:00 1:00 1:00 1:00 1:00 1:00	Thursday, October 13 (Open Dates: Chicago, Detroit, Gree Minnesota, Seattle, Tampa Bay) (FOX-TV National Weekend) Cleveland at Houston Sunday, October 16 Arizona at Washington Cincinnati at Pittsburgh Indianapolis at Buffalo L.A. Raiders at Miami New England at New York Jets New York Giants at L.A. Rams Philadelphia at Dallas San Diego at New Orleans San Francisco at Atlanta Monday, October 17 Kansas City at Denver EIGHTH WEEK Thursday, October 20 (Open Dates: Bulfalo, Miami, New E New York Jets) (FOX-TV National Weekend) Green Bay at Minnesota Sunday, October 23 Atlanta at L.A. Raiders Chicago at Detroit Cincinnati at Cleveland Dallas at Arizona Denver at San Diego L.A. Rams at New Orleans Pittsburgh at New York Giants Seattle at Kansas City Tampa Bay at San Francisco Washington at Indianapolis	7:00 1:00 1:00 1:00 1:00 1:00 3:00 1:00 7:00 1:00 1:00 1:00 1:00 1:00
Sunday, September 18 (FOX-TV National Weekend) Arizona at Cleveland Buffalo at Houston Green Bay at Philadelphia Indianapolis at Pittsburgh L.A. Raiders at Denver Minnesota at Chicago New England at Cincinnati New Orleans at Tampa Bay New York Jets at Miami San Diego at Seattle San Francisco at L.A. Rams Washington at New York Giants Kansas City at Atlanta Monday, September 19 Detroit at Dallas FOURTH WEEK Sunday, September 25 (Open Dates: Arizona, Dallas, New'ants, Philadelphia) (NBC-TV National Weekend) Atlanta at Washington Cincinnati at Houston Cleveland at Indianapolis L.A. Rams at Kansas City Miami at Minnesota New England at Detroit New Orleans at San Francisco Pittsburgh at Seattle San Diego at L.A. Raiders Tampa Bay at Green Bay Chicago at New York Jets	12:00 1:00 1:00 1:00 1:00 1:00 1:00 1:00	Thursday, October 13 (Open Dates: Chicago, Detroit, Gree Minnesota, Seattle, Tampa Bay) (FOX-TV National Weekend) Cleveland at Houston Sunday, October 16 Arizona at Washington Cincinnati at Pittsburgh Indianapolis at Buffalo L.A. Raiders at Miarni New England at New York Jets New York Giants at L.A. Rams Philadelphia at Dallas San Diego at New Orleans San Francisco at Atlanta Monday, October 17 Kansas City at Denver EIGHTH WEEK Thursday, October 20 (Open Dates: Buffalo, Miami, New E New York Jets) (FOX-TV National Weekend) Green Bay at Minnesota Sunday, October 23 Atlanta at L.A. Raiders Chicago at Detroit Cincinnati at Cleveland Dallas at Arizona Denver at San Diego L.A. Rams at New Orleans Pittsburgh at New York Giants Seattle at Kansas City Tampa Bay at An Francisco	7:00 1:00 1:00 1:00 1:00 1:00 3:00 3:00

NINTH WEEK		Kansas City at Seattle	1:00
Sunday, October 30		L.A. Rams at San Diego	1:00
(Open Dates: Atlanta, L.A. Rams, New Orleans, San Francisco)		Miami at New York Jets New York Giants at Washington	1:00 4:00
(NBC-TV National Weekend)		Philadelphia at Atlanta	1:00
Cleveland at Denver	2:00	Pittsburgh at L.A. Raiders	1:00
Dallas at Cincinnati	1:00	Tampa Bay at Minnesota	12:00
Detroit at New York Giants	1:00	New England at Indianapolis	8:00
Houston at L.A. Raiders	1:00	Monday, November 28	
Kansas City at Buffalo	1:00	San Francisco at New Orleans	8:00
Miami at New England Minnesota at Tampa Bay	1:00 4:00	FOURTEENTH WEEK	
New York Jets at Indianapolis	4:00	Thursday, December 1	
Philadelphia at Washington	1:00	(FOX-TV National Weekend)	
Seattle at San Diego	1:00	Chicago at Minnesota	7:00
Pittsburgh at Arizona	6:00	Sunday, December 4	
Monday, October 31		Arizona at Houston	3:00
Green Bay at Chicago	8:00	Atlanta at San Francisco	1:00
TENTH WEEK		Dallas at Philadelphia	1:00
Sunday, November 6		Denver at Kansas City Green Bay at Detroit	3:00 1:00
(NBC-TV National Weekend)		Indianapolis at Seattle	1:00
Arizona at Philadelphia	4:00	New Orleans at L.A. Rams	1:00
Buffalo at New York Jets	4:00	New York Giants at Cleveland	4:00
Chicago at Tampa Bay	1:00	New York Jets at New England	1:00
Cincinnati at Seattle	1:00	Pittsburgh at Cincinnati	1:00
Denver at L.A. Rams	1:00	Washington at Tampa Bay	1:00
Detroit vs. Green Bay at Milw. Indianapolis at Miami	12:00 1:00	Buffalo at Miami Monday, December 5	8:00
New England at Cleveland	1:00	L.A. Raiders at San Diego	6:00
New Orleans at Minnesota	12:00	E.A. Raiders at Sail Diego	0.00
Pittsburgh at Houston	12:00	FIFTHTEENTH WEEK	
San Diego at Atlanta	1:00	Saturday, December 10	
San Francisco at Washington	1:00	(FOX-TV National Weekend)	
L.A. Raiders at Kansas City	7:00	Cleveland at Dallas	3:00
Monday, November 7 New York Giants at Dallas	0.00	Detroit at New York Jets	12:30
new fork Giants at Dallas	8:00	Sunday, December 11	12.00
ELEVENTH WEEK		Chicago at Green Bay Cincinnati at New York Giants	12:00 1:00
Sunday, November 13		Denver at L.A. Raiders	1:00
(Open Dates: Indianapolis, Washing	gton)	Indianapolis at New England	1:00
(FOX-TV National Weekend)		L.A. Rams at Tampa Bay	1:00
Arizona at New York Giants	1:00	Minnesota at Buffalo	1:00
Atlanta at New Orleans	12:00	Philadelphia at Pittsburgh	1:00
Chicago at Miami Cleveland at Philadelphia	1:00 1:00	San Francisco at San Diego	1:00
Dallas at San Francisco	1:00	Seattle at Houston Washington at Arizona	3:00 2:00
Houston at Cincinnati	1:00	New Orleans at Atlanta	8:00
L.A. Raiders at L.A. Rams	1:00	Monday, December 12	5.00
Minnesota at New England	1:00	Kansas City at Miami	9:00
New York Jets at Green Bay	3:00		
San Diego at Kansas City	12:00	SIXTEENTH WEEK	
Seattle at Denver	2:00	Saturday, December 17	
Tampa Bay at Detroit Monday, November 14	8:00	(NBC-TV National Weekend) Denver at San Francisco	1:00
Buffalo at Pittsburgh	9:00	Minnesota at Detroit	12:30
		Sunday, December 18	12,50
TWELTH WEEK		Atlanta vs. Green Bay at Milw.	12:00
Sunday, November 20		Cincinnati at Arizona	2:00
(FOX-TV National Weekend)	2.22	Cleveland at Pittsburgh	1:00
Atlanta at Denver Cleveland at Kansas City	2:00 12:00	Houston at Kansas City	3:00
Detroit at Chicago	12:00	L.A. Rams at Chicago Miami at Indianapolis	12:00 1:00
Green Bay at Buffalo	1:00	New England at Buffalo	1:00
Indianapolis at Cincinnati	1:00	New York Giants at Philadelphia	4:00
Miami at Pittsburgh	1:00	San Diego at New York Jets	1:00
New Orleans at L.A. Raiders	1:00	Tampa Bay at Washington	1:00
New York Jets at Minnesota	3:00	L.A. Raiders at Seattle	5:00
Philadelphia at Arizona	2:00	Monday, December 19	0.00
San Diego at New England	1:00 1:00	Dailas at New Orleans	8:00
Tampa Bay at Seattle Washington at Dallas	12:00	SEVENTEENTH WEEK	
L.A. Rams at San Francisco	5:00	Saturday, December 24	
Monday, November 21		(NBC-TV National Weekend)	
New York Glants at Housto	n 8:00	Arizona at Atlanta	1:00
		Buffalo at Indianapolis	1:00
THIRTEENTH WEEK		Dallas at New York Giants	1:00
Thursday, November 24 (NBC-TV National Weekend)		Green Bay at Tampa Bay Kansas City at L.A. Raiders	1:00 1:00
Buffalo at Detroit	12:30	New England at Chicago	12:00
Green Bay at Dallas	3:00	New Orleans at Denver	2:00
Sunday, November 27		New York Jets at Houston	3:00
Chicago at Arizona	2:00	Philadelphia at Cincinnati	1:00
. Cincinnati at Denver	2:00	Pittsburgh at San Diego	1:00
Houston at Cleveland	1:00	Seattle at Cleveland	1:00

Washington at L.A. Rams Sunday, December 25 Detroit at Miami

Monday, December 26 San Francisco at Minnesota

POST-SEASON
Saturday, December 31
AFC and NFC Wild Card Playoffs
(ABC)

Sunday, January 1
AFC and NFC Wild Card Playoffs
(NBC and FOX)

Saturday, January 7
AFC and NFC Divisional Playoffs

1:00 (NBC and FOX)

8:00

8:00 Sunday, January 8
AFC and NFC Divisional Playoffs
(NBC and FOX)

Sunday, January 15
AFC and NFC Championship Games
(NBC and FOX)

Sunday, January 29 Super Bowl XXIX Joe Robbie Stadium, Miami, Florida (ABC)

Sunday, January 5 AFC-NFC Pro Bowl at Honolulu, Hawaii (ABC)



In the height of the Luv Ya Blue era, the Derrick Dolls danced their way into the hearts of millions of fans, both in the city of Houston and across the nation. Their high-spirited dancing added excitement to every Oilers' home game and their off-field support made them goodwill ambassadors for the team and the city.

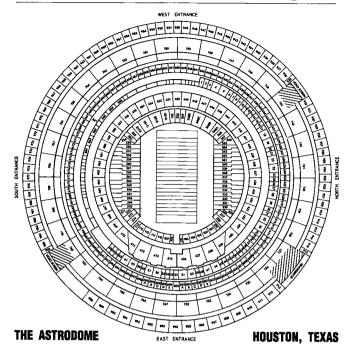
In 1994, the Derrick Dolls will again look to capture the support of the fans and captivate them with their dancing, high-kick routines and sideline entertainment. Off the field, they will be a part of Houston Oilers Entertainment Inc., a full-scale entertainment company. Title sponsor for the 1994 Derrick Dolls is the Institute of Sports Medicine and Rehabilitation.

The Director of the Derrick Dolls is Cindy Villarreal-Hughes, who is a former Dallas Cowboys Cheerleader (1988-89) and Dallas Mavericks Dancer (1989-90). Villarreal-Hughes is also a former Miss Texas (1991) and author of an inspirational book for young women entitled "The Cheerleader's Guide to Life."

For additional information on the Derrick Dolls, please contact Cindy Villarreal-Hughes, Houston Oilers Entertainment, Inc., 6910 Fannin, Houston, Texas 77030 or phone by (713) 797-9111.



TICKET INFORMATION



	PER GAME	SEASON				
LOGE, SKY CLUB	\$38.00	\$342.00				
FIELD LEVEL, MEZZANINE,						
UPPER BOXES	\$31.00, \$36.00	\$279.00, \$324.00				
LOWER WEST RESERVED,	• • • • • • • • • • • • • • • • • • • •					
UPPER RESERVED, PAVILION	\$27.00	\$243.00				
LOWER EAST RESERVED		\$180.00				
(Includes all taxes)						

Tickets for all Oiler home games are available at the Oilers' Ticket Office and at the Astrodome Ticket Office. The Oilers' Ticket Office is located in the lobby of the APC Building at 6910 Fannin Street. Office hours are from 8:30 AM to 5:00 PM Monday through Friday, and from 9:00 AM to 5:00 PM every Saturday before a home game. The Astrodome will call window is located at West Gate A. Tickets are also available at all TicketMaster Corp. locations in Texas and nationwide.

Oiler Ticket Office	797-1000
Astrodome Ticket Office	799-9555

CREDITS

The 1994 Houston Oilers Media Guide was written and compiled by Chip Namias, former Director of Media Services and Bob Schranz, Asst. Director of Media Services.

Desktop Publishing Coordinator: Paul Grabowski

Printer: Hearn Lithographing

Special thanks to Todd Fedewa and Marcella Vaughan of the Oilers.

Improve unning ame




If your car's running rough when you step on the gas, try FormulaShell® gasoline. It's Shell's cleanest gasoline ever. All three grades help reduce harmful intake valve deposits other gasolines can leave behind. Giving you better acceleration. Quicker starts. And improved gas mileage. Just a few more reasons to run with the best-selling gasoline in the world - Shell.

Formula**Shell**

Shell is a proud sponsor of the NFL.



Oilers



8 Hours of Action!

- · 3 Hour Pregame
- · 2 Hour Postgame



HOUSTON OILERS RADIO NETWORK

We provide the focus.



The NFL returns this summer as RAYCOM brings the new-look Houston Oilers into focus with full coverage of the Houston Oilers' pre-season games. The Oilers have a new quarterback, a new defensive coordinator and host of roster changes since last season, and RAYCOM is uniquely qualified

to sharpen the total picture. The nation's largest independant programmer, RAY-COM televised over 500 football and basketball games last year.

Don't miss a single play as the Oilers prepare to do battle for AFC supremacy and earn another playoff berth!

RAYCOM